Towards Efficient and Reliable LLM Serving: A Real-World Workload Study

Yuxin Wang^{†*}, Yuhan Chen^{‡*}, Zeyu Li[‡], Zhenheng Tang[†], Rui Guo[§], Xin Wang[§], Qiang Wang[¶], Amelie Chi Zhou[†], Xiaowen Chu^{‡**}

[†]Dept. Computer Science, HKBU; [‡]Data Science and Analytics Thrust, HKUST(GZ); [§]Beijing Damo Technology Co. Ltd; [¶]Dept. Computer Science, HIT(SZ)

arXiv:2401.17644v2 [cs.DC] 3 Mar 2024

Abstract—Large language models (LLMs), especially Generative Pretrained Transformer (GPT) models, have significantly advanced in the industry in recent years. However, these models' broader development faces considerable challenges due to high operational and deployment costs. This has led to active research in improving the hardware efficiency of LLMs. Yet, the characteristics of real-world LLM workloads are often overlooked in current optimizations of LLM serving systems. In this work, we find that the absence of reliable workload data for evaluating LLM serving systems impacts the quality of service (QoS) and reliability in industrial deployments.

This paper introduces the first real-world trace dataset of LLM serving workloads, detailing user, system, and LLM behaviors. We analyze this trace, highlighting burstiness, request and response distributions, and focusing on the reliability of GPT services. Based on this, we have developed a benchmark suite that reflects our dataset's workload patterns, enabling performance evaluation of serving systems. This suite captures the core patterns of workload distributions, allowing for precise scaling of the workload dataset to match system sizes. Our evaluation uncovers a previously unrecognized vulnerability of LLM serving systems to shortterm burstiness, particularly in common workload scenarios. We observe that GPU memory limitations, caused by the fluctuating nature of burstiness, lead to significant performance degradation in existing LLM serving systems. Beyond benchmarking, understanding these patterns is valuable for optimizing LLM workload management, enabling elastic hardware resource adjustments to varying workloads. To encourage further research, we have made the dataset and benchmark suite publicly available at https://github.com/HPMLL/BurstGPT.

Index Terms—Large Language Models, Generative Pretrained Transformer, Batch Inference, GPU Serving, Bursty Workloads, Benchmarking, Quality of Service.

I. INTRODUCTION

Recent years marked a new era for generative AI applications with the rise of Large Language Models (LLMs), particularly OpenAI's ChatGPT services [1][2]. The advent of ChatGPT not only revolutionized user interactions but also catalyzed the development of other LLMs, such as Google's Bard [3] and Meta's Llama [4]. However, despite their potential, deploying and operating LLM services is costly. LLMs' substantial computational and storage requirements necessitate significant AI accelerator resources [5], presenting a major challenge for smaller organizations aiming to offer such services. To address the costs associated with LLM serving, existing serving systems primarily focus on optimizing system throughput and achieving service-level objectives (SLOs). However, more comprehensive evaluations of these systems are limited by the absence of real-world workloads. Consequently, these studies often resort to using non-LLM serving workloads in experiments, derived either from synthetic models or other opensource services, e.g., Microsoft Azure Functions (MAF) [6][7] for lightweight applications. While these non-LLM traces provide some insights into the bursty workloads, they fail to accurately reflect the unique characteristics of real-world LLM serving.

In addressing this gap, we introduce the first dataset of real-world LLM serving workloads, named BurstGPT. This dataset provides insights into the characteristics of LLM serving workloads. BurstGPT is gathered over two months within a campus. It contains 1,429.7 thousand pairs of request-response lengths from both ChatGPT and GPT-4 models, utilized in conversation and API services. Each pair of *request* response lengths includes the associated timestamps of *request* submissions. Importantly, to ensure user privacy, the content of requests and responses is not recorded. Additionally, this dataset includes frequent unsuccessful requests, offering insights into the reliability of LLM serving.

To leverage BurstGPT for LLM evaluation, particularly to investigate the reliability of LLM serving, we developed a benchmark suite based on a mirrored version of BurstGPT. This suite models BurstGPT and scales it to fit any system size, fitting real-world prompts to the request length distributions for actual serving. It aids in the assessment of the performance and reliability of serving systems. We utilized this benchmark suite to evaluate vLLM [8], a state-of-the-art LLM serving system, as a case study in this work. Our key findings in the analysis of BurstGPT, as well as the evaluation of vLLM on BurstGPT, are listed below:

• Burstiniess in Temporal Patterns of LLM Workloads.

• We identify unique periodical and aperiodical patterns in the bursty concurrency of LLM workloads, varying by service and model types. This insight suggests the need for model-specific and service-specific concurrency evaluations and workload provisioning in the future.

² The variation of bursty concurrency differs across ser-

^{*} Equal Contribution. **Corresponding author. Email: xwchu@ust.hk

vices. API services exhibit more rapid changes compared to conversation services.

- Unique Spatial and Traffic Patterns in LLM Serving. The request and response lengths in LLM serving present distinct spatial patterns, characterized by longer runtime or response lengths during generative inference. This is reflected in the variability of response length distributions, and the elevated system throughput when the response lengths are collectively long.
- *High Failure Rates in LLM Serving.* We observe a relatively high failure rate in LLM serving, primarily attributed to the substantial GPU resource occupation. Increased burstiness leads to memory bottlenecks, causing spikes in failure rates and performance degradation.

The rest of the paper is organized as follows: Section II provides an overview of LLM serving, including foundational concepts, challenges, and the motivation for our trace-based analysis. Then, Section III details the temporal and spatial workload characteristics of BurstGPT observed in our trace data, focusing on the periodic and aperiodic patterns of burstiness observed over varying timeframes, including minutes, hours, and days. Additionally, this section presents insights into the reliability of GPT services as gleaned from our data. After that, Section IV outlines the benchmark suite we provide with BurstGPT. This includes a detailed description of how to utilize the models observed in Section III, the workflow of the suite, and how it works with existing LLM serving frameworks. Finally, Section V presents our case study evaluation's results and detailed analysis. Then Section VI provides comprehensive discussions of these findings.

II. BACKGROUND AND MOTIVATION

The year 2023 has been a milestone for LLM advancements. Hundreds of LLMs have been pre-trained and fine-tuned for deployment [10][11]. However, there have been few actual deployments up to now. This implies that most LLM providers have yet to fully comprehend the real-world workloads their services will encounter upon deployment. Consequently, optimizing their LLM serving frameworks to manage real-world workload effectively has emerged as a critical and challenging task [12][13]. This includes but is not limited to a detailed evaluation of LLM serving systems and real-time workload provisioning based on historical real-world LLM serving traces. Such optimizations are essential for ensuring the efficiency and reliability of LLMs in real-time applications.

Table I. Workload Comparisons

Bursty		Synthetic		
Workloads	BurstGPT	MAF1 [6]	MAF2 [7]	FastServe [9]
LLM Services	1	Х	Х	×
Request Lengths	 Image: A set of the set of the	×	×	1
Response Lengths	1	×	×	1
Dynamic Burstiness	1	×	1	×
Failure Requests	1	×	Х	×

A. Preliminary of LLM serving

1) LLM Architecture: In the construction of Large Language Models (LLMs), the fundamental building blocks are transformer layers [5][14], built on self-attention and fully connected sub-layers. Fully connected layers are expensive in computational Floating-point-operations (FLOPs), while self-attention is distinguished by its significant memory consumption [15].

2) Auto-regressive Decoding: While Deep Neural Network (DNN) inferences are typically deterministic and predictable [16], LLM inference is intrinsically autoregressive without accurate runtime. This nature of LLM inference presents unique considerations for system designs.

The inference mechanism of LLM architectures includes two phases [8][5]. During the prefilling phase, the model will receive the prompt and generate the key-value (KV) cache [8] across each transformer layer and a new token, which are then provided as input and reused caches to the decoding phase for auto-regressive processing. During decoding, the model employs and updates the KV cache to produce output tokens. In this phase, the LLM processes a sequence of input tokens, forming a probabilistic distribution over all possible tokens. The following token is then selected from this distribution and appended to the input sequence, becoming the input for the next iteration. This process is repeated until a predetermined response length is reached or a specific stopping condition is met, such as generating an end-of-sequence (|<EOS>|) token. The inherent uncertainty in the steps of the decoding process is a notable characteristic.

3) Optimizations: To reduce the deployment and operational expenses of LLM serving, several specialized frameworks have been developed, including TensorRT-LLM [17], vLLM [18], DeepSpeed [19], and lightLLM [20]. Apart from these frameworks, various memory and compute optimization techniques are invented for efficient decoding [21][15][22][23][24][25][26][27], which significantly improve LLMs' inference performance in deployments. Also, efficient scheduling in LLM inference is crucial for optimizing the service. ORCA [28] introduces iteration-level scheduling, i.e., *continuous batching*, that dynamically adjusts batch size during iterations, allowing immediate replacement of completed sequences within a batch, thus improving GPU utilization and reducing idle time. Many LLM serving frameworks have adopted this method.

B. Motivation: Evaluating Performance and Reliability of LLM Serving under Real-world Workloads

1) Reliability-aware Serving Metrics: In serving systems, many metrics have been suggested for performance evaluation. Quality of Service (QoS) or Service Level Agreement (SLA), and throughput [12] are the main metrics to measure the performance of an LLM service.

a) Latency and Throughput: Sometimes, the communication latency between the client and the server is tiny [29]; thus, QoS and SLA are primarily assessed based on the computational latency of requests. From a QoS perspective, reduced latency indicates enhanced system responsiveness, which

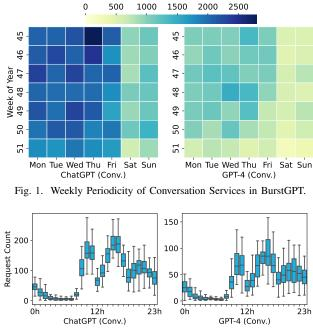
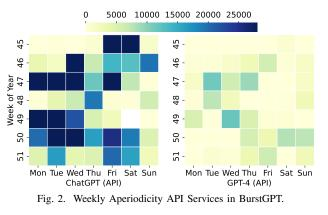


Fig. 3. Daily Periodicity Conversation Services in BurstGPT.

is imperative for sustaining user satisfaction and facilitating prompt data processing. Concurrently, throughput, i.e., the volume of requests processed within a given time frame, is an integral performance metric. Elevated throughput denotes the system's capability to manage increased workloads, reflecting its robustness and scalability.

b) Failure Rate: LLM serving systems, where requests require substantial computational and memory resources, are especially susceptible to errors due to frequent requests, particularly at scale. Despite this, existing evaluations frequently overlook the aspect of system reliability, which we quantify with the *failure rate* of requests in this work. In the following sections, we will demonstrate that failures are prevalent in LLM serving and that even minor variations in bursty workloads can lead to significant failures, as observed in our evaluations. Specifically, this study aims to explore the reliability of system performance by tracking and quantifying the failure rate, an essential metric, as well as other usual metrics in BurstGPT and related evaluations under variant workloads.

2) Unique Patterns in LLM Workloads: In LLM serving, a key challenge for continuous batching in serving systems is dynamically adjusting the inference requests in batches and managing the request queue. This is essential to achieve an equilibrium between minimizing latency and maximizing throughput. However, the process could become complex when burstiness is unpredictable, leading to resource contention, followed by performance degradation and massive request failures. Patterns of LLM serving workloads include the concurrency and its variability, along with the statistical consideration of request-response interactions. Neglecting any aspect of workload traces in performance evaluations may yield an incomplete understanding of a framework's behavior in a



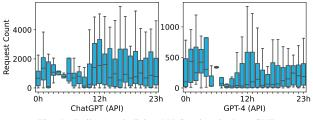


Fig. 4. Daily Aperiodicity API Services in BurstGPT.

real-world deployment setting.

a) Concurrency: Currently, the assessment of performance in LLM serving frameworks is typically reliant on synthetic static concurrency [9], or concurrency traces unrelated to LLMs, e.g., the Microsoft Azure Functions (MAF) [6][7]. As concluded in Table I, these approaches, however, could be improved to accurately reflect real-world LLM workload due to a lack of empirical data on system patterns and user interactions. On the one hand, they do not include request and response lengths information, which makes it inaccurate for us to evaluate LLM serving on it and randomly sampled real-world dialogues, e.g. ShareGPT [8] and Alpaca [30]. Also, due to the lightweight property of functional services in Azure, the request-per-second (RPS) metric in MAF, demonstrates a much higher frequency (1.64 RPS on average) compared to those observed in LLM services (0.019 RPS on average in conversation service and 0.21 RPS on average in API service when using ChatGPT). Overall, the evaluation methodologies based on non-LLM workloads could be improved by integrating them with real-world LLM serving workloads.

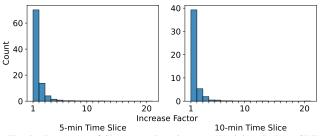


Fig. 5. Frequency of Short-term Burstiness on Workdays in BurstGPT.

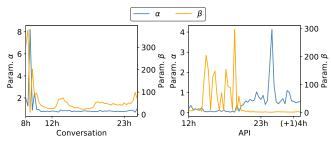


Fig. 6. Instability of Short-term Burstiness in Gamma Distribution in BurstGPT.

b) Request-response Interactions: Additionally, the execution time for each MAF request, typically under one second or nearing one minute, contrasts with the variable duration noted in LLM service requests, which are dependent on the length of the request [31]. This leads to distinct temporal distributions of workloads. Additionally, the computational complexities of prefilling and decoding in LLM systems are $O(s^2)$ and O(s) relative to the request length *s*, respectively [8]. This relationship between request length and system load significantly differs from that observed in other lightweight systems, highlighting a unique aspect of LLM serving. Such patterns are all reflected in the request frequency, high failure rates, and long average runtime of each request in LLM serving.

Consequently, mismatching workloads with systems can lead to a degradation in serving performance and reliability, as well as a lack of workload provisioning in real-world serving. In our study, we comprehensively characterize patterns of real-world workloads through extensive tracing analysis. Furthermore, we mirror real-world workloads to evaluate LLM serving systems in different types and scales. This process is involved in the development of BurstGPT's dataset engine, which models and integrates stochastic time-series concurrency with real-world prompts. Such an integration enables a more precise evaluation of system performance.

III. CHARACTERISTICS OF REAL-WORLD WORKLOADS

A. BurstGPT Overview

We collect the real-time workloads of GPT services within a campus-sized region, naming it BurstGPT. Data collected are timestamps, request lengths, and response lengths of GPT services over two months, specifically from 01 November 2023 to 31 December 2023. The trace data includes API and conversational (Conv.) services for two GPT models: ChatGPT and GPT-4. The dataset comprises 1106k traces of ChatGPT and 168k traces of GPT-4 utilizing API services, along with 103k traces of ChatGPT and 51k traces of GPT-4 in conversational services.

In the forthcoming subsections, we will explore and analyze the temporal and spatial patterns of BurstGPT. We will introduce a hybrid of these patterns as a traffic pattern, introducing the concurrency and its variations. Moreover, the reliability of GPT serving will be examined. Most importantly, this section aims to illustrate the fundamental distributions of concurrency, requests, and responses, characterizing their unique patterns to facilitate future LLM serving evaluations and other workload provisioning endeavors.

B. Temporal Patterns of Concurrency

1) Long-term Periodicity and Aperiodicity: The long-term usage patterns of conversation services, spanning hours and days, exhibit periodic characteristics without distinct burstiness. As illustrated in Figure 1, there is a notable trend for both ChatGPT and GPT-4, where conversation volumes peak during weekdays and diminish during weekends. This trend implies heightened user interaction with GPTs, primarily on workdays. Notably, GPT-4's overall usage is less compared to ChatGPT. Also, Figure 3 demonstrates that the conversation volume for both ChatGPT and GPT-4 exhibits periodic highs during working hours and lows during night hours.

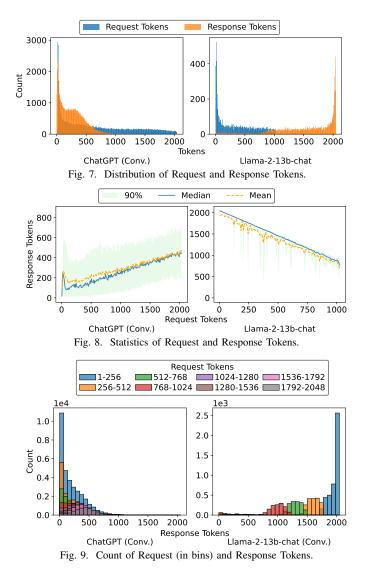
Contrastingly, the long-term pattern of API services, considering the same hourly and daily intervals, follows an aperiodic pattern characterized by burstiness. Figure 2 and Figure 4 reveal irregular, dense request submissions to API services, diverging significantly from the more predictable patterns observed in conversation services. The variance in daily request volumes, as indicated by a more significant standard deviation compared to Figure 3, suggests that these requests may be automated. This irregularity could be attributed to researchers utilizing API services for varied research activities.

2) Short-term Burstiness: Figure 5 reveals the burstiness of request numbers for ChatGPT services. As we can see, most burstiness is doubling. On average, instances of request volume doubling occur 65 times within 5 minutes and 38 times within 10 minutes on workdays. Such high-frequency bursts pose significant challenges to the performance and reliability of the serving system, potentially straining its capacity.

a) Gamma Distribution of Burstiness: In Figure 6, we present the average burstiness of ChatGPT's conversation service within a twenty-minute interval during respective active weekday hours. The burstiness characteristic of system traffic is often modeled using the Gamma distribution, as supported in [5][9]. In Figure 6, we identify that the burstiness of LLM serving also aligns with the Gamma distribution, characterized by a shape parameter α and a rate parameter β .

b) Variation of Burstiness: In conversation, the parameters of burstiness, especially α , vary sharply during working hours, indicating that the burstiness shifts over time in real life. Note that the smaller the α , the more significant the coefficient variation (CV) of the Gamma distribution, which means the workload is more bursty [9]. This observation underscores the inherent instability of burstiness within the system. Overall, the burstiness of conversation services shows more stable patterns than API services, where usages are irregular and shiftily bursty, likely due to varied research activities.

Short-term patterns of GPT services are distinctly bursty, modeled by *Gamma distribution*. This burstiness is not only frequent but also characterized by an unstable distribution, especially in API service. Such variability



and unpredictability present challenges in workload provisioning to manage and optimize the performance and reliability of GPT services in real life.

C. Spatial Patterns of Requests and Responses

To identify the differences in response length distributions across LLMs, this subsection employs conversational traces in BurstGPT and Llama-2-13b-chat [4]. For Llama-2-13b-chat, we feed 10k real-world prompts to the Llama-2-13b-chat model for inference and to gather the response lengths. The prompts are randomly truncated from the ShareGPT dialogues [32], in which the request distribution aligns with the one in our conversational traces [33]. This alignment allows for comparing the response length distributions between the two LLMs, thereby facilitating a deeper understanding of their respective behaviors in responding to conversational prompts.

1) Request and Response Lengths: In Figure 7, we observe similarities in request distributions and differences in response distributions.

a) Zipf Distribution of Request Lengths: We observe that the request distributions for both ChatGPT and Llama-2-13b-chat adhere to a Zipf distribution [9]. This pattern is characterized by a peak in the frequency of shorter requests, indicating preferences in the user's prompt across these models.

b) Varied Distribution of Response Lengths: In Figure 7, the histogram of ChatGPT's response tokens reveals a bimodal distribution of length variability. In contrast, the Llama-2-13b-chat model exhibits a Zipf distribution characterized by a higher frequency of longer requests. These distributions give us insights into the conversational dynamics of distributions of requests and responses of the models. ChatGPT is capable of longer context compared to Llama. This could reflect differences in the datasets they were trained on, the models' capacities, or the interactions they are designed for.

c) Statistics of Requests Lengths v.s Responses Lengths: ChatGPT exhibits a linear and predictable correlation between the lengths of requests and responses, characterized by a symmetric distribution of response lengths in Figure 8. In contrast, Llama-2-13b-chat decreases response length as request lengths increase, coupled with a higher degree of variability, especially for longer requests due to the context length limit. It reveals that models like Llama-2-13b-chat demonstrate potential constraints or distinctive features in managing longer requests.

d) Count of Response Lengths v.s. Request Lengths in Bins: In Figure 9, ChatGPT tends to produce shorter responses than Llama-2-13b-chat, indicated by a shifted Gaussian distribution with a peak at a short length and spread longer as request length increases. In contrast, Llama-2-13b-chat shows less variability in response length, with a Zipf distribution peaking at 2048 characters. This suggests ChatGPT's training on diverse prompts or its flexible response mechanism, while Llama-2-13b-chat is likely trained on more uniform data or designed for more consistent output sizes.

The request lengths' distribution across models is consistent with the *Zipf distribution* in our analysis, contrasted by significant divergence in the response lengths' distributions. The response lengths of models like ChatGPT and Llama-2-13b-chat are different: ChatGPT shows varied response lengths, while Llama tends towards longer, more consistent responses.

D. Traffic Patterns

1) Periodical Traffic of Conversation Services: ChatGPT and GPT-4 exhibit daily periodic token patterns, mirroring user activity within the campus region. This is evident in the daily variability of request and response throughputs in Figure 10 and Figure 12. Periods of high and low throughput demonstrate consistency, as reflected in the median values. The interquartile range and whiskers in the data show stable fluctuations in token counts. There are differences between the two models. GPT-4 shows a broader range during peak periods, suggesting a greater diversity in response lengths. This variance indicates differences in the models' responses to user inputs or in the complexity of queries during these times.

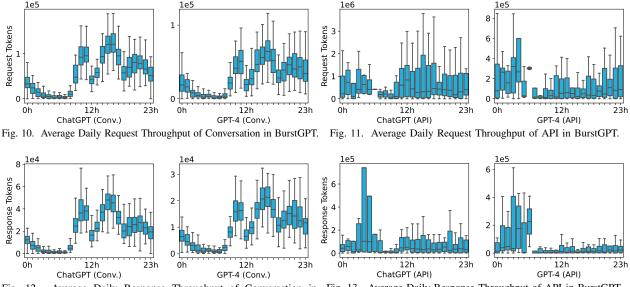


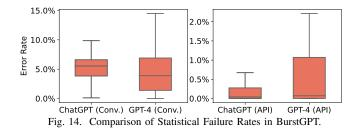
Fig. 12. Average Daily Response Throughput of Conversation in Fig. 13. Average Daily Response Throughput of API in BurstGPT. BurstGPT.

2) Aperiodical Traffic of API Services: In Figure 11 and Figure 13, ChatGPT and GPT-4 demonstrate distinct aperiodic and bursty patterns in their API request and response throughput, characterized by significant variability. This is evidenced by the standard deviations and the outliers, particularly notable for ChatGPT. Also, ChatGPT's API processes a higher volume of requests during peak times relative to GPT-4 and generates responses with large throughput.

Considering the resource needs of LLM serving, ChatGPT and GPT-4's daily user activity patterns in conversation service suggest a need for scalable resources to handle peak times, which is easier for workload provisioning. In API services, the irregular and high-volume patterns demand elastic and robust scheduling to manage ChatGPT's significantly higher workloads during peak periods.

E. Reliability of GPT Serving

We observe evident low reliability of GPT serving in some services. Figure 14 indicates that ChatGPT has a significantly higher service failure rate than GPT-4 in conversational and API interfaces. Overall, GPT-4 improves service reliability over ChatGPT, and demonstrates greater consistency and stability with fewer outliers. Also, the average failure rate of conversation service is consistently high, e.g., over 5% for



ChatGPT service, which is significantly higher than regular cloud services [34]. We will discuss the reliability problem in detail in Section V.

The API service demonstrates enhanced reliability compared to the conversational service. Considering the higher pricing of APIs, this disparity in performance may be attributed to the differential allocation of computational resources between the two services. The main reason behind the high failure rates of LLMs is worth investigating.

IV. BENCHMARK WITH BURSTGPT

This section presents a benchmark suite that assesses LLM serving systems under streaming, stochastic, and bursty workloads, reflecting the patterns observed in the original BurstGPT trace. The suite is notably lightweight and modular, requiring minimal code integration for effective deployment. Additionally, it serves as a user-friendly example of how to implement BurstGPT for evaluation, and it will be integrated and open-sourced within BurstGPT. We advocate for using BurstGPT on more serving systems to explore system limitations and optimization opportunities further.

A. Concurrency Generator: Burstiness from BurstGPT

In Section III, we identify specific burstiness patterns discerned from workload traces. To assess LLM serving systems on BurstGPT at any scale, we adapt BurstGPT to match the system size, thereby facilitating scalable evaluations.

1) Mirroring BurstGPT to Any Scale: In Section III, our analysis reveals that within BurstGPT, the concurrency conforms to varied Gamma distribution. This distribution is characterized by two parameters: the shape parameter α and the scale parameter β . The parameter α predominantly influences the coefficient of variation (CV) of the distribution, which is mathematically expressed as $CV = 1/\sqrt{\alpha}$.

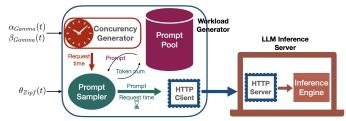


Fig. 15. Workload generator overview. It generates simulations of BurstGPT in a burst manner.

To enable BurstGPT applicable for evaluating LLM serving systems of varying sizes, we adjust these parameters in the concurrency distribution model of BurstGPT. Specifically, we modulate these parameters at intervals of 20 minutes. For assessments of BurstGPT on a serving system of a particular scale, users can alter the β parameter to determine a warm-up arrival rate compatible with their system's capacity. i.e., 30% to 40% GPU utilization of KV cache in our setting. Following this adjustment, users can evaluate their system within any chosen time range in BurstGPT. Alternatively, they can conduct evaluations over average time ranges, using the appropriately scaled concurrency parameters to ensure relevance and accuracy in assessing their system's performance.

2) Self-defined Variation: The users can also define the concurrency variation to simulate different burstiness shift patterns. In the initial setting, evaluations employ a quadratic function to model the variable burstiness of α and a linear function for the variable burstiness of β . Using a quadratic function for shape parameter α allows for capturing rapid, non-linear variations in burstiness observed in Section III. Conversely, using a linear function for β , the scale parameter, aligns with its role in controlling the distribution's spread, suggesting more gradual changes. This approach addresses the distinctive influences of each parameter on the system's behavior under varying burstiness.

B. Prompt Sampler

1) Request Lengths: In Section III and related simulations [5], it is observed that the request length adheres to a Zipf distribution. The sampler samples the request lengths in Zipf distribution with a variable parameter λ , influencing the frequency of shorter requests in input streams.

2) Response Lengths: In BurstGPT, response lengths are not predefined, allowing the model to reveal them dynamically. This strategy prevents restrictions on response lengths that could potentially degrade the system's runtime, especially when dealing with specific LLMs. Over a relatively large number of requests, the distribution of output lengths will naturally conform to the model's behavior, as detailed in Section III.

3) Matching Request Lengths with Real-world Prompts: Following the determination of request lengths, the suite initializes a buffer on the CPU for loading a truncated prompt dataset pool. The dataset could be sampled from existing GPT conversation dialogues, e.g., ShareGPT and Alpaca [30]. The dataset truncation and the request length sampling adhere to the predefined Zipf distribution. The buffer size is user-configurable to maintain a balance with the CPU's memory capacity. Subsequently, requests of specific lengths are selected from the prompt dataset and forwarded to the server at intervals. These requests will be queuing at the server, awaiting processing. For instance, in continuous batching scenarios, any gap in the inference batch is immediately filled with the prompt from the queued request.

C. Workflow

As is presented in Figure 15 Requests of specified lengths are sampled from the Prompt Pool at stochastic intervals that are generated by Concurrency Generator in the Workload Generator. This concurrency pattern is treated as a time series, which inputs it into the Inference Engine via HTTP for performance evaluation purposes. The benchmark suite systematically adjusts the parameters λ , α , and β according to a predetermined sequence, thereby generating average and instantaneous performance metrics for the user.

D. Metrics

In our analysis, metrics are categorized into two types: average values (denoted with a superscript avg) and instantaneous values (marked with a superscript ins). This categorization helps users to have a comprehensive understanding of both long-term trends and immediate system behavior. Then, based on the trace study and for a thorough evaluation of a serving system's performance, the following key metrics are employed:

- R^{avg} / R^{ins}: Request Failure Rate;
- L^{avg} / L^{ins} : Token Latency;
- P^{avg} / P^{ins}: System Throughput.

E. Implementation and Usage

1) Workload Generator: Figure 15 presents an overview of the workload generator. The system comprises four main components: the Prompt Sampler, the Prompt Pool, the Concurrency Generator, and the HTTP client. The HTTP client is included using the efficient and asynchronous aiohttp framework, a strategic choice aimed at optimizing interactions with the LLM inference server. The prompt pool

Table II. The Hardware Setup

GPU	NVIDIA A800-SXM4-80GB	NVIDIA RTX A6000
GPU Memory	80GB	48GB
GPU number	8	8
CPU	Intel(R) Xeon(R) Platinum 8358P @ 2.60GHz * 2	Intel(R) Xeon(R) Gold 6133 @ 2.50GHz * 2
DRAM	32 * 64GB 3200MHz (2TB)	12 * 32GB 2666MHz (384GB)

Table III. Parameters for Initial Workload Distributions

Model	GPU	α_{Gamma}	β_{Gamma}	θ_{zipf}
llama-2-7b-chat	A6000	0.25	2	1.1
	A800	0.25	1	1.1
llama-2-13b-chat	A6000	1	5	1.1
	A800	0.5	2	1.1

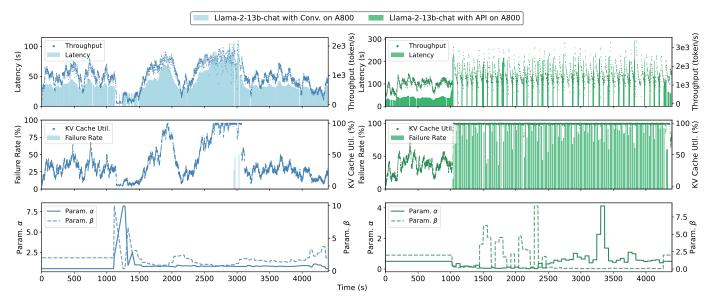


Fig. 16. Impact of concurrency in conversation and API serving on the latency, throughput, and failure rates of vLLM. The evaluation is conducted with the Llama-2-13b-chat model on mirrored workloads of conversation and API services from BurstGPT using A6000 and A800 GPU servers. Note: Due to space limits, only results from the A800 server are shown.

can be constructed from any pre-processed prompt dataset. Given that input for conversational chatbots typically does not exceed 10K tokens, an index with token numbers as keys and prompt indices as values was established in the Prompt Pool to mitigate the overhead of prompt sampler queries. In cases where multiple prompt indices correspond to a single token number, a prompt is randomly selected for return. Once the prompt sampler retrieves a prompt from the Prompt Pool to enable workload concurrency, the concurrency generator utilizes asyncio.sleep for timing the requests. This process concurrently cedes CPU control back to the prompt sampler, enabling it to proceed with the generation of the subsequent request. In our implementation, the distribution parameters used by the prompt sampler and concurrency generator are time or request ID functions.

2) Metrics Injection: We perform metrics injection at the LLM inference server for accurate and detailed metrics logging. Our metrics injection is conducted from two perspectives: request and engine step. For requests, we recorded the token number of each prompt and its response, as well as the arrival and completion time. Recognizing that the server might not always process requests immediately, we also recorded when the engine scheduler scheduled a request first. Considering scenarios where requests may be discarded due to server overload, it's essential to implement an auto-timeout feature within the LLM inference server. This functionality will automatically return a timeout response after a duration, effectively addressing the burstiness of real-world requests. From the engine step perspective, our records are more oriented toward hardware resource utilization and throughput data. We track each engine step's time, the number of tokens processed, and the GPU memory usage.

V. CASE STUDY: SERVING VLLM WITH BURSTGPT

In this section, we evaluate the vLLM [8] system with LLaMa models [4] under dynamic bursty workloads. Our evaluation presents the effectiveness of BurstGPT in, revealing the performance of LLM serving under bursty workloads.

1) Choice of Parameters: To accurately reflect the conditions of actual servers, it's crucial to determine the initial distribution parameters for various models and machines through practical experimentation. In our case study, we initiate by assigning initial values to the parameters β , α , and λ . We select a scenario in which the GPU memory utilization of KV Cache is relatively low, fluctuating between 20% and 50% of the assigned value. Our objective with this approach is to avoid situations where the server is constantly running at full capacity or underused, thereby ensuring efficient and optimal resource utilization. The specific choices of these parameters are detailed in Table III.

2) Hardware Setups: We evaluate the performance of vLLM on a single NVIDIA A800 GPU server and a single NVIDIA A6000 GPU server. Both GPU types are equipped with large GPU memory, friendly to LLM serving [8].

3) Models: We evaluate the performance of vLLM on Llama-2-7B-chat and Llama-2-13B-chat models [4]. The two models are optimized for dialogue use cases, on par with popular closed-source models like ChatGPT [1] and PaLM [35].

A. Evaluations and Analysis

In our initial evaluation, we assess instantaneous metrics by aligning BurstGPT with the baseline parameters and examining the system's performance. This assessment focuses on the average concurrency across all workdays in Figure 4. We observe that varying burstiness patterns in API can significantly impact the performance and reliability of LLM serving systems.

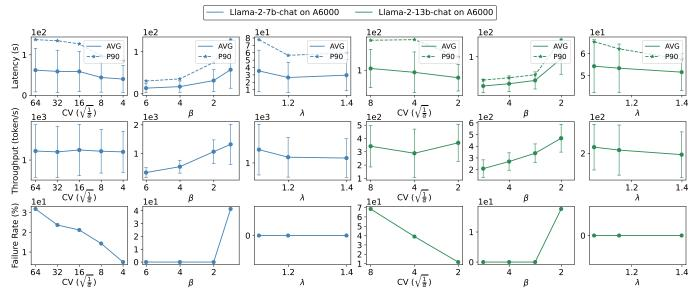


Fig. 17. Impact of parameters α , β , and λ on average and p90 latency, average throughput, and average failure rates in vLLM. The evaluation is conducted with Llama-2-7b-chat and Llama-2-13b-chat models using A6000 and A800 GPU Servers. Experiment Settings: Larger α or smaller CV and β increase system burstiness; higher λ correlates with shorter request likelihood. Note: Due to space limits, only results from the A6000 server are shown.

Subsequently, our analysis shifts to average metrics influenced by parameter variations, specifically examining how the system responds to concurrency and request distribution patterns similar to those observed in BurstGPT. In our experimental framework, we allow adjustments to either α or β after a predefined interval of N = 200 inferences, indicating a burst event. Following this event, the system is challenged to allocate resources effectively for a set duration to manage the surge in burst requests. This adaptive approach provides valuable insights into the system's capability to adjust and respond to varying degrees of burstiness.

B. Evaluation of vLLM on Streaming Workloads

The evaluation begins with a 1000-second warm-up period, during which the system operates with initial settings for α and mirrored β from BurstGPT. During this phase, it maintains stable low latency and low throughput, with GPU memory utilization for KV Cache averaging between 30% and 40%. In the conversation serving evaluation, β remains consistently high, experiencing only a few failures even when α experiences slight drops. Conversely, in the API serving evaluation, β remains consistently low, resulting in a higher frequency of requests and continuous failures. This leads to ongoing performance degradation, which persists despite occasional increases in β . These results indicate that LLM serving systems are highly sensitive to GPU memory usage. Improper memory management can result in significant performance issues and unreliable service.

C. Evaluation of vLLM on Fine-grained Workload Variations

In this experiment, we investigated the impact of varying specific variables: α , β , and λ . Our investigation aligns with prior observations. We utilized the Llama-2-7b-chat and Llama-2-13b-chat models in our testbed. The results demonstrate a

correlation between the adjustments in these variables and the observed system behavior.

1) Impact of CV or α on System Performance and Reliability: For α in Figure 17, there is a decrease, followed by a rise, resembling quadratic curves. This change leads to a sharp increase in the system's load, significantly elevating the GPU memory usage of the Key-Value (KV) Cache. As a result, the system approaches its memory capacity limit, operating at or near its maximum memory allocation.

As the system nears this memory limit, we observe a marked increase in the standard derivation of average and p90 latency, primarily due to inefficiencies in memory management, which causes delays in processing requests. When latency exceeds our predefined threshold of 30 seconds, the system starts rejecting incoming requests, thereby increasing the failure rate. This situation underscores the memory-bound constraints of the system, where its performance and reliability are heavily dependent on memory capacity and management.

The system eventually stabilizes when the coefficient of variation (CV) reaches a lower, stable value. This indicates that the system has successfully balanced its computational load and memory requirements, leading to reduced latency and failure rates and a return to normal operational conditions.

2) Impact of β on System Performance and Reliability: In Figure 17, we illustrate the effects of progressively reducing the value of β from high to low. The graph shows a corresponding decrease in the average arrival time of requests. When β is relatively large, this increase in arrival time has a minimal impact on the latency of each request, likely due to the abundant memory resources available. However, as β is further decreased, we observe a gradual increase in the latency experienced during the processing of each request.

3) Impact of λ on System Performance and Reliability: As the parameter λ in the Zipf distribution increases, shorter requests are likely. This effect is evident in Figure 17. Both models exhibit a slight decline in system throughput and an increase in average and p90 latency. These observations suggest that minor variations in the Zipf distribution have a less pronounced effect on inference performance than concurrency's impact. Additionally, this relative insensitivity to changes in the Zipf distribution could be attributed to the small sizes of the models and their limited overall context length.

Overall, minor changes in the parameter α or the CV can lead to sudden request failures, significantly undermining the system's reliability. However, these changes have less effect on system performance metrics such as average latency and throughput. This is because such changes in α are temporary and behave as quadratic functions. In contrast, alterations in α in a linear decline lead to ongoing performance degradation, particularly noticeable during request failures. These findings underscore the value of our trace analysis and provide essential insights for improving system efficiency in similar computational environments.

VI. DISCUSSION AND FUTURE WORK

This work aims to analyze and elucidate the patterns observed in GPT Serving traces. To our knowledge, this represents the first study of concurrency in LLM services. Traditional evaluation methods for LLM serving systems often rely on open-source concurrency benchmarks. However, these methods are inadequate as they fail to consider the dynamic nature of user interactions with LLMs and the resultant fluctuation in job submission rates. BurstGPT help users to utilize direct observations of LLM workload to better replicate actual usage patterns. With BurstGPT, we can mirror various concurrency scenarios within the trace to assess the performance of the serving system across different scales.

• In the future, we would like to investigate resource and workload scheduling based on BurstGPT. Workload provisioning is a crucial technique in cloud computing. The ability to elastically adjust system scale to match workload requirements is a significant challenge. Our future work involves collecting and analyzing BurstGPT's usage patterns. We aim to apply machine learning methods to predict and understand the variations in LLM workloads.

• Moving forward, we will continue to record the starting and ending timestamps of prefilling and decoding for each request. This data will help us to thoroughly examine the interaction between prefilling and decoding processes within the serving systems under continuous batching conditions.

VII. RELATED WORK

This section provides an overview of essential techniques in LLM inference, including a focus on offline and online inference methodologies, key-value cache management strategies, and batching techniques.

a) Online and Offline LLM services: LLM services can be categorized into offline and online inference. Offline inference [36][37][38][39] refers to serving model inference in a non-interactive manner. For example, users may need LLMs to process multiple requests concurrently, focusing on parallelism and maximum throughput. Conversely, as discussed in [5], [31], [36], online inference is characterized by real-time or interactive request processing, where QoS is critical. AlpaServe [5] implements model parallelism and devising model-parallel placements that align with request arrival patterns, aiming to optimize SLO fulfillment. Furthermore, FastServe [9] introduces an innovative skip-join MLFQ scheduler and employs iteration-level preemption to enhance job completion efficiency. Additionally, SpotServe [40] focuses on deploying LLM serving systems on preemptive instances, striving for a balance between costs and performance.

BurstGPT is highlighted as the pioneering online inference serving workload for GPT services. In the future, we believe incorporating real-world workload considerations into the system design of both offline and online serving systems would significantly enhance their applicability and effectiveness.

b) Key-Value Cache Management: In generative inference of GPT models, the inefficiency stems from recomputing keys and values for each new token generated. The keyvalue (KV) cache was born and has since been studied in various studies[8], [38], [9], [36] to address this issue. The KV cache temporarily stores previously computed keys and values, enabling their reuse in successive iterations and thus eliminating the need for redundant recomputation. Enhanced efficiency in KV cache utilization has been a focus of recent advancements. Specifically, Flexgen [38] implements compression of both weights and KV cache to 4 bits, significantly expediting inference. FastServe [9], on the other hand, introduces a keyvalue cache management system to address memory overhead and reduce data transmission delays during computation.

c) Workload Provisioning of Cloud Serving: In cloud environments, effective workload provisioning is essential for scalable and flexible resource utilization, especially in adapting to varying demands. In the LLM serving, enhancing workload provisioning is critical due to the high operational costs. Current research in this area focuses on integrating load balancing [41], auto-scaling [40], and predictive analysis to effectively respond to workload fluctuations [42]. In the future, by employing BurstGPT, researchers have the potential to leverage the inherent burstiness and user behavior patterns to optimize workload provisioning in future scenarios.

VIII. CONCLUSION

This research emphasizes incorporating real-world workload data to enhance LLM serving systems. It identifies a critical gap: the need for real-world workload data in optimizing LLM serving systems. In this work, we introduce the first realworld trace, BurstGPT, of a campus online GPT service. We provide a detailed analysis of workload patterns, discussing the burstiness of request distributions in LLM services. These traces enable a deeper understanding of serving system performance under complex and unpredictable workloads, highlighting challenges in performance and reliability. In response, we have developed a benchmark suite integrating concurrency modeling with real-life request contents to evaluate LLM serving systems comprehensively. Our assessments reveal a previously unidentified vulnerability of these systems to shortterm burstiness.

We encourage the use of BurstGPT in optimizing and evaluating serving systems, especially to improve the reliability of LLM services under bursty concurrency conditions. We also advocate for data-driven methodologies in the development of LLM systems and plan to collect and share more workload traces for extensive research.

IX. ACKNOWLEDGEMENT

This work is done while Yuxin Wang was a research assistant at Hong Kong University of Science and Technology (Guangzhou). This work was partially supported by the National Natural Science Foundation of China under Grant No. 62272122, a Hong Kong RIF grant under Grant No. R6021-20, and Hong Kong CRF grants under Grant No. C2004-21G and C7004-22G.

REFERENCES

- [1] OpenAI. Introducing ChatGPT, 2022.
- [2] OpenAI. GPT-4 Technical Report. arXiv preprint arXiv:2303.08774, 2023.
- [3] Haotong Qin, Ge-Peng Ji, Salman Khan, Deng-Ping Fan, Fahad Shahbaz Khan, and Luc Van Gool. How good is google bard's visual understanding? an empirical study on open challenges. *Machine Intelligence Research*, 20(5):605–613, August 2023.
- [4] Hugo Touvron, Thibaut Lavril, Gautier Izacard, Xavier Martinet, Marie-Anne Lachaux, Timothée Lacroix, Baptiste Rozière, Naman Goyal, Eric Hambro, Faisal Azhar, Aurelien Rodriguez, Armand Joulin, Edouard Grave, and Guillaume Lample. Llama: Open and efficient foundation language models, 2023.
- [5] Zhuohan Li, Lianmin Zheng, Yinmin Zhong, Vincent Liu, Ying Sheng, Xin Jin, Yanping Huang, Zhifeng Chen, Hao Zhang, Joseph E Gonzalez, et al. Alpaserve: Statistical multiplexing with model parallelism for deep learning serving. arXiv preprint arXiv:2302.11665, 2023.
- [6] Mohammad Shahrad, Rodrigo Fonseca, Íñigo Goiri, Gohar Chaudhry, Paul Batum, Jason Cooke, and Laureano et.al. Serverless in the wild: Characterizing and optimizing the serverless workload at a large cloud provider.
- [7] Yanqi Zhang, Íñigo Goiri, Gohar Irfan Chaudhry, Rodrigo Fonseca, Sameh Elnikety, Christina Delimitrou, and Ricardo Bianchini. Faster and cheaper serverless computing on harvested resources. In *Proceedings* of the ACM SIGOPS 28th Symposium on Operating Systems Principles, Oct 2021.
- [8] Woosuk Kwon, Zhuohan Li, Siyuan Zhuang, Ying Sheng, Lianmin Zheng, Cody Yu, Joey Gonzalez, Hao Zhang, and Ion Stoica. vllm: Easy, fast, and cheap llm serving with pagedattention, 2023.
- [9] Bingyang Wu, Yinmin Zhong, Zili Zhang, Gang Huang, Xuanzhe Liu, and Xin Jin. Fast distributed inference serving for large language models, 2023.
- [10] Fan Feifei. China ai industry to see scale reach over \$240b, 2024.
- [11] Hongling Zheng, Li Shen, Anke Tang, Yong Luo, Han Hu, Bo Du, and Dacheng Tao. Learn from model beyond fine-tuning: A survey. arXiv preprint arXiv:2310.08184, 2023.
- [12] Xupeng Miao, Gabriele Oliaro, Zhihao Zhang, Xinhao Cheng, Hongyi Jin, Tianqi Chen, and Zhihao Jia. Towards efficient generative large language model serving: A survey from algorithms to systems, 2023.
- [13] Xupeng Miao and Gabriele Oliaro et.al. Specinfer: Accelerating generative large language model serving with speculative inference and token tree verification, 2023.

- [14] Ashish Vaswani, Noam Shazeer, Niki Parmar, Jakob Uszkoreit, Llion Jones, Aidan N Gomez, Łukasz Kaiser, and Illia Polosukhin. Attention is all you need. Advances in neural information processing systems, 30, 2017.
- [15] Ke Hong, Guohao Dai, Jiaming Xu, Qiuli Mao, Xiuhong Li, Jun Liu, Kangdi Chen, Hanyu Dong, and Yu Wang. Flashdecoding++: Faster large language model inference on gpus. arXiv preprint arXiv:2311.01282, 2023.
- [16] Yecheng Xiang and Wong et.al Daniel. Towards Predictable and Dependable Real-time DNN Inference. PhD thesis, USA, 2021. AAI28495588.
- [17] Oh Neal, Vaidya and Fred and Comly Nick. Optimizing inference on large language models with nvidia tensorrt-llm, 2023.
- [18] Woosuk Kwon, Zhuohan Li, Siyuan Zhuang, Ying Sheng, Lianmin Zheng, Cody Hao Yu, Joseph Gonzalez, Hao Zhang, and Ion Stoica. Efficient memory management for large language model serving with pagedattention. In *Proceedings of the 29th Symposium on Operating Systems Principles*, pages 611–626, 2023.
- [19] Jeff Rasley and Rajbhandari et.al. Deepspeed: System optimizations enable training deep learning models with over 100 billion parameters. In Proceedings of the 26th ACM SIGKDD International Conference on Knowledge Discovery & Data Mining, pages 3505–3506, 2020.
- [20] Lightlm: A python-based large language model inference and serving framework, 2023.
- [21] Dao Tri, Haziza Daniel, Massa Francisco, and Sizov Grigory. Flashdecoding for long-context inference, 2023.
- [22] Suyu Ge, Yunan Zhang, Liyuan Liu, Minjia Zhang, Jiawei Han, and Jianfeng Gao. Model tells you what to discard: Adaptive kv cache compression for llms. arXiv preprint arXiv:2310.01801, 2023.
- [23] Guangxuan Xiao, Ji Lin, Mickael Seznec, Hao Wu, Julien Demouth, and Song Han. Smoothquant: Accurate and efficient post-training quantization for large language models. In *International Conference on Machine Learning*, pages 38087–38099. PMLR, 2023.
- [24] Tim Dettmers, Mike Lewis, Younes Belkada, and Luke Zettlemoyer. Llm. int8 (): 8-bit matrix multiplication for transformers at scale. arXiv preprint arXiv:2208.07339, 2022.
- [25] Noam Shazeer. Fast transformer decoding: One write-head is all you need. arXiv preprint arXiv:1911.02150, 2019.
- [26] Joshua Ainslie, James Lee-Thorp, Michiel de Jong, Yury Zemlyanskiy, Federico Lebrón, and Sumit Sanghai. Gqa: Training generalized multiquery transformer models from multi-head checkpoints. arXiv preprint arXiv:2305.13245, 2023.
- [27] Jiahang Zhou, Yanyu Chen, Zicong Hong, Wuhui Chen, Yue Yu, Tao Zhang, Hui Wang, Chuanfu Zhang, and Zibin Zheng. Training and serving system of foundation models: A comprehensive survey, 2024.
- [28] Gyeong-In Yu, Joo Seong Jeong, Geon-Woo Kim, Soojeong Kim, and Byung-Gon Chun. Orca: A distributed serving system for Transformer-Based generative models. In *16th USENIX Symposium on Operating Systems Design and Implementation (OSDI 22)*, pages 521–538, Carlsbad, CA, July 2022. USENIX Association.
- [29] Alexander Borzunov, Max Ryabinin, Artem Chumachenko, Dmitry Baranchuk, Tim Dettmers, Younes Belkada, Pavel Samygin, and Colin Raffel. Distributed inference and fine-tuning of large language models over the internet, 2023.
- [30] Zhihui Li, Max Gronke, and Charles Steidel. Alpaca: A new semianalytic model for metal absorption lines emerging from clumpy galactic environments, 2023.
- [31] Zangwei et.al Zheng. Response length perception and sequence scheduling: An Ilm-empowered Ilm inference pipeline. arXiv preprint arXiv:2305.13144, 2023.
- [32] Arnav Gudibande, Eric Wallace, Charlie Snell, Xinyang Geng, Hao Liu, Pieter Abbeel, Sergey Levine, and Dawn Song. The false promise of imitating proprietary llms, 2023.
- [33] Zangwei Zheng, Xiaozhe Ren, Fuzhao Xue, Yang Luo, Xin Jiang, and Yang You. Response length perception and sequence scheduling: An llm-empowered llm inference pipeline, 2023.
- [34] Muhammad Ahsan, Sacheendra Talluri, and Alexandru Iosup. Failure analysis of big cloud service providers prior to and during covid-19 period, 2023.
- [35] Aakanksha Chowdhery, Sharan Narang, Jacob Devlin, Maarten Bosma, Gaurav Mishra, and Adam Roberts. Palm: Scaling language modeling with pathways, 2022.
- [36] Reza Yazdani et.al Aminabadi. Deepspeed-inference: enabling efficient inference of transformer models at unprecedented scale. In SC22:

International Conference for High Performance Computing, Networking, Storage and Analysis, pages 1–15. IEEE, 2022.

- [37] Reiner Pope, Sholto Douglas, Aakanksha Chowdhery, Jacob Devlin, James Bradbury, Jonathan Heek, Kefan Xiao, Shivani Agrawal, and Jeff Dean. Efficiently scaling transformer inference. *Proceedings of Machine Learning and Systems*, 5, 2023.
- [38] Ying Sheng, Lianmin Zheng, Binhang Yuan, Zhuohan Li, Max Ryabinin, Daniel Y. Fu, Zhiqiang Xie, Beidi Chen, Clark Barrett, Joseph E. Gonzalez, Percy Liang, Christopher Ré, Ion Stoica, and Ce Zhang. Flexgen: High-throughput generative inference of large language models with a single gpu, 2023.
- [39] Yunho Jin, Chun-Feng Wu, David Brooks, and Gu-Yeon Wei. S3: Increasing gpu utilization during generative inference for higher throughput. arXiv preprint arXiv:2306.06000, 2023.
- [40] Xupeng Miao et.al. Spotserve: Serving generative large language models on preemptible instances, 2023.
- [41] David Bermbach, Ahmet-Serdar Karakaya, and Simon Buchholz. Using application knowledge to reduce cold starts in faas services. In *Proceedings of the 35th Annual ACM Symposium on Applied Computing*, SAC '20, page 134–143, New York, NY, USA, 2020. Association for Computing Machinery.
- [42] Mohammad Shahrad and Rodrigo Fonseca et.al. Serverless in the wild: Characterizing and optimizing the serverless workload at a large cloud provider. In 2020 USENIX Annual Technical Conference (USENIX ATC 20), pages 205–218. USENIX Association, July 2020.