# Learnable Prompt as Pseudo-Imputation: Reassessing the Necessity of Traditional EHR Data Imputation in Downstream Clinical Prediction

Weibin Liao<sup>1,3</sup>, Yinghao Zhu<sup>2,4</sup>, Zixiang Wang<sup>2</sup>, Xu Chu<sup>1,2</sup>, Yasha Wang<sup>1,2</sup><sup> $\dagger$ </sup>, Liantao Ma<sup>1,2</sup><sup> $\dagger$ </sup>

<sup>1</sup>Key Laboratory of High Confidence Software Technologies, Ministry of Education, Beijing, China

<sup>2</sup>National Engineering Research Center for Software Engineering, Peking University, Beijing, China

<sup>3</sup>School of Computer Science, Peking University, Beijing, China

<sup>4</sup>Institute of Artificial Intelligence, Beihang University, Beijing, China

{malt,wangyasha}@pku.edu.cn, liaoweibin@stu.pku.edu.cn

# Abstract

Analyzing the health status of patients based on Electronic Health Records (EHR) is a fundamental research problem in medical informatics. The presence of extensive missing values in EHR makes it challenging for deep neural networks to directly model the patient's health status based on EHR. Existing deep learning training protocols require the use of statistical information or imputation models to reconstruct missing values; however, the protocols inject non-realistic data into downstream EHR analysis models, significantly limiting model performance. This paper introduces Learnable Prompt as Pseudo-Imputation (PAI) as a new training protocol. PAI no longer introduces any imputed data but constructs a learnable prompt to model the implicit preferences of the downstream model for missing values, resulting in a significant performance improvement for all EHR analysis models. Additionally, our experiments show that PAI exhibits higher robustness in situations of data insufficiency and high missing rates. More importantly, in a real-world application involving crossinstitutional data with zero-shot evaluation, PAI demonstrates stronger model generalization capabilities for non-overlapping features.

## 1 Introduction

Electronic Health Records (EHR), as a form of multivariate time series data [Ma *et al.*, 2023], significantly contribute to clinical decision-making, disease modeling, and outcome prediction [Shickel *et al.*, 2017]. Recently Deep Neural Networks (DNNs) have demonstrated state-of-the-art performance in mining the massive EHR data [Zhang *et al.*, 2022; Ma *et al.*, 2022; Zhu *et al.*, 2023b]. However, EHR data of-ten experiences incomplete [Ma *et al.*, 2020] (as shown in Fig. 1(a)) for intentional (e.g., when specific tests are unnecessary for the patient) or unintentional (e.g., due to a lack of routine checkups or follow-ups) reasons, making it challenging for DNNs, models relying on structured input, to be di-

rectly modeled. How to overcome this challenge is a common question that all EHR researchers must consider.

Existing deep learning training protocol mandates researchers to address missing values in EHR through statistical and machine learning methods before utilizing DNNs for patient health diagnostics. These methods include mean substitution, regression, hot deck [Madow et al., 1983], treebased [Doove et al., 2014], as well as advanced statistical methods [Marcoulides and Schumacker, 2013; Yoshikawa et al., 2020]. Over the past few years, imputation methods based on DNNs have achieved significant success in both deterministic imputation [Che et al., 2018; Cao et al., 2018] and probabilistic imputation [Fortuin et al., 2020; Du et al., 2023]. However, on one hand, this training protocol introduces the risk of injecting imputed, non-authentic data into downstream clinical prediction tasks, leading to a power loss, biased estimates [Ayilara et al., 2019; Van Ginkel et al., 2020], and underperforming models [Li et al., 2021]. On the other hand, we observe that existing imputation models focus on reconstructing the authenticity of imputed values rather than improving performance of downstream tasks. As shown in Fig. 1(a), SAITS [Du et al., 2023] achieves optimal performance in imputation tasks, but the imputed data does not perform as well in downstream prediction tasks compared to TimesNets [Wu et al., 2022]. This makes us raise the research question that, is it really necessary to perform the traditional imputation for the sparse EHR data in downstream clinical prediction tasks?

Recently, prompt learning has garnered extensive research and attention in the fields of natural language processing and computer vision. Some existing works treat the prompts as task-specific continuous vectors and directly optimize them via gradients during fine-tuning, namely Prompt Tuning [Liu *et al.*, 2021; Li and Liang, 2021; Lester *et al.*, 2021]. Inspired by this, we aim to *construct a continuous vector for structured EHR and optimize it during downstream EHR analysis, allowing DNNs to learn solely based on authentic data without resorting to manual or automatic data imputation in traditional protocol.* 

In this work, we propose a new training protocol called Learnable Prompt as Pseudo-Imputation (PAI) for EHR analysis without imputation. Specifically, PAI trains DNNs with a learnable prompt vector. The prompt vector can be ini-

<sup>&</sup>lt;sup>†</sup> Corresponding author.

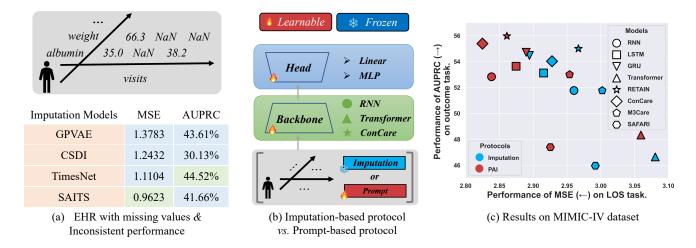


Figure 1: Imputation-based protocol *vs.* Prompt-based protocol. (a) illustrates typical examples of EHR with missing values and the inconsistency in performance between existing imputation models on the EHR imputation task and downstream outcome prediction tasks. (b) presents a typical framework of EHR analysis models and highlights the differences between the imputation-based protocol and the promptbased protocol. (c) illustrates that on the MIMIC-IV dataset, compared to the imputation-based protocol, the prompt-based protocol improves the performance of all the baseline backbone models.

tialized with either random values or statistical information. During training, we simply update the prompt vectors using the training loss of the downstream analysis task, without introducing additional losses to enhance model complexity. The gradients can be back-propagated all the way through the DNNs, capturing parameter preferences related to missing values in the model for learning prompts. We claim that despite being a new protocol, *PAI does not replace any parameterized components of the original protocol. Therefore, any model for EHR analysis tasks under the original protocol can seamlessly adopt the new protocol without incurring additional costs and gain further performance improvements (see shown in Fig. 1(c)).* 

To demonstrate the effectiveness of PAI, we conducted benchmark tests on various backbone models, various datasets and various tasks. Results indicate that *PAI significantly enhances the performance of all backbone models across various EHR analysis tasks, showcasing substantial advantages over traditional imputation-based protocol.* Furthermore, PAI exhibits stronger robustness on datasets with smaller training sizes and higher rates of data missing. Importantly, We simulated zero-shot evaluation of EHR analysis models in a real-world scenario with cross-institutional data, PAI demonstrates its model generalization capability for non-overlapping features.

In summary, we make the following contributions:

- 1. **Insightly**, we reassess the necessity of imputation in traditional EHR analysis protocol and proposed a new protocol. To the best of our knowledge, this is the first framework revealing superior performance without imputation than methods with imputation.
- 2. **Methodologically**, to address the dependence of DNNs on structured input, we propose a plug-and-play approach based on continuous prompt learning, identify common patterns in the prompt for EHR analysis and

directly improved the performance of downstream tasks by continuously optimizing the prompt. As a plug-andplay method without imputation of raw data or modifying backbone models, PAI is easy to follow and thus can be seamlessly integrated into any existing DNNs analysis frameworks.

3. Experimentally, we evaluate PAI on two real-world datasets, demonstrating that the proposed protocol optimizes the performance of *all* EHR analysis models in clinical prediction tasks and surpasses existing imputation-based protocol. Extensive experiments further demonstrate the outstanding performance of PAI in model generalization.

### 2 Related Work

#### 2.1 **Prompt Learning**

**Prompt for Natural Language Processing** The interest in prompt learning research within NLP has been recently ignited by the exploration of knowledge using large pre-trained language models [Li and Liang, 2021; Zhong *et al.*, 2021], as officially defined by Petroni et al. [Petroni *et al.*, 2019] through "fill-in-the-blank" cloze tests.

The fundamental concept of knowledge probing involves prompting pre-trained language models to generate answers in a cloze-style manner, providing advantages for various downstream tasks like sentiment analysis. Jiang et al. suggest creating candidate prompts through text mining and paraphrasing, identifying optimal prompts that yield the highest training accuracy [Jiang *et al.*, 2020]. Shin et al. introduce a gradient-based approach that seeks tokens exhibiting the most significant gradient changes in label likelihood, while maintaining the original meaning of the sentence [Shin *et al.*, 2020]. **Prompt for EHR** In research of EHR, prompt learning is a nascent research direction that has only been explored very recently [Wang and Sun, 2022; Cui *et al.*, 2023; Taylor *et al.*, 2023]. However, existing efforts in developing prompts for EHR focus on leveraging language models to enhance or generate EHR data. For instance, promptEHR [Wang and Sun, 2022] suggests framing EHR generation as a text-to-text translation task using language models, enabling highly flexible event imputation during the generation process. *To the best of our knowledge, we are the first to directly apply prompt to EHR analysis models and improve downstream EHR analysis model performance by continuously optimizing the prompt.* 

#### 2.2 Imputation for EHR

The statistical methods for imputing time series are straightforward. These methods involve replacing missing values with statistics such as zero, mean value and last observed value [Wells et al., 2013]. Recently, some deep learning models have also been used for imputing time series data, including recurrent neural networks [Cao et al., 2018], deep generative models [Liu et al., 2019; Luo et al., 2019], variational auto-encoders [Fortuin et al., 2020; Ramchandran et al., 2021], and self-attention-based models [Bansal et al., 2021; Shan et al., 2023]. Despite these models achieving state-of-the-art performance in imputation tasks, they are not directly applied to downstream EHR analysis tasks. Moreover, the instability of imputed values has led to a power loss, biased estimates [Ayilara et al., 2019; Van Ginkel et al., 2020], and underperforming models [Li et al., 2021]. We propose optimizing the downstream task directly without imputation to avoid the amplification of intermediate errors caused by imputation.

#### 3 Methodology

We propose Learnable Prompt as Pseudo-Imputation (PAI) for training DNNs on EHR with missing values. PAI introduces a learnable prompt to model the parameter preferences of DNNs for missing values in EHR, rather than structuring data with imputation. The overall framework is presented in Fig. 2. We first define the notations in Sec. 3.1, then describe PAI formally in Sec. 3.2.

#### 3.1 Preliminaries

**Multivariate time series** We consider N multivariate time series with missing values. Let us denote the values of each time series as

$$\mathbf{X} = \{x_{1:L,1:N}\} \in \mathbb{R}^{L \times N} \tag{1}$$

where L is the length of time series and N is the number of features. In this study, we allow each time series to have different lengths L, signifying personalized follow-up frequencies for different patient. Consequently, we employ an observation mask M to represent missing values. M could be formulated as:

$$\mathbf{M} = \{m_{1:L,1:N}\} \in \{0,1\}^{L \times N}$$
(2)

where  $m_{l,n} = 0$  if  $x_{l,n}$  is missing, and  $m_{l,n} = 1$  if  $x_{l,n}$  is observed.

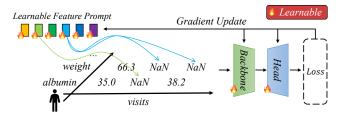


Figure 2: The framework of PAI. The main idea is to model missing values using a learnable prompt vector, which can be optimized by minimizing the loss of downstream tasks.

**DNNs for EHR** For EHR data with missing values, traditional DNNs training protocol utilizes imputation matrices  $\mathbf{I} = \{i_{1:L,1:N}\} \in \mathbb{R}^{L \times N}$  to impute in the missing values. I is not readily available; instead, it needs to be generated based on imputation models. The imputed EHR matrix  $\mathbf{X}' \in \mathbb{R}^{L \times N}$ can be represented as:

$$\mathbf{X}' = [\mathbf{X}, \mathbf{I}] = \begin{cases} x_{l,n}, & \text{if } m_{l,n} \neq 0\\ i_{l,n}, & \text{if } m_{l,n} = 0 \end{cases}$$
(3)

For a plain DNNs, the imputed EHR data is embedded into a *d*-dimensional latent space by the backbone model of the DNNs:

$$\mathbf{e} = \texttt{backbone}(\mathbf{X}') \tag{4}$$

$$= \texttt{backbone}([\mathbf{X}, \mathbf{I}]) \in \mathbb{R}^d \tag{5}$$

Since the *I* is no longer updated during the DNNs training process, and to distinguish it further from the subsequent PAI approach, we use the term frozen for identification. Here, • and • represent the learnable and frozen parameters, respectively. Additionally, the backbone model in this context can be any type of multivariate time series processing model, including RNN, GRU [Cho *et al.*, 2014], Transformers [Vaswani *et al.*, 2017], or specialized models designed for EHR processing, such as ConCare [Ma *et al.*, 2020], SAFARI [Ma *et al.*, 2022], and others.

Furthermore, based on subsequent analysis tasks, DNNs employ specific head models to decode the vector e and make predictions. This process could be formulated as:

$$\hat{\mathbf{y}} = \mathbf{head}(\mathbf{e}) \tag{6}$$

Typically, DNNs use a Linear Layer for classification tasks and an Multi-Layer Perceptron (MLP) for regression tasks.

Finally, DNNs employ a loss function *Loss* to perform gradient updates on all learnable parameters in the model. Typically, DNNs use Cross-Entropy loss for training classification tasks and Mean Squared Error (MSE) loss for training regression tasks.

$$Loss_{cls}(\mathbf{y}, \hat{\mathbf{y}}) = -\frac{1}{K} \sum_{i=1}^{K} (\mathbf{y}_i \cdot \log(\hat{\mathbf{y}}_i) + (1 - \mathbf{y}_i) \cdot \log(1 - \hat{\mathbf{y}}_i))$$
(7)

$$Loss_{reg}(\mathbf{y}, \hat{\mathbf{y}}) = \frac{1}{K} \sum_{i=1}^{K} (\mathbf{y}_i - \hat{\mathbf{y}}_i)^2$$
(8)

where y and  $\hat{y}$  represent the true labels and predicted values, respectively. *K* represents the number of samples in a minibatch.

# 3.2 Learnable Prompt as Pseudo-Imputation (PAI)

PAI achieves direct learning of optimal pseudo-imputation for downstream tasks by introducing a feature prompt. During the training phase, PAI updates the prompt based on the loss of the downstream task. In the inference phase, PAI freezes the prompt and utilizes it for downstream clinical prediction tasks.

**Feature prompt** PAI introduces a learnable prompt vector  $\mathbf{V}$ , and sets the length of  $\mathbf{V}$  as N,

$$\mathbf{V} = [v]_1, [v]_2, \dots, [v]_N \in \mathbb{R}^N \tag{9}$$

which can be initialized arbitrarily, including random initialization or zero initialization. PAI insert this prompt vector into the  $\mathbf{X}$  based on  $\mathbf{M}$ , with different prompts inserted for different features.

$$\mathbf{X}' = [\mathbf{X}, \mathbf{V}] = \begin{cases} v_n, & \text{if } m_{l,n} \neq 0\\ i_{l,n}, & \text{if } m_{l,n} = 0 \end{cases}$$
(10)

**Training Phase** PAI inputs both X and V into DNNs, obtaining the *Loss* through forward-propagation algorithm, and then updating DNNs and V using the back-propagation algorithm. This process can be formulated as:

$$\mathbf{e} = \mathsf{backbone}([\mathbf{X}, \mathbf{V}]) \tag{11}$$

$$\hat{\mathbf{y}} = \mathbf{head}(\mathbf{e}) \tag{12}$$

PAI follows to the original training protocol, employing Cross-Entropy loss for training classification tasks (as shown in Eq.(7)) and MSE loss for training regression tasks (as shown in Eq.(8)).

**Inference Phase** Given DNNs and feature prompt V learned during the training phase, PAI freezes DNNs and V, then inputs X and V into DNNs, producing clinical prediction results for patients.

## **4** Experiments

#### 4.1 Dataset Descriptions

We conduct experiments on two publicly available EHR datasets with two different types of prediction tasks (i.e., classification task and regression task) for evaluation. MIMIC-IV [Johnson *et al.*, 2023] and CDSL [Hospitales, 2020] are two real-world datasets widely used in existing research on DNNs for EHR [Gao *et al.*, 2023]. The statistics of the two datasets are summarized in Appendix. A.1. The datasets are preprocessed following the pipeline in [Gao *et al.*, 2023] with code [Zhu *et al.*, 2023a].

#### 4.2 Experimental Setups

**Implementation Details** We employ a consistently uniform training and evaluation process to compare imputationbased protocol with PAI, conducting comprehensive assessments with different DNNs and tasks. Further experimental implementation details and evaluation metrics can be found in Appendix. A.2 and Appendix. A.3. Baselines Models We conduct experiments with eight backbone models, including four general multivariate time series analysis models (RNN, LSTM, GRU [Cho et al., 2014] and Transformer [Vaswani et al., 2017]) and four specialized EHR analysis models (RETAIN [Choi et al., 2016], Con-Care [Ma et al., 2020], M3Care [Zhang et al., 2022] and SAFARI [Ma et al., 2022]). We use Linear and MLP as head models for different tasks, where Linear is used for classification tasks and MLP is used for regression tasks. We use LOCF [Wells et al., 2013] as the primary imputation model, which is widely used in various deep learning-based EHR analysis tasks [Ma et al., 2020; Zhang et al., 2022; Ma et al., 2022]. Additionally, to further evaluate the performance of PAI, we introduce recent DNN-based imputation models as baselines, including GPVAE [Fortuin et al., 2020], CSDI [Tashiro et al., 2021], TimesNet [Wu et al., 2022] and SATIS [Du et al., 2023]. The detailed information about the aforementioned models can be found in the Appendix. A.4 and Appendix. A.5.

In the comparison between imputation-based protocol and PAI for mortality outcome prediction and Length-of-Stay (LOS) prediction tasks, we employ the aforementioned eight backbone models. In subsequent analyses, we chose RNN and Transformer as representatives for further investigation. RNN and Transformer represent two distinct structural models widely applied in various EHR analysis tasks.

#### 4.3 Experimental Results

Performance on various models and datasets Table. 1 presents the performance of various EHR analysis models on mortality outcome prediction task of MIMIC-IV dataset and CDSL dataset. In each configuration, the performance differences between the imputation-based protocol and the PAI are compared. Experimental results demonstrate that the PAI outperforms the imputation-based protocol in terms of AUROC and AUPRC across all backbone models. For the min(P+, Se) metric, PAI achieves performance improvement in the majority of cases, with equivalent performance to the imputation-based protocol only observed when using LSTM and M3Care to analyze CDSL dataset. Particularly noteworthy is the improvement in the crucial AUPRC metric, where PAI achieves an average performance of  $1.06\%^{\uparrow}$  for the MIMIC-IV dataset and 5.79%<sup>↑</sup> for CDSL. This indicates that the PAI protocol, without introducing non-authentic data, improves the performance of all existing EHR models.

**Performance on various tasks** Table. 2 illustrates the performance of various EHR analysis models in predicting LOS on the MIMIC-IV and CDSL datasets. Experimental results indicate that in all cases, PAI outperforms the imputationbased protocol comprehensively. Overall, compared to the imputation-based protocol, PAI achieves an average performance of 1.99% in MSE, 1.00% in RMSE, and 3.42% in MAE on MIMIC-IV dataset. On CDSL dataset, it attains an average performance of 12.16% in MSE, 6.19% in RMSE, and 22.51% in MAE. This further underscores the performance advantage of PAI on various tasks. Additionally, the results of two tasks using machine learning models can be found in the Appendix. A.6 and Appendix. A.7.

Models		MIMIC-IV		CDSL			
1100015	min(P+,Se)(†)	AUROC(†)	AUPRC(↑)	min(P+,Se)(↑)	AUROC(↑)	AUPRC(†)	
RNN	0.5033	0.8487	0.5177	0.8182	0.9637	0.8692	
RNN+PAI	0.5105	0.8494	0.5283	0.8889	0.9810	0.9322	
LSTM	0.5024	0.8517	0.5312	0.8148	0.9593	0.8593	
LSTM+PAI	0.5327	0.8605	0.5364	0.8148	0.9815	0.8989	
GRU	0.5163	0.8631	0.5448	0.8148	0.9677	0.8862	
<b>GRU+</b> PAI	0.5212	0.8633	0.5472	0.8704	0.9800	0.9354	
Transformer	0.4780	0.8466	0.4665	0.7241	0.9492	0.7374	
Transformer+PAI	0.4951	0.8467	0.4834	0.7368	0.9509	0.7670	
RETAIN	0.5245	0.8643	0.5500	0.7963	0.9398	0.8166	
RETAIN+PAI	0.5539	0.8698	0.5597	0.8000	0.9800	0.8972	
ConCare	0.5229	0.8571	0.5403	0.7455	0.9443	0.8497	
ConCare+PAI	0.5296	0.8630	0.5539	0.8545	0.9787	0.9090	
M3Care	0.5016	0.8453	0.5177	0.8333	0.9669	0.8633	
M3Care+PAI	0.5131	0.8491	0.5300	0.8333	0.9762	0.9099	
SAFARI	0.4578	0.8391	0.4597	0.6296	0.9311	0.6698	
SAFARI+PAI	0.4719	0.8425	0.4740	0.7593	0.9518	0.7653	

Table 1: Performance Comparisons for Mortality Outcome Prediction Task using Imputation-based Protocol and PAI.

Table 2: Performance Comparisons for Length-of-Stay Prediction Task using Imputation-based Protocol and PAI.

Models		MIMIC-IV		CDSL			
Widdens	MSE $(\downarrow)$	RMSE $(\downarrow)$	MAE $(\downarrow)$	MSE $(\downarrow)$	RMSE $(\downarrow)$	MAE $(\downarrow)$	
RNN	2.9602	1.7205	1.0049	0.1458	0.3818	0.1580	
RNN+PAI	2.8383	1.6847	0.9580	0.1383	0.3720	0.1504	
LSTM	2.9153	1.7074	0.9795	0.1434	0.3787	0.1730	
LSTM+PAI	2.8747	1.6955	0.9460	0.1196	0.3458	0.1316	
GRU	2.8944	1.7013	0.9860	0.1556	0.3945	0.1876	
<b>GRU+</b> PAI	2.8896	1.6998	0.9636	0.1303	0.3610	0.1694	
Transformer	3.0805	1.7551	1.0347	0.1362	0.3691	0.1659	
Transformer+PAI	3.0593	1.7491	1.0190	0.1253	0.3540	0.1345	
RETAIN	2.9668	1.7224	0.9784	0.1753	0.4187	0.2112	
RETAIN+PAI	2.8610	1.6915	0.9180	0.1259	0.3548	0.1362	
ConCare	2.9278	1.7111	0.9858	0.1292	0.3595	0.1290	
ConCare+PAI	2.8249	1.6807	0.9510	0.1282	0.3580	0.0879	
M3Care	2.9616	1.7209	0.9956	0.1447	0.3804	0.1456	
M3Care+PAI	2.9538	1.7187	0.9708	0.1288	0.3589	0.1100	
SAFARI	2.9919	1.7297	0.9940	0.1309	0.3618	0.1408	
SAFARI+PAI	2.9253	1.7103	0.9602	0.1235	0.3514	0.0960	

**Performance comparison of PAI and imputation models** Table. 3 displays the results of mortality outcome prediction task using various imputation models and PAI. The results in Table. 3 indicate that PAI outperforms all imputation models across all metrics. Additionally, we observed that under these imputation models, the performance of RNN and Transformer is inferior to that under LOCF imputation. For instance, with LOCF imputation, RNN achieved an AUPRC value of 51.77%, while using SAITS as the imputation model, RNN obtained an AUPRC value of 45.15% ( $6.62\%\downarrow$ ). Similar results were observed with other backbone models or datasets. This suggests that LOCF are superior, confirming the rationality of LOCF as a representative of imputationbased protocol. Importantly, this also demonstrates that a good imputation model does not necessarily contribute to better assistance for downstream clinical prediction tasks.

**Robustness for various initialization strategies of learnable feature prompt** We employ different initialization strategies for feature prompt of PAI, including zero initialization, using the median values of features for initialization, and random initialization. The results are presented in Table. 4. When using random initialization, we change the seed and conduct 5 repeated experiments, then report the mean and standard deviation of the experimental results. The results in Table. 4 indicate that PAI is insensitive to different initializa-

Models	Imputation	MIMIC-IV			CDSL		
	inputation .	min(P+,Se)(†)	AUROC(↑)	AUPRC(↑)	min(P+,Se)(↑)	AUROC(↑)	AUPRC(↑)
	GPVAE	0.4796	0.8356	0.4515	0.7818	0.9544	0.8262
	CSDI	0.2720	0.6528	0.2251	0.6666	0.9171	0.7712
RNN	TimesNet	0.4869	0.8321	0.4683	0.8148	0.9609	0.8535
KININ	SAITS	0.4739	0.8383	0.4661	0.8182	0.9706	0.8884
	PAI	0.5105	0.8494	0.5283	0.8889	0.9810	0.9322
	GPVAE	0.4738	0.8316	0.4361	0.7091	0.9455	0.7643
	CSDI	0.3344	0.7267	0.3013	0.4815	0.8014	0.5048
Transformer	TimesNet	0.4519	0.8298	0.4452	0.7037	0.9443	0.7102
	SAITS	0.4421	0.8298	0.4166	0.6666	0.9446	0.7231
	PAI	0.4951	0.8467	0.4834	0.7368	0.9509	0.7670

Table 4: Performance of PAI on Mortality Outcome Prediction Task using Various Prompt Initialization Strategies.

Models	Init Stra <sup>*</sup>	min(P+,Se)(↑)	$AUROC(\uparrow)$	$AUPRC(\uparrow)$			
MIMIC							
	median	0.5287	0.8537	0.5298			
	zero	0.5298	0.8576	0.5265			
RNN	random <sup>**</sup>	0.5259	0.8495	0.5243			
	Tandom	(0.0020)	(0.0041)	(0.0039)			
	median	0.4899	0.8495	0.4837			
	zero	0.4857	0.8521	0.4820			
Transformer	**	0.4855	0.8492	0.4813			
	random	(0.0037)	(0.0014)	(0.0077)			
		CDSL					
	median	0.8727	0.9785	0.9249			
	zero	0.8888	0.9774	0.9213			
RNN	**	0.8845	0.9848	0.9405			
	random	(0.0132)	(0.0039)	(0.0102)			
	median	0.7478	0.9522	0.7559			
	zero	0.7336	0.9534	0.7600			
Transformer	**	0.7492	0.9605	0.7623			
	random	(0.0186)	(0.0045)	(0.0132)			

\* Initialization strategies of learnable feature prompt.

Experiments were repeated ten times, and the results are reported as the mean and standard deviation. The first row represents the mean value, and the second row represents the standard deviation.

tion methods, further demonstrating the robustness of PAI.

**Robustness against data insufficiency** We evaluate the robustness of PAI against insufficient training samples. We reduce the sample size (i.e., the number of patients) of the training set from 70% to 50%/40%/30%/20%/10% of the whole dataset to simulate the scenario of data insufficiency, and the test set is fixed for a fair comparison. We conduct experiments on those different settings, and the performances of AUROC and AUPRC are plotted in Fig. 3. As is shown in Fig. 3, PAI consistently outperforms all selected baselines under all settings. Furthermore, as the size of the training set shrinks, the performances of imputation-base protocol decrease more sharply than ours, leading to a more significant performance gap. For example, in the case of RNN on the

CDSL dataset, even when we adopt only 10% of data for training, PAI still reaches an AUROC of 96.31% and an AUPRC of 86.70%, while imputation-base protocol drop to 94.31% AUROC (2.00%) and 74.66% AUPRC (12.04%). Those results indicate that PAI is more tolerant of data insufficiency with greater robustness.

Robustness against higher missing rates We evaluate the robustness of PAI on data with higher missing rates. We randomly drop values in the training set, adjust the missing rate of MIMIC-IV and CDSL to simulate a higher proportion of missing values. To ensure the same data distribution, we apply the same operations to the validation and test sets. We ensure that manually created missing values are exactly consistent when comparing with baseline models. The performance in terms of AUROC and AUPRC is plotted in Fig. 4. From Fig. 4, we observe a sharp decline in performance as the missing values gradually increase, for both PAI and imputation-based protocol. However, similar to the results with insufficient data, PAI exhibits higher robustness compared to imputation-based protocol. For instance, in the case of RNN on the MIMIC dataset, when the missing rate is the original 70%, PAI achieves a 0.07%<sup>↑</sup> AUROC and 1.06% AUPRC compared to imputation-based protocol, and when the missing rate increases to 90%, PAI achieves 11.03%<sup>†</sup> (10.96%<sup>†</sup>) AUROC and 2.27%<sup>†</sup> (1.21%<sup>†</sup>) AUPRC.

Zero-shot capability on cross-institutional data with nonoverlapping features Zero-shot evaluation on new institutional data, where features do not overlap, is a practical scenario. The non-overlapping nature of data between institutions hinders this development, as features present in the original training dataset may not appear in the new dataset, and vice versa. We assess the robustness of PAI by randomly drop features in the test set to simulate the situation. We randomly drop 1/5/10/20/30 features, where for 1 feature, we test scenarios where each individual feature is dropped, and for 5/10/20/30 features, we perform random dropout and repeated the experiments with different seeds for 50 times. We report the median, 25%, and 75% confidence intervals over multiple experiments. The results, as shown in Fig. 5, demonstrate that PAI consistently outperforms the imputation-based protocol. As the number of non-

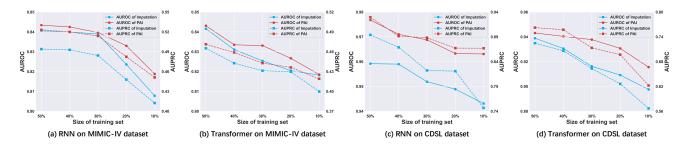


Figure 3: Performance comparison of PAI and imputation-based protocol with different amount of training data on mortality outcome prediction task. Please note that AUROC and AUPRC are presented using a dual-axis plotting approach for better visualization.

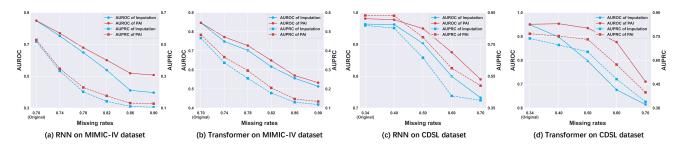


Figure 4: Performance comparison of PAI and imputation-based protocol with different missing rates on mortality outcome prediction task. Please note that AUROC and AUPRC are presented using a dual-axis plotting approach for better visualization.

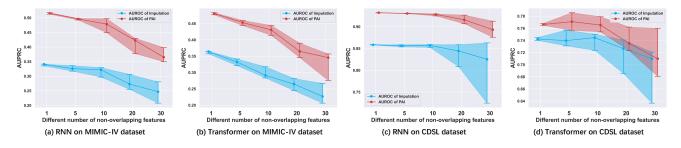


Figure 5: Zero-shot performance comparison of PAI and imputation-based protocol with different number of non-overlapping features on mortality outcome prediction task. The median, 25%, and 75% confidence intervals over multiple experiments are reported.

overlapping features increases, PAI exhibits smaller fluctuations and higher robustness.

#### 5 Limitations, Discussion and Conclusion

Though the performance is excellent, the results of PAI are relatively difficult to interpret, like other continuous prompt learning methods in NLP and CV. Despite our extensive observations, we are still deciphering the specific meaning of the feature prompt ultimately learned by the PAI. Importantly, as of now, PAI has only eliminated the necessity for imputation in the original training protocol. However, PAI lacks the capability to provide conditional prompt optimization for different groups or patients. We believe that prompt for different images in the CV domain have distinct prompts [Zhou *et al.*, 2022]. The exploration of prompts in the EHR domain still requires the community to invest more efforts in narrowing the differences in individualization of prompts.

In this work, we reassess the necessity of imputation in the original deep learning protocol, arguing that the introduction of non-realistic data through imputation leads to power loss, biased estimates, and underperforming models. To overcome the challenges of DNNs with structured inputs, we propose a new protocol aimed at modeling missing values through the continuous optimization of prompts. We reveal that despite being a learning-based approach, PAI outperforms the original imputation-based protocol across various EHR analysis models. Additionally, PAI trains feature prompt on the training set and freezes it during evaluation, ensuring that PAI does not introduce any issues related to information leakage. The simplicity of PAI allows for easy scalability in future work, and there remain many intriguing questions to explore. In summary, we hope the empirical results and insights presented in this work pave the way for future EHR analysis, inspiring the community to focus on modeling and analysis without imputation.

## Acknowledgments

This work was supported by the National Natural Science Foundation of China (No.82241052), and the Xuzhou Scientific and Technological Projects (No.KC23143).

# References

- [Ayilara *et al.*, 2019] Olawale F Ayilara, Lisa Zhang, Tolulope T Sajobi, Richard Sawatzky, Eric Bohm, and Lisa M Lix. Impact of missing data on bias and precision when estimating change in patient-reported outcomes from a clinical registry. *Health and quality of life outcomes*, 17:1–9, 2019.
- [Bansal *et al.*, 2021] Parikshit Bansal, Prathamesh Deshpande, and Sunita Sarawagi. Missing value imputation on multidimensional time series. *Proceedings of the VLDB Endowment*, 14(11):2533–2545, 2021.
- [Cao *et al.*, 2018] Wei Cao, Dong Wang, Jian Li, Hao Zhou, Lei Li, and Yitan Li. Brits: Bidirectional recurrent imputation for time series. *Advances in neural information processing systems*, 31, 2018.
- [Che et al., 2018] Zhengping Che, Sanjay Purushotham, Kyunghyun Cho, David Sontag, and Yan Liu. Recurrent neural networks for multivariate time series with missing values. *Scientific reports*, 8(1):6085, 2018.
- [Cho et al., 2014] Kyunghyun Cho, Bart van Merrienboer, Caglar Gulcehre, Dzmitry Bahdanau, Fethi Bougares, Holger Schwenk, and Yoshua Bengio. Learning phrase representations using rnn encoder–decoder for statistical machine translation. In Proceedings of the 2014 Conference on Empirical Methods in Natural Language Processing (EMNLP), page 1724. Association for Computational Linguistics, 2014.
- [Choi *et al.*, 2016] Edward Choi, Mohammad Taha Bahadori, Jimeng Sun, Joshua Kulas, Andy Schuetz, and Walter Stewart. Retain: An interpretable predictive model for healthcare using reverse time attention mechanism. *Advances in neural information processing systems*, 29, 2016.
- [Cui et al., 2023] Yang Cui, Lifeng Han, and Goran Nenadic. Medtem2. 0: Prompt-based temporal classification of treatment events from discharge summaries. In Proceedings of the 61st Annual Meeting of the Association for Computational Linguistics (Volume 4: Student Research Workshop), pages 160–183, 2023.
- [Doove *et al.*, 2014] Lisa L Doove, Stef Van Buuren, and Elise Dusseldorp. Recursive partitioning for missing data imputation in the presence of interaction effects. *Computational statistics & data analysis*, 72:92–104, 2014.
- [Du *et al.*, 2023] Wenjie Du, David Côté, and Yan Liu. Saits: Self-attention-based imputation for time series. *Expert Systems with Applications*, 219:119619, 2023.
- [Fortuin et al., 2020] Vincent Fortuin, Dmitry Baranchuk, Gunnar Rätsch, and Stephan Mandt. Gp-vae: Deep probabilistic time series imputation. In *International conference* on artificial intelligence and statistics, pages 1651–1661. PMLR, 2020.

- [Gao *et al.*, 2023] Junyi Gao, Yinghao Zhu, Wenqing Wang, Yasha Wang, Wen Tang, Ewen M. Harrison, and Liantao Ma. A comprehensive benchmark for covid-19 predictive modeling using electronic health records in intensive care, 2023.
- [Hospitales, 2020] HM Hospitales. Covid data save lives. https://www.hmhospitales.com/prensa/notas-de-prensa/ comunicado-covid-data-save-lives, 2020. Accessed: 2024-01-16.
- [Jiang et al., 2020] Zhengbao Jiang, Frank F Xu, Jun Araki, and Graham Neubig. How can we know what language models know? *Transactions of the Association for Computational Linguistics*, 8:423–438, 2020.
- [Johnson *et al.*, 2023] Alistair EW Johnson, Lucas Bulgarelli, Lu Shen, Alvin Gayles, Ayad Shammout, Steven Horng, Tom J Pollard, Sicheng Hao, Benjamin Moody, Brian Gow, et al. Mimic-iv, a freely accessible electronic health record dataset. *Scientific data*, 10(1):1, 2023.
- [Lester *et al.*, 2021] Brian Lester, Rami Al-Rfou, and Noah Constant. The power of scale for parameter-efficient prompt tuning. In *Proceedings of the 2021 Conference on Empirical Methods in Natural Language Processing*, pages 3045–3059, 2021.
- [Li and Liang, 2021] Xiang Lisa Li and Percy Liang. Prefixtuning: Optimizing continuous prompts for generation. In Proceedings of the 59th Annual Meeting of the Association for Computational Linguistics and the 11th International Joint Conference on Natural Language Processing (Volume 1: Long Papers), pages 4582–4597, 2021.
- [Li *et al.*, 2021] Jiang Li, Xiaowei S Yan, Durgesh Chaudhary, Venkatesh Avula, Satish Mudiganti, Hannah Husby, Shima Shahjouei, Ardavan Afshar, Walter F Stewart, Mohammed Yeasin, et al. Imputation of missing values for electronic health record laboratory data. *NPJ digital medicine*, 4(1):147, 2021.
- [Liu *et al.*, 2019] Yukai Liu, Rose Yu, Stephan Zheng, Eric Zhan, and Yisong Yue. Naomi: Non-autoregressive multiresolution sequence imputation. *Advances in neural information processing systems*, 32, 2019.
- [Liu et al., 2021] Xiao Liu, Kaixuan Ji, Yicheng Fu, Weng Lam Tam, Zhengxiao Du, Zhilin Yang, and Jie Tang. P-tuning v2: Prompt tuning can be comparable to finetuning universally across scales and tasks. arXiv preprint arXiv:2110.07602, 2021.
- [Luo et al., 2019] Yonghong Luo, Ying Zhang, Xiangrui Cai, and Xiaojie Yuan. E2gan: End-to-end generative adversarial network for multivariate time series imputation. In Proceedings of the 28th international joint conference on artificial intelligence, pages 3094–3100. AAAI Press Palo Alto, CA, USA, 2019.
- [Ma et al., 2020] Liantao Ma, Chaohe Zhang, Yasha Wang, Wenjie Ruan, Jiangtao Wang, Wen Tang, Xinyu Ma, Xin Gao, and Junyi Gao. Concare: Personalized clinical feature embedding via capturing the healthcare context. Proceedings of the AAAI Conference on Artificial Intelligence, 34(01):833–840, Apr. 2020.

- [Ma *et al.*, 2022] Xinyu Ma, Yasha Wang, Xu Chu, Liantao Ma, Wen Tang, Junfeng Zhao, Ye Yuan, and Guoren Wang. Patient health representation learning via correlational sparse prior of medical features. *IEEE Transactions on Knowledge and Data Engineering*, 2022.
- [Ma et al., 2023] Liantao Ma, Chaohe Zhang, Junyi Gao, Xianfeng Jiao, Zhihao Yu, Yinghao Zhu, Tianlong Wang, Xinyu Ma, Yasha Wang, Wen Tang, Xinju Zhao, Wenjie Ruan, and Tao Wang. Mortality prediction with adaptive feature importance recalibration for peritoneal dialysis patients. *Patterns*, 4(12), 2023.
- [Madow *et al.*, 1983] William Gregory Madow, Harold Nisselson, Ingram Olkin, Donald B Rubin, et al. Incomplete data in sample surveys. (*No Title*), 1983.
- [Marcoulides and Schumacker, 2013] George A Marcoulides and Randall E Schumacker. *Advanced structural equation modeling: Issues and techniques*. Psychology Press, 2013.
- [Petroni et al., 2019] Fabio Petroni, Tim Rocktäschel, Sebastian Riedel, Patrick Lewis, Anton Bakhtin, Yuxiang Wu, and Alexander Miller. Language models as knowledge bases? In Proceedings of the 2019 Conference on Empirical Methods in Natural Language Processing and the 9th International Joint Conference on Natural Language Processing (EMNLP-IJCNLP). Association for Computational Linguistics, 2019.
- [Ramchandran *et al.*, 2021] Siddharth Ramchandran, Gleb Tikhonov, Kalle Kujanpää, Miika Koskinen, and Harri Lähdesmäki. Longitudinal variational autoencoder. In *International Conference on Artificial Intelligence and Statistics*, pages 3898–3906. PMLR, 2021.
- [Shan *et al.*, 2023] Siyuan Shan, Yang Li, and Junier B Oliva. Nrtsi: Non-recurrent time series imputation. In *ICASSP 2023-2023 IEEE International Conference on Acoustics, Speech and Signal Processing (ICASSP)*, pages 1–5. IEEE, 2023.
- [Shickel *et al.*, 2017] Benjamin Shickel, Patrick James Tighe, Azra Bihorac, and Parisa Rashidi. Deep ehr: a survey of recent advances in deep learning techniques for electronic health record (ehr) analysis. *IEEE journal of biomedical and health informatics*, 22(5):1589–1604, 2017.
- [Shin et al., 2020] Taylor Shin, Yasaman Razeghi, Robert L Logan IV, Eric Wallace, and Sameer Singh. Autoprompt: Eliciting knowledge from language models with automatically generated prompts. In *Proceedings of the 2020 Conference on Empirical Methods in Natural Language Processing (EMNLP)*, pages 4222–4235, 2020.
- [Tashiro et al., 2021] Yusuke Tashiro, Jiaming Song, Yang Song, and Stefano Ermon. Csdi: Conditional scorebased diffusion models for probabilistic time series imputation. Advances in Neural Information Processing Systems, 34:24804–24816, 2021.
- [Taylor *et al.*, 2023] Niall Taylor, Yi Zhang, Dan W Joyce, Ziming Gao, Andrey Kormilitzin, and Alejo Nevado-Holgado. Clinical prompt learning with frozen language

models. *IEEE Transactions on Neural Networks and Learning Systems*, 2023.

- [Van Ginkel *et al.*, 2020] Joost R Van Ginkel, Marielle Linting, Ralph CA Rippe, and Anja van der Voort. Rebutting existing misconceptions about multiple imputation as a method for handling missing data. *Journal of personality assessment*, 102(3):297–308, 2020.
- [Vaswani *et al.*, 2017] Ashish Vaswani, Noam Shazeer, Niki Parmar, Jakob Uszkoreit, Llion Jones, Aidan N Gomez, Łukasz Kaiser, and Illia Polosukhin. Attention is all you need. *Advances in neural information processing systems*, 30, 2017.
- [Wang and Sun, 2022] Zifeng Wang and Jimeng Sun. Promptehr: Conditional electronic healthcare records generation with prompt learning. In 2022 Conference on Empirical Methods in Natural Language Processing, EMNLP 2022, 2022.
- [Wells *et al.*, 2013] Brian J Wells, Kevin M Chagin, Amy S Nowacki, and Michael W Kattan. Strategies for handling missing data in electronic health record derived data. *Egems*, 1(3), 2013.
- [Wu et al., 2022] Haixu Wu, Tengge Hu, Yong Liu, Hang Zhou, Jianmin Wang, and Mingsheng Long. Timesnet: Temporal 2d-variation modeling for general time series analysis. In *The Eleventh International Conference on Learning Representations*, 2022.
- [Yoshikawa *et al.*, 2020] Akane Yoshikawa, Jiang Li, and Herbert Y Meltzer. A functional htr1a polymorphism, rs6295, predicts short-term response to lurasidone: Confirmation with meta-analysis of other antipsychotic drugs. *The pharmacogenomics journal*, 20(2):260–270, 2020.
- [Zhang et al., 2022] Chaohe Zhang, Xu Chu, Liantao Ma, Yinghao Zhu, Yasha Wang, Jiangtao Wang, and Junfeng Zhao. M3care: Learning with missing modalities in multimodal healthcare data. In Proceedings of the 28th ACM SIGKDD Conference on Knowledge Discovery and Data Mining, pages 2418–2428, 2022.
- [Zhong et al., 2021] Zexuan Zhong, Dan Friedman, and Danqi Chen. Factual probing is [mask]: Learning vs. learning to recall. In Proceedings of the 2021 Conference of the North American Chapter of the Association for Computational Linguistics: Human Language Technologies, pages 5017–5033, 2021.
- [Zhou et al., 2022] Kaiyang Zhou, Jingkang Yang, Chen Change Loy, and Ziwei Liu. Conditional prompt learning for vision-language models. In Proceedings of the IEEE/CVF Conference on Computer Vision and Pattern Recognition, pages 16816–16825, 2022.
- [Zhu *et al.*, 2023a] Yinghao Zhu, Wenqing Wang, Junyi Gao, and Liantao Ma. Pyehr: A predictive modeling toolkit for electronic health records. https://github.com/ yhzhu99/pyehr, 2023.
- [Zhu et al., 2023b] Yinghao Zhu, Zixiang Wang, Long He, Shiyun Xie, Zixi Chen, Jingkun An, Liantao Ma, and

Chengwei Pan. Leveraging prototype patient representations with feature-missing-aware calibration to mitigate ehr data sparsity, 2023.

# **A** Appendix

# A.1 Statistics of the MIMIC-IV and CDSL Datasets

Table 5: Statistics of the MIMIC-IV and CDSL Datasets.

	Total	Alive	Dead				
MIMIC-IV [Johnson et al., 2023]							
<ul><li># Patients</li><li># Records</li><li># Avg. records</li></ul>	56,888 4,055,519 42.0 [24.0, 75.0]	51,451 (90.44 %) 3,466,575 (85.48 %) 41.0 [24.0, 72.0]	5,437 (9.56 %) 588,944 (14.52 %) 59.0 [24.0, 137.0]				
# Features Length of stay	42.1 [24.0, 75.2]	61 41.0 [24.0, 71.9]	61.2[25.2, 138.6]				
CDSL [Hospitales, 2020]							
<ul><li># Patients</li><li># Records</li><li># Avg. records</li></ul>	4,255 123,044 24.0 [15, 39]	3,715 (87.31%) 108,142 (87.89%) 25.0 [15, 39]	540 (12.69%) 14,902 (12.11%) 22.5 [11, 37]				
# Features Length of stay	6.4 [4.0, 11.0]	99 6.1 [4.0, 11.0]	6.0 [3.0, 10.0]				

# A.2 Implementation Details

We implemente our method using PyTorch v1.7.1 and conduct experiments on a machine equipped with an Nvidia Quadro RTX 8000 GPU. For each dataset, we employ stratified sampling to split the data into training, validation, and test sets in a 7:1:2 ratio. To ensure a fair comparison of different methods, we select model hyperparameters based on the performance on the validation set and report the performance on the test set. All methods are trained for 100 epochs using the Adam optimizer. We set the learning rate of DNNs to 1e-2, and for better prompt learning, we set the learning rate of prompts smaller than the learning rate of DNNs, eventually fix at 1e-3. No other learning rate decay or warm-up strategies are employed. We set the dimensionality of the latent representations for all models to 32.

### A.3 Evalutation Metrics

We assess the performance of the binary classification tasks with three evaluation metrics: area under the receiver operating characteristic curve (AUROC), area under the precisionrecall curve (AUPRC), and the minimum of precision and sensitivity (Min(P+,Se)). Here we emphasize that among the three metrics, AUPRC is a more informative and primary metric when dealing with a highly imbalanced dataset like ours. For regression tasks, we select mean absolute error (MAE), mean squared error (MSE), and rooted-MSE (RMSE) as our evaluation metrics.

# A.4 Baseline DNNs

We employ four common multivariate time series analysis models and four specialized EHR analysis models as backbone models to extract the hidden layer embeddings of EHR.

• **RNN** is a type of recursive neural network, utilizes neurons with self-feedback to handle sequences of arbitrary length.

- **LSTM** enhances the handling of long-term dependencies compared to RNN by introducing memory cells and forget gate mechanisms. It effectively addresses the issues of gradient vanishing and exploding, leading to improved model performance.
- **GRU** [Cho *et al.*, 2014] (EMNLP 2014) addresses the issues of gradient vanishing and exploding encountered by traditional RNNs when dealing with long sequences by introducing a reset gate and an update gate. Compared to LSTM, GRU has fewer model parameters and higher training efficiency.
- **Transformer** [Vaswani *et al.*, 2017] (NeurIPS 2017) introduces a self-attention mechanism, efficiently capturing long-range dependencies in sequential data and supporting parallel computation, a capability not fulfilled by RNN networks.
- **RETAIN** [Choi *et al.*, 2016] (NeurIPS 2016) designs two neural attention mechanisms to apply different weights to different visits and medical features, thence detecting significant visits and features through their attention weights.
- **ConCare** [Ma *et al.*, 2020] (AAAI 2020) applies several individual encoders to embed every medical feature separately, and employs the self-attention mechanism to learn feature correlations. The correlations are explicitly interpreted by the query-key attention weights.
- M3Care [Zhang *et al.*, 2022] (WWW 2022) estimates task-relevant information for missing values in the latent space using auxiliary information from similar neighbors of each patient. It employs task-guided modality-adaptive similarity measures for assessment.
- **SAFARI** [Ma *et al.*, 2022] (TKDE 2022) leverages the Laplacian kernel metric to measure pairwise feature correlations in latent representation spaces, and applies the spectral clustering algorithm to cluster features into groups, then realize the optimal value reformulation paradigm with graph convolutional networks.

For the head network, we follow the description of methodology. We employ a Linear layer as the head network for downstream classification tasks, while use an MLP model for regression tasks.

- **Linear** performs matrix multiplication between the input and the weight matrix, adding a bias term.
- MLP consists of multiple fully connected layers, where each fully connected layer typically includes a Linear layer followed by a non-linear activation function. Multi-layer perceptrons learn more complex feature representations by stacking these layers.

# A.5 Baseline Imputation Models

To further demonstrate the performance of PAI, we select several deep learning imputation models as baseline models for comparison.

• GPVAE [Fortuin *et al.*, 2020] (AISTATS 2023) proposes a VAE architecture for multivariate time series

Table 6: Performance Comparisons for Mortality Outcome Prediction Task using Machine Learning Models

Models	MIMIC-IV			CDSL		
1100015	min(P+,Se)(†)	AUROC(↑)	AUPRC(↑)	min(P+,Se)(†)	AUROC(↑)	AUPRC(↑)
RF	0.4461	0.8106	0.4344	0.7455	0.9414	0.7704
DT	0.4323	0.8094	0.3986	0.6667	0.9233	0.6415
GBDT	0.4708	0.8319	0.4619	0.7273	0.9504	0.7821
CatBoost	0.4667	0.8254	0.4479	0.7407	0.9535	0.8015
XGBoost	0.4690	0.8327	0.4596	0.7593	0.9558	0.7950

Table 7: Performance Comparisons for Length-of-Stay Prediction Task using Machine Learning Models

Models	MIMIC-IV			CDSL		
1100015	$MSE (\downarrow)$	RMSE $(\downarrow)$	MAE $(\downarrow)$	MSE $(\downarrow)$	RMSE $(\downarrow)$	MAE $(\downarrow)$
RF	3.2519	1.8033	1.1969	2.3618	1.5368	1.4695
DT	3.2941	1.8150	1.2005	2.5249	1.5890	1.4716
GBDT	3.2337	1.7982	1.1959	2.4013	1.5496	1.4687
CatBoost	3.2387	1.7996	1.1993	2.3391	1.5294	1.4630
XGBoost	3.2305	1.7974	1.1942	2.3542	1.5343	1.4589

imputation with a GP prior in the latent space to capture temporal dynamics, and proposes a Cauchy kernel to allow the time series to display dynamics at multiple scales in a reduced dimensionality.

- **CSDI** [Tashiro *et al.*, 2021] (NeurIPS 2021) is a conditional score-based diffusion models for imputation, utilizes score-based diffusion models conditioned on observed data.
- **TimesNet** [Wu *et al.*, 2022] (ICLR 2022) can discover the multi-periodicity adaptively and extract the complex temporal variations from transformed 2D tensors by a parameter-efficient inception block, achieves consistent state-of-the-art in short- and long-term forecasting, imputation, classification, and anomaly detection tasks.
- **SAITS** [Du *et al.*, 2023] (EXPERT SYST APPL 2023) is a method based on the self-attention mechanism for missing value imputation in multivariate time series. Trained by a joint-optimization approach, SAITS learns missing values from a weighted combination of two diagonally-masked self-attention blocks.

### A.6 Performance of Mortality Outcome Prediction Task using Machine Learning Models

To provide a comprehensive benchmark comparison between existing models, we further introduce machine learning models for baseline comparison.

- **Decision tree (DT)** is a non-parametric supervised learning algorithm with a hierarchical tree structure. DT has been widely applied in many clinical predictive tasks, such as mortality prediction for peritoneal dialysis patients.
- Random forest (RF) is a supervised ensemble learning method for classification, regression and other tasks. It

constructs a multitude of decision trees during the training period. RF has been used to predict the patients' severity of the COVID-19 case and possible mortality outcome, recovery or death.

- Gradient Boosting Decision Tree (GBDT) is a widelyused algorithm for solving prediction problems in both classification and regression tasks. GBDT takes decision trees as the base learner and determines final prediction results based on a series of DTs' outputs. GBDT exhibits good performance in performing COVID-19 mortality prediction tasks with structured clinical data.
- **XGBoost** is a recursive tree-based supervised machine learning classifier. XGBoost has been used to predict the mortality for COVID-19 infected patients.
- **CatBoost** is also a gradient boost machine learning framework. It builds a symmetric tree and uses an ordered boosting strategy with a faster training and prediction speed compared to XGBoost. Catboost has been used to predict and detect the number of confirmed and death cases of COVID-19.

Table. 6 presents the performance of machine learning models on the mortality outcome prediction task, indicating that the performance of all machine learning models is generally lower than that of deep learning models. As PAI optimizes the prompt based on the loss function, in this work, we do not use PAI to enhance the performance of machine learning models on EHR with missing values.

#### A.7 Performance of Length-of-Stay Prediction Task using Machine Learning Models

We further evaluate the performance of machine learning models on the length-of-stay prediction task, and the experimental results are shown in Table. 7. Similar to the results observed in the mortality outcome prediction task, a comparable trend is evident from Table. 7.