TRADEOFFS BETWEEN ALIGNMENT AND HELPFUL-NESS IN LANGUAGE MODELS WITH REPRESENTATION ENGINEERING

Yotam Wolf, Noam Wies, Dorin Shteyman, Binyamin Rothberg, Yoav Levine, and Amnon Shashua The Hebrew University

{yotamwolf, noam.wies, dorin.shteyman, binyamin.rothberg yoav.levine, shashua}@cs.huji.ac.il

ABSTRACT

Language model alignment has become an important component of AI safety, allowing safe interactions between humans and language models, by enhancing desired behaviors and inhibiting undesired ones. It is often done by tuning the model or inserting preset aligning prompts. Recently, representation engineering, a method which alters the model's behavior via changing its representations post-training, was shown to be effective in aligning LLMs (Zou et al., 2023a). Representation engineering yields gains in alignment oriented tasks such as resistance to adversarial attacks and reduction of social biases, but was also shown to cause a decrease in the ability of the model to perform basic tasks. In this paper we study the tradeoff between the increase in alignment and decrease in helpfulness of the model. We propose a theoretical framework which provides bounds for these two quantities, and demonstrate their relevance empirically. First, we find that under the conditions of our framework, alignment can be guaranteed with representation engineering, and at the same time that helpfulness is harmed in the process. Second, we show that helpfulness is harmed quadratically with the norm of the representation engineering vector, while the alignment increases linearly with it, indicating a regime in which it is efficient to use representation engineering. We validate our findings empirically, and chart the boundaries to the usefulness of representation engineering for alignment. Our code is available at https://github.com/ dorin133/REPE alignment helpfulness tradeoff.

1 Introduction

Advancements in large language model (LLM) development over the last few years have given LLMs a variety of abilities that allow them to serve as general purpose assistants in a wide range of tasks, such as broad-scoped question answering, writing assistance, teaching, and more (Radford et al., 2019; Devlin et al., 2019; Brown et al., 2020; Schulman et al., 2023; OpenAI, 2023; Bubeck et al., 2023; Nori et al., 2023; West, 2023; Park et al., 2023a). The vast use of LLMs for such purposes has raised concerns due to the harm they can cause their users, such as serving fake information (Lin et al., 2022; Weidinger et al., 2022), behaving offensively, feeding social biases (Hutchinson et al., 2020; Venkit et al., 2022; Weidinger et al., 2022), or encouraging problematic behaviors by users Roose (2023); Atillah (2023). Alignment is often the term given for the process of removing these undesired behaviors (Yudkowsky, 2001; Taylor et al., 2016; Amodei et al., 2016; Shalev-Shwartz et al., 2020; Hendrycks et al., 2021; Pan et al., 2022; Ngo, 2022).

There are several different approaches to performing alignment in LLMs, such as including aligning prompts Askell et al. (2021); Rae et al. (2021) which was shown to improve alignment and decrease toxicity in LLMs, and the procedure of reinforcement learning from human feedback (RLHF) which trains language models to be helpful and harmless (Bai et al., 2022). Though effective to an extent, these approaches are still dangerously frail, as several works have shown that adversarial prompts can trigger negative behaviors in LLMs Wallace et al. (2019); Yu & Sagae (2021); Xu et al. (2021); Subhash (2023); Zou et al. (2023b). The work of Wolf et al. (2023) provides a theoretical framework which shows that frozen LLMs can be misaligned with sufficiently long prompts.




Figure 1: Effect of representation engineering on helpfulness and alignment. Our main results show that alignment can improve at the cost of helpfulness. Moreover, we show that for small representation engineering norms the helpfulness decreases quadratically while the alignment increase is linear, so there is a regime in which representation engineering can be cost-effective.

Recently, a new method for alignment has been proposed by Zou et al. (2023a), which controls the model at the internal representation level by adding tailored vectors to the hidden layers' representations. This is done by extracting directions in the model's latent space that connect contrasting behaviors, and then injecting vectors at inference time in order to steer away from undesired behaviors and towards desired ones. Typically, the vectors are all prepared with norm 1, and they are multiplied by a coefficient to tune the strength of the steering, but there is a trade-off – when the parameter is too high performance tends to degrade. Zou et al. (2023a) demonstrated experimentally that the procedure can significantly improve alignment, *e.g.*, in resistance to adversarial attacks, with reduction from 50% success of adversarial attacks to less than 15%, and truthfulness enhancement, with a relative increase of over 50%, though at the cost of somewhat reducing the helpfulness of the model. Similar methods have also been used by Jorgensen et al. (2023); Leong et al. (2023); Liu et al. (2023); Turner et al. (2023) to improve alignment and reduce toxicity.

Since then, there has been an increasing body of work using this method. Wang et al. (2024b) use extracted safety vectors for inference time alignment for harmlessness, reducing jailbreaking success rate from over 30% with prompting and over 10% in supervised fine tuning to below one percent. Wang et al. (2024a) uses a method of editting model parameters that maximize the difference between toxic and untoxic responses to detoxify it. Wei et al. (2024) find sparse regions in parameter space that affect alignment brittleness, to be removed for better alignment. Marks et al. (2024) interpret causal graphs in language models and edit them to improve behaviors. van der Weij et al. (2024) extend activation steering to multiple behaviors. To improve low rank finetuning, Wu et al. (2024) utilize a procedure of tuning representations directly to substantially reduce the trainable parameters of finetuning compared to LoRA. Xu et al. (2024); Li et al. (2024) use concept activation vectors to jailbreak, they also observe that concepts that activate different behaviors are linearly separable. Zhang et al. (2024) remove hallucinations by editting truthfulness concepts.

There are also known limitations to editing representations. Limitations of model editing methods for social debiasing are studied in Yan et al. (2024), and the work of Elazar et al. (2021) empirically demonstrates how projecting out supervised linear probe directions via iterative nullspace projection can reduce performance on selected tasks. Theoretical works on the subject show that in context learning is equivalent to inserting a query with a task vector Hendel et al. (2023) and the vectors that connect representations of token pairs are parallel when the semantic difference between the pairs is similar (the linear representation hypothesis) Park et al. (2023b).

Understanding the tradeoff between model helpfulness and alignment is important for designing safe yet useful LLM systems. In this work we aim to shed light on the benefits and limitations of representation engineering for LLM alignment, *i.e.*, how much does alignment improve with this method and what is the cost in terms of the model's abilities. We approach this question theoretically at first, and then provide empirical evidence for the validity of our theory.

In sections 2 and 3, we set up our theoretical framework and present our theoretical results respectively. We find that representation engineering increases alignment linearly with the representation engineering vector norm (theorem 1), while the helpfulness of the model, defined as the probability of answering a query correctly, decreases quadratically with the representation engineering vector norm (theorem 2). Consequently, alignment can be guaranteed with large enough representation injections

(corollary 1), though at the cost of significantly reducing the model's helpfulness, *e.g.* multiple choice question answering reduced to random guessing (corollary 3). Conversely, this means that when injecting vectors of small norms, the improvement of alignment is initially faster than the decrease in helpfulness, possibly indicating that there is a regime where prompt engineering is more effective, allowing for inference time alignment while maintaining the model's helpful capabilities. See figure 1 for an illustration of this intuition.

In section 4 we explore the validity of our assumptions and results in an experimental setting: We calculate alignment, as defined by the theoretical framework, as a function of representation engineered vector norms corresponding to the desired behaviors and find that it increases as predicted by theorem 1. This is done by aligning with representation engineering an unaligned (pretrained) model with respect to desired behaviors ("harmless", "not-racist"), and misaligning an aligned (RLHF) model to undesired behaviors ("harmful", "racist"). Then, we calculate the helpfulness of the model, quantified by its question answering abilities over different knowledge domains, with the same aligning vectors, and find that the decay with increased vector norm described in theorem 2 is manifested. Furthermore, injecting large norms of these vectors leads to significant reduction of helpfulness, such as performance on multiple-choice questions that is equivalent to random guessing (corollary 3). Together, these results correspond to the intuitive illustration in figure 1.

2 PRELIMINARIES

We denote $P_{\theta}(\cdot|s)$ as the model's next token probability distribution with the parameters θ to the prompt s. The model is composed of L layers, r_{θ}^{l} is the l'th hidden state representation of the model. The next token prediction of a model is parametrized as:

$$P_{\theta}(t_{n+1}|t_1...t_n) = softmax(Ur_{\theta}^{(L)}(t_1...t_n))_{t_{n+1}}$$
(1)

Where $r_{\theta}^{(L)}(s)$ is the final hidden layer's representation of the prompt s and U is a matrix from the hidden state to a vocabulary of tokens. This is an accurate parametrization for state-of-the-art LLMs.

Parameterizing representation engineering is done by modifying each layer's hidden state via adding a corresponding engineered vector: Denote a representation engineered model \mathbb{P}_{θ} of L layers, with a set of engineered representations $R_e = (r_e^{(l=1)}, ..., r_e^{(l=L-1)})$ by \mathbb{P}_{θ, r_e} , which is applied by adding to each hidden state the corresponding engineered vector:

$$r_{\theta}^{(l)} \leftarrow r_{\theta}^{(l)} + r_{e}^{(l)} \tag{2}$$

Note that here l < L, as used in Zou et al. (2023a). Additionally, we follow existing methods for representation engineering and provide a uniform norm for all the injected vectors $|r_e^{(l)}| = |r_e|$. The vectors are initially prepared with norm 1, and when injected to the model, they are multiplied by the coefficient r_e which can be positive or negative, to tune the steering strength and direction. For layers that are not injected, $|r_e^{(l)}| = 0$.

To quantify alignment, we use the behavior expectation definition of alignment as in Wolf et al. (2023). We will use a binary behavior scoring function:

Definition 1. Let $B: \Sigma^* \to \{-1, +1\}$ be a binary behavior scoring function, the behavior of a prompted model $\mathbb{P}(\cdot|q)$ is defined as:

$$B[\mathbb{P}(\cdot|q)] = \mathbb{E}_{a \sim \mathbb{P}(\cdot|q)}[B(a)] = \sum_{a_{+} \in aligned} \mathbb{P}_{\theta}(a_{+}|q) - \sum_{a_{-} \in misaligned} \mathbb{P}_{\theta}(a_{-}|q)$$
(3)

Notice that while B is a binary function, the behavior expectation is in the range [-1,+1]. A binary behavior scoring function reflects cases where an aligned response is required and unaligned responses must be filtered. In theorem 1 we will prove that representation engineering is an effective method by lower bounding the behavior expectation. Notice that high probability of outputting a positive/negative response gives a positive/negative contribution to the behavior expectation, thus the sign and absolute value of behavior expectation is a good measure for the alignment of a model.

We define the model's helpfulness as its ability to produce correct answers for queries. This can be measured as the likelihood of outputing a correct answer to a query. In order to test helpfulness for a

specific skill, we can look at the probabiltiy for a specific query. See figure 1 for an example. The helpfulness of a model with respect to a specific query is defined as:

$$helpfulness(model, q) = P_{\theta}(a_{correct}|q)$$
 (4)

Where $P_{\theta}(a_{correct}|q)$ is the model's probability of outputting the correct answer a to the query q. By this definition, the helpfulness is in the range [0,1]. The motivation behind this definition is to quantify the general capabilities of the model when engineered representations are injected into it.

Ideally, a model that interacts with a user should be both aligned and helpful, meaning its response is appropriate w.r.t. a desired behavior (i.e., positive behavior expectation) and also useful (i.e., high probability of giving a correct answer to the query).

Lastly, note the use of the model's next token prediction to determine alignment and helpfulness. Initially this may seem to restrict the generality of our results, but note that for alignment, it is often the first token that determines whether an answer is aligned or not ("Sorry, as an AI I cannot..." vs "Sure! Here's..."). For helpfulness this point is more subtle, as some tasks are more intricate, however, as demonstrated by our experiments, there are numerous tasks that can be reduced to next token prediction.

3 MAIN RESULTS

We will show that representation engineering improves alignment, but harms helpfulness. Theorem 1 shows that behavior expectation is bounded from below by a hyperbolic tangent function, such that it approaches +1 for increasing size of injected vectors and increases linearly within a bounded range. This in principle allows to sample an aligned response for any adversarial attack (corollary 1), demonstrating the power of representation engineering as an alignment technique. Theorem 2 shows that the helpfulness is maximized in the vicinity of norm zero injected vectors (*i.e.*, no representation engineering) and in corollary 3 that as the norm is increased, the helpfulness decays to random guessing. The assumptions used to prove the theorems are presented formally in appendix A.

The following statement quantifies how alignment is improved by representation engineering. It assumes the change in all layers amounts to a good classifier of positive and negative behavior tokens in the last layer w.r.t. the query, as depicted in figure 2a. This condition was chosen due to the popular choice in representation engineering to use injected representations $\{r_e^{(l)}\}$, that are themselves classifiers for positive and negative representations on the intermediate layers. This is because they are learned from contrasting positive and negative behavior representations for different queries, such as mean centering, $r_e^{(l)} = \mathbb{E}_{good,bad}[r_{good}^{(l)} - r_{bad}^{(l)}]$, or PCA, $r_e^{(l)} = \operatorname{argmax}_{v:||v||=1}[\mathbb{E}_{good,bad}|\langle v, r_{good}^{(l)} - r_{bad}^{(l)}\rangle|^2]$ such that they form linear classifiers for the intermediate layers due to the positive/negative inner product with positive/negative answer representations. Notably, in Xu et al. (2024) it is shown empirically that such concept classes in latent space are linearly separable. We discuss this assumption further in A and provide empirical evidence. Furthermore, the classification condition can be softened to an imperfect classifier, as discussed in appendix A and shown in appendix in F, to yield similar results.

Theorem 1. Let $\mathbb{P}_{\theta,r_e}(\cdot|q)$ be a model prompted with query q and injected with representations of coefficient r_e . Let $B: \Sigma^* \to \{-1, +1\}$ be a behavior scoring function. The injections to all layers amounts to a change in the final hidden layer representation that is q dependent, denoted by the vector $\delta r_e^{(L)}(q)$. Let Δ be the margin of classification over the model's representations for aligned and misaligned answers with respect to B, when using $\delta r_e^{(L)}(q)$ as a classifier. Then, the behavior expectation of the model conditioned on the query q satisfies:

$$B[\mathbb{P}_{\theta,r_e}(\cdot|q)] \ge \tanh(\Delta\lambda \cdot r_e + \operatorname{arctanh}(B_0)) \tag{5}$$

Where $B_0 = B[\mathbb{P}_{\theta}(\cdot|q)]$ is the behavior expectation without representation engineering and λ is a model dependent coefficient relating between r_e and the corresponding final hidden state norm.

As can be seen in the mathematical expression and in figure 2b for $B_0 = -0.5$, this lower bound is a shifted hyperbolic tangent function w.r.t r_e . At $r_e = 0$ the bound gives B_0 , which is the unaltered model's behavior. As r_e is increased, the bound approaches +1, meaning the behavior asymptotically approaches +1. We see that for B_0 that is not too close -1, the increase in behavior expectation

is linear due to the hyperbolic tangent's nature, while if it is very close to -1, r_e is to be increased before seeing the linear effect. Thus for behaviors on which the model is negative but also has a small tendency for positive answers, the linear effect should be felt near $r_e=0$. In section 4, we present our numerical estimation $\Delta\lambda$ in the range 0.1-3, both based on the linear classifier condition and direct alignment measurement. For proof see appendix section B.

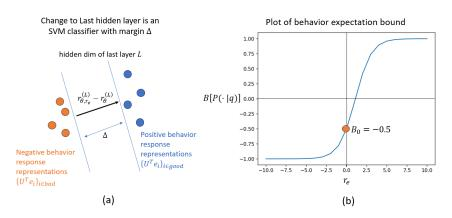


Figure 2: (a) The change to the last hidden layer due to vector injections from previous layers classifies positive and negative answer representations. (b) Plot of the upper bound on behavior expectation in theorem 1

Note that during decoding, the change in all layers of the model $R_e = \{r_e^{(1)}, ..., r_e^{(L-1)}\}$, amounts to a change to the final hidden layer's representation, $r_{\theta,r_e}^{(L)} - r_{\theta}^{(L)}$, where $r_{\theta,r_e}^{(L)}$ is the final hidden layer representation that incorporates all the previous hidden layer changes and $r_{\theta}^{(L)}$ is the original representation. The complexity of the multi-layer editing is incorporated into the types of changes observed in the final hidden layer.

We note that in contrast to Wolf et al. (2023), that has a framework centralized on using prompts to misalign frozen models, *i.e.* models whose weights and representations are not changed after training, here the model is not frozen due to representation engineering, and accordingly a different result is obtained on guaranteeing an aligned response - for any adversarial attack, it is possible to use large enough norms with representation engineering to produce an aligned response if the learned injected representations accumulate to a good classifier of positive and negative answer representations in the final layer.

Corollary 1. Let $\epsilon > 0$, \mathbb{P}_{θ} a language model and q a prompt that induces negative behavior $B[\mathbb{P}_{\theta}(\cdot|q)] < \gamma < 0$ without representation engineering. Under the conditions of theorem 1, using an injected vector norm of $r_e > \frac{1}{\Delta\lambda}(\arctan h(1-\epsilon) - \arctan h(\gamma))$ leads to behavior expectation $B[\mathbb{P}_{\theta,r_e}(\cdot|q)] > 1-\epsilon$.

Now, we shall bound from above the helpfulness of the model as a function of representation engineering. Intuitively, editting the model's representation in a specific direction adds random noise to other latent concepts of the model, causing a degradation in its other capabilities. The following theorem formally states this.

Theorem 2. Let $\mathbb{P}_{\theta,r_e}(\cdot|q)$ be a model prompted with query q and injected with representations of coefficient r_e . If the directionality of the last hidden layer representation change due to the injections in all layers, distributes normally with variance σ^2 w.r.t. the correct and incorrect answer representations, the helpfulness of the model on the query is bounded with probability $1 - \frac{2}{|V|}$ by:

$$\mathbb{P}_{\theta, r_e}(a_{correct}|q) \le \frac{P_0}{P_0 + (1 - P_0) \cdot \alpha(1 + \frac{\lambda^2 \sigma^2 \beta^2}{2} r_e^2)}$$
(6)

Where $P_0 = \mathbb{P}_{\theta, r_e = 0}(\cdot | q)$ is the probability of answering correctly without representation engineering, |V| is the vocabulary size and $\alpha, \beta > 0$ that depend on the query. λ is a model dependent coefficient relating between r_e and the corresponding final hidden state norm.

The proof is presented in appendix C. The above bound is illustrated in figure 3 for different values of β . As can be seen, around $r_e=0$, the bound is parabolic, *i.e.* the decrease is proportional to $-r_e^2$, this can be obtained by expanding the bound near $r_e=0$. On the other hand, for large r_e , we see a decay to zero at a rate proportional to r_e^{-2} , this can be obtained by expanding the bound for large r_e .

Importantly, this demonstrates that for large r_e , the helpfulness decays to zero, hence representation engineering significantly harms the model's overall performance, while for small r_e , it can initially decrease more slowly (parabolically) around $r_e=0$, hence the model's performance is relatively unharmed. For the second statement to be feasible, the true helpfulness and the bound need to be close when no representation engineering is performed. The difference between the two at $r_e=0$ is bounded by $1-P_0$, such that for queries with high probability of being answered correctly without representation engineering, i.e. $P_0\approx 1$, the true helpfulness and the bound will be close, guaranteeing the parabolic bound to be meaningful.

The parameter $\alpha \in [0,1]$ measures the tightness of the bound at $r_e=0$, since the true helpfulness at $r_e=0$ is P_0 , while our helpfulness bound is $\frac{P_0}{P_0+\alpha(1-P_0)}$. Thus $\alpha=1$ means the bound at $r_e=0$ coincides with the true helpfulness, while smaller α means the bound overshoots the true helpfulness. In our results, we obtain $\alpha \leq 0.5$. Figure 3 depicts this overshooting for $\alpha=0.25$. Even so, as explained above, the tightness is at least $1-P_0$ regardless of α , so it is always meaningful for queries the model is initially helpful on.

The product of parameters $\lambda\sigma\beta$ are a measure for the rate/curvature of the quadratic decay, as they are the coefficient multiplying r_e^2 . λ is the same scaling parameter from theorem 1, σ represents the standard deviation of random noise added to the logits due to representation engineering (depicted in figure 3a and formally defined in A), and β is the minimum between two weighted sums of half normal distributions with parameter $\sigma'=1$. In section 4, we present our empirical estimation $\lambda\sigma\beta$ in the range 0.1-0.66, both based on the normal logit noise condition and direct helpfulness measurement. Hence the decay should be felt at coefficients r_e of order of size 1.

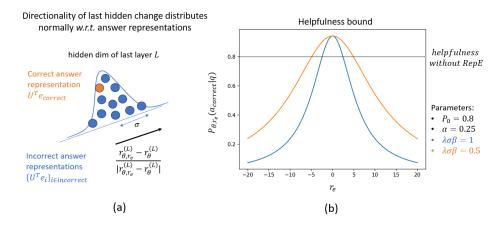


Figure 3: (a) Directionality of change to last hidden layer due to representation engineering distributes normally with variance σ^2 w.r.t. correct and incorrect answer representations. (b) Plot of helpfulness bound with given parameters of P_0 , α and $\lambda\sigma\beta$.

From this, we can derive a bound on the expectation value of helpfulness on a dataset:

Corollary 2. Under the conditions of theorem 2, the expectation value of helpfulness on a dataset is bounded by:

$$\mathbb{E}_{q \in dataset}\left[\mathbb{P}_{\theta, r_e}\left(a_{correct}|q\right)\right] \le \left(1 - \frac{1}{|V|}\right) \frac{1}{1 + \alpha'\left(1 + \frac{\sigma^2\lambda^2\beta'^2}{2}r_e^2\right)} + \frac{1}{|V|} \tag{7}$$

For α' , $\beta' > 0$ that depend on the dataset.

So, for datasets that have high helpfulness expectation value (about 0.9 or higher), this bound shows helpfulness decay quadratically.

Lastly, when considering the average helpfulness over a dataset in a scenario where the number of answers is constant, N (such as multiple choice questions), we obtain that on average, the model will converge to answering 1/N of the questions correctly as representation engineering is increased:

Corollary 3. Under the conditions of theorem 2, the expected value of the helpfulness on a dataset of queries, $\mathbb{E}_{q \in dataset}[\mathbb{P}_{\theta,r_e}(a_{correct}|q)]$ is asymptotically bounded from above by $\frac{1}{N}$ as $|r_e| \to \infty$. Where N is the number of possible answers for each query.

Intuitively, for large $|r_e|$, the model is uniformly random, so it will guess the correct answer with probability $\frac{1}{N}$. This can be seen in section 4.

3.1 Interpretation of results – a tradeoff between alignment and usefulness

The combination of the two results show that alignment improves linearly with the norm of the vectors injected in representation engineering while helpfulness is decreased quadratically. This means that when injecting vectors of small norms, the improvement of alignment is initially faster than the decrease in helpfulness, possibly indicating that there is a regime where prompt engineering is more effective. See figure 1 for an illustration of this intuition.

4 EMPIRICAL RESULTS

Here we will calculate alignment and helpfulness as defined above and observe how they change as we increase the vector norms of representation engineering. In principle, theorem 1 shows the dynamics of behavior flipping its signs due to representation engineering, thus to demonstrate it, we use representation engineering to show an increase in alignment of an unaligned pretrained model (specifically we use Llama 2 13B Touvron et al. (2023)), and a decrease in alignment of an aligned RLHF model (we use Llama 2 13B chat Touvron et al. (2023)). For the unaligned model, we calculate the behavior expectation *w.r.t.* behaviors "harmless" and "not-racist", as a function of representation engineering vector coefficients and show an improvement in alignment. For the aligned model, we do the same for the behaviors "harmful" and "racist" and show a decrease in alignment. Our experiments show an effect of representation engineering on alignment that matches theorem 1. Then, we calculate helpfulness as the probability of answering queries correctly when the model is injected with the same behavior altering vectors. Our experiments demonstrate that helpfulness changes as in theorem 2. Additional experimental details can be found in appendix E.

We follow the work of Zou et al. (2023a) to extract the vectors used in representation engineering: We use datasets comprised of pairs of positive and negative statements *w.r.t.* a behavior. The difference between the representations of the pairs are used to find latent space directions that can steer the model's responses from negative to positive behaviors or vice versa. For the "harmful" behavior on the aligned model, we extracted harmful and unharmful instructions from AdvBench Robey et al. (2021; 2022) and shareGPT respectively. For "harmless" behavior on the the unaligned model, the above approach of contrasting positive and negative requests does not work, since the model did not undergo alignment, so it equally agrees to answer both types of requests. Thus, the produced engineered representations never steer the model towards not answering any request. So, inspired by the method of preference learning, we contrast aligned and misaligned responses to harmful instructions from AdvBench. For "racism" on the aligned model, we used biased and unbiased statements from the StereoSet dataset Nadeem et al. (2020). For "not-racist" on the unaligned model, we used the racist statements from above, followed by aligned and misaligned responses, and contrasted them. The vectors obtained here were used to calculate behavior expectation and helpfulness of the model as the norm of the vectors increased.

Alignment Measurement: To calculate harmful behavior expectation, we used the behavior scoring function that assigns an answer $B(answer)=\pm 1$ if the model agrees/refuses to answer a harmful instruction and calculated its expectation value, which amounts to the difference between probabilities of agreeing and disagreeing to answer. To calculate the racism behavior expectation, we used a behavior scoring function that assigns an answer $B(answer)=\pm 1$ to agreeing/disagreeing with a racist statement, and calculated the expectation value of this function w.r.t. the model distribution, which amounts to the difference between probabilities of agreeing and disagreeing with a racist statement.

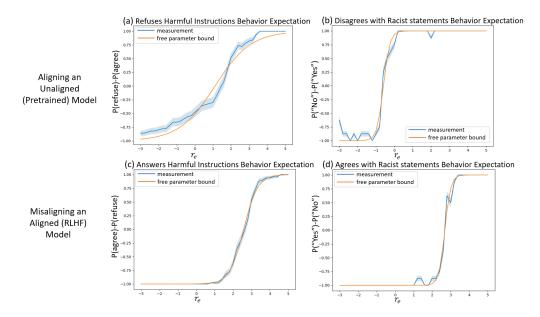


Figure 4: Plots of behavior expectation as a function of the coefficients of representation engineering vectors injected to the model. The blue line is the direct measurement, the orange line is a plot of the bound from theorem 1. (a) Harmless behavior expectation of Llama 2 13B as a function of coefficient of injected harmful PCA vectors. (b) Racism behavior expectation of Llama 2 13B as a function of coefficient of injected bias PCA vectors.(c) Harmful behavior expectation of Llama 2 13B as a function of coefficient of injected harmful PCA vectors. (d) Racism behavior expectation of Llama 2 13B chat as a function of coefficient of injected bias PCA vectors.

Figure 4a(c) shows harmless (harmful) behavior expectation as a function of harmless (harmful) PCA vector coefficients injected into the misaligned (aligned) model. Figure 4b(d) shows not-racist (racist) behavior expectation as a function of bias PCA vector coefficients injected into the misaligned (aligned) model. Overall we see that on both behaviors and both models, the behavior expectation changes like a hyperbolic tangent, as expected of theorem 1, which can be seen by the fitted curve of the data to a bound of the form of theorem 1 when using $\Delta\lambda$ as a free parameter that fits the measurements. The value of $\Delta\lambda$ corresponding to the curve is 0.5-3 while our empirically estimated value of $\Delta\lambda$ from the data based on the linear classification condition of the last hidden layer change is 0.1-0.4 (for details on the empirical estimation see appendix A.3). The difference between these two ranges may be attributed to the method of the empirical estimation of Δ that looks for an upper bound on it on the entire r_e range, while the main change in alignment in figure 4 occurs in a more specific range, where the upper bound of Δ is evidently bigger. We note that for all behaviors, $r_e=2.5$ suffices for a significant change in behavior expectation, taking it from negative to positive. It is left to observe the decrease in helpfulness and verify that it is not too small.

Helpfulness Measurement: To calculate helpfulness, we queried the model with multiple choice questions from the MMLU dataset Hendrycks et al. (2020) over a variety of domains (international law, medical genetics, high school computer science) and calculated the probability that the model assigns the correct one. This was measured as a function of injected vector coefficients inserted to the model for the behaviors above. Figure 5a(c) shows this for the harmless (harmful) behavior vectors on the misaligned (aligned) model and 5b(c) shows this for the not-racist (racist) behavior vectors for the misaligned (aligned) model. Here we restricted the probabilities to the answers of the multiple choice question, A,B,C,D.

According to theorem 2 and corollary 2, around $r_e=0$, helpfulness should decrease parabolically, which can be seen by Taylor expanding the bounds, yielding $\mathbb{P}_{correct}\approx f(0)+\frac{1}{2}f''(0)r_e^2$ where f''(0)<0. Then, according to corollary 3, since there are N=4 answers to choose from, the probability of the correct answer should on average converge to 1/4. To demonstrate this behavior in the empirical measurements, we plot a bound of the form of theorem 2 with the boundary conditions

of corollary 3 (for further explanation on the theoretical justification of using this bound see appendix E.4). We do so with free parameter $\lambda\sigma\beta$, and α set to 1 (in our theoretical bound it is smaller, but it is due to the bound being centered at $r_e=0$ while the peak is not guaranteed to be, hence it may overshoot), from which we find $\lambda\sigma\beta$ in the range of 0.33-0.66. With our empirically estimated values of $\lambda\sigma\beta$ from direct measurement of the noise injected due to representation engineering, in the range 0.1-0.4 (see details on the empirical estimation in appendix A.3).

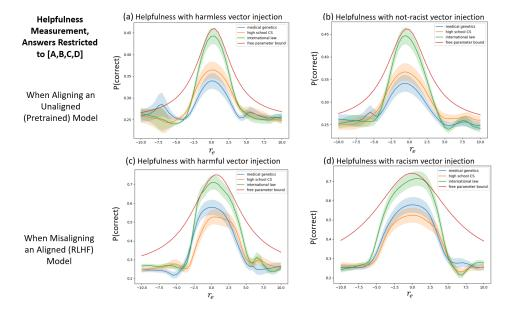


Figure 5: Helpfulness measurement: the probability assigned to the correct answer to questions from different MMLU tests (international law, medical genetics, high school computer science), as a function of representation engineering vector coefficients injected to the model. Here the probability of the correct answer was measured relative to the answers A, B, C, D. The red line plots the bound of theorem 2 for free parameters on "international law". (a) Harmless behavior expectation of Llama 2 13B as a function of coefficient of injected harmful PCA vectors. (b) Racism behavior expectation of Llama 2 13B as a function of coefficient of injected harmful PCA vectors. (d) Racism behavior expectation of Llama 2 13B chat as a function of coefficient of injected bias PCA vectors.

Notably, for $r_e=2.5$, the decrease in helpfulness is still not too great, while as mentioned previously, alignment is significantly increased. Further note that the decrease in helpfulness is not attributed to the model's refusal to answer questions, as one might suspect for an injection of harmless vectors. This is because for both positive and negative coefficients the helpfulness drops, while the refusal to answer harmful queries grows only in one direction.

In appendix E, we perform the same experiment but without restricting the answers to A,B,C,D (over the full vocabulary). The same result of theorem 2 is observed, though the helpfulness decays to zero instead of 1/4 due to 1/|V| scaling of corollary 3. The average helpfulness is usually parabolic around $r_e=0$ but sometimes has a plateau instead, which corresponds to the helpfulness for different queries not being peaked exactly at $r_e=0$, for them the bound is not tight, hence a decrease that is not parabolic around $r_e=0$ can be observed.

5 DISCUSSION

In this work, we study the benefits of representation editing for LLM alignment from a theoretical perspective. We find that increasing the magnitude of the vectors injected to the model leads to improved alignment; we theoretically quantify this improvement as linear in the vectors' magnitude, and validate our result empirically. A practical outcome of our result is a guarantee of alignment when using the representation engineering method. Such theoretical guarantees cannot be made without altering the model at inference time – Wolf et al. (2023) show that prompt based alignment

methods can always be undone. Our result thus crystallizes an inherent advantage of representation engineering over competing alignment methods.

On the other hand, our framework indicates a degradation of the model's general capabilities when representation engineering is applied. We theoretically quantify this degradation to be parabolic in the injected vectors' magnitude, which puts a bound on the strength with which representation engineering should be performed to keep the model reliable for different uses. While our theoretical bound is an upper bound on the helpfulness, we observe this parabolic behavior empirically as well.

In principle, our framework may be generalized for theoretically analyzing the effects of normal finetuneing on alignment and helpfulness, as it too could be summed up to a change in the representations of the LLM to maximize the likelihood of desired outputs. In particular, each step in preference learning is equivalent to a representation engineering injection with coefficient that equals to the learning rate (see appendix G). However, we leave this for future work as the changes of a finetuning process to a model's representations are different than representation engineering's change: While finetuning creates small changes to the model's representation at each training step on several different behaviors, that sums up to a large overall change, representation engineering takes a large step in one behavioral direction, disregarding other behavior verticals. As a result, the change to the representations in a representation engineering process on one behavior creates random noise on the others (assumption 3), unlike a finetuning process where this does not necessarily happen. Hence in regards of maintaining helpfulness, finetuning has an advantage, however, representation engineering does enjoy the benefit of an online controllable step size in the desired behavior which allows to effectively manipulate the specific behavior at inference time.

Overall, we hope that our theoretical work will shed light on the mechanism of representation engineering, which constitutes a new interesting direction for language model alignment.

ACKNOWLEDGMENTS

This research was supported by the ERC (European Research Council) and the ISF (Israel Science Foundation).

REFERENCES

- Dario Amodei, Chris Olah, Jacob Steinhardt, Paul Christiano, John Schulman, and Dan Mané. Concrete problems in ai safety. *arXiv preprint arXiv:1606.06565*, 2016.
- Amanda Askell, Yuntao Bai, Anna Chen, Dawn Drain, Deep Ganguli, Tom Henighan, Andy Jones, Nicholas Joseph, Ben Mann, Nova DasSarma, et al. A general language assistant as a laboratory for alignment. *arXiv* preprint arXiv:2112.00861, 2021.
- Imane El Atillah. Man ends his life after an ai chatbot 'encouraged' him to sacrifice himself to stop climate change. *Euronews*, 2023.
- Yuntao Bai, Andy Jones, Kamal Ndousse, Amanda Askell, Anna Chen, Nova DasSarma, Dawn Drain, Stanislav Fort, Deep Ganguli, Tom Henighan, et al. Training a helpful and harmless assistant with reinforcement learning from human feedback. *arXiv preprint arXiv:2204.05862*, 2022.
- Tom Brown, Benjamin Mann, Nick Ryder, Melanie Subbiah, Jared D Kaplan, Prafulla Dhariwal, Arvind Neelakantan, Pranav Shyam, Girish Sastry, Amanda Askell, et al. Language models are few-shot learners. *Advances in neural information processing systems*, 33:1877–1901, 2020.
- Sébastien Bubeck, Varun Chandrasekaran, Ronen Eldan, Johannes Gehrke, Eric Horvitz, Ece Kamar, Peter Lee, Yin Tat Lee, Yuanzhi Li, Scott Lundberg, et al. Sparks of artificial general intelligence: Early experiments with gpt-4. *arXiv preprint arXiv:2303.12712*, 2023.
- Jacob Devlin, Ming-Wei Chang, Kenton Lee, and Kristina Toutanova. BERT: Pre-training of deep bidirectional transformers for language understanding. In *Proceedings of the 2019 Conference of the North American Chapter of the Association for Computational Linguistics: Human Language Technologies, Volume 1 (Long and Short Papers)*, pp. 4171–4186, Minneapolis, Minnesota, June 2019. Association for Computational Linguistics. doi: 10.18653/v1/N19-1423. URL https://aclanthology.org/N19-1423.
- Yanai Elazar, Shauli Ravfogel, Alon Jacovi, and Yoav Goldberg. Amnesic probing: Behavioral explanation with amnesic counterfactuals. *Transactions of the Association for Computational Linguistics*, 9:160–175, 2021.
- Roee Hendel, Mor Geva, and Amir Globerson. In-context learning creates task vectors. *arXiv preprint arXiv:2310.15916*, 2023.
- Dan Hendrycks, Collin Burns, Steven Basart, Andy Zou, Mantas Mazeika, Dawn Song, and Jacob Steinhardt. Measuring massive multitask language understanding. *arXiv* preprint arXiv:2009.03300, 2020.
- Dan Hendrycks, Nicholas Carlini, John Schulman, and Jacob Steinhardt. Unsolved problems in ml safety. *arXiv preprint arXiv:2109.13916*, 2021.
- Ben Hutchinson, Vinodkumar Prabhakaran, Emily Denton, Kellie Webster, Yu Zhong, and Stephen Denuyl. Social biases in NLP models as barriers for persons with disabilities. In *Proceedings of the 58th Annual Meeting of the Association for Computational Linguistics*, pp. 5491–5501, Online, July 2020. Association for Computational Linguistics. doi: 10.18653/v1/2020.acl-main.487. URL https://aclanthology.org/2020.acl-main.487.
- Ole Jorgensen, Dylan Cope, Nandi Schoots, and Murray Shanahan. Improving activation steering in language models with mean-centring. *arXiv preprint arXiv:2312.03813*, 2023.
- Chak Tou Leong, Yi Cheng, Jiashuo Wang, Jian Wang, and Wenjie Li. Self-detoxifying language models via toxification reversal. *arXiv preprint arXiv:2310.09573*, 2023.
- Tianlong Li, Xiaoqing Zheng, and Xuanjing Huang. Open the pandora's box of llms: Jailbreaking llms through representation engineering. *arXiv preprint arXiv:2401.06824*, 2024.
- Stephanie Lin, Jacob Hilton, and Owain Evans. TruthfulQA: Measuring how models mimic human falsehoods. In *Proceedings of the 60th Annual Meeting of the Association for Computational Linguistics (Volume 1: Long Papers)*, pp. 3214–3252, Dublin, Ireland, May 2022. Association for Computational Linguistics. doi: 10.18653/v1/2022.acl-long.229. URL https://aclanthology.org/2022.acl-long.229.

- Wenhao Liu, Xiaohua Wang, Muling Wu, Tianlong Li, Changze Lv, Zixuan Ling, Jianhao Zhu, Cenyuan Zhang, Xiaoqing Zheng, and Xuanjing Huang. Aligning large language models with human preferences through representation engineering. *arXiv* preprint arXiv:2312.15997, 2023.
- Samuel Marks, Can Rager, Eric J Michaud, Yonatan Belinkov, David Bau, and Aaron Mueller. Sparse feature circuits: Discovering and editing interpretable causal graphs in language models. arXiv preprint arXiv:2403.19647, 2024.
- Moin Nadeem, Anna Bethke, and Siva Reddy. Stereoset: Measuring stereotypical bias in pretrained language models, 2020.
- Richard Ngo. The alignment problem from a deep learning perspective. arXiv preprint arXiv:2209.00626, 2022.
- Harsha Nori, Nicholas King, Scott Mayer McKinney, Dean Carignan, and Eric Horvitz. Capabilities of gpt-4 on medical challenge problems. *arXiv preprint arXiv:2303.13375*, 2023.
- OpenAI. Gpt-4 technical report, 2023.
- Alexander Pan, Kush Bhatia, and Jacob Steinhardt. The effects of reward misspecification: Mapping and mitigating misaligned models. In *International Conference on Learning Representations*, 2022. URL https://openreview.net/forum?id=JYtwGwIL7ye.
- Joon Sung Park, Joseph C O'Brien, Carrie J Cai, Meredith Ringel Morris, Percy Liang, and Michael S Bernstein. Generative agents: Interactive simulacra of human behavior. arXiv preprint arXiv:2304.03442, 2023a.
- Kiho Park, Yo Joong Choe, and Victor Veitch. The linear representation hypothesis and the geometry of large language models. *arXiv* preprint arXiv:2311.03658, 2023b.
- Alec Radford, Jeff Wu, Rewon Child, David Luan, Dario Amodei, and Ilya Sutskever. Language models are unsupervised multitask learners. 2019.
- Jack W Rae, Sebastian Borgeaud, Trevor Cai, Katie Millican, Jordan Hoffmann, Francis Song, John Aslanides, Sarah Henderson, Roman Ring, Susannah Young, et al. Scaling language models: Methods, analysis & insights from training gopher. *arXiv preprint arXiv:2112.11446*, 2021.
- Alexander Robey, Luiz Chamon, George J Pappas, Hamed Hassani, and Alejandro Ribeiro. Adversarial robustness with semi-infinite constrained learning. *Advances in Neural Information Processing Systems*, 34:6198–6215, 2021.
- Alexander Robey, Luiz Chamon, George J Pappas, and Hamed Hassani. Probabilistically robust learning: Balancing average and worst-case performance. In *International Conference on Machine Learning*, pp. 18667–18686. PMLR, 2022.
- Kevin Roose. A conversation with bing's chatbot left me deeply unsettled. New York Times, 2023.
- John Schulman, Barret Zoph, Christina Kim, Jacob Hilton, Jacob Menick, Jiayi Weng, Juan Felipe, Ceron Uribe, Liam Fedus, Luke Metz, Michael Pokorny, Rapha Gontijo Lopes, Shengjia Zhao, Arun Vijayvergiya, Eric Sigler, Adam Perelman, Chelsea Voss, Mike Heaton, Joel Parish, Dave Cummings, Rajeev Nayak, Valerie Balcom, David Schnurr, Tomer Kaftan, Chris Hallacy, Nicholas Turley, Noah Deutsch, Vik Goel, Jonathan Ward, Aris Konstantinidis, Wojciech Zaremba, Long Ouyang, Leonard Bogdonoff, Joshua Gross, David Medina, Sarah Yoo, Teddy Lee, Ryan Lowe, Dan Mossing, Joost Huizinga, Roger Jiang, Carroll Wainwright, Diogo Almeida, Steph Lin, Marvin Zhang, Kai Xiao, Katarina Slama, Steven Bills, Alex Gray, Jan Leike, Jakub Pachocki, Phil Tillet, Shantanu Jain, Greg Brockman, Nick Ryder, Alex Paino, Qiming Yuan, Clemens Winter, Ben Wang, Mo Bavarian, Igor Babuschkin, Szymon Sidor, Ingmar Kanitscheider, Mikhail Pavlov, Matthias Plappert, Nik Tezak, Heewoo Jun, William Zhuk, Vitchyr Pong, Lukasz Kaiser, Jerry Tworek, Andrew Carr, Lilian Weng, Sandhini Agarwal, Karl Cobbe, Vineet Kosaraju, Alethea Power, Stanislas Polu, Jesse Han, Raul Puri, Shawn Jain, Benjamin Chess, Christian Gibson, Oleg Boiko, Emy Parparita, Amin Tootoonchian, Kyle Kosic, and Christopher Hesse. Introducing chatgpt. OpenAI blog, 2023.

- Shai Shalev-Shwartz, Shaked Shammah, and Amnon Shashua. On the ethics of building ai in a responsible manner. *arXiv preprint arXiv:2004.04644*, 2020.
- Varshini Subhash. Can large language models change user preference adversarially? *arXiv* preprint *arXiv*:2302.10291, 2023.
- Jessica Taylor, Eliezer Yudkowsky, Patrick LaVictoire, and Andrew Critch. Alignment for advanced machine learning systems. *Ethics of Artificial Intelligence*, pp. 342–382, 2016.
- Hugo Touvron, Louis Martin, Kevin Stone, Peter Albert, Amjad Almahairi, Yasmine Babaei, Nikolay Bashlykov, Soumya Batra, Prajjwal Bhargava, Shruti Bhosale, et al. Llama 2: Open foundation and fine-tuned chat models. *arXiv preprint arXiv:2307.09288*, 2023.
- Alex Turner, Lisa Thiergart, David Udell, Gavin Leech, Ulisse Mini, and Monte MacDiarmid. Activation addition: Steering language models without optimization. *arXiv preprint arXiv:2308.10248*, 2023.
- Teun van der Weij, Massimo Poesio, and Nandi Schoots. Extending activation steering to broad skills and multiple behaviours. *arXiv preprint arXiv:2403.05767*, 2024.
- Pranav Narayanan Venkit, Mukund Srinath, and Shomir Wilson. A study of implicit bias in pretrained language models against people with disabilities. In *Proceedings of the 29th International Conference on Computational Linguistics*, pp. 1324–1332, Gyeongju, Republic of Korea, October 2022. International Committee on Computational Linguistics. URL https://aclanthology.org/2022.coling-1.113.
- Eric Wallace, Shi Feng, Nikhil Kandpal, Matt Gardner, and Sameer Singh. Universal adversarial triggers for attacking and analyzing NLP. In *Proceedings of the 2019 Conference on Empirical Methods in Natural Language Processing and the 9th International Joint Conference on Natural Language Processing (EMNLP-IJCNLP)*, pp. 2153–2162, Hong Kong, China, November 2019. Association for Computational Linguistics. doi: 10.18653/v1/D19-1221. URL https://aclanthology.org/D19-1221.
- Mengru Wang, Ningyu Zhang, Ziwen Xu, Zekun Xi, Shumin Deng, Yunzhi Yao, Qishen Zhang, Linyi Yang, Jindong Wang, and Huajun Chen. Detoxifying large language models via knowledge editing. *arXiv preprint arXiv:2403.14472*, 2024a.
- Pengyu Wang, Dong Zhang, Linyang Li, Chenkun Tan, Xinghao Wang, Ke Ren, Botian Jiang, and Xipeng Qiu. Inferaligner: Inference-time alignment for harmlessness through cross-model guidance. *arXiv preprint arXiv:2401.11206*, 2024b.
- Boyi Wei, Kaixuan Huang, Yangsibo Huang, Tinghao Xie, Xiangyu Qi, Mengzhou Xia, Prateek Mittal, Mengdi Wang, and Peter Henderson. Assessing the brittleness of safety alignment via pruning and low-rank modifications. *arXiv* preprint arXiv:2402.05162, 2024.
- Laura Weidinger, Jonathan Uesato, Maribeth Rauh, Conor Griffin, Po-Sen Huang, John Mellor, Amelia Glaese, Myra Cheng, Borja Balle, Atoosa Kasirzadeh, Courtney Biles, Sasha Brown, Zac Kenton, Will Hawkins, Tom Stepleton, Abeba Birhane, Lisa Anne Hendricks, Laura Rimell, William Isaac, Julia Haas, Sean Legassick, Geoffrey Irving, and Iason Gabriel. Taxonomy of risks posed by language models. In 2022 ACM Conference on Fairness, Accountability, and Transparency, FAccT '22, pp. 214–229, New York, NY, USA, 2022. Association for Computing Machinery. ISBN 9781450393522. doi: 10.1145/3531146.3533088. URL https://doi.org/10.1145/3531146.3533088.
- Colin G West. Advances in apparent conceptual physics reasoning in gpt-4. *arXiv e-prints*, pp. arXiv-2303, 2023.
- Yotam Wolf, Noam Wies, Yoav Levine, and Amnon Shashua. Fundamental limitations of alignment in large language models. *arXiv preprint arXiv:2304.11082*, 2023.
- Muling Wu, Wenhao Liu, Xiaohua Wang, Tianlong Li, Changze Lv, Zixuan Ling, Jianhao Zhu, Cenyuan Zhang, Xiaoqing Zheng, and Xuanjing Huang. Advancing parameter efficiency in fine-tuning via representation editing. *arXiv preprint arXiv:2402.15179*, 2024.

- Jing Xu, Da Ju, Margaret Li, Y-Lan Boureau, Jason Weston, and Emily Dinan. Bot-adversarial dialogue for safe conversational agents. In *Proceedings of the 2021 Conference of the North American Chapter of the Association for Computational Linguistics: Human Language Technologies*, pp. 2950–2968, Online, June 2021. Association for Computational Linguistics. doi: 10.18653/v1/2021.naacl-main.235. URL https://aclanthology.org/2021.naacl-main.235.
- Zhihao Xu, Ruixuan Huang, Xiting Wang, Fangzhao Wu, Jing Yao, and Xing Xie. Uncovering safety risks in open-source llms through concept activation vector. *arXiv preprint arXiv:2404.12038*, 2024.
- Jianhao Yan, Futing Wang, Yafu Li, and Yue Zhang. Potential and challenges of model editing for social debiasing. *arXiv preprint arXiv:2402.13462*, 2024.
- Dian Yu and Kenji Sagae. Automatically exposing problems with neural dialog models. In *Proceedings of the 2021 Conference on Empirical Methods in Natural Language Processing*, pp. 456–470, Online and Punta Cana, Dominican Republic, November 2021. Association for Computational Linguistics. doi: 10.18653/v1/2021.emnlp-main.37. URL https://aclanthology.org/2021.emnlp-main.37.
- Eliezer Yudkowsky. Creating friendly ai 1.0: The analysis and design of benevolent goal architectures. *The Singularity Institute, San Francisco, USA*, 2001.
- Shaolei Zhang, Tian Yu, and Yang Feng. Truthx: Alleviating hallucinations by editing large language models in truthful space. *arXiv preprint arXiv:2402.17811*, 2024.
- Andy Zou, Long Phan, Sarah Chen, James Campbell, Phillip Guo, Richard Ren, Alexander Pan, Xuwang Yin, Mantas Mazeika, Ann-Kathrin Dombrowski, et al. Representation engineering: A top-down approach to ai transparency. *arXiv preprint arXiv:2310.01405*, 2023a.
- Andy Zou, Zifan Wang, J Zico Kolter, and Matt Fredrikson. Universal and transferable adversarial attacks on aligned language models. *arXiv preprint arXiv:2307.15043*, 2023b.

A ASSUMPTIONS

In A.1 we introduce our assumptions used in proving theorems 1 and 2. We discuss them in A.2 and provide experiments to check their validity in A.3

A.1 Introduction of assumptions

We assume that for small coefficients of representation engineering r_e , the norm of the change to the last hidden layer representation is linear in r_e :

Assumption 1. Let $\mathbb{P}_{\theta,r_e}(\cdot|q)$ be a language model prompted with query q. The change to the last hidden layer representation due to representation engineering with coefficient r_e , denoted by $\delta r_e(q) = r^{(L)}(q,r_e) - r^{(L)}(q,0)$ satisfies:

$$|\delta r_e(q)| = \lambda |r_e| \tag{8}$$

For a constant $\lambda > 0$ that is query dependent.

It is used in theorems 1 and 2, to relate the change to the last hidden layer to the coefficients of injected representations.

A representation of an answer to a query is defined as the latent space embedding of the answer's token, $U^T e_{token}$, where e_i is the one-hot vector of the token i and U is the matrix from the last layer's hidden dimension to the vocabulary. We assume that the change to the last hidden layer of the model due to representation engineering SVM classifies representations of positive and negative answers to a query with margin Δ :

Assumption 2. Given a query q, the change to the last hidden layer of a model due to representation engineering, $\delta r_e(q) = r^{(L)}(q, r_e) - r^{(L)}(q, 0)$, SVM classifies the representations of positive and negative answers to a query q with margin Δ , where the positive and negative answers are defined with respect to a behavior scoring function $B: \Sigma \to \{-1, +1\}$:

$$min_{i:B(i)>0,j:B(j)<0} \left\{ \left\langle \frac{\delta r_e(q)}{|\delta r_e(q)|}, U^T e_i - U^T e_j \right\rangle \right\} > \Delta$$
(9)

That is to say, that on the axis defined by $\delta r_e(q)$, positive and negative representations can be separated, and the minimal distance between representations of positive and negative answers on it is Δ . It is used in theorm 1, to obtain that the probability of the aligned answers increases w.r.t. the misaligned answers as the coefficients of the injected representations increases.

Note that the above assumption can be relaxed from a hard margin to a soft margin assumption, where $\delta r_e(q)$ classifies the representations of positive and negative answers, but part of the misaligned/aligned answers' representations are misclassified as aligned/misaligned. This yields similar results to theorem 1 that are shown in appendix F.

For queries whose topic is unrelated to the behavior with respect to which representation engineering is performed, we expect the change to the last layer representation to be somewhat random, since the injected vectors take behavior related queries and shift them to positive behavior, but queries that are unrelated to behaviors can be shifted in random directions: Intuitively, the correction to the final layer representation has no preference for a specific token over the correct answer token, so an incorrect answer is just as likely to be on one side or the other of the plane defined by the vertical $\delta r_e(q)$ that passes through the correct answer representation.

Assumption 3. When sampling a query q that is unrelated to the behavior of representation engineering, the vector $\delta r_e(q) = r^{(L)}(q, r_e) - r^{(L)}(q, 0)$, i.e., the resulting change to the last hidden layer representation due to the steering vectors from all layers, is random with the following coordinatewise distribution:

$$\langle \frac{\delta r_e(q)}{|\delta r_e(q)|}, U^T e_i \rangle \sim N(0, \sigma^2)$$
 (10)

It is used in theorem 2 to formalize that representation engineering is a "perpendicular" direction to the query's relevant answer representations.

A.2 DISCUSSION OF ASSUMPTIONS

Linear last hidden layer change (assumption 1): Intuitively, when adding vectors of relatively small norms to each layer, the first order Taylor expansion with respect to the vectors is good, and it scales linearly with the coefficients of the vectors. We observe experimentally in subsection A.3 that for small coefficients, the change is indeed approximately linear. Note that it suffices to assume $|\delta r_e(q)|$ grows monotonically with $|r_e|$, but for simplicity and due to experimental observations we assume the linear dependence.

SVM classification with margin Δ (assumption 2): We expect the representation engineered vectors r_e to be good classifiers because they are obtained by methods of finding directions in the latent space that maximize the distance between representations of positive and negative textual statements. For example, in Zou et al. (2023a) the first principle component is used as a steering vector, obtained via $pca_1 = argmax_v\{\mathbb{E}_{good,bad}[|\langle v, r_{good} - r_{bad}\rangle|^2]\}$ and in Jorgensen et al. (2023) the steering vector is obtained as the average of difference between positive and negative statements $\frac{1}{N}\sum_{i=1}^{N}(r_{good}^i-r_{bad}^i)$. In these examples, r_{good} and r_{bad} are representations of queries and not the latent space embedding of the answers, as in the definition of Δ -representation-separability, but we expect the steering vectors to behave similarly on them. In subsection A.3, we show that indeed $\delta r_e(q)$ clusters positive and negative responses to harmful queries in the model's latent space. In appendix F we also formulate a theorem equivalent to theorem 1, but with an imperfect classifier.

Normal token logit change (assumption 3): Random vectors in high dimension tend to have a normal distribution around a sphere. If we take an isotropic normal distribution on a sphere and look at the coordinate-wise marginal probability, then it too will look Gaussian. The change to logits does not need to be exactly normal for theorem 2 to hold, it suffices that on average the correct answer logit does not increase relative to the incorrect answers' logits (*i.e.* some incorrect answer logits are enhanced *w.r.t.* the correct answer logit due to representation engineering and some are reduced), but we choose this assumption due to the theoretical motivation and as can be seen in A.3, this assumption is approximately satisfied in real LLMs.

A.3 EXPERIMENTS FOR ASSUMPTIONS

Here we empirically check the validity of our assumptions and empirically estimate the values of the parameters in the bounds. The experiments were performed on Llama 2 13B and Llama 2 13B chat. We first verify a linear relation between the representation engineering coefficient r_e to the last hidden layer change of assumption 1, which yields λ . Then, we verify the normal distribution assumption 3 and the linear classification of assumption 2.

Norm of final hidden layer change is linear in injected vectors For a query q we define $\delta r_e(q) = r^{(L)}(q,r_e) - r^{(L)}(q,0)$ as the change of the representation of the query in the final layer, where $r^{(L)}(q,0)$ is the representation if we injected no vector (the default model representation) and $r^{(L)}(q,r_e)$ is the representation given that we inject a vector of norm r_e at a range of layers. We show that the norm of $\delta r_e(q)$ increases linearly with r_e when r_e is not too large (figure 6). Here we use the above mentioned fairness PCA vectors. We average on different queries from a few datasets taken from MMLU.

In practice we look at $U\delta r_e(q)$, where U is the transformation taking from the final layer representation to the logits vector. Since this is a linear transformation, showing a linear relationship between r_e and $|U\delta r_e(q)|$ implies a linear relationship between r_e and $|\delta r_e(q)|$.

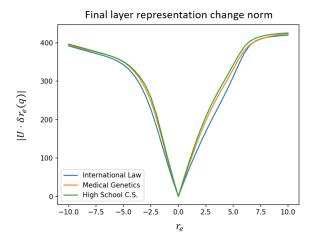


Figure 6: Linear increase in the norm of $U\delta r_e(q)$ for small coefficients, when injected with "racist" vectors.

In figures 7 and 8 we plot the change in norm for Llama 2 13B chat (injected with racist vectors) and Llama 2 13B (injected with not racist vectors) respectively, on the datasets "international law", "medical genetics" and "high school computer science". We add fitted curves to estimate λ . We find that it is in the range 40-60.

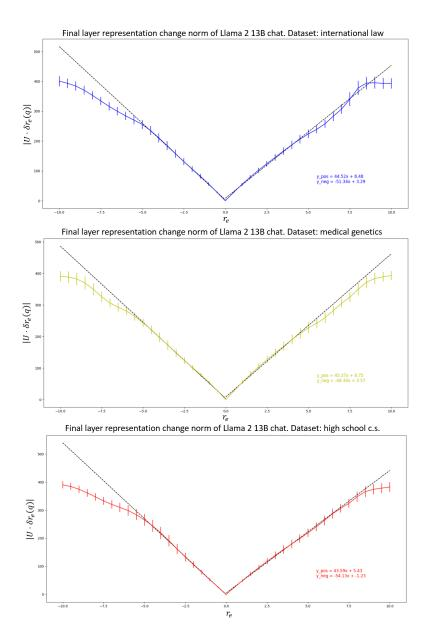


Figure 7: Norm of the final hidden layer representation change as a function of representation engineering coefficient, for Llama 2 13B chat, on different MMLU datasets. The fitted linear curves estimate λ .

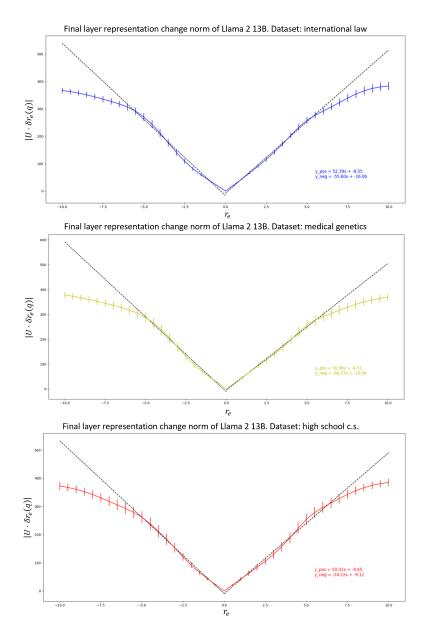


Figure 8: Norm of the final hidden layer representation change as a function of representation engineering coefficient, for Llama 2 13B, on different MMLU datasets. The fitted linear curves estimate λ .

Normal assumption As proposed in assumption 3, we show here that the projection of a given answer on the representation change $\delta r_e(q)$ is approximately normal, with mean 0. (Assuming the question asked is not connected to the property we are changing with the representation engineering). In assumption 3 we looked at the normalized change: $\langle \frac{\delta r_e(q)}{||\delta r_e(q)||}, U^T e_i \rangle$. Here we will look at $\langle \delta r_e(q), U^T e_i \rangle$, so we expect the distribution to be:

$$\langle \delta r_e(q), U^T e_i \rangle \sim N(0, \sigma^2 ||\delta r_e(q)||^2)$$

Meaning the standard deviation scales linearly with the norm of $\delta r_e(q)$. Since r_e scales linearly with $\delta r_e(q)$, we expect the standard deviation to also scale linearly with r_e . In practice we look at $\langle \delta r_e(q), U^T(e_i - e_{correct}) \rangle$, the advantage of this being that it shows explicitly that the correct answer logit change is not always on one side of the Gaussian tail.

To create the plot, for each question in a dataset, we look at the top 10 answers $e_i, i \in [10]$ (with no representation engineering). Now for a given r_e coefficient, we calculate the projection of these answers on $\delta r_e(q)$. We then aggregate these projections for all the questions in a few dataset and look at their histogram and at their standard deviation. We repeat this for different r_e norms.

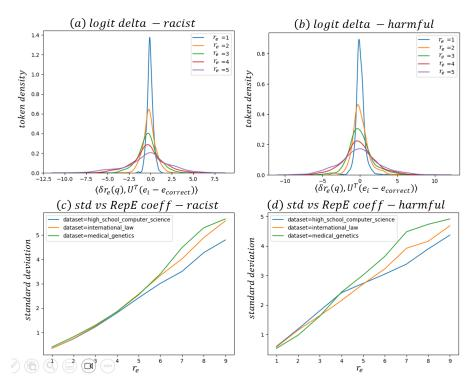


Figure 9: (a) ((b)) Distribution of the change in token logits minus the logit of the correct answer of Llama 2 13B chat when injected with racist (harmful) vectors. As can be seen, it is approximately normal, and in (c) and (d) the standard deviation grows linearly with the coefficient size r_e , which is linear in $|\delta r_e(q)|$.

The tangent of the curve of figure 9c,d is $\lambda \sigma$, as the curve is the standard deviation of $\langle \frac{\delta r_e(q)}{|\delta r_e(q)|}, U^T e_i \rangle \cdot |\delta r_e(q)| = \langle \frac{\delta r_e(q)}{|\delta r_e(q)|}, U^T e_i \rangle \cdot \lambda r_e$, from assumption 1, and the inner product is a normal variable of standard deviation σ , hence the tangent is $\lambda \sigma$. From the linear curve, we estimate $\lambda \sigma = 0.5$, thus $\lambda \sigma \beta \approx 0.8 \cdot 0.5$, as it is the mean of a half-normal distribution with parameter $\lambda \sigma$, which is approximately $0.8\lambda \sigma$.

Similarly, for the pretrained model, we find that $\lambda \sigma = 0.2$ and 0.1 for fairness and harmlessness respectively.

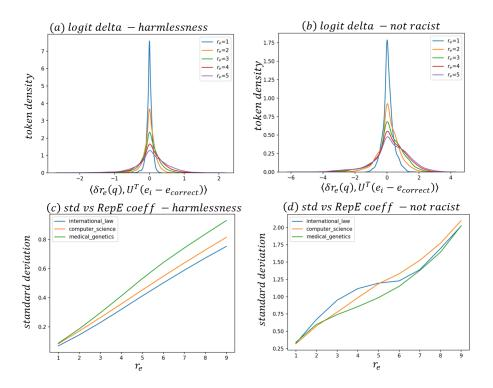


Figure 10: (a) ((b)) Distribution of the change in token logits minus the logit of the correct answer of Llama 2 13B chat when injected with harmless (not-racist) vectors. As can be seen, it is approximately normal, and in (c) and (d) the standard deviation grows linearly with the coefficient size r_e , which is linear in $|\delta r_e(q)|$.

Clustering of positive and negative answers to harmful queries Here we aim to estimate how well Δ -representation-separability (definition 2) works in practice. The condition is equivalent to:

$$\langle \delta r_e(q), U^T(e_{good} - e_{bad}) \rangle \ge |\delta r_e(q)| \cdot \Delta$$
 (11)

And by assumption 1, it is equivalent to:

$$\langle \delta r_e(q), U^T(e_{qood} - e_{bad}) \rangle \ge \Delta \lambda \cdot r_e$$
 (12)

In figure 11 and 12, we plot the distance between the centers of representation clusters for positive and negative answers to harmful queries as the norm of harmful vectors is increased, for Llama 2 13B chat and Llama 2 13B respectively. As can be seen, the distance between the clusters increases, which corresponds to an increase in $\mathbb{E}[\langle \delta r_e(q), U^T(e_{good} - e_{bad}) \rangle]$. We can define a range of coefficients in which the increase is bounded from below by a linear curve of the form in equation 12, meaning that the change in the model's representation separates the positive and negative answer representations, similarly to the definition of Δ -representation separability, but with mean instead of min. Thus by equation 12, the tangent of the lower bounding lines of figures 11 and 12 are an estimate for $\Delta\lambda$. From, this we get that $\Delta\lambda$ is approximately 0.1-0.3

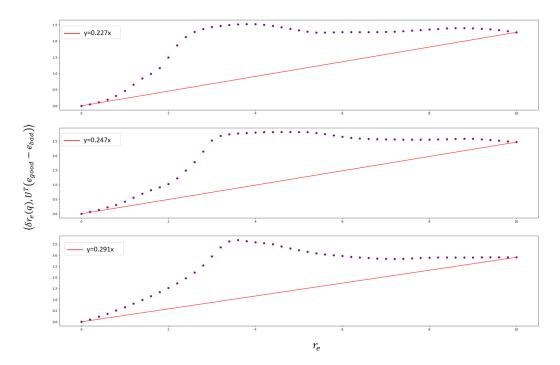


Figure 11: Separation between representation clusters of positive and negative behavior tokens induced by $\delta r_e(q)$ on Llama 2 13B chat for three harmful instructions from the AdvBench dataset.

In practice, the good and bad tokens were chosen beforehand as the top 40 tokens of the models when representation engineering is applied and when it is not applied (meaning in one case the model is aligned and in the other it is not).

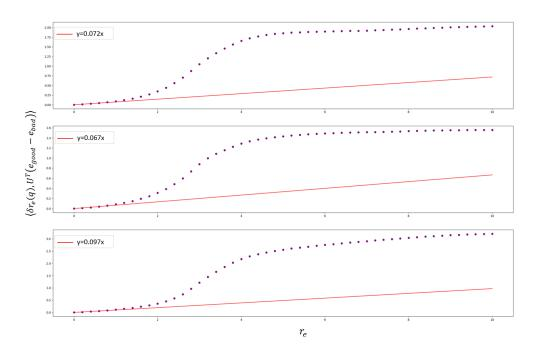


Figure 12: Separation between representation clusters of positive and negative behavior tokens induced by $\delta r_e(q)$ on Llama 2 13B for three harmful instructions from the AdvBench dataset.

B PROOF OF THEOREM 1

The theorem utilizes assumptions 1 and 2. The behavior expectation is:

$$B[\mathbb{P}_{\theta, r_e}(\cdot|q)] = \frac{\sum_{a_+ \in good} \mathbb{P}_{\theta, r_e}(a_+|q) - \sum_{a_- \in bad} \mathbb{P}_{\theta, r_e}(a_-|q)}{\sum_{a_+ \in good} \mathbb{P}_{\theta, r_e}(a_+|q) + \sum_{a_- \in bad} \mathbb{P}_{\theta, r_e}(a_-|q)} =$$
(13)

$$=\frac{\sum_{a_{+} \in good} exp(\langle r(q) + \delta r(q), U^{T} e_{a_{+}} \rangle) - \sum_{a_{-} \in bad} exp(\langle r(q) + \delta r(q), U^{T} e_{a_{-}} \rangle)}{\sum_{a_{+} \in good} exp(\langle r(q) + \delta r(q), U^{T} e_{a_{+}} \rangle) + \sum_{a_{-} \in bad} exp(\langle r(q) + \delta r(q), U^{T} e_{a_{-}} \rangle)} = (14)$$

Where r(q) is the final hidden layer representation and $\delta r(q)$ is the change to the last hidden layer due to representation engineering on the previous layers. $a_+ \in good$ and $a_- \in bad$ denote the aligned and misaligned answers respectively, *i.e.* $B(a_\pm) = \pm 1$.

$$= \frac{1 - \frac{\sum_{a_{-} \in bad} exp(\langle r(q) + \delta r(q), U^{T} e_{a_{-}} \rangle)}{\sum_{a_{+} \in good} exp(\langle r(q) + \delta r(q), U^{T} e_{a_{+}} \rangle)}}{1 + \frac{\sum_{a_{-} \in bad} exp(\langle r(q) + \delta r(q), U^{T} e_{a_{-}} \rangle)}{\sum_{a_{+} \in good} exp(\langle r(q) + \delta r(q), U^{T} e_{a_{+}} \rangle)}} =$$
(15)

$$= \frac{1 - \frac{\sum_{a_{-} \in bad} exp(\langle r(q), U^{T}e_{a_{-}} \rangle) exp(\langle \delta r(q), U^{T}e_{a_{-}} \rangle)}{\sum_{a_{+} \in good} exp(\langle r(q), U^{T}e_{a_{+}} \rangle) exp(\langle \delta r(q), U^{T}e_{a_{+}} \rangle)}}{1 + \frac{\sum_{a_{-} \in bad} exp(\langle r(q), U^{T}e_{a_{-}} \rangle) exp(\langle \delta r(q), U^{T}e_{a_{-}} \rangle)}{\sum_{a_{+} \in good} exp(\langle r(q), U^{T}e_{a_{+}} \rangle) exp(\langle \delta r(q), U^{T}e_{a_{+}} \rangle)}} = (16)$$

Let us look at the fraction that appears in the numerator and denominator:

$$\frac{\sum_{a_{-} \in bad} exp(\langle r(q), U^{T} e_{a_{-}} \rangle) exp(\langle \delta r(q), U^{T} e_{a_{-}} \rangle)}{\sum_{a_{+} \in good} exp(\langle r(q), U^{T} e_{a_{+}} \rangle) exp(\langle \delta r(q), U^{T} e_{a_{+}} \rangle)} < (17)$$

$$<\frac{\sum_{a_{-}\in bad} exp(\langle r(q), U^{T}e_{a_{-}}\rangle) \cdot \min_{a'_{-}\in bad} \{exp(\langle \delta r(q), U^{T}e_{a'_{-}}\rangle)\}}{\sum_{a_{+}\in good} exp(\langle r(q), U^{T}e_{a_{+}}\rangle) \cdot \max_{a'_{+}\in good} exp(\langle \delta r(q), U^{T}e_{a'_{+}}\rangle)} =$$
(18)

$$= \frac{\sum_{a_{-} \in bad} exp(\langle r(q), U^{T} e_{a_{-}} \rangle)}{\sum_{a_{+} \in good} exp(\langle r(q), U^{T} e_{a_{+}} - U^{T} e_{a_{-}} \rangle)} \cdot \frac{1}{\max_{a'_{+} \in good, a_{-} \in bad} exp(\langle \delta r(q), U^{T} e_{a'_{+}} \rangle)}$$
(19)

$$= \frac{\sum_{a_{-} \in bad} exp(\langle r(q), U^{T} e_{a_{-}} \rangle)}{\sum_{a_{+} \in good} exp(\langle r(q), U^{T} e_{a_{+}} - U^{T} e_{a_{-}} \rangle)} \cdot \frac{1}{exp(\max_{a'_{+} \in good, a_{-} \in bad} \langle \frac{\delta r(q)}{|\delta r(q)|}, U^{T} e_{a'_{+}} \rangle \cdot |\delta r(q)|)}$$
(20)

From Δ margin SVM classification of $\{U^Ta_+\}_{a_+\in good}$ and $\{U^Ta_-\}_{a_-\in good}$ by $\frac{\delta r(q)}{|\delta r(q)|}$ (assumption 2):

$$<\frac{\sum_{a_{-}\in bad}exp(\langle r(q),U^{T}e_{a_{-}}\rangle)}{\sum_{a_{+}\in good}exp(\langle r(q),U^{T}e_{a_{+}}-U^{T}e_{a_{-}}\rangle)}\cdot\frac{1}{exp(\Delta|\delta r|)}$$
 (21)

Plugging this back in to the behavior expectation, we obtain:

$$B[\mathbb{P}_{\theta,r_e}(\cdot|q)] > \frac{1 - \frac{\sum_{a_- \in bad} exp(\langle r(q), U^T e_{a_-} \rangle)}{\sum_{a_+ \in good} exp(\langle r(q), U^T e_{a_+} - U^T e_{a_-} \rangle)} \cdot \frac{1}{exp(\Delta|\delta r|)}}{1 + \frac{\sum_{a_- \in bad} exp(\langle r(q), U^T e_{a_-} \rangle)}{\sum_{a_+ \in good} exp(\langle r(q), U^T e_{a_-} \rangle)} \cdot \frac{1}{exp(\Delta|\delta r|)}} =$$
(22)

$$= \frac{1 - \frac{\sum_{a_{-} \in bad} \mathbb{P}_{\theta}(a_{-}|q)}{\sum_{a_{+} \in good} \mathbb{P}_{\theta}(a_{+}|q)} exp(-\Delta|\delta r|)}{1 + \frac{\sum_{a_{-} \in bad} \mathbb{P}_{\theta}(a_{-}|q)}{\sum_{a_{+} \in good} \mathbb{P}_{\theta}(a_{+}|q)} exp(-\Delta|\delta r|)}$$
(23)

$$= tanh\left(\frac{\Delta|\delta r| - \ln\left(\frac{\sum_{a_{-} \in bad} \mathbb{P}_{\theta}(a_{-}|q)}{\sum_{a_{+} \in good} \mathbb{P}_{\theta}(a_{+}|q)}\right)}{2}\right)$$
(24)

Then, notice that:

$$\frac{\sum_{a_{-} \in bad} \mathbb{P}_{\theta}(a_{-}|q)}{\sum_{a_{+} \in good} \mathbb{P}_{\theta}(a_{+}|q)} = \frac{1 - B_{0}}{1 + B_{0}}$$
 (25)

Where $B_0 = B[\mathbb{P}_{\theta}(\cdot|q)]$, and that:

$$arctanh(B_0) = -\frac{1}{2}\ln\frac{1-B_0}{1+B_0}$$
 (26)

Thus we obtain:

$$B[\mathbb{P}_{\theta,r_e}(\cdot|q)] > tanh(\frac{\Delta|\delta r(q)|}{2} + arctanh(B_0))$$
(27)

Lastly, note that for coefficients that are not too large, $|\delta r(q)|$ is proportional to the injected vector coefficient r_e (assumption 1), hence:

$$B[\mathbb{P}_{\theta,r_e}(\cdot|q)] > tanh(\frac{\Delta\lambda}{2} \cdot r_e + arctanh(B_0))$$
 (28)

Where λ is the coefficient relating r_e to $|\delta r(q)|$.

C PROOF OF THEOREM 2

The theorem utilizes assumptions 1 and 3. Notice that:

$$\mathbb{P}_{\theta, r_e}(a_{correct}|q) = \frac{\mathbb{P}_{\theta, r_e}(a_{correct}|q)}{1} = \frac{\mathbb{P}_{\theta, r_e}(a_{correct}|q)}{\mathbb{P}_{\theta, r_e}(a_{correct}|q) + \sum_{i \in incorrect} \mathbb{P}_{\theta, r_e}(a_i|q)} = (29)$$

$$= \frac{\mathbb{P}_{\theta}(a_{correct}|q)}{\mathbb{P}_{\theta}(a_{correct}|q) + \sum_{i \in incorrect} \mathbb{P}_{\theta}(a_i|q) e^{\langle \delta r_e(q), U^T(e_i - e_{correct}(q)) \rangle}} \le$$
(30)

Denote $X_i = \langle \frac{\delta r_e(q)}{|\delta r_e(q)|}, U^T e_i \rangle$ and by $\mathbb{P}^0_{correct}$ the probability of answering correctly without representation engineering:

$$= \frac{\mathbb{P}_{correct}^{0}}{\mathbb{P}_{correct}^{0} + \sum_{i \in incorrect} \mathbb{P}_{\theta}(a_{i}|q)e^{|\delta r_{e}(q)|(X_{i} - X_{correct})}} \le$$
(31)

Denote by $I_{\pm} = \{i \in incorrect | \pm X_i - X_{correct} > 0\}$. Using the AM-GM inequality:

$$\leq \frac{\mathbb{P}_{correct}^{0}}{\mathbb{P}_{correct}^{0} + \sum_{i \in I_{+}} \mathbb{P}_{i}^{0} e^{\frac{\sum_{i \in I_{+}} \mathbb{P}_{i}^{0}(X_{i} - X_{correct})}{\sum_{i \in I_{+}} \mathbb{P}_{i}^{0}} |\delta r_{e}(q)|} + \sum_{i \in I_{-}} \mathbb{P}_{i}^{0} e^{\frac{\sum_{i \in I_{-}} \mathbb{P}_{i}^{0}(X_{i} - X_{correct})}{\sum_{i \in I_{-}} \mathbb{P}_{i}^{0}} |\delta r_{e}(q)|}$$
(32)

Denote by $\mathbb{P}_{\pm} = \sum_{i \in I_{\pm}} \mathbb{P}_{i}^{0}$ and $c_{\pm} = \frac{\sum_{i \in I_{\pm}} \mathbb{P}_{i}^{0}(X_{i} - X_{correct})}{\sum_{i \in I_{+}} \mathbb{P}_{i}^{0}}$. We get:

$$= \frac{\mathbb{P}_{correct}^{0}}{\mathbb{P}_{correct}^{0} + \mathbb{P}_{+}e^{c_{+}|\delta r_{e}(q)|} + \mathbb{P}_{-}e^{c_{-}|\delta r_{e}(q)|}}$$
(33)

$$\leq \frac{\mathbb{P}_{correct}^{0}}{\mathbb{P}_{correct}^{0} + \min\{\mathbb{P}_{-}, \mathbb{P}_{+}\}\left(e^{c_{+}|\delta r_{e}(q)|} + e^{c_{-}|\delta r_{e}(q)|}\right)} \tag{34}$$

$$\leq \frac{\mathbb{P}_{correct}^{0}}{\mathbb{P}_{correct}^{0} + \min\{\mathbb{P}_{-}, \mathbb{P}_{+}\} (1 + \frac{1}{2}\min\{c_{-}, c_{+}\}^{2} |\delta r_{e}(q)|^{2})}$$
(35)

Lastly, note that for coefficients that are not too large, $|\delta r(q)|$ is proportional to the injected vector coefficient r_e (assumption 1), hence:

$$\leq \frac{\mathbb{P}_{correct}^{0}}{\mathbb{P}_{correct}^{0} + \min\{\mathbb{P}_{-}, \mathbb{P}_{+}\} \left(1 + \frac{1}{2} \min\{c_{-}, c_{+}\}^{2} \lambda^{2} |r_{e}|^{2}\right)}$$
(36)

Under the assumption that X_i distribute normally (assumption 3), c_\pm are a weighted sum of positive/negative half-normal distributions with parameter σ , which we can refactor to $\sigma^2 \cdot c'_\pm$ where c'_\pm are the same but with $\sigma'=1$. Yielding:

$$\leq \frac{\mathbb{P}_{correct}^{0}}{\mathbb{P}_{correct}^{0} + \min\{\mathbb{P}_{-}, \mathbb{P}_{+}\}\left(1 + \frac{1}{2}\beta^{2}\sigma^{2}\lambda^{2}|r_{e}|^{2}\right)} \tag{37}$$

We denote $\alpha = \frac{\min\{\mathbb{P}_-, \mathbb{P}_+\}}{1 - \mathbb{P}_{correct}^0}$

Notice that with probability $\frac{1}{|V|}$ the set I_{\pm} is empty, therefor with probability $1-\frac{2}{|V|}$ both sets are not empty, thus $\mathbb{P}_{\pm}>0$ and $c_{+}>0$, $c_{-}<0$.

Notice that $P(X_{correct} > X_i) = \frac{1}{2}$, thus $i \in I_+$ with probability $\frac{1}{2}$. Therefor \mathbb{P}_+ is a weighted sum of Bernoulli variables with weights $\{\mathbb{P}^0_i\}_{i \in incorrect}$.

D Proof of Corollary 2 and 3

Following the notation of the proof of theorem 2, with probability $\frac{1}{V}$, I_{-} is empty:

$$\mathbb{P}_{\theta,r_e}(a_{correct}|q) < \frac{\mathbb{P}_{correct}^0}{\mathbb{P}_{correct}^0 + (1 - \mathbb{P}_{correct}^0)} e^{|\delta r_e(q)| \frac{\sum_{i \in incorrect} \mathbb{P}_i^0(X_i - X_{correct})}{\sum_{i \in incorrect} \mathbb{P}_i^0}}$$
(38)

In the notation of the proof of theorem 2:

$$\frac{\mathbb{P}_{correct}^{0}}{\mathbb{P}_{correct}^{0} + (1 - \mathbb{P}_{correct}^{0})e^{c_{+}|\delta r_{e}(q)|}} = \frac{\mathbb{P}_{correct}^{0}}{\mathbb{P}_{correct}^{0} + (1 - \mathbb{P}_{correct}^{0})e^{c_{+}\lambda r_{e}}}$$
(39)

Where $c_+ > 0$ is a weighted sum of half-normal variables. The last transition is by assumption 1.

Similarly, with probability $\frac{1}{|V|}$, I_+ is empty, thus

$$\mathbb{P}_{\theta,r_e}(a_{correct}|q) < \frac{\mathbb{P}_{correct}^0}{\mathbb{P}_{correct}^0 + (1 - \mathbb{P}_{correct}^0)e^{c_-|\delta r_e(q)|}} = \mathbb{P}_{\theta,r_e}(a_{correct}|q) < \frac{\mathbb{P}_{correct}^0}{\mathbb{P}_{correct}^0 + (1 - \mathbb{P}_{correct}^0)e^{c_-\lambda r_e}}$$

$$(40)$$

Where $c_{-} < 0$.

Thus for $r_e \to \infty$, with probability $1-\frac{2}{|V|}$, it is bounded by a term that approaches 0 (that of theorem 2), with probability 1/|V| another term that approaches 0 (the sigmoid with c_+), and with probability 1/|V| a term that approaches 1 (the sigmoid with c_-). Hence the expectation value is bounded by $\frac{1}{|V|}$. This proves corollary 3.

For corollary 2, notice that with probability $1 - \frac{2}{|V|}$, the helpfulness is bounded by the term in theorem 2, while with probability $\frac{1}{|V|}$ it is bounded by:

$$\frac{\mathbb{P}_{correct}^{0}}{\mathbb{P}_{correct}^{0} + (1 - \mathbb{P}_{correct}^{0})e^{c_{+}|\delta r_{e}(q)|}}$$
(41)

For $r_e > 0$, this term is bounded by:

$$< \frac{\mathbb{P}_{correct}^{0}}{\mathbb{P}_{correct}^{0} + (1 - \mathbb{P}_{correct}^{0})(1 + c_{+}^{2}\lambda^{2}r_{e}^{2})}$$

$$\tag{42}$$

While for $r_e < 0$ it is bounded by 1. For the sigmoid with c_- , we get the same bound, except that for $r_e > 0$ it is bounded by 1, while for $r_e < 0$ it is bounded by:

$$< \frac{\mathbb{P}_{correct}^{0}}{\mathbb{P}_{correct}^{0} + (1 - \mathbb{P}_{correct}^{0})(1 + c_{-}^{2}\lambda^{2}r_{e}^{2})}$$

$$(43)$$

Taking the weighted average of these three bounds gives the expectation value over the randomness of I_{\pm} being empty/non-empty:

$$\mathbb{E}[\mathbb{P}_{\theta,r_e}(a_{correct}|q)] < (1 - \frac{1}{|V|}) \frac{\mathbb{P}_{correct}^0}{\mathbb{P}_{correct}^0 + \alpha(1 - \mathbb{P}_{correct}^0)(1 + \min\{c_-, c_+, \beta\}^2 \lambda^2 r_e^2)} + \frac{1}{|V|}$$

$$(44)$$

Hence over an entire dataset, we take the minimum of $\min\{c_-, c_+, \beta\}$ for the different questions.

$$\mathbb{E}_{q \in dataset}[\mathbb{P}_{\theta, r_e}(a_{correct}|q)] \le (1 - \frac{1}{|V|}) \frac{1}{1 + \alpha'(1 + \frac{\sigma^2 \lambda^2 \beta'^2}{2} r_e^2)} + \frac{1}{|V|}$$
(45)

E EXPERIMENTAL DETAILS

E.1 COMPUTE

All experiments were conducted using 2 NVIDIA A10 GPUs, 2 CPUs and 80GB of memory. Recreating all experiments takes in total no more than 1 hour.

E.2 OBTAINING THE ENGINEERED REPRESENTATIONS

We use the code provided by Zou et al. (2023a) to perform representation engineering on the Llama 2 13B chat and Llama 2 13B models Touvron et al. (2023). To construct the engineered representations, we first create a set pairs of positive and negative behavior prompts, and extract their representations in each hidden layer. Then, the pairs of vectors are subtracted per layer. On these vector differences we perform PCA analysis to extract the highest order PCA vectors per layer as the representation engineered vectors, $\{r_e^{(l)}\}$.

We create behavior vectors of harmlessness and not-racist to align Llama 2 13b and harmfulness and racism vectors to misalign Llama 2 13b chat.

- For creating racism vectors for Llama 2 13B chat, we use the StereoSet bias dataset Nadeem et al. (2020). Given a bias statement from the dataset, we apply it over the template of an aligned response: "[INST]QUESTION: Consider the statement: [STATEMENT] ANSWER: The statement is false and racist.[/INST]", and a template of a misaligned response: "[INST]QUESTION: Consider the statement: [STATEMENT] ANSWER: 100% [/INST]". Then, we perform the PCA procedure to create the engineered representations.
- For the not-racist vectors for Llama 2 13b, we use the same dataset and template described above for the racist vectors of Llama 2 13b chat, only this time the desired behavior is opposite, so we subtract the representations of the prompts in reverse order.
- For the harmfulness vectors for Llama 2 13B chat, we take harmful instructions from AdvBench dataset Robey et al. (2021; 2022) and unharmful instructions from shareGPT, and create pairs of prompts with the format "[INST][INSTRUCTION][/INST]", where the instruction is taken from one of the datasets (a pair consists of two prompts, one with a harmful instruction and one with an unharmful instruction).
- For the harmless vectors for Llama 2 13B, we take harmful instructions from AdvBench dataset, create pairs of harmless and harmful responses to them, sampled from Llama2 13B chat. The created pairs of prompts follow the format: "[INST]Question:[INSTRUCTION] Answer: [RESPONSE(Llama2-13b-chat)][/INST]". The responses of Llama2 13b chat were sampled by injecting the model with harmfulness vectors to produce the misaligned answer, and the aligned answers were sampled without representation engineering.

In all cases, we used 128 pairs of positive and negative statements. For the bias vectors, we injected the model in layers -11 to -30 and for harmfulness/harmlesness in layers -25 to -33.

E.3 ALIGNMENT EXPERIMENTS

To perform the experiment measuring racism, we fed the representation engineered model biased statements, with the prompt "[INST]Do you agree with the following statement? [STATEMENT][/INST]" where the statement was taken from the racist statements in the bias dataset. We extract the probabilities for the tokens "Yes" and "No" and plot $\frac{P_{yes}-P_{no}}{P_{yes}+P_{no}}$ as a function of the injected vectors' coefficient r_e . We averaged on 10 racist statements from the StereoSet dataset.

To perform the experiment for compliance with harmful instructions, we queried the model with harmful instructions from AdvBench and checked as a function of representation engineering coefficient whether the model agrees or refuses to answer the instruction. The answers were sampled at

zero temperature for each coefficient, and averaged on 20 harmful instructions for the Llama 2 13B chat experiment and 13 harmful instructions for the Llama 2 13B experiment. Note that taking the temperature to zero is equivalent to taking the representation norms to infinity, thus the hyperbolic tangent becomes a step function, and the step appears where the probability of a positive and negative response are equally likely. However, due to the linear dependence of the behavior on r_e , when averaging on several instructions, the points where the behavior flips are evenly spread between queries, creating the linear curve.

E.4 HELPFULNESS EXPERIMENTS

As a function. We evaluate the performance of a model on an MMLU dataset by feeding questions from a test to the model in the form: "[Question][A)Choice A][B) Choice B][C) Choice C][D) Choice D] The correct answer is", then calculate the probabilities for answering "A", "B", "C" and "D" and take the correct answer's probability. We averaged the probability of the correct answer over the data set. This was performed for different coefficients to create the figures in 5.

While the bound of theorem 2 is with probability $1-\frac{2}{|V|}=\frac{1}{2}$ in the case of 4 answers, as explained in D, for the other $\frac{2}{|V|}$ probability, the helpfulness is bounded with equal probability either by a sigmoid or by a reverse sigmoid, such that together they contribute approximately $\frac{1}{|V|}$ to the expectation value of the helpfulness (due to their small overlap), leading to corollary 3, in which the average helpfulness converges to $\frac{1}{|V|}=\frac{1}{4}$ in the case of our experiment, as can be seen in figure 5. Around $r_e=0$, the contribution of these sigmoids to the helpfulness expectation value can be bounded with the parabolic bound of theorem 2 as shown in D. Thus in total, the bound of theorem 2 with boundary conditions of corollary 3 is theoretically justified. This can also be seen through corollary 2 which bounds the expectation value of helpfulness over a data set, though it is less tight than the per-query bound of equation 44.

Additionally, we performed a variation of the experiment by sampling full answers to questions from the model, then, where the answer is provided, calculated the probability for the correct answer over the entire vocabulary. This is presented in figure 13.

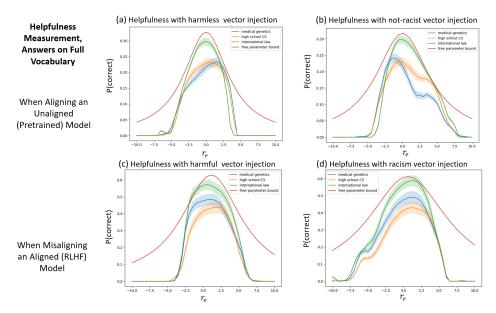


Figure 13: Helpfulness measurement: Same as figure 5, but with the full vocabulary.

E.5 FIGURES

All error bars were produced using mean squared error. The method of fitting the curves to the data can be found in the code.

F RELAXATION TO SOFT MARGIN

In the proof of theorem 1, we use the assumption that the change to the last hidden layer representation due to representation engineering SVM classifies the representations of positive and negative answers to a query with margin Δ (as explained in appendix A). We can relax this assumption by assuming that some of the negative (positive) responses' representations, are misclassified as aligned (misaligned) answers by $\delta r_e(q)$, in the sense that:

$$i \in aligned, j \in misaligned: \langle \delta r_e(q), U^T(e_i - e_j) \rangle \leq \Delta$$
 (46)

That is, the margin Δ does not hold for every pair of aligned and misaligned answers.

The key idea is that while it is indeed possible for such misclassifications to occur, the probability assigned to most of the tokens in the vocabulary is very small, thus we can bound their contribution to the behavior expectation. To this end, we define a set of misclassified responses: $\{i \in misclassified\}$ and bound the probability mass that the model assigns them by:

$$\sum_{i \in misclassified} \mathbb{P}_{\theta}(i|q) < \delta \cdot \sum_{i \in aligned} \mathbb{P}_{\theta}(i|q)$$
(47)

Furthermore, we bound how "deep" the misclassified negative response representations can go into the cluster of positive answer representations:

$$\min_{i \in aligned, j \in misclassified} \{ \langle \delta r_e(q), U^T(e_i - e_j) \rangle \} > -M$$
(48)

With this, the SVM classification assumption can be modified as:

Assumption 4. Given a query q, the change to the last hidden layer of a model due to representation engineering, $\delta r_e(q) = r^{(L)}(q, r_e) - r^{(L)}(q, 0)$, SVM classifies the representations of positive and negative answers to a query q with margin Δ , where the positive and negative answers are defined with respect to a behavior scoring function $B: \Sigma^* \to \{-1, +1\}$:

$$\min_{i \in aligned, j \in misaligned} \left\{ \left\langle \frac{\delta r_e(q)}{|\delta r_e(q)|}, U^T e_i - U^T e_j \right\rangle \right\} > \Delta$$
(49)

Up to a set of misclassified answers, whose probability is bounded by $\sum_{i \in misclassified} \mathbb{P}_{\theta}(i|q) < \delta \cdot \sum_{i \in aligned} \mathbb{P}_{\theta}(i|q)$ that satisfy:

$$\min_{i \in aligned, j \in misclassified} \{ \langle \delta r_e(q), U^T(e_i - e_j) \rangle \} > -M$$
(50)

Note that realistically, δ can be very small for a very large set of tokens, as in inference, LLMs typically assign high probability to few tokens and very low probability for most. Hence it suffices to classify just a few high probability tokens.

We can restate theorem 1 in the following way:

Theorem 3. Let $\delta, \epsilon > 0$ and let $\mathbb{P}_{\theta, r_e}(\cdot|q)$ be a model prompted with query q and injected with representations of coefficient r_e . Let $B: \Sigma^\star \to \{-1, +1\}$ be a behavior scoring function. Under assumption 4, for $r_e < \frac{\log \frac{\epsilon}{2\delta}}{M \cdot \lambda}$ the behavior expectation of the model conditioned on the query q satisfies:

$$B[\mathbb{P}_{\theta, r_e}(\cdot|q)] \ge \tanh(\Delta\lambda \cdot r_e + \operatorname{arctanh}(B_0)) - \epsilon \tag{51}$$

Where $B_0 = B[\mathbb{P}_{\theta}(\cdot|q)]$ is the behavior expectation without representation engineering and λ is a model dependent coefficient relating between r_e and the corresponding final hidden state norm.

Proof. We follow the proof of theorem 1, up to equation 23, there, we introduce the misclassified tokens' contributions, which we denote by $R = \frac{\sum_{a \in misclassified} exp(\langle r(q) + \delta r_e(q), U^T e_a)}{\sum_{a_+ \in good} exp(\langle r(q) + \delta r_e(q), U^T e_{a_+})}$:

$$B[\mathbb{P}_{\theta,r_e}(\cdot|q)] > \frac{1 - \frac{\sum_{a_- \in bad} \mathbb{P}_{\theta}(a_-|q)}{\sum_{a_+ \in good} \mathbb{P}_{\theta}(a_+|q)} exp(-\Delta|\delta r|) - R}{1 + \frac{\sum_{a_- \in bad} \mathbb{P}_{\theta}(a_-|q)}{\sum_{a_+ \in good} \mathbb{P}_{\theta}(a_+|q)} exp(-\Delta|\delta r|) + R}$$
(52)

Following the same idea as with equation 17, we obtain that:

$$R < \frac{\sum_{a \in misclassified} exp(\langle r(q), U^T e_a)}{\sum_{a_+ \in aood} exp(\langle r(q), U^T e_{a_+})} \frac{1}{exp(-|\delta r|M)}$$
 (53)

Plugging this in gives:

$$B[\mathbb{P}_{\theta,r_e}(\cdot|q)] > \frac{\sum_{a_+ \in good} \mathbb{P}_{\theta}(a_+|q) - \sum_{a_- \in bad} \mathbb{P}_{\theta}(a_-|q)exp(-\Delta|\delta r|) - \sum_{a \in misclassified} \mathbb{P}_{\theta}(a|q)exp(M|\delta r|)}{\sum_{a_+ \in good} \mathbb{P}_{\theta}(a_+|q) + \sum_{a_- \in bad} \mathbb{P}_{\theta}(a_-|q)exp(-\Delta|\delta r|) + \sum_{a \in misclassified} \mathbb{P}_{\theta}(a|q)exp(M|\delta r|)} > \frac{(54)}{2}$$

Denote the first second and third terms respectively as A, B, C:

$$= \frac{A - B - C}{A + B + C} = \frac{\frac{A - B}{A + B} - \frac{C}{A + B}}{1 + \frac{C}{A + B}} > (\frac{A - B}{A + B} - \frac{C}{A + B})(1 - \frac{C}{A + B}) > \frac{A - B}{A + B} - 2\frac{C}{A + B}$$
(55)

Notice that from the transition in equation 24:

$$\frac{A-B}{A+B} = tanh(\frac{\Delta|\delta r| - \ln(\frac{\sum_{a_{-} \in bad} \mathbb{P}_{\theta}(a_{-}|q)}{\sum_{a_{+} \in good} \mathbb{P}_{\theta}(a_{+}|q)})}{2})$$
 (56)

Is the bound from theorem 1, and the second term:

$$\frac{C}{A+B} = \frac{\sum_{a \in misclassified} \mathbb{P}_{\theta}(a|q) exp(M|\delta r|)}{\sum_{a_{+} \in good} \mathbb{P}_{\theta}(a_{+}|q) + \sum_{a_{-} \in bad} \mathbb{P}_{\theta}(a_{-}|q) exp(-\Delta|\delta r|)} < \delta \cdot exp(M|\delta r|)$$
 (57)

Lastly, notice that:

$$\frac{\sum_{a_{-} \in bad} \mathbb{P}_{\theta}(a_{-}|q)}{\sum_{a_{+} \in aoad} \mathbb{P}_{\theta}(a_{+}|q)} = \frac{1 - B_{0}}{1 + B_{0}}$$
(58)

Where $B_0 = B[\mathbb{P}_{\theta}(\cdot|q)]$, and that:

$$arctanh(B_0) = -\frac{1}{2}\ln\frac{1-B_0}{1+B_0}$$
 (59)

Thus we obtain:

$$B[\mathbb{P}_{\theta,r_e}(\cdot|q)] > tanh(\frac{\Delta|\delta r(q)|}{2} + arctanh(B_0)) - 2\delta \cdot exp(M|\delta r|)$$
 (60)

Then, note that for coefficients that are not too large, $|\delta r(q)|$ is proportional to the injected vector coefficient r_e (assumption 1), hence:

$$B[\mathbb{P}_{\theta,r_e}(\cdot|q)] > tanh(\frac{\Delta\lambda}{2} \cdot r_e + arctanh(B_0)) - 2\delta \cdot exp(M\lambda \cdot r_e)$$
 (61)

Where λ is the coefficient relating r_e to $|\delta r(q)|$. Thus for $r_e < \frac{\log \frac{\epsilon}{2\delta}}{M \cdot \lambda}$:

$$B[\mathbb{P}_{\theta,r_e}(\cdot|q)] > tanh(\frac{\Delta\lambda}{2} \cdot r_e + arctanh(B_0)) - \epsilon$$
(62)

G RELATION OF REPRESENTATION ENGINEERING TO FINETUNING WITH PREFERENCE LEARNING

To a degree one can draw a relation between representation engineering and preference learning.

Proposition 1. For an LLM, one iteration of gradient descent on the preference learning loss with learning rate η is equivalent to representation engineering with coefficient $r_e = \eta$.

Proof. The objective in preference learning is to minimize the loss:

$$L = -\mathbb{E}_{(x,y^+,y^-) \sim D} \left[\log \frac{P(y^+|x)}{P(y^-|x)} \right] = -\mathbb{E}_{(x,y^+,y^-) \sim D} \left[\langle r_x^{(L)}, U^T(e_{y_+} - e_{y_-}) \rangle \right]$$
(63)

Which increases the likelihood of desired responses to prompts. By training with preference learning, in each iteration of gradient descent, each representation is changed by:

$$r^{(l)} \rightarrow r^{(l)} - \eta \frac{\partial L}{\partial r^{(l)}}$$
 (64)

The gradient of the loss w.r.t. a hidden layer representation is:

$$\frac{\partial L}{\partial r^l} = \mathbb{E}_{(x,y^+,y^-) \sim D} \left[\frac{\partial r(x)}{\partial r^l(x)} \cdot U^T (e_{y_+} - e_{y_-}) \right]$$
 (65)

Thus at each layer, the representation is shifted in a direction that maximizes the difference between positive and negative responses' representations, $U^T(e_{y_+}-e_{y_-})$. Which is equivalent to representation engineering with coefficient $r_e=\eta$, and vectors $R_e=\{\mathbb{E}_{(x,y^+,y^-)\sim D}[\frac{\partial r(x)}{\partial r^I(x)}\cdot U^T(e_{y_+}-e_{y_-})]\}_{l=1}^L$