Foregrounding Artist Opinions: A Survey Study on Transparency, Ownership, and Fairness in AI Generative Art

JUNIPER LOVATO, Department of Computer Science, University of Vermont, USA JULIA ZIMMERMAN, Vermont Complex Systems Center, University of Vermont, USA ISABELLE SMITH, Department of Mathematics & Statistics, University of Vermont, USA PETER DODDS, Department of Computer Science, University of Vermont, USA JENNIFER L. KARSON, Department of Art and Art History, University of Vermont, USA



Fig. 1. "Art is the joint responsibility of all [people]" [24].

Generative AI tools are used to create art-like outputs and sometimes aid in the creative process. These tools have potential benefits for artists, but they also have the potential to harm the art workforce and infringe upon artistic and intellectual property rights. Without explicit consent from artists, Generative AI creators scrape artists' digital work to train Generative AI models and produce art-like outputs at scale. These outputs are now being used to compete with human artists in the marketplace as well as being used by some artists in their generative processes to create art. We surveyed 459 artists to investigate the tension between artists' opinions on Generative AI art's potential utility and harm. This study surveys artists' opinions on the utility and threat of Generative AI art models, fair practices in the disclosure of artistic works in AI art training models, ownership and rights of AI art derivatives, and fair compensation. Results show that a majority of artists believe creators should disclose what art is being used in AI training, that AI outputs should not belong to model creators, and express concerns about AI's impact on the art workforce and who profits from their art. We hope the results of this work will further meaningful collaboration and alignment between the art community and Generative AI researchers and developers.

1 INTRODUCTION

Art has a rich history in co-evolution with the development of new technologies [15]. The advent of Artificial Intelligence (AI) tools used to create or assist in the creative process carries great potential utility for artists but also harbors the significant potential for harm to the art workforce and artistic and intellectual property. To examine this tension between utility and threat, we surveyed 459 artists about their views on AI-generated art. The survey results reveal the nuanced perspectives of artists on Generative AI. When the discussion is thorough and directly related to their art practice, it prevents their views from being reduced to a simplistic binary sentiment, which fails to represent the diversity of their field. By capturing artists' views through a survey, this method moves beyond anecdotal evidence and provides a counterbalance to third-party opinions as well as those of the Generative AI industry.

Our study surveys artists' opinions on fair practices in the disclosure of artistic works in AI training models, ownership and rights of AI art derivatives, and fair compensation models. Future work will involve conducting long-form interviews with them to understand artists lived experiences. Our research questions for this study can be summarized as follows: RQ1: Do artists see AI models as a threat to art workers?; RQ2: Do artists see AI art models as a positive development in the field of art?; RQ3: What types of disclosure for the use of artwork to train an AI art model do artists consider fair?; RQ4: From an artist's perspective, who should own the derivative artwork created by AI art models?

We summarize our research results as follows: (Q1) 61.87% of survey participants agreed that AI models are a threat to art workers. (Q2) 44.88% of survey participants agreed that AI art models are a positive development in the field of art (22.03% of survey participants agreed that both AI was a positive development and a threat). (Q3) Artists overwhelmingly agreed (80.17%) that model creators should be required to disclose in detail what art and images they use to train their AI models. (Q4) Artists were split between thinking that derivatives from AI art models should be owned by the original artists whose work is represented in the AI art (41.39%) and the user who used the model to create the AI art (39.22%). In our study, 26.80% of the participants agreed that the work and its derivatives should be considered the property of the AI model creators. We also looked into what types of compensation artists consider to be fair in exchange for the use of their artwork to train an AI art model. Half of the respondents (50.97%) stated that they did not need compensation, but what mattered to them was who was profiting from the use of their artwork. The most common fair compensation option selected by the survey participants was "I don't need to profit, but I don't want for-profit companies to profit from my art" (22.80%). This suggests that artists are not entirely against their art being used in AI art model training data but oppose for-profit companies benefiting financially.

Our paper draws on our team's multidisciplinary background – in art and art history, social science, complex systems, computer science, mathematics, and statistics – to address these questions and understand the possible impact of Generative AI on artists. We hope this work will provide a modest step towards understanding artists' opinions on Generative AI technology, its impact on their field, and the role they would like their work to play in the burgeoning field of Generative AI.

2 BACKGROUND

There is ongoing disagreement regarding whether the output of Generative AI can be considered art [26, 38]; we will not examine the topic in depth here. For convenience, we'll refer to AI-generated output as "art" in this paper without asserting or refuting its artistic merit.

Jiang et al. define art as a human endeavor linked to culture and experience [26]. They argue that human creativity, distinguished by unique inspiration and corporeal engagement, differs from AI-generated work. Recent court decisions in the US have similarly denied copyright protection to autonomously produced AI creations, underscoring the role of human creativity in copyright law [37].

Three compelling arguments against considering AI output as art emerge: art's human origin devoid of "organic pressure," the intimate connection between artist and world, and art's unique role in human experience [24, 26, 32]. Regardless of the artistry debate, AI-generated creations can meet commercial standards, like book covers, entering diverse artistic spheres, and impacting practitioners.

Artistic use of technology and AI tools [12] is not novel; artists historically adopt tools, including machines and automation, often innovating beyond standard applications [24]. Artists engaging with technology question its role in art and explore its boundaries, raising queries about intentionality, distraction, and artistic agency [27].

It is important to note that, although how technology should be incorporated into art may be up for debate, that technology is part of the artistic process is not new or ambiguous [30]. Artists have always used tools [24], and many art forms involve machines (such as woodwork, metalwork, and digital art) and automation (such as digital printers and cameras). Some artists also choose to use technology in ways other than its intended purpose or develop new art-making techniques by breaking technology. Such artists may be both suspicious and intrigued by the technology they use, questioning the relationship between humans and machines and expanding art practices and processes. When presented with new technology, an artist may ask questions like "How can I keep my work with the machine intentional? How might this technology distract me? Is the machine using me, or am I using it? Is this image-making or art-making? How does this automation serve my artistic intentions and practice?" [27].

In the case of machine learning, a crucial question for many artists is "What data was used to train this model?" Such inquiries are part of the artistic tradition of challenging the status quo and are in stark contrast to how the creators of Generative AI models have presented their tools for use to the general public.

2.1 Generative AI Models

Generative AI models can generate outputs across various media types based on user inputs, such as text prompts or multimedia [20]. Key players in textual Generative AI include large language models (LLMs) like OpenAI's ChatGPT and GPT-4, while visual models like StableDiffusion and Midjourney modify images using iterative noise adjustments guided by diffusion processes.

The field of Generative AI has sparked significant excitement due to its broad range of applications, including both anticipated ones valued in the tens of billions of dollars and substantial academic and industrial research efforts [1, 9, 26, 36]. This expansive field encompasses thousands of models and tools that are driving research across various academic disciplines. However, alongside this enthusiasm, there is a pressing need for a more critical examination of the ethical implications associated with these tools and methods [4]. The deployment of these tools beyond academia has resulted in adverse consequences such as personal and financial losses, widespread information manipulation, and disruptions to sociotechnical infrastructure [17, 40].

For the purposes of our paper, we define Generative AI as being a subset of tools or processes that combine massive probability distributions with sense-making algorithms in order to create output that, taken as a whole, was not included in the training data [26]. The probability distribution should be based on the training data. The sense-making algorithm could be based on several strategies, such as a physical process like diffusion or an architectural approach like transformers/neural nets, although in the end, it should produce something akin to a latent/embedding space; a place to hold meaning [20, 21, 43]. Research is ongoing into the various distributions and processes that can be implemented in Generative AI models to achieve specific behaviors and results [42]. However, irrespective of details, all of these models use advanced architectures in conjunction with large amounts of data gathered through brute-force methods across vast swathes of the publicly accessible internet [42, 43].

In this paper, we are interested in how artists perceive Generative AI, what its impact on art-related careers might be, and what moral, ethical, artistic, and financial implications are coming hand-in-hand with the broader flourishing of Generative AI [20, 36, 43]. Therefore, we touch on three relevant topics – first, related academic work; second, the

economic context for this discussion; and third, what sort of stages are within the pipeline of Generative AI models and how those stages can each cause harm (a specific and noteworthy type of impact) – within this Background section.

Although in our paper we focus more on the pressing potential for harm, it is worth noting that there is also growing excitement around Generative AI's capabilities and how it could be incorporated into artistic processes [27]. For example, artist Cosmo Wenman worked with blind researchers Brandon Biggs, Lindsay Yazzolino, and Joshua Miele to create images using the Midjourney tool. Their team noted that programs like Midjourney can find "weird and thematic intersections" in art that go unnoticed by human eyes. They also discussed the role of chaos in creating "visual intrigue" and how technology can be used to "enhance agency." Wenman called the new technology "essentially moveable type for visual rhetoric" [33].

2.2 Related work

A paper by Jiang et al. [26] analyzes Generative AI art models and their potential impact on the world through the lens of diverse academic sources (both philosophical and scientific). They describe many opportunities for harm as a result of such products: violation of the consent and privacy of artists [23], a lack of dataset transparency (shielding violations and biases) [23], a failure to uphold the contextual integrity of content [31], harm to the livelihood of the artist, biases in the training data, automating processes in a way that is detrimental to the creation of art, reduced accessibility, erasure of human works by obscurity, and increasing reluctance by artists to share their works openly.

The harms Jiang et al. [26] foresee for artists fall into two categories, financial and emotional, which manifest as the replacement of a human artist on a project, the impersonation of an artist without consent [20], or plagiarism. Impersonation, in this context, could be weaponized for nefarious purposes [23]. Moreover, these two kinds of harm, enacted against individuals at scale, create societal-level harm. Specific societal harms Jiang et al. discuss in their work include data laundering – through academic or open-source projects where public funds are funneled into research with private profits – the proliferation of stereotypes and "hegemonic views," and erasure by obscurity (i.e., that AI-generated outputs can be created much more quickly than human ones). They also point out that US copyright and intellectual property jurisprudence needs to be better equipped to deal with these new tools and that open sourcing, often called on as a solution to software-related problems, is incomplete in this case [26].

As possible solutions, Jiang et al. bring up regulations regarding opt-in consent (for training data), independent funding (much current research is supported by industry), and education about how power interacts with technology. In particular, they note there are many incentives to label work as "apolitical" and that the spin capitalism is putting on Generative AI is the "democratization of art" (and other fields) [26].

Going beyond Jiang et al.'s list of solutions, Shan et al. [34] propose tools allowing artists to "poison" models that scrape their work without permission. The tool they created (Nightshade) can "destabilize general features" in the targeted generative model and "bleed-through" to semantically similar prompts without injecting large amounts of tailored data [34].

2.3 Economic context: livelihood of the artist

AI's integration into the global economy is rapidly expanding, as evidenced by the increasing number of AI-related job postings across various economic sectors [35, 36]. Employers worldwide are seeking AI-skilled workers, with many companies opting to adopt AI tools each year. The primary benefit reported by these companies is a reduction in costs, often achieved through layoffs and the substitution of human roles with AI-driven solutions [3, 19, 36].

Some of these impacts are already coming to bear on the economic reality of artists [14, 22]. Entry-level positions in film, TV, and gaming seem particularly at risk, and the conceptual period of a project seems to be a popular phase in which to replace artists with AI. Traditional niches like illustrating book covers can now be filled by the output of Generative AI, and major employers can reduce the number of employees needed (for example, Netflix Japan's layoff of animators) [26].

The economic impact on artists is not solely determined by the output of AI models. Harm, both financial and emotional[11], can arise from the use of content without explicit consent. This includes situations where individuals may not have anticipated their work being repurposed by machine learning models or the entities controlling and utilizing these technologies [31]. For instance, consider an artist with a physical gallery presence whose work is photographed by a visitor and subsequently used in ways they did not foresee, especially in the intricate landscape of social media [23].

Moreover, the issue of copyright protection becomes paramount when AI models are trained using human artworks without proper consent, attribution, or adequate compensation for the original creators. This concern is shared among artists, creative industries, and government agencies alike [29, 38].

2.4 Problems in the pipeline of Generative AI tools

As discussed earlier, when assessing the impact of an AI model, it extends beyond the usage of the model's output or its deployment (such as replacing human workers). Every stage involved in developing a Generative AI model can influence the eventual harm caused by the model, thereby affecting its overall impact. Although many stages in this pipeline are typically inaccessible, except for the input and output phases, they still play a significant role. In this section, we outline the pipeline of creating a Generative AI model and focus on one prevalent issue, bias [43], to illustrate how various stages within the pipeline can contribute to the model's impact.

When developing an AI model, several steps are involved. Firstly, training materials need to be collected, often comprising a subset of real-world artifacts. These materials then undergo an assessment to address issues like poor quality, irrelevance, or over-representation of certain artifacts [28, 43]. Next, the model's architecture is assembled, followed by the training process. For complex Generative AI models with unpredictable behavior, there is an additional step called alignment. This step aims to constrain the model's range of potential behaviors to align with the creators' desired outcomes [43].

Early in the pipeline, the selection of training material significantly shapes the eventual behavior of the model. For instance, many important datasets used in machine learning benchmarks predominantly feature lighter-skinned subjects [10], which indirectly introduces bias into the model. This type of global bias cannot be detected by locally examining each piece of training data for harmful content. Furthermore, datasets often contain objectionable and biased content, including racist hate speech and sexually inappropriate images [28], even after undergoing cleaning procedures.

In the middle of the pipeline, within the internal workings of the trained model, even fundamental and abstract elements like the meanings of common English words have been discovered to encode gender biases [6]. As we progress toward the end of the pipeline, the output generated by the model can exhibit biases as well. For example, the Stable Diffusion model disproportionately generates images of white male executives, doctors, lawyers, judges, and law enforcement, and also disproportionately generates images of black and brown criminals and service workers [18]. Additionally, users have reported that Generative AI tools often generate images where they appear younger, more sexualized, or with lighter skin tones, even when these attributes were not requested or suggested in the input prompt [18]. These examples are not unique; similar biases are found across current AI models and products – including those of Generative AI – at every level, from the training data they learned from to their internal representations to their outputs [13, 18, 28, 43].

As a final problem in the pipeline, it is worth noting that these AI tools cannot be created ex nihilo: they are integrated into complex human systems that bring their own forces to bear on the model's potential impact. There are discrepancies in the demographics of who is wielding the power of these new technologies: who is making them [36], profiting off them, using them. This can have many knock-on effects, sometimes through mechanisms difficult to foresee [16], with respect to the design, use, and role of these tools in society [26, 36]. In particular, the companies behind these products often employ a great deal of secrecy as to their training data, architecture, or implementation (or all three) [23]. As a result, users must interact with the product as a black box [26, 29]; concerned users can only conjecture as to what kind of training data could produce the observed results based on what is known of the basic architecture of the model, which in turn allows argument over the obscure details. The lack of transparency benefits the companies offering these products (with respect to establishing the impact, specifically the harms, of the model) in giving them a way to sidestep moral and ethical concerns [29].

3 METHODS

3.1 Survey Methodology

Our anonymous original survey of artists is an observational study (N=516) of artists over the age of 18 years that was collected using a convenience sample in phase 1 and supplemented with a Qualtrics survey panel in phase 2 (demographic breakdown can be seen in Table 1. Qualtrics is a reputable academic survey panel platform that has been shown to yield reliable results in comparison to other survey platforms [5]. For comparison of the distributions of the US art workforce) based on the demographics is presented in Table 4. Incomplete surveys were dropped from the analysis, leaving a final N of 459. Participants provided consent by agreeing to the survey information sheet. They were then prompted to respond to inquiries regarding their artistic identity and financial interactions within the art domain. Participants were presented with a brief introduction to AI-generated art, including an illustrative example, and were asked to indicate their familiarity with AI art tools and models. Subsequently, participants were queried on their perceptions regarding ownership of art produced by AI systems using a 5-point Likert scale. Further questions focused on artists' preferred compensation criteria for their work being used in AI-generated art models. Participants were also asked to evaluate the impact of AI art models on their field, their perception of these models as potential threats, and whether they believed creators of such models should disclose their data sources using a 5-point Likert scale. Finally, demographic information about the participants' backgrounds was collected. An appendix that enumerates all survey questions is available in Appendix I. This survey was approved as "exempt" by the University of Vermont Institutional Review Board (IRB).

Phase 1 Sampling: Survey participants for phase 1 (n = 252) of our observational study were recruited broadly on social media, using flyers locally at the University of Vermont, emailing artist groups, and direct contacts who are professional artists. Survey participants who are over the age of 18 and identify as an artist or work in an arts-related field were eligible. Phase 1 of the surveys was collected through a convenience sample from March 25, 2023, through September 8, 2023. Survey responses were collected on Qualtrics, an online survey platform.

Phase 2 Sampling: Phase 2 (n = 264) was collected via a targeted survey panel conducted by Qualtrics from September 12-23, 2023 on the Qualtrics online survey platform.

3.2 Data

Our original survey of artists is a convenience survey (N=459).We transformed all survey response variables of interest into numerical form to analyze our survey results (survey questions 8,9,10,13,14,15 as seen in Appendix I). All Likert survey questions were converted from 'Strongly Agree,' 'Agree,' 'Neutral,' 'Disagree,' and 'Strongly Disagree' to an ordinal scale of 1,2,3,4,5. For our ordinal logistic regression analysis, we combine 'Strongly Agree' and 'Agree' to be equal to 3, 'Neutral' to be equal to 2, and 'Disagree' and 'Strongly Disagree' to be equal to 1. In the original logistic regression, we reduced the dimensionality of the Likert scale to investigate the positive, neutral, and negative sentiment of the response questions in relation to our secondary variables.

All nominal and categorical variables (survey questions 1,2,3,4,5,11,12,16,17,18,19, as seen in Appendix I) were transformed into binary variables. Survey questions that included an "other" option or write-in answers were also categorized (e.g., in question 2, we added an additional art practice, which included digital art from the write-in answers).

Demographic questions (survey questions 16, 17, 18, 19 as seen in Appendix I) included asking survey participants their gender identity to identify whether they were white or a person of color, choosing their age range and country of residence. All demographic questions were transformed into binary variables.

3.3 Analytical Methods

Odds ratio In general, the odds of an event are the probability of success over the probability of failure. This can be written as the following equation:

$$\frac{p}{1-p} \tag{1}$$

where p is the probability of success. Unlike probability, odds can be from 1 to positive infinity [7]. The odds ratio (OR, or θ) is simply the odds of one event divided by the odds of another. The OR can be from 0 to positive infinity, with an OR equal to 1 indicating equal odds of success between events. The natural logarithm of the OR is often used, as the transformation renders the distribution symmetric about 0 [2].

Ordinal Logistic Regression Ordinal logistic regression (OLR) is a generalization of regression (either multiple linear or binomial logistic) used for an ordered categorical response variable and any number of categorical or numeric secondary variables. OLR finds the logit (also known as log-odds) of the dependent variable (Y) being less than or equal to a certain level (denoted j) [8]. which can be written as:

$$logit(P(Y \le j)) = log \frac{P(Y \le j)}{P(Y > j)}$$
(2)

It is important to note that OLR assumes proportional odds, meaning the effect of the secondary variable(s) is the same between all levels of the dependent variable.

4 RESULTS

459 participants were anonymously surveyed, yielding a sample reflective of the demographics (gender, ethnicity, age) of the broader American adult art workforce (see Table 1). We conducted this observational study on the opinions of artists to explore the dynamic interplay between their perspectives on the potential benefits and risks of Generative AI art. This investigation delves into artists' viewpoints regarding the utility and risks associated with Generative AI art models, ethical considerations in disclosing artistic works used in AI art training models, the ownership and rights pertaining to AI art derivatives, and equitable compensation. Our results indicate a strong sentiment among artists in favor of disclosing what art is being used in AI training (RQ3), advocating against generative AI companies

Туре	Count (%)
Male	273 (59.48%)
Female	163 (35.51%)
Non-binary	23 (5.01%)
White	361 (78.65%)
Person of Color	98 (21.35%)
Age 30-49	233 (50.76%)
Age 18-29	104 (22.66%)
Age 50-64	79 (17.21%)
Age 65 or older	43 (9.37%)

Table 1. Descriptive statistics for our survey participants, N=459. A detailed table of descriptive statistics can be seen in the Appendix in Table 5

Question	Strongly Disagree	Disagree	Neutral	Agree	Strongly Agree
AI threat to art workers	6.32%	14.16%	17.65%	33.77%	28.10%
AI positive development for art	13.07%	15.03%	27.02%	22.88%	22.00%
Required disclosure	2.83%	5.23%	11.98%	32.03%	48.15%
Output owned by model creators	32.46%	24.62%	18.74%	15.25%	11.55%
Output owned by AI user	19.61%	22.22%	21.57%	20.92%	18.30%
Output owned by the artist	9.37%	26.58%	25.05%	22.00%	19.39%

Table 2. Participant answers to our primary research questions by percent (answered on a 5-point Likert scale), N=459.

Туре	Counts (%)
I don't need to profit, but I don't want for-profit-companies to profit from my art	106 (22.8%)
I would donate the use of my artwork to train AI art models (no compensation)	82 (17.63%)
A flat fee	55 (11.83%)
A portion of any profit made from the model creators	51 (10.97%)
Not comfortable with any listed options	42 (9.03%)
A portion of any profit from people who profit from derivative works made using the model	32 (6.88%)
A portion of any profit made	32 (6.88%)
I don't need to profit, but I don't want anyone else to profit from my art	27 (5.81%)
I don't need to profit	22 (4.73%)
Other	10 (2.15%)
Tax	6 (1.29%)

Table 3. Counts percent per compensation type.

retaining ownership of AI-generated outputs (RQ4), and expressing concerns regarding AI's impact on the art industry's workforce (RQ1-2) and who profits from their art.

In the analysis of survey data pertaining to our primary research inquiries (see Table 2), 80.17% of the survey participants agree that model creators should be required to disclose in detail what art and images they use to train their AI models. We also find that 61.87% of survey participants agree that AI models are a threat to art workers. In contrast, 44.88% of survey participants agree that AI art models are a positive development in the field of art, notably with 27.02% of artists selecting neutral on the Likert scale for this question. Interestingly, we see an overlap between artists who agree that AI art is a positive development and those who also agree that it is a threat to art workers; 22.03% of survey participants agreed that both AI was a positive development and a threat, which presents an interesting tension which highlights that the sentiments of artists are nuanced and some hold complex opinions towards generative AI.

We examine a survey question prompting participants to consider a scenario where an AI art model was employed by another individual to create artwork distinctly resembling the participant's style and reflect on the rightful ownership of the resulting work and any derivative creations. Only 26.80% of the participants agreed that the work and its derivatives be considered the property of the AI model creators, while 39.22% of participants agreed that the work and its derivatives be considered the property of the person who used the AI model to generate the artwork. Finally, 41.39% of the participants agreed that the work and its derivatives be considered that the work and its derivatives be considered the the work and its derivatives be considered the property of the person who used the AI model to generate the artwork. Finally, 41.39% of the participants agreed that the work and its derivatives be considered the property of the result presents an interesting tension as well between artists who think the ownership should belong to the original inspiration of the AI art while others may also want to retain the ownership of the resulting work. We see in our results that artists who have used AI art models are more likely to agree that the resulting work should be considered the property of the person who used the model to create the work.

In the following sections, we will present results that identify the variables most strongly associated with survey participants who expressed agreement with the primary research questions.

We also look at what types of compensation artists consider fair in exchange for the use of their artwork to train an AI art model. The results for this question can be seen in Table 3. We find that 50.97% of survey respondents stated that they did not need compensation, but what matters to them is who is profiting from the use of their artwork. The fair compensation option selected most by our survey participants was "I don't need to profit, but I don't want for-profit-companies to profit from my art" (22.80% selected this option), which indicates that artists are not wholesale against art being used in AI art models training data, but they oppose for-profit-companies reaping the financial benefits. Our results show that 36.56% of respondents did state they would find some type of compensation fair, only 1.29% of participants felt that a tax on companies and individuals who profit from the AI art outputs would be a fair option, and 11.18% of participants felt that they would not feel comfortable with any of the compensation options listed.

Descriptive statistics about our survey responses to demographic questions can be seen in Table 1. A full table of descriptive statistics that outlines participants who have used AI art models, their familiarity with Generative AI, professional and artistic status, whether or not they have purchased art, and art practices can be seen in Table 5.

RQ1: Do artists see Generative AI models as a threat to art workers?

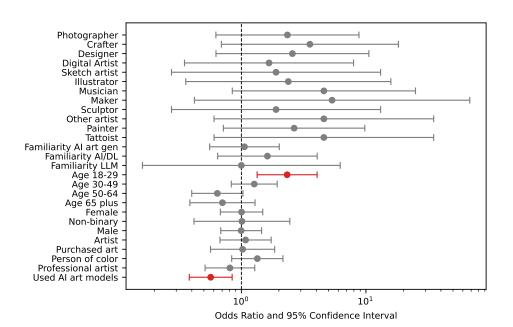
This research question investigates artists' perceptions of Generative AI models as potential threats to art workers. Our findings reveal that 61.87% of survey participants hold the view that Generative AI models pose a threat to art workers. Thus, while a majority of artists perceive AI as a threat, it is not an overwhelming majority. This finding is related to survey question no. 15 (see Appendix I for survey questions).

An ordinal logistic regression (OLR) analysis was performed to examine the relationship between the Likert scale responses to RQ1 (dependent variable) and the secondary variables (all odds ratios can be seen in Appendix III), focusing on the odds ratios derived from the OLR model (as seen in Figure 2).

The results demonstrate a significant relationship (p-value < 0.05, all detailed odds ratios can be seen in Appendix III) between agreeing (represents a combination of both the responses 'Agree' and 'Strongly Agree' in the Likert scale) that Generative AI models are a threat to art workers and a subset of our secondary variables. Here, we see that artists ages 18-29 are more likely to agree that there is a threat and that artists who have used Generative AI art models to create art are less likely to think that it is a threat to the art workforce.

RQ2: Do artists see Generative AI art models as a positive development in the field of art?

This research question investigates artists' perceptions of AI models as positive development to the field of art. We ran the same analysis for our second research question and found that 44.88% of the survey participants agree that Generative AI art models are a positive development in the field of art. Notably, 27.02% of artists selected 'neutral'



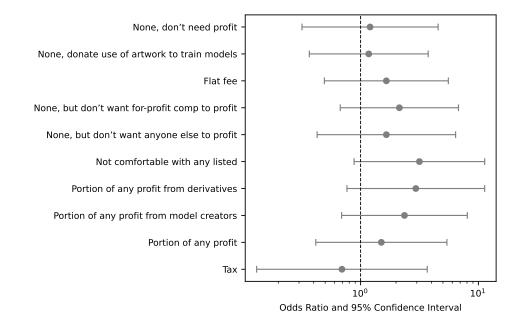


Fig. 2. The ordinal logistic regression results show the association between the answering 'Agree' or 'Strongly Agree' to RQ1 (Generative AI art models as a threat to art workers) and other survey variables. Results are represented by odds ratios on a log scale on the x-axis, with bars conveying a 95% confidence interval and red indicating a p-value < 0.05 and a confidence interval that does not cross the threshold of the dotted line in the figure.

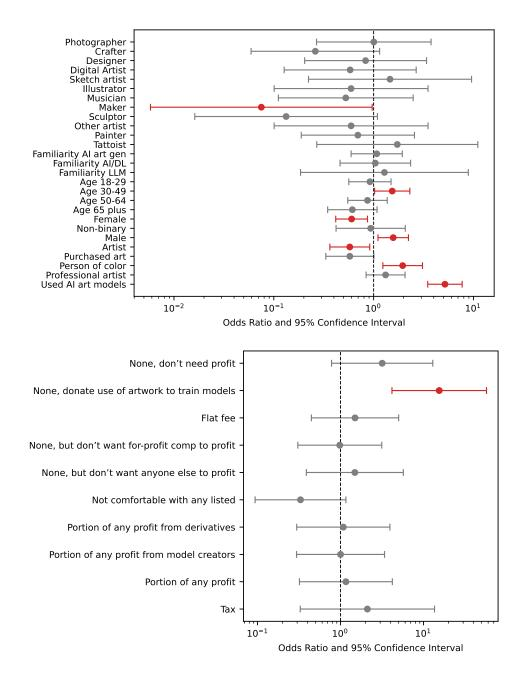


Fig. 3. The ordinal logistic regression results show the association between the answering 'Agree' or 'Strongly Agree' to RQ2 (Generative AI art models as a positive development) and survey secondary variables. Results are represented by odds ratios on a log scale on the x-axis, with bars conveying a 95% confidence interval and red indicating a p-value < 0.05 and a confidence interval that does not cross the threshold of the dotted line in the figure.

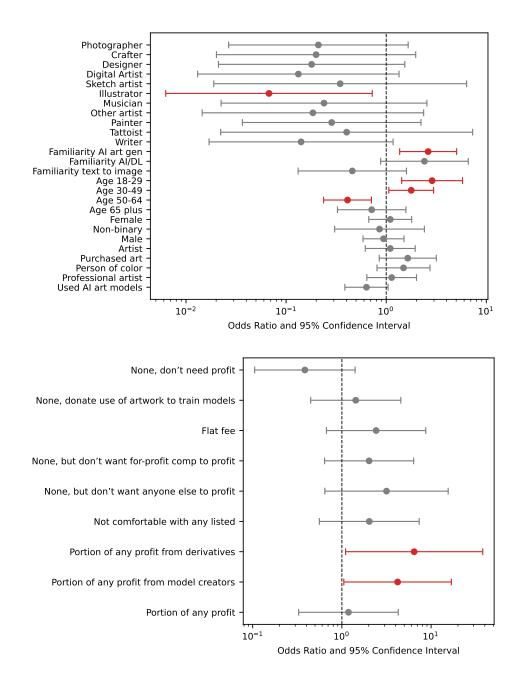


Fig. 4. The ordinal logistic regression results show the association between answering 'Agree' or 'Strongly Agree' to RQ3 (Should model creators be required to disclose in detail what art & images they use to train their AI models) and survey secondary variables. Results are represented by odds ratios on a log scale on the x-axis, with bars conveying a 95% confidence interval and red indicating a p-value < 0.05 and a confidence interval that does not cross the threshold of the dotted line in the figure.

on the Likert scale for this question. This analysis pertains to survey question number 14 (see Appendix I for survey questions).

We conducted an ordinal logistic regression (OLR) analysis to investigate the association between Likert scale responses to RQ2 (dependent variable) and the secondary variables with a focus on the odds ratios obtained from the OLR model (as seen in Figure 3). Our analysis indicates a strong relationship (p-value < 0.05, all OLR detailed results can be seen in Appendix III) between agreeing that Generative AI art models are a positive development in the field of art and a subset of our secondary variables. Here, we see that 30-49 years olds, males, persons of color, participants who have used AI art models, and participants who said they would donate their artwork to train models were more likely to agree that generative AI models are a positive development for the field of art. Whereas makers (note that makers were a small n (n=5) with a fairly large range in the confidence interval bars represented in Figure 3), females, and those who identify as artists were less likely to agree that AI models are a positive development for the field of art.

RQ3: What types of disclosure for the use of artwork to train an AI art model do artists consider fair?

This research question investigates artists' perceptions of what types of disclosure are fair when using their artwork to train an AI art model. Our results show a consensus among a large majority of artists that transparency and disclosure regarding the specific images used in training an AI model are essential prerequisites for them to deem the model fair and acceptable. We see from our survey results that 80.17% of the survey participants agree that creators of AI models should disclose the art and images used to train their models in detail. The analysis for RQ3 is related to survey question 13 (all survey questions can be seen in Appendix I), which we used to run an ordinal logistic regression (OLR) to explore the relationship between the Likert scale answers to RQ3 and our secondary variables. The results of the OLR, displayed in Figure 4 as the odds ratio, show a strong relationship (p-value < 0.05, all odds ratios can be seen in Appendix III) between agreeing with the disclosure requirement and a subset of our secondary variables.

Here, we see that participants with a general familiarity with AI art or were between the ages of 18-49 were more likely to agree that AI model creators should be required to disclose their training data in detail. Participants who expressed willingness to accept compensation in the form of a share of the derivatives or profits generated from AI artwork inspired by their work, along with a portion of the model creators' profits, also agreed that disclosure should be required. Participants who identified as illustrators (note that illustrators were a small n (n=9) with a fairly large range in the confidence interval bars represented in Figure 4) or were between the ages of 50-64 years old were less likely to agree that disclosure should be required.

RQ4: From an artist's perspective, who should own the derivative artwork created by AI art models?

Finally, we look at the question that asks participants to think about a scenario where an AI art model was used by someone else to produce artwork recognizably in their (the survey participant's) style and think about who should own the work and its derivatives. The analysis for RQ4 is related to survey questions No. 8, 9, and 10 (all survey questions can be seen in Appendix I).

RQ4A: If an AI art model was used by someone else to produce artwork recognizably in your style (e.g., in the style of Van Gogh), Should that work and its derivatives be considered the property of the person who used the AI model to generate the artwork?

Here, we explore the scenario where the owner of the Generative AI artwork should be the person who used the AI model to generate the artwork. We see that 39.22% of participants agreed that the work and its derivatives should be considered the property of the person who used the AI model to generate the artwork. We conducted an ordinal logistic regression (OLR) to investigate the relationship between our dependent variable (Likert scale responses to RQ4A) and a subset of our secondary variables, represented by the odds ratio depicted in Figure 5.

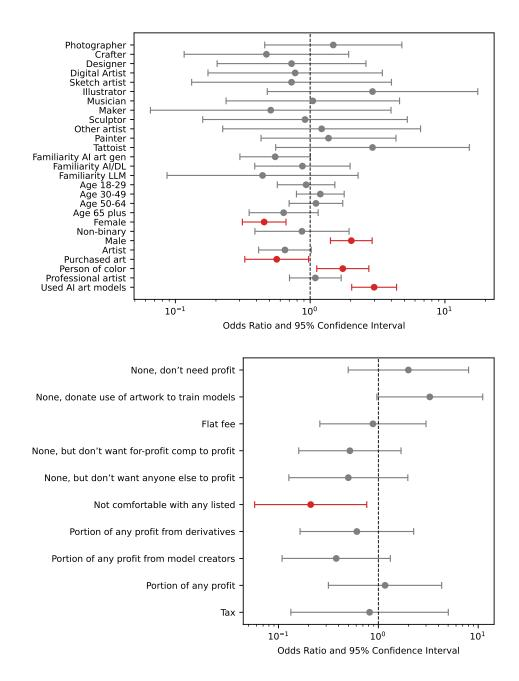


Fig. 5. The ordinal logistic regression results show the association between the answering 'Agree' or 'Strongly Agree' to RQ4A (If an AI art model was used by someone else to produce artwork recognizably in your style (e.g., in the style of Van Gogh) Should that work and its derivatives be considered the property of the person who used the AI model to generate the artwork?) and survey secondary variables. Results are represented by odds ratios on a log scale on the x-axis, with bars conveying a 95% confidence interval and red indicating a p-value < 0.05 and a confidence interval that does not cross the threshold of the dotted line in the figure.

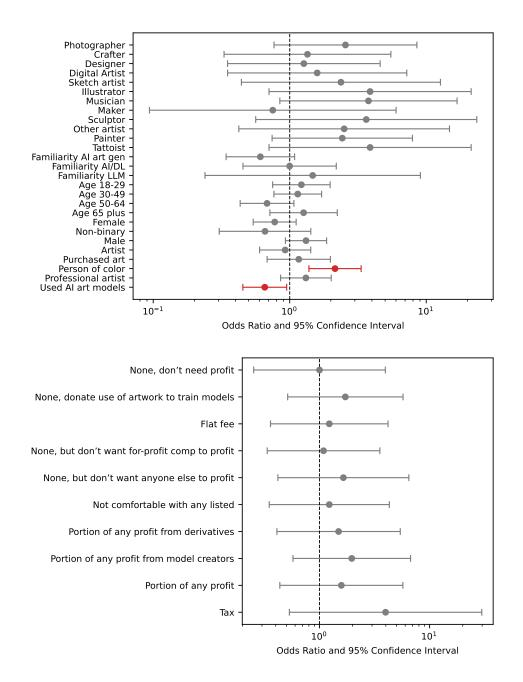


Fig. 6. The ordinal logistic regression results show the association between the answering 'Agree' or 'Strongly Agree' to RQ4B (If an AI art model was used by someone else to produce artwork recognizably in your style (e.g., in the style of Van Gogh and you are Van Gogh) Should that work and its derivatives be considered yours? and survey secondary variables. Results are represented by odds ratios on a log scale on the x-axis, with bars conveying a 95% confidence interval and red indicating a p-value < 0.05 and a confidence interval that does not cross the threshold of the dotted line in the figure.

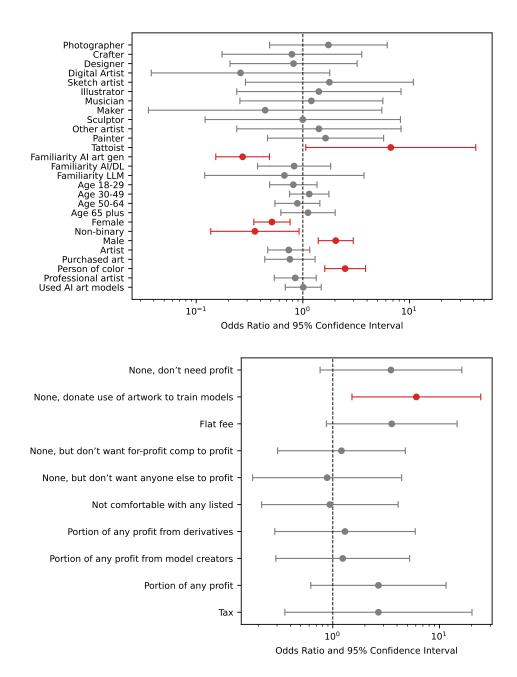


Fig. 7. The ordinal logistic regression results show the association between the answering 'Agree' or 'Strongly Agree' to RQ4C (If an AI art model was used by someone else to produce artwork recognizably in your style (e.g., in the style of Van Gogh) Should that work and its derivatives be considered the property of the AI model creators?) and survey secondary variables. Results are represented by odds ratios on a log scale on the x-axis, with bars conveying a 95% confidence interval and red indicating a p-value < 0.05 and a confidence interval that does not cross the threshold of the dotted line in the figure.

We see evidence of a strong association (p-value < 0.05) between agreeing and our secondary variables. Namely, males, persons of color, and participants who have used Generative AI to make art were more likely to agree that the owner of the artwork in this scenario should be the person who used the AI model to generate the artwork. Whereas females, participants who had purchased a piece of artwork, and participants who said that they were not comfortable with any type of compensation for the use of their artwork to train a generative AI model were less likely to agree that the owner of the artwork in this scenario should be the person who used the AI model to generate the artwork.

RQ4B: If an AI art model was used by someone else to produce artwork recognizably in your style (e.g., in the style of Van Gogh and you are Van Gogh), Should that work and its derivatives be considered yours?

Here, we explore the scenario where the owner of the Generative AI artwork should be the artist whose style is being recognizable and mimicked by the Generative AI art model. Our survey shows that 41.39% of the participants agreed that the work and its derivatives should be considered their property (the artist whose style is being recognizable and mimicked by the Generative AI art model).

To investigate the relationship between the Likert scale responses to RQ4B and the secondary variables, we conducted an ordinal logistic regression (OLR), presented in Figure 6 displaying the odds ratios derived from the analysis. Our results show that there is a strong relationship (p-value < 0.05, all detailed odds ratios can be seen in Appendix III) between agreeing that the artist whose style is recognizable in the output should be the owner of the art and a subset of our secondary variables. We see that participants who are persons of color are more likely to agree that the owner of the Generative AI artwork should be the artist whose style is recognizable and mimicked by the Generative AI art model. Whereas participants who have used Generative AI to make art were less likely to agree that the owner of the Generative AI artwork should be the artist whose style is recognizable and mimicked by the Generative AI art model.

RQ4C: If an AI art model was used by someone else to produce artwork recognizably in your style (e.g., in the style of Van Gogh), Should that work and its derivatives be considered the property of the AI model creators?

Finally, we look at our final scenario where the owner of the Generative AI artwork should be the AI model creators. According to our survey results, only 26.80% of the participants believed that the work and its derivatives should be considered the property of the creators of AI models. To examine the relationship between the answers to RQ4C on the Likert scale and other secondary variables, we conducted an ordinal logistic regression (OLR), as illustrated in Figure 7.

Our analysis suggests a strong relationship (p-value < 0.05, all odds ratios can be seen in Appendix III) between agreement on AI companies owning the resulting artwork and a subset of our secondary variables. Participants who considered themselves tattooists (note that tattooists were a small n (n=9) with a fairly large range in the confidence interval bars represented in Figure 7), males, persons of color, or those who said they would donate their artwork to train generative AI models were more likely to agree that the owner of the Generative AI artwork should be the AI model creators. Whereas participants with a general familiarity with Generative AI Art, females, and non-binary participants were less likely to agree that the owner of the Generative AI artwork should be the AI model creators.

5 DISCUSSION

The impact of Generative AI on artists is a complex global issue with impacts in many arenas, and it must be investigated through further multidisciplinary collaboration. We hope this work contributes to the existing literature on the ethics of AI-generated art and helps to provide a voice for artists on this topic.

In this study, we surveyed how artists feel about Generative Artificial Intelligence (AI) in art. Most participants believe that AI model creators should be required to disclose the art and images used to train them – an aspect of

Generative AI tools that is far from transparent. However, only a minority of participants see AI art models as a positive development in art, while the majority see them as a threat to art workers.

When asked who should own the work and its derivatives when an AI art model is used to produce artwork in a particular artist's style, the minority of participants believed that the AI model creators should own the work. In contrast, the majority of survey respondents were split between thinking it should belong to the person who used the AI model or the artist whose style is represented in the output.

Regarding compensation for using their artwork to train AI art models, over half of the participants did not require any compensation but were concerned about who was profiting from their artwork. One concern is that artists will be reluctant to share their work with each other and with the public going forward, and there may be resistance to perceived exploitation of that practice, especially in the service of profit. We think this interpretation is consistent with the result that some participants stated that they do not require profit but do not want for-profit companies to profit from their art. Others considered some compensation fair, while a minority felt taxing companies and individuals who profit from AI art outputs would be a fair option. Finally, some participants stated they would feel uncomfortable with the compensation options listed. Understanding how the field of Generative AI falls short in respecting the values of the people who make the cultural artifacts it relies upon – and how that could be changed – is an important ethical question that we hope to expand on in future work.

In our future work, we plan to increase the sample size and expand it to a more representative sample. This will increase the statistical power of our study and also allow us to look at how opinions change over time. Moreover, we would like to put the current flourishing of Generative AI within the context of art history and taxonomy. We believe that a longer timeline would help consolidate, unify, and clarify the relationship between technology and art. While it is essential to understand what artists think about Generative AI, we need to collaborate with experts from various fields, including art, history, philosophy, psychology, cognitive science, and others, to understand the implications of Generative AI on our understanding of art and its role in our lives.

6 ACKNOWLEDGEMENTS

We are thankful to the anonymous reviewers for their insightful comments. Institutional Review Board Approval: The survey in this project is CHRBSS (Behavioral) STUDY00002379, approved by the University of Vermont I.R.B. on 3/14/2023. The authors would like to thank Maria Sckolnick, John Meluso, Kendall Fortney, Randall Harp, Laurent Hébert-Dufresne, Jean-Gabiel Young, and Winn Gillen, for their comments on early versions of this work. The Alfred P. Sloan Foundation, The National Science Foundation award #2242829, and MassMutual under the MassMutual Center of Excellence in Complex Systems and Data Science support this work. Any opinions, findings, conclusions, or recommendations expressed in this material are those of the author(s) and do not necessarily reflect the views of the aforementioned financial supporters.

REFERENCES

- Marah I Abdin, Suriya Gunasekar, Varun Chandrasekaran, Jerry Li, Mert Yuksekgonul, Rahee Ghosh Peshawaria, Ranjita Naik, and Besmira Nushi.
 2023. KITAB: Evaluating LLMs on Constraint Satisfaction for Information Retrieval. arXiv:2310.15511 [cs.LG] Accepted for a poster presentation at The Twelfth International Conference on Learning Representations (ICLR 2024).
- [2] Alan Agresti. 2012. Categorical data analysis. Vol. 792. John Wiley & Sons, New Jersey, USA.
- [3] Liudmila Alekseeva, José Azar, Mireia Gine, Sampsa Samila, and Bledi Taska. 2021. The demand for AI skills in the labor market. Labour economics 71 (2021), 102002.
- [4] Julia Barnett. 2023. The Ethical Implications of Generative Audio Models: A Systematic Literature Review. In AAAI/ACM Conference on AI, Ethics, and Society (<conf-loc>, <city>Montréal</city>, <state>QC</state>, <country>Canada</country>, </conf-loc>) (AIES '23). Association for Computing

Machinery, New York, NY, USA, 146-161. https://doi.org/10.1145/3600211.3604686

- [5] Taylor C. Boas, Dino P. Christenson, and David M. Glick. 2018. Recruiting large online samples in the United States and India: Facebook, Mechanical Turk, and Qualtrics. Political Sci. Res. Methods 8, 2 (Aug. 2018), 232–250. https://doi.org/10.1017/psrm.2018.28
- [6] Tolga Bolukbasi, Kai-Wei Chang, James Y Zou, Venkatesh Saligrama, and Adam T Kalai. 2016. Man is to computer programmer as woman is to homemaker? debiasing word embeddings. Advances in Neural Information Processing Systems 29 (2016), 4349–4357. https://proceedings.neurips.cc/ paper_files/paper/2016/file/a486cd07e4ac3d270571622f4f316ec5-Paper.pdf
- [7] J Bruin. 2011. How do I interpret odds ratios in logistic regression? https://stats.oarc.ucla.edu/other/mult-pkg/faq/general/faq-how-do-i-interpretodds-ratios-in-logistic-regression/.
- [8] J Bruin. 2011. How Do I Interpret the Coefficients in an Ordinal Logistics Regression in R? https://stats.oarc.ucla.edu/r/dae/ordinal-logistic-regression.
- [9] Sébastien Bubeck, Varun Chandrasekaran, Ronen Eldan, Johannes Gehrke, Eric Horvitz, Ece Kamar, Peter Lee, Yin Tat Lee, Yuanzhi Li, Scott Lundberg, Harsha Nori, Hamid Palangi, Marco Tulio Ribeiro, and Yi Zhang. 2023. Sparks of Artificial General Intelligence: Early experiments with GPT-4. arXiv:2303.12712 [cs.CL]
- [10] Joy Buolamwini and Timnit Gebru. 2018. Gender Shades: Intersectional Accuracy Disparities in Commercial Gender Classification. Proceedings of Machine Learning Research 81 (2018), 1–15. http://proceedings.mlr.press/v81/buolamwini18a/buolamwini18a.pdf Presented at the Conference on Fairness, Accountability, and Transparency..
- [11] Nicholas Caporusso et al. 2023. Generative Artificial Intelligence and the Emergence of Creative Displacement Anxiety. Research Directs in Psychology and Behavior 3, 1 (2023).
- [12] Eva Cetinic and James She. 2022. Understanding and Creating Art with AI: Review and Outlook. ACM Trans. Multimedia Comput. Commun. Appl. 18, 2, Article 66 (feb 2022), 22 pages. https://doi.org/10.1145/3475799
- [13] Myra Cheng, Esin Durmus, and Dan Jurafsky. 2023. Marked Personas: Using Natural Language Prompts to Measure Stereotypes in Language Models. In Proceedings of the 61st Annual Meeting of the Association for Computational Linguistics. 1504–1532.
- [14] Pei-Sze Chow. 2020. Ghost in the (Hollywood) machine: Emergent applications of artificial intelligence in the film industry. NECSUS_European Journal of Media Studies 9, 1 (2020), 193–214.
- [15] Federico G Etro and David W Galenson. 2023. The economics of art history. Journal of Cultural Economics 47, 3 (2023), 355-358.
- [16] Omri Even-Tov, Kanyuan Huang, Brett Trueman, Jonathan E. Bogard, and Noah J. Goldstein. 2023. Sharing names and information: Incidental similarities between CEOs and analysts can lead to favoritism in information disclosure. PNAS 120 (2023). Issue 49. https://doi.org/10.1073/pnas. 231125012 e2311250120.
- [17] Emilio Ferrara. 2024. GenAI against humanity: Nefarious applications of generative artificial intelligence and large language models. Journal of Computational Social Science (2024), 1–21.
- [18] Sourojit Ghosh and Aylin Caliskan. 2023. "Person" == Light-skinned, Western Man, and Sexualization of Women of Color: Stereotypes in Stable Diffusion. In Conference on Empirical Methods in Natural Language Processing.
- [19] Pawel Gmyrek, Janine Berg, and David Bescond. 2023. Generative AI and jobs: A global analysis of potential effects on job quantity and quality. Technical Report 96. International Labour Organization.
- [20] Roberto Gozalo-Brizuela and Eduardo C. Garrido-Merchán. 2023. A survey of Generative AI Applications. arXiv:2306.02781 [cs.LG]
- [21] G. Grand, I.A. Blank, F. Pereira, and E. Fedorenko. 2022. Semantic projection recovers rich human knowledge of multiple object features from word embeddings. Nature Human Behaviour 6 (2022), 975–987. https://doi.org/10.1038/s41562-022-01316-8
- [22] Felicia D Henderson. 2010. It's your own fault: How post-strike Hollywood continues to punish writers for striking. *Popular Communication* 8, 3 (2010), 232–239.
- [23] Karen K. Ho. 2024. Database of 16,000 Artists Used to Train Midjourney AI, Including 6-Year-Old Child, Garners Criticism. https://www.artnews.com/art-news/news/midjourney-ai-artists-database-1234691955/. Accessed on January 5, 2024.
- [24] Renè Huyghe (Ed.). 1970. Larousse Encyclopedia of Prehistoric and Ancient Art. The Hamlyn Publishing Group Limited, Hamlyn House, Feltham, Middlesex, England. Originally published in 1957. Text prepared by Emily Evershed, Michael Heron, Corinne Lambert, Hugh Newbury and Wendela Schurmann from the French original.
- [25] M. Iskander, A. Lakhtakia, and C. Durney. 1983. A new procedure for improving the solution stability and extending the frequency range of the EBCM. *IEEE Transactions on Antennas and Propagation* 31, 2 (1983), 317–324. https://doi.org/10.1109/TAP.1983.1143050
- [26] Harry H. Jiang, Lauren Brown, Jessica Cheng, Mehtab Khan, Abhishek Gupta, Deja Workman, Alex Hanna, Johnathan Flowers, and Timnit Gebru. 2023. AI Art and Its Impact on Artists. In AAAI/ACM Conference on AI, Ethics, and Society (Montréal, QC, Canada) (AIES '23). Association for Computing Machinery, New York, NY, USA, 363–374. https://doi.org/10.1145/3600211.3604681
- [27] Jennifer Karson. 2023. Five Guardrails for Artists Working with Machines and AI. https://jennkarson.studio/2023/07/five-guide-rails-for-artistsworking-with-machines-and-a-i/. Retrieved on April 11, 2024.
- [28] Alexandra Luccioni and Joseph D. Viviano. 2021. What's in the Box? A Preliminary Analysis of Undesirable Content in the Common Crawl Corpus. ACL Anthology (2021). https://aclanthology.org/2021.acl-short.24.pdf
- [29] Gary Marcus and Reid Southen. 2024. Generative AI Has a Visual Plagiarism Problem: Experiments with Midjourney and DALL-E 3 show a copyright minefield. https://spectrum.ieee.org/amp/midjourney-copyright-2666872100. Accessed on January 10, 2024..
- [30] Marian Mazzone and Ahmed Elgammal. 2019. Art, creativity, and the potential of artificial intelligence. In Arts, Vol. 8. MDPI, 26.
- [31] Helen Nissenbaum. 2004. Privacy as contextual integrity. Wash. L. Rev. 79 (2004), 119.

- [32] Rolf Pfeifer and Josh Bongard. 2006. How the Body Shapes the Way We Think: A New View of Intelligence. A Bradford Book, MIT Press, London, England and Cambridge, Massachusetts.
- [33] Adam Schrader. 2023. An Artist Invited Blind People to Use an A.I. Image Generator. The Unsettling Results Could Help Make Art More Accessible. https://news.artnet.com/art-world/ai-art-experiments-blind-users-2368599/amp-page. Retrieved on November 28, 2023.
- [34] Shawn Shan, Wenxin Ding, Josephine Passananti, Haitao Zheng, and Ben Y Zhao. 2023. Prompt-specific poisoning attacks on text-to-image generative models. arXiv preprint arXiv:2310.13828 (2023).
- [35] Mariagrazia Squicciarini and Heike Nachtigall. 2021. Demand for AI skills in jobs: Evidence from online job postings.
- [36] Stanford Institute for Human-Centered Artificial Intelligence. 2023. Artificial Intelligence Index Report. Technical Report. Stanford University, Cordura Hall, 201 Panama Street, Stanford University, Stanford, CA 94305. https://aiindex.stanford.edu/report/ Retrieved on October 30, 2023.
- [37] US District Court for the District of Columbia. 2023. Thaler v. Perlmutter, Civil Action No. 22-1564., 15 pages. (United States District Court for the District of Columbia; August 18, 2023).
- [38] US Federal Trade Commission. 2023. Creative Economy and Generative AI Roundtable. https://www.ftc.gov/news-events/events/2023/10/creativeeconomy-generative-ai.
- [39] András Vargha and Harold D Delaney. 1998. The Kruskal-Wallis test and stochastic homogeneity. Journal of Educational and behavioral Statistics 23, 2 (1998), 170–192.
- [40] Johanna Walker, Gefion Thuermer, Julian Vicens, and Elena Simperl. 2023. AI Art and Misinformation: Approaches and Strategies for Media Literacy and Fact Checking. In AAAI/ACM Conference on AI, Ethics, and Society (<conf-loc>, <city>Montréal</city>, <state>QC</state>, <country>Canada</country>, </conf-loc>) (AIES '23). Association for Computing Machinery, New York, NY, USA, 26–37. https://doi.org/10.1145/3600211. 3604715
- [41] Laerd Statistics website. 2018. Kruskal-Wallis H test using SPSS statistics. https://statistics.laerd.com/spss-tutorials/kruskal-wallis-h-test-using-spssstatistics.php. Accessed on April 20, 2024.
- [42] Yilun Xu, Ziming Liu, Yonglong Tian, Shangyuan Tong, Max Tegmark, and Tommi Jaakkola. 2023. Pfgm++: Unlocking the potential of physicsinspired generative models. In International Conference on Machine Learning. PMLR, 38566–38591.
- [43] Wayne Xin Zhao, Kun Zhou, Junyi Li, Tianyi Tang, Xiaolei Wang, Yupeng Hou, Yingqian Min, Beichen Zhang, Junjie Zhang, Zican Dong, Yifan Du, Chen Yang, Yushuo Chen, Zhipeng Chen, Jinhao Jiang, Ruiyang Ren, Yifan Li, Xinyu Tang, Zikang Liu, Peiyu Liu, Jian-Yun Nie, and Ji-Rong Wen. 2023. A Survey of Large Language Models. arXiv:2303.18223 [cs.CL]

A APPENDIX I: SURVEY QUESTIONS

- (1) Would you consider yourself to be an artist? (options: Yes; Somewhat; No; I'm not sure)
- (2) What kind(s) of art do you practice? (select all that apply) (options: Photography; Paint; Drawing; Tattoo; Graphic Design; Illustration; Textile; Cinematography; Sculpture; Craft; Maker; Designer; Architecture; Jewelry; Writing; Music; Performance; Prefer not to respond; Not an artist but I work in an art-related field; Not an artist, but I am an art enthusiast; Not an artist; Other, please specify)
- (3) Have you ever purchased a piece of art? (options: Yes; No; I'm not sure)
- (4) Do you consider yourself to be a professional artist? (options: Yes; No; Prefer not to respond)
- (5) Please read the following description of Artificial Intelligence (AI) art before continuing: AI art is any computergenerated artwork created through the use of artificial intelligence. There are several ways to generate AI art. Models used to generate AI art: Artificial intelligence algorithms use two or more images to train (training is a process used where an algorithm is fed data to learn from) a model to generate new AI art (e.g., Lensa, DeepDream). Large language models use artificial intelligence, which uses large amounts of text data to train a model to generate new AI language (e.g., GPT-3). Text-to-image models use textual prompts (e.g., "a yellow elephant") from a user to generate AI art that depicts the textual prompt. The AI art is trained on large amounts of image and text data to train the model and generate new AI art (e.g., DALL-E, Imagen). Example: Generated by DALL-E mini/Craiyon using the prompt "a cat in the style of Van Gogh." According to its creators, "[t]he model was trained on unfiltered data from the Internet, limited to pictures with English descriptions."

- (6) Which method of AI art listed below had you heard of before starting this survey? (select all that apply) (options: AI art generally; Artificial intelligence or deep learning algorithms, such as generative adversarial networks (GANs); Large Language Models; Text-to-image models: None of the above)
- (7) Have you ever used AI to generate art? (options: Yes; No; I don't know)
- (8) If an AI art model was used by someone else to produce artwork recognizably in your style (e.g., in the style of Van Gogh), Should that work and its derivatives be considered the property of the person who used the AI model to generate the artwork? (options: Strongly agree; Agree; Neutral; Disagree; Strongly disagree)
- (9) If an AI art model was used by someone else to produce artwork recognizably in your style (e.g., in the style of Van Gogh), Should that work and its derivatives be considered yours? (options: Strongly agree; Agree; Neutral; Disagree; Strongly disagree)
- (10) If an AI art model was used by someone else to produce artwork recognizably in your style (e.g., in the style of Van Gogh), Should that work and its derivatives be considered the property of the AI model creators? (options: Strongly agree; Agree; Neutral; Disagree; Strongly disagree)
- (11) What type of compensation for the use of your artwork to train an AI art model would you consider fair? (select all that apply) (options: I would donate the use of my artwork to train AI art models (no compensation); I don't need to profit; I don't need to profit, but I don't want for-profit-companies to profit from my art; I don't need to profit, but I don't want anyone else to profit from my art; A portion of any profit made; A portion of any profit made From the model creators; A portion of any profit from people who profit from derivative works made using the model; A flat fee; A flat fee for the model creators, for the use of my artwork as training data; flat fee for each derivative work sold (by anyone using the model); companies and individuals should be subject to a new tax by the government if they profit from AI art trained on other people's work; I would not feel comfortable with any of the options listed above; Other, please specify)
- (12) You selected the response: Companies and individuals should be subject to a new tax in order to use AI art that was trained with your artwork. In your opinion, what should these taxes support? (option: open text field)
- (13) Do you think model creators should be required to disclose in detail what art and images they use to train their AI models? (options: Strongly agree; Agree; Neutral; Disagree; Strongly disagree)
- (14) Do you agree with the following statement? "I see AI art models as a positive development in the field of art." (options: Strongly agree; Agree; Neutral; Disagree; Strongly disagree)
- (15) Do you agree with the following statement? "I see AI models as a threat to art workers?" (options: Strongly agree; Agree; Neutral; Disagree; Strongly disagree)
- (16) What is your age (options: 18-29; 30-49; 50-64, 65 or older)
- (17) Do you identify as a person of color? (options: Yes, No)
- (18) What is your gender identity? (options: Non-binary; Female; Male)
- (19) In which country do you currently reside? (options: drop-down menu of all countries)

B APPENDIX II: FULL TABLE OF DESCRIPTIVE STATISTICS

A complete table of descriptive statistics for our participants in the survey can be found in Table 5.

Descriptive statistics about the US artist workforce who are categorized as artists-related workers (US Census code 27-1010) can be seen in Table 4. Data comes from the 2020 US Census, US Census Bureau, and ACS PUMS 5-Year Estimate. Descriptive statistics about the U.S. artist workforce are categorized as artists-related workers (US Census code 27-1010), which can be seen in Table 4. Data comes from the 2020 US Census, US Census Bureau, and ACS PUMS 5-Year

Estimate. The occupational categories include Art Directors, Craft Artists, Fine Artists, Painters, Sculptors, Illustrators, Special Effects Artists and Animators, Artists and Related Workers, All Other Designers, Commercial and Industrial Designers, Fashion Designers, Floral Designers, Graphic Designers, Interior Designers, Merchandise Displayers and Window Trimmers, Set and Exhibit Designers, Designers, All Other. This data demonstrates the number of US workers potentially implicated by Generative AI art.

C APPENDIX III: ALL TABLES FOR ORDINAL LOGISTIC REGRESSIONS

We ran an ordinal logistic regression (OLR) to explore the relationship between our dependent variable (the Likert scale answers to each primary research question). Our secondary variables, the results of these original logistic regressions, their odds-ratios, their p-values, and their confidence intervals (CI) can be seen in Tables 6, 7, 8, 9, 10, 11.

D APPENDIX IV: CONTINGENCY TABLES

All contingency tables for dependent variables with secondary variables can be seen in Tables 12, 13, 14, 15, 17, 18, 19, 20, 16, 21, 22, 23, and 24.

E APPENDIX V: TESTS FOR INDEPENDENCE

E.0.1 Kruskal-Wallis test for independence: To test for independence between dependent variables that were ordinal with variables of interest that are categorical, we ran Kruskall-Wallis tests for independence. The results of these tests can be seen in Tables 25, 26, 29, 30, 27, 28.

Kruskal–Wallis Test The Kruskal-Wallis H-test is a non-parametric test that extends the Mann-Whitney U-test to compare differences between groups for an ordinal or continuous dependent variable. The explanatory groups may be ranked or unranked [41]. Its null hypothesis is stochastic homogeneity, which is equivalent to equality of the expected value of rank means, conditional on the homogeneity of rank variances [39].

E.0.2 Cochran-Armitage test for independence: To test for independence between dependent variables that were ordinal with variables of interest that are binary, we ran Cochran-Armitage tests for independence. The results of these tests can be seen in Tables 31, 32, 35, 36, 33, and 34.

Cochran–Armitage Test The Cochran-Armitage test for trend uses weighted linear regression coefficients to test for trends in proportion between ordered levels of the response variable for a binary response variable. Its null hypothesis is a lack of trend, meaning that the proportions of each outcome are the same for each explanatory level [25].

Туре	Number
U.S. artist workforce	144,000
Avg. Age	41
Avg. Salary	\$57,958
Avg Male Salary	67,353
Avg Female Salary	45,618
Male	56.70%
Female	43.30%
White (Non-Hispanic)	73.20%
Asian (Non-Hispanic)	7.92%
Black	3.65%
Two or more	3.44%
White (Hispanic)	2.88%
American Indian	0.01%
Native Hawaiian	0.13%
Native other	0.04%

Table 4. Descriptive statistics about the US artist workforce categorized as artists-related workers (US Census code 27-1010). Data comes from the 2020 US Census, US Census Bureau, and ACS PUMS 5-Year Estimate.

Туре	Count %
Male	273 (59.48%)
Female	163 (35.51%)
Non-binary	23 (5.01%)
White	361 (78.65%)
Person of Color	98 (21.35%)
Age 30-49	233 (50.76%)
Age 18-29	104 (22.66%)
Age 50-64	79 (17.21%)
Age 65 or older	43 (9.37%)
Used AI Models - No	237 (49.17%
Used AI Models - Yes	231 (47.93%
Used AI Models - I don't know	10 (2.07%)
Used AI Models - None of the above	4 (0.83%)
Familiarity - AI art generally	379 (78.63%
Familiarity - AI/Deeplearning/GANS	42 (8.71%)
Familiarity - Text-to-image	12 (2.49%)
Familiarity - LLMS	5 (1.04%)
Familiarity - None	44 (9.13%)
Professional Artist - No	256 (52.57%
Professional Artist - Yes	214 (43.94%
Professional Artist - Prefer not to respond	17 (3.49%)
Artist - Yes	310 (62.63%
Artist - Somewhat	176 (35.56%
Artist - No	7 (1.41%)
Artist - I'm not sure	2 (0.40%)
Purchased Art - Yes	422 (86.65%
Purchased Art - No	59 (12.11%)
Purchased Art - I'm not sure	6 (1.23%)
Art Practice - Photography	116 (23.58%
Art Practice - Paint	167 (33.94%
Art Practice - Writing	52 (10.57%)
Art Practice - Designer	43 (8.74%)
Art Practice - Craft	20 (4.07%)
Art Practice - Music	18 (3.66%)
Art Practice - Digital	14(2.85%)
Art Practice - Not artist	13(2.64%)
Art Practice - Other	11(2.24%)
Art Practice - Illustration	9 (1.83%)
Art Practice - Tattoo	9 (1.83%)
Art Practice - Drawing	8 (1.63%)
Art Practice - Sculpture	7 (1.42%)
Art Practice - Maker	5 (1.02%)

Table 5. Descriptive statistics for our survey participants.

Variable	CI 2.5%	97.5%	Odds Ratio	p-value
Artist	0.364481	0.913316	0.576963	< 0.001
Purchased art	0.331723	1.004549	0.577263	< 0.001
Person of color	1.23678	3.085823	1.953582	< 0.001
Professional artist	0.840948	2.063429	1.317284	< 0.001
Used AI art models	3.4805	7.703421	5.178007	< 0.001
Male	1.105324	2.232347	1.570817	0.011789
Female	0.417108	0.868241	0.601789	< 0.001
Non-binary	0.420314	2.076117	0.934141	< 0.001
Age 50-64	0.5506	1.369427	0.868336	< 0.001
Age 65 plus	0.346227	1.0817	0.611975	< 0.001
Age 18-29	0.56397	1.493795	0.917854	0.730133
Age 30-49	1.022423	2.304733	1.535061	0.038743
Familiarity AI art gen	0.594964	1.937282	1.073598	0.813584
Familiarity AI/DL	0.460722	2.345589	1.039551	0.925566
Familiarity LLM	0.185243	8.879363	1.282512	0.801008
Familiarity text to image	0.256932	3.219854	0.90955	0.883141
Photographer	0.267789	3.76309	1.003849	0.995454
Crafter	0.059216	1.147651	0.260691	0.075429
Designer	0.203683	3.386843	0.830568	0.795733
Digital Artist	0.126946	2.668446	0.582021	0.486019
Sketch artist	0.222575	9.567887	1.459305	0.693624
Illustrator	0.100764	3.509196	0.594644	0.56603
Musician	0.11112	2.489955	0.526007	0.41799
Maker	0.005815	0.967095	0.074991	0.047072
Sculptor	0.016156	1.091709	0.132805	0.060330
Other artist	0.100764	3.509204	0.594644	0.56603
Painter	0.188397	2.563246	0.694917	0.5847
Tattoist	0.269396	11.050416	1.725382	0.564828
Writer	0.095046	1.50597	0.378334	0.167879
None, don't need profit	0.779115	12.922381	3.173015	0.107049
None, donate use of artwork to train models	4.162129	57.308125	15.444217	< 0.001
Flat fee	0.445466	5.012977	1.49436	0.515373
None, but don't want for-profit comp to profit	0.305542	3.134003	0.978555	0.970882
None, but don't want anyone else to profit	0.387164	5.704167	1.486085	0.563771
Not comfortable with any listed	0.0935	1.160233	0.329365	0.083874
Portion of any profit from derivatives	0.296462	3.932296	1.079711	0.907418
Portion of any profit from model creators	0.295023	3.38909	0.999929	0.999909
Portion of any profit	0.319872	4.208076	1.160191	0.821179
Tax	0.327069	13.554205	2.105507	0.433234

Table 6. Ordinal logistic regression (OLR). Dependent variable: agreeing or strongly agreeing that AI is a positive development for the field of art. Strong evidence follows a threshold of a p-value less than 0.05.

Lovato,	et	al	١.
---------	----	----	----

Variable	CI 2.5%	CI 97.5%	Odds Ratio	p-value
Artist	0.673062	1.734431	1.080453	< 0.001
Purchased art	0.56515	1.850283	1.022589	< 0.001
Person of color	0.835831	2.157276	1.342802	< 0.001
Professional artist	0.511389	1.27991	0.809031	< 0.001
Used AI art models	0.381466	0.843053	0.567094	< 0.001
Male	0.68315	1.452222	0.996035	< 0.001
Female	0.678301	1.484131	1.003338	< 0.001
Non-binary	0.41613	2.447633	1.009224	< 0.001
Age 50-64	0.399295	1.029979	0.641299	< 0.001
Age 65 plus	0.385716	1.286586	0.704455	< 0.001
Age 18-29	1.337791	4.055724	2.329316	< 0.001
Age 30-49	0.829556	1.938754	1.26819	< 0.001
Familiarity AI art gen	0.55586	2.015918	1.058569	0.86250
Familiarity AI/DL	0.644924	4.062339	1.61861	0.30502
Familiarity LLM	0.160508	6.218764	0.999079	0.99921
Familiarity text to image	0.143725	1.825538	0.512226	0.30219
Photographer	0.624162	8.7873	2.341944	0.20718
Crafter	0.691218	18.224995	3.549288	0.12912
Designer	0.625025	10.555753	2.568582	0.19079
Digital Artist	0.349361	7.951837	1.666752	0.52163
Sketch artist	0.274778	13.110306	1.898007	0.51577
Illustrator	0.35758	15.847783	2.380514	0.36987
Musician	0.845339	24.983415	4.59559	0.07748
Maker	0.419635	68.154064	5.347879	0.19662
Sculptor	0.274778	13.110325	1.898006	0.51577
Other artist	0.603302	34.971648	4.593306	0.14100
Painter	0.716997	9.797998	2.650498	0.14395
Tattoist	0.603301	34.971718	4.593306	0.14100
Writer	0.58997	9.564791	2.375487	0.22343
None, don't need profit	0.318227	4.551266	1.203467	0.78493
None, donate use of artwork to train models	0.366867	3.7479	1.172597	0.78826
Flat fee	0.492379	5.558458	1.654347	0.41556
None, but don't want for-profit comp to profit	0.672149	6.774345	2.133862	0.19846
None, but don't want anyone else to profit	0.427385	6.406989	1.654767	0.465872
Not comfortable with any listed	0.880466	11.318314	3.156802	0.07763
Portion of any profit from derivatives	0.76601	11.308242	2.943165	0.11599
Portion of any profit from model creators	0.690259	8.054443	2.357891	0.171143
Portion of any profit	0.416284	5.403195	1.499755	0.53539
Tax	0.131044	3.68014	0.69445	0.668239

Table 7. Ordinal logistic regression (OLR). Dependent variable: agreeing or strongly agreeing that AI models are a threat to art workers. Strong evidence follows a threshold of a p-value less than 0.05.

Variable	CI 2.5%	CI 97.5%	Odds Ratio	p-value
Artist	0.618355	1.949844	1.098041	< 0.001
Purchased art	0.851732	3.164821	1.641822	< 0.001
Person of color	0.809301	2.740342	1.489215	< 0.001
Professional artist	0.640443	2.00734	1.133837	< 0.001
Used AI art models	0.38645	1.045068	0.635505	< 0.001
Male	0.587018	1.506886	0.940515	< 0.001
Female	0.669859	1.797992	1.097452	< 0.001
Non-binary	0.30543	2.406881	0.857399	< 0.001
Age 50-64	0.236998	0.712557	0.410944	< 0.001
Age 65 plus	0.325902	1.57366	0.716142	< 0.001
Age 18-29	1.427261	5.790101	2.874715	< 0.001
Age 30-49	1.061875	2.97578	1.777612	< 0.001
Familiarity AI art gen	1.363085	5.05368	2.624614	< 0.001
Familiarity AI/DL	0.879414	6.605245	2.410134	< 0.001
Familiarity text to image	0.131881	1.59315	0.458373	< 0.001
Photographer	0.026665	1.656513	0.21017	0.138655
Crafter	0.020146	1.971367	0.199289	0.167743
Designer	0.021091	1.532809	0.179801	0.116568
Digital Artist	0.013077	1.343422	0.132543	0.087241
Sketch artist	0.018934	6.359606	0.347009	0.475682
Illustrator	0.006274	0.725497	0.067464	0.026098
Musician	0.022443	2.549968	0.239228	0.23615
Other artist	0.01451	2.365917	0.185285	0.194532
Painter	0.036576	2.225627	0.285316	0.231452
Tattoist	0.022214	7.300981	0.402718	0.538408
Writer	0.017016	1.172106	0.141224	0.069849
None, don't need profit	0.105173	1.407149	0.384701	0.14881
None, donate use of artwork to train models	0.446605	4.575144	1.429434	0.547225
Flat fee	0.670956	8.716645	2.418365	0.177032
None, but don't want for-profit comp to profit	0.639246	6.378818	2.019314	0.231116
None, but don't want anyone else to profit	0.643891	15.548169	3.164068	0.156186
Not comfortable with any listed	0.559388	7.355529	2.028445	0.281879
Portion of any profit from derivatives	1.100951	37.925791	6.461768	0.038783
Portion of any profit from model creators	1.051359	16.889636	4.213914	0.042288
Portion of any profit	0.327584	4.283127	1.184518	0.796243

Table 8. Ordinal logistic regression (OLR). Dependent variable: agreeing or strongly agreeing that model creators should be required to disclose in detail what art & images they use to train their AI models. Strong evidence follows a threshold of a p-value less than 0.05.

Variable	CI 2.5%	CI 97.5%	Odds Ratio	p-value
Artist	0.468541	1.160369	0.737347	0.187823
Purchased art	0.439453	1.302365	0.756523	0.314052
Person of color	1.603519	3.87071	2.491336	< 0.001
Professional artist	0.539563	1.334183	0.848455	0.476731
Used AI art models	0.684392	1.486553	1.008655	0.965265
Male	1.394213	2.965517	2.033362	< 0.001
Female	0.34673	0.759067	0.513022	< 0.001
Non-binary	0.136972	0.921049	0.355187	0.033244
Age 50-64	0.547054	1.443719	0.888703	0.633636
Age 65 plus	0.621558	2.010455	1.117861	0.709854
Age 18-29	0.488074	1.356759	0.813756	0.429419
Age 30-49	0.750917	1.753871	1.147611	0.524626
Familiarity AI art generally	0.152611	0.486134	0.272377	< 0.001
Familiarity AI/DL	0.375901	1.823414	0.827903	0.639206
Familiarity LLM	0.120181	3.748762	0.671215	0.649641
Familiarity text to image	0.140257	1.564695	0.468465	0.217808
Photographer	0.487757	6.18452	1.73682	0.394225
Crafter	0.174597	3.568943	0.789385	0.758671
Designer	0.207425	3.227255	0.818176	0.774409
Digital Artist	0.037919	1.787102	0.260319	0.170916
Sketch artist	0.289616	10.860348	1.773507	0.535461
Illustrator	0.239963	8.326074	1.41349	0.702103
Musician	0.256817	5.623486	1.201752	0.815437
Maker	0.035642	5.508235	0.443085	0.526711
Sculptor	0.121091	8.227352	0.998126	0.998609
Other artist	0.239959	8.326229	1.41349	0.702106
Painter	0.4663	5.715676	1.632549	0.443291
Tattoist	1.065367	41.810186	6.674068	0.042601
Writer	0.088428	1.500551	0.364267	0.16208
None, don't need profit	0.76008	16.216441	3.510811	0.107708
None, donate use of artwork to train models	1.512847	24.393075	6.074783	0.01097
Flat fee	0.871625	14.630981	3.571096	0.076892
None, but don't want for-profit comp to profit	0.30342	4.788926	1.205429	0.790657
None, but don't want anyone else to profit	0.177118	4.423683	0.885163	0.881873
Not comfortable with any listed	0.215123	4.09741	0.938854	0.933113
Portion of any profit from derivatives	0.285511	5.930689	1.30126	0.733653
Portion of any profit from model creators	0.292329	5.254805	1.239407	0.770881
Portion of any profit	0.621704	11.541633	2.678708	0.186106
Tax	0.355144	20.211859	2.679203	0.339136

Table 9. Ordinal logistic regression (OLR). Dependent variable: agreeing or strongly agreeing that if an AI art model was used by someone else to produce artwork recognizably in your style (e.g., in the style of Van Gogh) that work and its derivatives should be considered the property of the AI model creators. Strong evidence follows a threshold of a p-value less than 0.05.

Variable	CI 2.5%	CI 97.5%	Odds Ratio	p-value
Artist	0.601364	1.425504	0.925876	0.726499
Purchased art	0.682946	1.985811	1.164561	0.57583
Person of color	1.382372	3.336151	2.147511	< 0.001
Professional artist	0.857238	2.014212	1.314024	0.210158
Used AI art models	0.453536	0.949834	0.656341	0.025556
Male	0.929958	1.863216	1.316326	0.121057
Female	0.540109	1.114689	0.775921	< 0.001
Non-binary	0.304406	1.426784	0.659031	< 0.001
Age 50-64	0.433393	1.072792	0.681865	< 0.001
Age 65 plus	0.715666	2.230618	1.263478	< 0.001
Age 18-29	0.749478	1.976648	1.21715	0.427012
Age 30-49	0.76602	1.711638	1.145054	0.508996
Familiarity AI art gen	0.341862	1.085694	0.609227	0.092752
Familiarity AI/DL	0.454393	2.193558	0.998367	0.996753
Familiarity LLM	0.239351	9.063794	1.472899	0.676175
Familiarity text to image	0.199754	2.904406	0.761687	0.690169
Photographer	0.767339	8.542394	2.560257	0.126216
Crafter	0.330235	5.508344	1.348721	0.6769
Designer	0.350222	4.596068	1.268718	0.71705
Digital Artist	0.350639	7.202454	1.58917	0.547998
Sketch artist	0.442624	12.710739	2.371937	0.313265
Illustrator	0.705023	21.346164	3.879373	0.119181
Musician	0.846183	16.829236	3.773675	0.081682
Maker	0.093845	6.014805	0.751304	0.787605
Sculptor	0.563212	23.470174	3.635751	0.174907
Other artist	0.423624	14.806303	2.504456	0.311247
Painter	0.742785	7.928239	2.426721	0.142187
Tattoist	0.705023	21.346176	3.879373	0.119182
Writer	0.37674	4.75844	1.338916	0.65191
None, don't need profit	0.25232	3.961372	0.999766	0.999734
None, donate use of artwork to train models	0.513752	5.733981	1.716346	0.380072
Flat fee	0.358686	4.194022	1.226515	0.744814
None, but don't want for-profit comp to profit	0.334713	3.531268	1.08718	0.889399
None, but don't want anyone else to profit	0.418543	6.478014	1.646611	0.475448
Not comfortable with any listed	0.349148	4.307525	1.226361	0.750228
Portion of any profit from derivatives	0.409981	5.41326	1.489744	0.544844
Portion of any profit from model creators	0.573956	6.71113	1.962624	0.282421
Portion of any profit	0.435868	5.718306	1.578742	0.486822
Tax	0.532577	29.762374	3.981302	0.178264

Table 10. Ordinal logistic regression (OLR). Dependent variable: agreeing or strongly agreeing that if an AI art model was used by someone else to produce artwork recognizably in your style (e.g., in the style of Van Gogh and you are Van Gogh) that work and its derivatives should be considered the property of the artist. Strong evidence follows a threshold of a p-value less than 0.05.

Variable	CI 2.5%	CI 97.5%	Odds Ratio	p-value
Artist	0.414702	1.019737	0.650297	< 0.001
Purchased art	0.327522	0.974205	0.564866	< 0.001
Person of color	1.120118	2.725496	1.747248	< 0.001
Professional artist	0.702605	1.699884	1.092862	< 0.001
Used AI art models	2.034051	4.377637	2.984013	< 0.001
Male	1.41509	2.883435	2.01998	< 0.001
Female	0.314178	0.66174	0.455965	< 0.001
Non-binary	0.389118	1.943853	0.869706	< 0.001
Age 50-64	0.698376	1.745508	1.104093	0.671752
Age 65 plus	0.352683	1.146873	0.63599	0.132472
Age 18-29	0.570787	1.525004	0.93298	0.782005
Age 30-49	0.791308	1.788877	1.18977	0.40368
Familiarity AI art generally	0.301199	1.004236	0.549977	0.05163
Familiarity AI/DL	0.388081	1.979027	0.876369	0.750841
Familiarity LLM	0.086738	2.268525	0.443584	0.328954
Familiarity text to image	0.221942	2.714057	0.776121	0.691518
Photographer	0.460161	4.790509	1.484723	0.50843
Crafter	0.116186	1.930897	0.473649	0.297291
Designer	0.204141	2.595388	0.727891	0.624392
Digital Artist	0.174549	3.434168	0.77423	0.736364
Sketch artist	0.132029	4.012481	0.727848	0.715319
Illustrator	0.480708	17.524118	2.902409	0.245438
Musician	0.237822	4.606483	1.046672	0.95189
Maker	0.065305	3.981952	0.509941	0.520716
Sculptor	0.15958	5.25934	0.916126	0.921737
Other artist	0.224562	6.596202	1.21707	0.819786
Painter	0.432178	4.332419	1.368348	0.593818
Tattoist	0.554963	15.175121	2.902004	0.206845
Writer	0.230251	2.832793	0.807621	0.738605
None, don't need profit	0.498665	8.015598	1.999275	0.328153
None, donate use of artwork to train models	0.965801	11.105517	3.275014	0.056896
Flat fee	0.259222	3.002946	0.882286	0.841163
None, but don't want for-profit comp to profit	0.159296	1.686612	0.518334	0.274998
None, but don't want anyone else to profit	0.126867	1.973433	0.500362	0.322656
Not comfortable with any listed	0.05761	0.765249	0.209967	0.018008
Portion of any profit from derivatives	0.164151	2.258827	0.608925	0.458287
Portion of any profit from model creators	0.108502	1.319073	0.378315	0.127163
Portion of any profit	0.315746	4.308758	1.166393	0.817425
Tax	0.132833	5.021371	0.816703	0.827032

Table 11. Ordinal logistic regression (OLR). Dependent variable: agreeing or strongly agreeing that if an AI art model was used by someone else to produce artwork recognizably in your style (e.g., in the style of Van Gogh) that work and its derivatives should be considered the property of the person who used the AI model to generate the artwork. Strong evidence follows a threshold of a p-value less than 0.05.

Secondary Variable (Binary)	Dependent Variable (Likert)	Contingency Table [SD D N A SA]
Not Person of color	AI Positive for Art	[[50 53 90 76 66]
Person of color	AI Positive for Art	[6 11 22 24 29]]
Not Person of color	AI Threat to Art	[[22 53 54 113 93]
Person of color	AI Threat to Art	[6 10 14 32 30]]
Not Person of color	Required Disclosure	[[9 21 38 97 170]
Person of color	Required Disclosure	[3 2 10 37 40]]
Not Person of color	Owner AI Company	[[124 79 59 41 32]
Person of color	Owner AI Company	[18 19 14 23 18]]
Not Person of color	Owner AI User	[[75 67 73 61 59]
Person of color	Owner AI User	[8 23 13 27 21]]
Not Person of color	Owner Artist	[[36 94 81 68 56]
Person of color	Owner Artist	[5 17 18 24 28]]

Table 12. Contingency table for the secondary variable of interest (person of color) and dependent variables on a 5-point Likert scale strongly disagree [(SD, leftmost number in bracket), disagree (D), neutral (N), agree (A), and strongly agree (SA, rightmost number in bracket)]. Outer brackets indicate the start and end of each contingency table, and the inner brackets indicate the start and end of a row in the table.

Secondary Variable (Binary)	Dependent Variable (Likert)	Contingency Table [SD D N A SA]
Not Professional Artist	AI Positive for Art	[[33 34 63 60 39]
Professional Artist	AI Positive for Art	[23 30 49 40 56]]
Not Professional Artist	AI Threat to Art	[[12 31 35 89 62]
Professional Artist	AI Threat to Art	[16 32 33 56 61]]
Not Professional Artist	Required Disclosure	[[5 11 31 89 93]
Professional Artist	Required Disclosure	[7 12 17 45 117]]
Not Professional Artist	Owner AI Company	[[59 56 47 45 22]
Professional Artist	Owner AI Company	[83 42 26 19 28]]
Not Professional Artist	Owner AI User	[[37 52 53 52 35]
Professional Artist	Owner AI User	[46 38 33 36 45]]
Not Professional Artist	Owner Artist	[[15 67 59 50 38]
Professional Artist	Owner Artist	[26 44 40 42 46]]

Table 13. Contingency table for the secondary variable of interest (professional artist) and dependent variables on a 5-point Likert scale strongly disagree [(SD, leftmost number in bracket), disagree (D), neutral (N), agree (A), and strongly agree (SA, rightmost number in bracket)]. Outer brackets indicate the start and end of each contingency table, and the inner brackets indicate the start and end of a row in the table.

Secondary Variable (Binary)	Dependent Variable (Likert)	Contingency Table [SD D N A SA]
Not Purchased Art	AI Positive for Art	[[7 3 17 12 10]
Purchased Art	AI Positive for Art	[49 61 95 88 85]]
Not Purchased Art	AI Threat to Art	[[1692112]]
Purchased Art	AI Threat to Art	[27 57 59 124 111]]
Not Purchased Art	Required Disclosure	[[0 1 13 19 16]
Purchased Art	Required Disclosure	[12 22 35 115 194]]
Not Purchased Art	Owner AI Company	[[10 12 14 7 6]
Purchased Art	Owner AI Company	[132 86 59 57 44]]
Not Purchased Art	Owner AI User	[[4 11 12 13 9]
Purchased Art	Owner AI User	[79 79 74 75 71]]
Not Purchased Art	Owner Artist	[[4 13 13 12 7]
Purchased Art	Owner Artist	[37 98 86 80 77]]

Table 14. Contingency table for the secondary variable of interest (purchased art) and dependent variables on a 5-point Likert scale strongly disagree [(SD, leftmost number in bracket), disagree (D), neutral (N), agree (A), and strongly agree (SA, rightmost number in bracket)]. Outer brackets indicate the start and end of each contingency table, and the inner brackets indicate the start and end of a row in the table.

Secondary Variable (Binary)	Dependent Variable (Likert)	Contingency Table [SD D N A SA]
Not Used AI art	AI Positive for Art	[[44 45 65 38 19]
Used AI art	AI Positive for Art	[12 19 47 62 76]]
Not Used AI art AI	Threat to Art	[[6 24 35 76 70]
Used AI art AI	Threat to Art	[22 39 33 69 53]]
Not Used AI art	Required Disclosure	[[482464111]]
Used AI art	Required Disclosure	[8 15 24 70 99]]
Not Used AI art	Owner AI Company	[[58 54 47 36 16]
Used AI art	Owner AI Company	[84 44 26 28 34]]
Not Used AI art	Owner AI User	[[49 58 45 29 30]
Used AI art	Owner AI User	[34 32 41 59 50]]
Not Used AI art	Owner Artist	[[17 46 56 48 44]
Used AI art	Owner Artist	[24 65 43 44 40]]

Table 15. Contingency table for the secondary variable of interest (used AI art) and dependent variables on a 5-point Likert scale strongly disagree [(SD, leftmost number in bracket), disagree (D), neutral (N), agree (A), and strongly agree (SA, rightmost number in bracket)]. Outer brackets indicate the start and end of each contingency table, and the inner brackets indicate the start and end of a row in the table.

Secondary Variable (binary)	Dependent Variable (Likert)	Contingency Table [SD D N A SA]
Not Artist	Owner AI User	[[1 0 4 1 0]
Artist	Owner AI User	[88 102 94 95 84]]
Not Artist	Owner Artist	[[05001]
Artist	Owner Artist	[43 116 115 101 87]]
Not Artist	Owner AI Company	[[3 0 2 1 0]
Artist	Owner AI Company	[145 113 84 68 53]]
Not Artist	Required Disclosure	[[00032]
Artist	Required Disclosure	[13 24 55 143 218]]
Not Artist	AI Positive for Art	[[10130]
Artist	AI Positive for Art	[59 69 123 101 100]]
Not Artist	AI Threat to Art	[[01211]
Artist	AI Threat to Art	[28 64 78 154 128]]

Table 16. Contingency table for the secondary variable of interest (Artist) and dependent variables on a 5-point Likert scale strongly disagree [(SD, leftmost number in bracket), disagree (D), neutral (N), agree (A), and strongly agree (SA, rightmost number in bracket)]. Outer brackets indicate the start and end of each contingency table, and the inner brackets indicate the start and end of a row in the table.

Secondary Variable (Categorical)	Dependent Variable (Likert)	Contingency Table [SD D N A SA
Age 18-29	Owner AI User	[[42 46 46 57 40]
Age 30-49	Owner AI User	[24 24 17 22 17]
Age 50-64	Owner AI User	[16 12 19 11 21]
Age 65 plus	Owner AI User	[5 16 12 4 6]]
Age 18-29	Owner Artist	[[21 62 49 61 38]
Age 30-49	Owner Artist	[10 27 20 18 29]
Age 50-64	Owner Artist	[10 21 24 10 14]
Age 65 plus	Owner Artist	[2617116]]
Age 18-29	Owner AI Company	[[77 47 36 38 33]
Age 30-49	Owner AI Company	[33 30 19 12 10]
Age50-64	Owner AI Company	[29 16 14 12 8]
Age 65 plus	Owner AI Company	[6 15 13 7 2]]
Age 18-29	Required Disclosure	[[6 13 25 75 112]
Age 30-49	Required Disclosure	[1 2 10 38 53]
Age 50-64	Required Disclosure	[6 5 14 19 35]
Age 65 plus	Required Disclosure	[0451420]]
Age 18-29	AI Positive for Art	[[22 33 60 59 56]
Age 30-49	AI Positive for Art	[20 19 22 20 23]
Age 50-64	AI Positive for Art	[12 9 25 15 18]
Age 65 plus	AI Positive for Art	[6 8 17 9 3]]
Age 18-29	AI Threat to Art	[[16 37 35 78 65]
Age 30-49	AI Threat to Art	[79104434]
Age 50-64	AI Threat to Art	[4 13 21 22 18]
Age 65 plus	AI Threat to Art	[1 6 13 11 12]]

Table 17. Contingency table for the secondary variable of interest (Age) and dependent variables on a 5-point Likert scale strongly disagree [(SD, leftmost number in bracket), disagree (D), neutral (N), agree (A), and strongly agree (SA, rightmost number in bracket)]. Outer brackets indicate the start and end of each contingency table, and the inner brackets indicate the start and end of a row in the table.

Secondary Variable (Categorical)	Dependent Variable (Likert)	Contingency Table [SD D N A SA]
AI Model Familiarity: general	Owner AI User	[[82 81 67 73 67]
AI Model Familiarity: deep learning	Owner AI User	[2 8 14 9 8]
AI Model Familiarity: large language models	Owner AI User	[5 8 11 11 7]
AI Model Familiarity: text-to-image	Owner AI User	[03431]
AI Model Familiarity: none	Owner AI User	[02201]
AI Model Familiarity: general	Owner Artist	$[[40\ 106\ 76\ 80\ 68]$
AI Model Familiarity: deep learning	Owner Artist	[1 3 20 8 8]
AI Model Familiarity: large language models	Owner Artist	[2 7 16 8 9]
AI Model Familiarity: text-to-image	Owner Artist	[04223]
AI Model Familiarity: none	Owner Artist	[01130]]
AI Model Familiarity: general	Owner AI Company	[[137 97 49 46 41]
AI Model Familiarity: deep learning	Owner AI Company	[3 3 20 11 4]
AI Model Familiarity: large language models	Owner AI Company	[7811106]
AI Model Familiarity: text-to-image	Owner AI Company	[13511]
AI Model Familiarity: none	Owner AI Company	[02111]
AI Model Familiarity: general	Required Disclosure	[[10 18 34 109 193]
AI Model Familiarity: deep learning	Required Disclosure	[1 3 12 14 10]
AI Model Familiarity: large language models	Required Disclosure	[1 2 5 18 13]
AI Model Familiarity: text-to-image	Required Disclosure	[11422]
AI Model Familiarity: none	Required Disclosure	[00032]
AI Model Familiarity: general	AI Positive for Art	[[52 51 94 82 84]
AI Model Familiarity: deep learning	AI Positive for Art	[4 5 17 9 5]
AI Model Familiarity: large language models	AI Positive for Art	[4 8 10 10 7]
AI Model Familiarity: text-to-image	AI Positive for Art	[03313]
AI Model Familiarity: none	AI Positive for Art	[02021]
AI Model Familiarity: general	AI Threat to Art	[[26 51 59 117 110]
AI Model Familiarity: deep learning	AI Threat to Art	[0 6 11 17 6]
AI Model Familiarity: large language models	AI Threat to Art	[1 5 6 16 11]
AI Model Familiarity: text-to-image	AI Threat to Art	[12331]
AI Model Familiarity: none	AI Threat to Art	[01121]

Table 18. Contingency table for the secondary variable of interest (AI model familiarity) and dependent variables on a 5-point Likert scale strongly disagree [(SD, leftmost number in bracket), disagree (D), neutral (N), agree (A), and strongly agree (SA, rightmost number in bracket)]. Outer brackets indicate the start and end of each contingency table, and the inner brackets indicate the start and end of a row in the table.

ondary Variable (Categorical)	Dependent Variable (Likert)	Contingency Table [SD D N A SA
Art Practice: Paint	Owner AI User	[[28 30 36 41 28]
Art Practice: Photography	Owner AI User	[11 29 22 27 23]
Art Practice: Writing	Owner AI User	$[14\ 12\ 6\ 6\ 11]$
Art Practice: Designer	Owner AI User	[11 12 4 7 7]
Art Practice: Craft	Owner AI User	[46710]
Art Practice: Music	Owner AI User	[54134]
Art Practice: Digital	Owner AI User	[43322]
Art Practice: Not Artist	Owner AI User	[22511]
Art Practice: Other	Owner AI User	[40240]
Art Practice: Tattoo	Owner AI User	[00422]
Art Practice: Illustration	Owner AI User	[30024]
Art Practice: Drawing	Owner AI User	[03301]
Art Practice: Sculpture	Owner AI User	[11301]
Art Practice Maker	Owner AI User	[20200]]
Art Practice: Paint	Owner Artist	[[13 38 41 37 34]
Art Practice: Photography	Owner Artist	[6 30 22 30 23]
Art Practice: Writing	Owner Artist	[7 15 12 8 7]
Art Practice: Designer	Owner Artist	[9 12 8 7 5]
Art Practice: Craft	Owner Artist	[16722]
Art Practice: Music	Owner Artist	[13472]
Art Practice: Digital	Owner Artist	[15341]
Art Practice: Not Artist	Owner Artist	[06401]
Art Practice: Other	Owner Artist	[22132]
Art Practice: Tattoo	Owner Artist	[01304]
Art Practice: Illustration	Owner Artist	[11214]
Art Practice: Drawing	Owner Artist	[01411]
Art Practice: Sculpture	Owner Artist	[01212]
Art Practice Maker	Owner Artist	[20200]
Art Practice: Paint	Owner AI Company	[[42 39 29 28 25]
Art Practice: Photography	Owner AI Company	[30 25 20 22 15]
Art Practice: Writing	Owner AI Company	[25 14 7 2 1]
Art Practice: Designer	Owner AI Company	[17 10 6 5 3]
Art Practice: Craft	Owner AI Company	[65610]
Art Practice: Music	Owner AI Company	[37322]
Art Practice: Digital	Owner AI Company	[66110]
Art Practice: Not Artist	Owner AI Company	[42410]
Art Practice: Other	Owner AI Company	[40420]
Art Practice: Tattoo	Owner AI Company	[10214]
Art Practice: Illustration	Owner AI Company	[32112]
Art Practice: Drawing	Owner AI Company	[12220]
Art Practice: Sculpture	Owner AI Company	[40011]
Art Practice Maker	Owner AI Company	[21100]]

Table 19. Contingency table for the secondary variable of interest (Art Practice) and dependent variables on a 5-point Likert scale strongly disagree [(SD, leftmost number in bracket), disagree (D), neutral (N), agree (A), and strongly agree (SA, rightmost number in bracket)]. Outer brackets indicate the start and end of each contingency table, and the inner brackets indicate the start and end of a row in the table.

Secondary Variable (Categorical)	Dependent Variable (Likert)	Contingency Table [SD D N A SA]
Art Practice: Paint	Required Disclosure	[[2 5 20 64 71]
Art Practice: Photography	Required Disclosure	[2 7 13 28 59]
Art Practice: Writing	Required Disclosure	[5 3 4 14 20]
Art Practice: Designer	Required Disclosure	[3 3 3 9 22]
Art Practice: Craft	Required Disclosure	[01368]
Art Practice: Music	Required Disclosure	[01267]
Art Practice: Digital	Required Disclosure	[02228]
Art Practice: Not Artist	Required Disclosure	[01153]
Art Practice: Other	Required Disclosure	[00324]
Art Practice: Tattoo	Required Disclosure	[00134]
Art Practice: Illustration	Required Disclosure	[11205]
Art Practice: Drawing	Required Disclosure	[00142]
Art Practice: Sculpture	Required Disclosure	[00015]
Art Practice Maker	Required Disclosure	[00022]
Art Practice: Paint	AI Positive for Art	[[23 26 33 35 44]
Art Practice: Photography	AI Positive for Art	[8 14 29 35 23]
Art Practice: Writing	AI Positive for Art	[12 7 12 7 8]
Art Practice: Designer	AI Positive for Art	[5771110]
Art Practice: Craft	AI Positive for Art	[241200]
Art Practice: Music	AI Positive for Art	[23542]
Art Practice: Digital	AI Positive for Art	[011003]
Art Practice: Not Artist	AI Positive for Art	[21250]
Art Practice: Other	AI Positive for Art	[11430]
Art Practice: Tattoo	AI Positive for Art	[00305]
Art Practice: Illustration	AI Positive for Art	[21222]
Art Practice: Drawing	AI Positive for Art	[00322]
Art Practice: Sculpture	AI Positive for Art	[13101]
Art Practice Maker	AI Positive for Art	[21100]]
Art Practice: Paint	AI Threat to Art	[[9 23 27 54 48]
Art Practice: Photography	AI Threat to Art	[5 17 22 35 30]
Art Practice: Writing	AI Threat to Art	[5 5 8 14 14]
Art Practice: Designer	AI Threat to Art	[4 4 6 15 11]
Art Practice: Craft	AI Threat to Art	[13185]
Art Practice: Music	AI Threat to Art	[02284]
Art Practice: Digital	AI Threat to Art	[11651]
Art Practice: Not Artist	AI Threat to Art	[05122]
Art Practice: Other	AI Threat to Art	[01242]
Art Practice: Tattoo	AI Threat to Art	[01133]
Art Practice: Illustration	AI Threat to Art	[21024]
Art Practice: Drawing	AI Threat to Art	[11131]
Art Practice: Sculpture	AI Threat to Art	[01212]
Art Practice Maker	AI Threat to Art	[00112]]

Table 20. Contingency table for the secondary variable of interest (Art Practice) and dependent variables on a 5-point Likert scale strongly disagree [(SD, leftmost number in bracket), disagree (D), neutral (N), agree (A), and strongly agree (SA, rightmost number in bracket)]. Outer brackets indicate the start and end of each contingency table, and the inner brackets indicate the start and end of a row in the table.

Secondary Variable (Categorical)	Dependent Variable (Likert)	Contingency Table [SD D N A SA]
Compensation: Tax	Owner AI User	[[0 2 2 2 0]
Compensation: None listed	Owner AI User	[20 9 9 2 2]
Compensation: No profit needed but no profit for companies	Owner AI User	[26 26 26 20 8]
Compensation: Flat fee	Owner AI User	[5 13 14 8 14]
Compensation: Donate art to train models	Owner AI User	[4 6 12 26 33]
Compensation: No profit needed but no profit for anyone	Owner AI User	[59373]
Compensation: Other	Owner AI User	[30412]
Compensation: Portion from users derivatives	Owner AI User	[3 13 5 8 3]
Compensation: Portion of profit from anyone	Owner AI User	[47597]
Compensation: Portion of profit from AI company	Owner AI User	[16 14 9 7 5]
Compensation: Don't need profit	Owner AI User	[1 2 6 6 7]]
Compensation: Tax	Owner Artist	$[[0\ 1\ 1\ 3\ 1]$
Compensation: None listed	Owner Artist	[6 10 10 5 11]
Compensation: No profit needed but no profit for companies	Owner Artist	[11 32 29 23 11]
Compensation: Flat fee	Owner Artist	[5 16 13 11 9]
Compensation: Donate art to train models	Owner Artist	[13 17 8 17 26]
Compensation: No profit needed but no profit for anyone	Owner Artist	[19395]
Compensation: Other	Owner Artist	[13411]
Compensation Portion from users derivatives	Owner Artist	[091193]
Compensation: Portion of profit from anyone	Owner Artist	[181067]
Compensation: Portion of profit from AI company	Owner Artist	[1 9 18 12 10]
Compensation	Owner Artist	[46543]]
Compensation: Tax	Owner AI Company	[[03120]
Compensation: None listed	Owner AI Company	[20 10 8 2 2]
Compensation: No profit needed but no profit for companies	Owner AI Company	[39 33 18 10 6]
Compensation: Flat fee	Owner AI Company	[10 12 12 13 7]
Compensation: Donate art to train models	Owner AI Company	[18 9 12 18 24]
Compensation: No profit needed but no profit for anyone	Owner AI Company	[9 10 2 4 2]
Compensation: Other	Owner AI Company	[61300]
Compensation Portion from users derivatives	Owner AI Company	[11 11 3 4 3]
Compensation: Portion of profit from anyone	Owner AI Company	[681053]
Compensation: Portion of profit from AI company	Owner AI Company	[23 12 6 7 3]
Compensation: Portion of profit from AI company	Owner AI Company	[44743]]

Table 21. Contingency table for the secondary variable of interest (Fair compensation) and dependent variables on a 5-point Likert scale strongly disagree [(SD, leftmost number in bracket), disagree (D), neutral (N), agree (A), and strongly agree (SA, rightmost number in bracket)]. Outer brackets indicate the start and end of each contingency table, and the inner brackets indicate the start and end of a row in the table.

Secondary Variable (Categorical)	Dependent Variable (Likert)	Contingency Table [SD D N A SA]
Compensation: Tax	Required Disclosure	[[0 0 0 4 2]
Compensation: None listed	Required Disclosure	[107727]
Compensation: No profit needed but no profit for companies	Required Disclosure	[2 4 13 28 56]
Compensation: Flat fee	Required Disclosure	[2422619]
Compensation: Donate art to train models	Required Disclosure	[3 8 8 27 35]
Compensation: No profit needed but no profit for anyone	Required Disclosure	[0211014]
Compensation: Other	Required Disclosure	[02422]
Compensation Portion from users derivatives	Required Disclosure	[0111316]
Compensation: Portion of profit from anyone	Required Disclosure	[216914]
Compensation: Portion of profit from AI company	Required Disclosure	[0 0 5 17 29]
Compensation: Portion of profit from AI company	Required Disclosure	[32836]]
Compensation: Tax	AI Positive for Art	[[0 1 2 1 2]]
Compensation: None listed	AI Positive for Art	[17 8 12 2 3]
Compensation: No profit needed but no profit for companies	AI Positive for Art	[14 21 34 17 17]
Compensation: Flat fee	AI Positive for Art	[3 9 20 13 8]
Compensation: Donate art to train models	AI Positive for Art	[1 1 7 29 42]
Compensation: No profit needed but no profit for anyone	AI Positive for Art	[62694]
Compensation: Other	AI Positive for Art	[30502]
Compensation Portion from users derivatives	AI Positive for Art	[38893]
Compensation: Portion of profit from anyone	AI Positive for Art	[47876]
Compensation: Portion of profit from AI company	AI Positive for Art	[8 10 16 11 6]
Compensation: Portion of profit from AI company	AI Positive for Art	[12667]]
Compensation: Tax	AI Threat to Art	[[0 1 4 1 0]]
Compensation: None listed	AI Threat to Art	[2 2 7 11 20]
Compensation: No profit needed but no profit for companies	AI Threat to Art	[3 16 15 43 26]
Compensation: Flat fee	AI Threat to Art	[5 8 6 22 12]
Compensation: Donate art to train models	AI Threat to Art	[10 13 14 20 23]
Compensation: No profit needed but no profit for anyone	AI Threat to Art	[254124]
Compensation: Other	AI Threat to Art	[02521]
Compensation: Portion from users derivatives	AI Threat to Art	[0531310]
Compensation: Portion of profit from anyone	AI Threat to Art	[355811]
Compensation: Portion of profit from AI company	AI Threat to Art	[0791817]
Compensation: Portion of profit from AI company	AI Threat to Art	[31855]]

Table 22. Contingency table for the secondary variable of interest (Fair compensation) and dependent variables on a 5-point Likert scale strongly disagree [(SD, leftmost number in bracket), disagree (D), neutral (N), agree (A), and strongly agree (SA, rightmost number in bracket)]. Outer brackets indicate the start and end of each contingency table, and the inner brackets indicate the start and end of a row in the table.

Secondary Variable (Categorical)	Dependent Variable (Likert)	Contingency Table [SD D N A SA]
Gender Male	Owner AI User	[[36 54 61 62 60]
Gender Female	Owner AI User	[47 39 29 25 21]
Gender Non-binary	Owner AI User	[45473]]
Gender Male	Owner Artist	[[23 66 63 63 57]
Gender Female	Owner Artist	[18 43 40 32 28]
Gender Non-binary	Owner Artist	[27752]]
Gender Male	Owner AI Company	[[71 59 60 43 40]
Gender Female	Owner AI Company	[65 41 20 23 12]
Gender Non-binary	Owner AI Company	[98231]]
Gender Male	Required Disclosure	[[6 15 35 95 122]
Gender Female	Required Disclosure	[6 7 17 45 86]
Gender Non-binary	Required Disclosure	[1 2 2 6 12]]
Gender Male	AI Positive for Art	$[[21 \ 41 \ 80 \ 68 \ 62]$
Gender Female	AI Positive for Art	[35 26 38 29 33]
Gender Non-binary	AI Positive for Art	[4 2 6 6 5]]
Gender Male	AI Threat to Art	[[13 42 49 92 76]
Gender Female	AI Threat to Art	[12 20 28 51 50]
Gender Non-binary	AI Threat to Art	[3 3 2 12 3]]

Table 23. Contingency table for the secondary variable of interest (Gender) and dependent variables on a 5-point Likert scale strongly disagree [(SD, leftmost number in bracket), disagree (D), neutral (N), agree (A), and strongly agree (SA, rightmost number in bracket)]. Outer brackets indicate the start and end of each contingency table, and the inner brackets indicate the start and end of a row in the table.

	Strongly Disagree	Disagree	Neutral	Agree	Strongly Agree
Strongly Disagree	1	0	3	2	22
Disagree	3	4	9	29	20
Neutral	3	6	41	17	12
Agree	11	29	59	37	18
Strongly Disagree	42	29	12	18	27

Table 24. Vertical side of table represents AI as a threat to the art workforce and the horizontal side of the table represents AI as a positive development for the field of art. Contingency table for the AI positive development for art and AI threat to art workforce on a 5-point Likert scale strongly disagree [(SD, leftmost number in bracket), disagree (D), neutral (N), agree (A), and strongly agree (SA, rightmost number in bracket)]. Outer brackets indicate the start and end of each contingency table, and the inner brackets indicate the start and end of a row in the table.

Variable	p-value	H Statistic	Degrees of Freedom
Artist	0.9873871802	0.0002499081613	1
Gender	0.01738441229	8.104362639	2
Art Practice	0.007501359367	28.5814306	13
AI Model Familiarity	0.9798888491	0.4306800685	4
Age	0.03938656365	8.345451383	3
Compensation	1.05E-16	98.58439653	10

Table 25. Results of the Kruskall-Wallis test for independence for the dependent variable (5-point Likert) AI art models are a positive development in the field of art. Strong evidence follows a threshold of a p-value less than 0.05.

Variable	p-value	H Statistic	Degrees of Freedom
Artist	0.5445539432	0.3671644759	1
Gender	0.5726378558	1.115003553	2
Art Practice	0.9024842342	6.993538631	13
AI Model Familiarity	0.4531083849	3.665876796	4
Age	0.1005912351	6.237926759	3
Compensation	0.04021463347	19.003785	10

Table 26. Results of the Kruskall-Wallis test for independence for the dependent variable (5-point Likert) AI models are a threat to art workers. Strong evidence follows a threshold of a p-value less than 0.05.

Variable	p-value	H Statistic	Degrees of Freedom
Artist	0.8660551636	0.02845002072	1
Gender	0.326366829	2.239466576	2
Art Practice	0.8988829186	7.062863624	13
AI Model Familiarity	7.67E-05	24.08859461	4
Age	0.1962046718	4.686999195	3
Compensation	0.001618196457	28.29622161	10

Table 27. Results of the Kruskall-Wallis test for independence for the dependent variable (5-point Likert) model creators should be required to disclose in detail what art & images they use to train their AI models. Strong evidence follows a threshold of a p-value less than 0.05.

Variable	p-value	H Statistic	Degrees of Freedom
Artist	0.795701369	0.06703661173	1
Gender	5.41E-05	19.65071632	2
Art Practice	0.1586078361	17.97141505	13
AI Model Familiarity	0.1628188729	6.531460606	4
Age	0.4668168207	2.547225387	3
Compensation	5.36E-14	84.94217137	10

Table 28. Results of the Kruskall-Wallis test for independence for the dependent variable (5 point Likert), if an AI art model was used by someone else to produce artwork recognizably in your style (e.g., in the style of Van Gogh) that work and its derivatives, should be considered the property of the person who used the AI model to generate the artwork. Strong evidence follows a threshold of a p-value less than 0.05.

Variable	p-value	H Statistic	Degrees of Freedom
Artist	0.2607376687	1.264836076	1
Gender	0.2515206604	2.760460289	2
Art Practice	0.05775284946	21.84857601	13
AI Model Familiarity	0.2406398118	5.489660662	4
Age	0.261387791	4.000707054	3
Compensation	0.3765939846	10.75907326	10

Table 29. Results of the Kruskall-Wallis test for independence for the dependent variable (5 point Likert) If an AI art model was used by someone else to produce artwork recognizably in your style (e.g., in the style of Van Gogh and you are Van Gogh) that work and its derivatives should be considered the property of the artist. Strong evidence follows a threshold of a p-value less than 0.05.

Variable	p-value	H Statistic	Degrees of Freedom
Artist	0.3626709363	0.8286232383	1
Gender	0.0005455491796	15.027435	2 2
Art Practice	0.0004109645224	37.0224258	13
AI Model Familiarity	4.31E-06	30.27078455	4
Age	0.4650478321	2.557169371	3
Compensation	1.34E-07	51.62344111	10

Table 30. Results of the Kruskall-Wallis test for independence for the dependent variable (5 point Likert), if an AI art model was used by someone else to produce artwork recognizably in your style (e.g., in the style of Van Gogh) that work and its derivatives, should be considered the property of the AI model creators. Strong evidence follows a threshold of a p-value less than 0.05.

Variable	p-value	Statistic	Null mean	Null SD	Z-score
Person of color	0.00206563	243	208.5620609	11.17886095	3.08063042
Professional Artist	0.08792146	472	448.8618267	13.55912215	1.706465436
Purchased Art	0.82483924	855	856.9180328	8.666129548	-0.2213251921
Used AI art	0.00000000	603	489.6674473	13.59406494	8.336914175

Table 31. Results of the Cochran-Armitage test for independence for the dependent variable (5-point Likert) AI art models are a positive development in the field of art. Strong evidence follows a threshold of a p-value less than 0.05.

Variable	p-value	Statistic	Null mean	Null SD	Z-score
Person of color	0.27332660	254	242.6042155	10.40298712	1.09543388
Professional Artist	0.33653136	510	522.1264637	12.61804523	-0.9610413879
Purchased Art	0.47302764	991	996.7868852	8.064652959	-0.7175615956
Used AI art	0.00031337	524	569.5925059	12.6505628	-3.60399032

Table 32. Results of the Cochran-Armitage test for independence for the dependent variable (5-point Likert) AI models are a threat to art workers. Strong evidence follows a threshold of a p-value less than 0.05.

Variable	p-value	Statistic	Null mean	Null SD	Z-score
Person of color	0.97821917	293	293.236534	8.663735458	-0.0273016136
Professional Artist	0.08842447	649	631.0960187	10.50846306	1.703767826
Purchased Art	0.22323397	1213	1204.819672	6.716342048	1.217973684
Used AI art	0.06462021	669	688.4683841	10.53554409	-1.847876475

Table 33. Results of the Cochran-Armitage test for independence for the dependent variable (5-point Likert) model creators should be required to disclose in detail what art & images they use to train their AI models. Strong evidence follows a threshold of a p-value less than 0.05.

Variable	p-value	Statistic	Null mean	Null SD	Z-score
Person of color	0.00746442	214	182.2763466	11.85761676	2.675381911
Professional Artist	0.98389084	392	392.2903981	14.38240218	-0.02019121164
Purchased Art	0.15992987	736	748.9180328	9.192317846	-1.405307454
Used AI art	0.00001229	491	427.9531616	14.41946662	4.372341923

Table 34. Results of the Cochran-Armitage test for independence for the dependent variable (5 point Likert), if an AI art model was used by someone else to produce artwork recognizably in your style (e.g., in the style of Van Gogh) that work and its derivatives, should be considered the property of the person who used the AI model to generate the artwork. Strong evidence follows a threshold of a p-value less than 0.05.

Variable	p-value	Statistic	Null mean	Null SD	Z-score
Person of color	0.00037047	237	198.4355972	10.83186977	3.560272014
Professional Artist	0.59775878	434	427.0679157	13.13824781	0.5276262413
Purchased Art	0.74883816	818	815.3114754	8.397133403	0.3201717135
Used AI art	0.08222217	443	465.8922717	13.17210597	-1.737935582

Table 35. Results of the Cochran-Armitage test for independence for the dependent variable (5 point Likert) If an AI art model was used by someone else to produce artwork recognizably in your style (e.g., in the style of Van Gogh and you are Van Gogh) that work and its derivatives should be considered the property of the artist. Strong evidence follows a threshold of a p-value less than 0.05.

Variable	p-value	Statistic	Null mean	Null SD	Z-score
Person of color	0.00001507	188	137.030445	11.77770463	4.327630607
Professional Artist	0.02548492	263	294.9133489	14.28547474	-2.233971885
Purchased Art	0.18814356	551	563.0163934	9.130367983	-1.316090815
Used AI art	0.68942716	316	321.7236534	14.32228939	-0.3996325755

Table 36. Results of the Cochran-Armitage test for independence for the dependent variable (5 point Likert), if an AI art model was used by someone else to produce artwork recognizably in your style (e.g., in the style of Van Gogh) that work and its derivatives, should be considered the property of the AI model creators. Strong evidence follows a threshold of a p-value less than 0.05.