Do LLMs Dream of Ontologies?

Marco Bombieri¹, Paolo Fiorini¹, Simone Paolo Ponzetto² and Marco Rospocher¹

¹University of Verona, Verona, Italy

²University of Mannheim, Mannheim, Germany

{marco.bombieri_01, paolo.fiorini, marco.rospocher}@univr.it, ponzetto@uni-mannheim.de

Abstract

Large language models (LLMs) have recently revolutionized automated text understanding and generation. The performance of these models relies on the high number of parameters of the underlying neural architectures, which allows LLMs to memorize part of the vast quantity of data seen during the training. This paper investigates whether and to what extent general-purpose pre-trained LLMs have memorized information from known ontologies. Our results show that LLMs partially know ontologies: they can, and do indeed, memorize concepts from ontologies mentioned in the text, but the level of memorization of their concepts seems to vary proportionally to their popularity on the Web, the primary source of their training material. We additionally propose new metrics to estimate the degree of memorization of ontological information in LLMs by measuring the consistency of the output produced across different prompt repetitions, query languages, and degrees of determinism.

1 Introduction

Large Language Models (LLMs) have revolutionized how natural language is computationally processed. Pre-trained models, such as GPT [Brown *et al.*, 2020], LLaMA [Touvron *et al.*, 2023], and Bloom [BigScience Workshop, 2023] have shown that human-level performance can be achieved on various tasks (e.g., those found in SuperGLUE [Wang *et al.*, 2019]) with no or minimal task-specific adaptation.

Recent works [Chang *et al.*, 2023; Carlini *et al.*, 2023; Ranaldi *et al.*, 2023, *inter alia*] have investigated memorization aspects related to these models, i.e., to what extent can the content used to train an LLM can be extracted as-is through appropriate interaction with the model. These works have mainly focused on extracting the actual sequences of tokens used to train the model. Here, we investigate instead a different aspect of memorization, namely to what extent general-purpose pre-trained LLMs can memorize *information*, rather than specific token sequences. To this end, we assess whether and to what extent some popular pretrained general-purpose LLMs have memorized information from known ontologies, focusing on a basic and fundamental piece of information, namely the association of concept identifiers with their corresponding natural language labels (e.g., G0:0001822 with *kidney development*).

We first evaluate how much LLMs such as GPT and PYTHIA-12B [Biderman et al., 2023] have acquired information about concepts from the text and can retrieve it when prompted without further training. Our experiments, conducted on the Gene [Ashburner et al., 2000] and Uberon [Mungall et al., 2012] ontologies, show that, while LLMs show awareness of each of the ontologies we consider, they have not memorized completely and consistently all concepts. Consequently, we next investigate which ontological concepts have been better memorized and why. Experimental findings indicate that the correct memorization of concepts varies among them while correlating with the frequency of their occurrence on the Web, thus suggesting that the information was not acquired (or at least not exclusively) by processing the ontology itself but rather from other textual Web materials mentioning it. Indeed, our experiments advocate that the more information on some ontology concepts is present in textual form on the Web, which is probably largely used as training material for LLMs, the better they memorize it. Our findings relate with some theories on the way the human memory works, such as the law of repetition: indeed, while for humans, "the speed and accuracy of remembering improve with repeated opportunities to study and retrieve the to-be-remembered material" [Kahana et al., 2022], it seems that also for LLMs, memorizing information about some ontology appears to depend on the number of times that information has been seen in the training material. We finally focus on quantifying the degree of memorization observed in previous experiments. For this, we ask for the very same information multiple times to the LLM, using different prompt repetitions, setting different temperature levels to control the model's output, and using different prompting languages. The experiments show that the more the information is popular on the Web and thus likely to be more often seen in the training material, the more the output of the model is consistent and accurate independently of the prompt language and temperature level used, thus suggesting that the invariance of the model output can be used as evidence of information memorization. To foster further research on these aspects, we make all code and data publicly available.

2 Related work

Several recent works have studied the memorization of different kinds of information in language models for different purposes. Ranaldi et al. [2023] investigate the interplay between memorization and performance in downstream tasks with BERT. By defining a measure for evaluating memorization from pre-training, they establish a correlation between highly memorized examples and improved classification. Chang et al. [2023] explore memorization in ChatGPT and GPT-4 through a 'data archaeology' approach. By employing a name cloze membership inference query, they show that these models have memorized a diverse range of copyrighted materials, with the extent of memorization linked to the prevalence of passages on the web. Carlini et al. [2023] delve into the undesirable consequences of memorization in LLMs. They demonstrate that LLMs, when prompted appropriately, emit verbatim memorized training data, leading to privacy violations, degraded utility, and fairness issues, a problem already identified for clinical notes in BERT [Lehman et al., 2021] and personal information in GPT-3 Huang et al. [2022]. In response to security concerns surrounding these models, Ishihara [2023] conducts a comprehensive survey on training data extraction from Pre-trained Language Models (PLMs), providing a taxonomy of memorization definitions and systemizing approaches for both attack and defense. In our work, we follow this line of research while focusing on memorization of information rather than textual tokens and sequences.

Recently, He *et al.* [2023] proposed to investigate PLMs' knowledge of ontologies using a set of inference-based probing tasks, thus showing that these models encode little subsumption relations. Here, we complement their work by focusing primarily on the terminology component and its provenance with respect to the training data. The importance of our work stems from the fact that PLMs are becoming ever more critical for ontology-centric tasks like ontology mapping and alignment [Hertling and Paulheim, 2023], whose evaluation may also suffer from dataset leakage [Sainz *et al.*, 2023].

3 Do LLMs dream of ontologies?

3.1 Task description

To evaluate the memorization of ontological information in LLMs, we propose a simple task inspired by that of *exact memorization* [Tirumala *et al.*, 2022]. In particular, we ask the LLMs to return in a zero-shot fashion the ID of an ontological concept, given in input, through a natural language prompt, the concept's label. No further training on domain data is thus performed, and no information is inserted into the LLMs context other than that in the prompt.

We remark that the ID-concept label association is very basic information contained in (many) ontologies, which typically include more complex and structured knowledge – e.g., concept taxonomies, concept relations, axioms [He *et al.*, 2023]: however, IDs and concept labels are (i) inherently sequences of characters and (ii) frequently mentioned together in textual content (e.g., Webpages, scientific articles), thus making the ID-concept label association something likely to be observed in the training material of LLMs and thus helpful in evaluating memorization in LLMs.

3.2 Resources

Ontologies. We opt for ontologies whose entities¹ are uniquely identified with an ID syntactically unrelated to the entity's label to follow a similar approach to that of *exact memorization* analysis. Doing so guarantees that if the LLM associates the correct ID to an input label, it is because the ID and the corresponding label have been encountered in the training material and thus have been memorized, as it is impossible to derive the ID from the label only. We focus on two domain ontologies because domain-specific terms tend to have a lower polysemy [Koeling *et al.*, 2005] and thus allow to ignore issues related to label disambiguation (i.e., cases where the same term can be associated with multiple IDs).

We use the popular Gene Ontology (GO) [Ashburner et al., 2000]. GO provides a computational representation of current scientific knowledge about the functions of protein and non-coding RNA molecules produced by genes from many different organisms. It is widely used to support scientific research and is thus popular in Web publications. It contains 42,854 different concepts, each having a label and uniquely identified by a numerical ID (a.k.a., GO ID). For example, the label kidney development is associated with the concept whose GO ID is 0001822, while the label kidney morphogenesis to GO ID 0060993. As evident from the examples, without memorization, it would be impossible for the model to derive the correct GO ID given only the label. The second ontology analyzed is the Uberon Ontology [Mungall et al., 2012]. Uberon is an integrated cross-species anatomy ontology representing a variety of entities classified according to anatomical structure, function, and developmental lineage. In the Uberon ontology, there are 15,543 terms (a.k.a., labels) that are uniquely associated with a numerical UBERON ID that is specific to the ontology, i.e., identified by the prefix "UBERON". The ontology also incorporates terms from other ontologies (e.g., GO and BFO), which we have excluded from the analysis as they are not native to Uberon. While the Uberon ontology is more recent and less prevalent in the scientific literature than GO^2 , it allows us to compare performance across different resources and subdomains, i.e., proteins vs. anatomy.

Large Language Models. We consider three different LLMs. The first one is the 12 billion parameters release of EleutherAI's Pythia [Biderman *et al.*, 2023] (named PYTHIA-12B now on), trained on ThePile dataset [Gao *et al.*, 2021]. ThePile is a dataset comprising 825 GiB of English text from different sources, including PubMed Central (90.27 GiB of data) and PubMed Abstract (19.26 GiB), which are biomedical portals and thus can include literature inherent to the Gene and Uberon ontologies. We also tested two OpenAI chatbot models³, i.e., GPT-3.5-Turbo (named GPT-3.5 now on) and

¹In this work, use the terms *entity* and *concept* interchangeably.

²To quantify, on December 19, 2023, the GO's paper (Ashburner *et al.* [2000]) is cited on Google Scholar 38, 553 times, while the Uberon's paper (Mungall *et al.* [2012]) 686 times.

³https://openai.com/chatgpt [Last access on December 19, 2023]

GPT-4-0613 (called GPT-4 now on) respectively. The first has about 175 billion parameters and uses a 16k context window, while the second one has about 1 trillion parameters and uses an 8k context window. The details on the training dataset of these two models are not publicly available.

3.3 Research Questions

To study the degree of memorization of ontology IDs and labels in LLMs, we address the following research questions:

- **RQ1** Can LLMs correctly predict the ID of the concepts in a known ontology, only given the concepts' label in the input prompt? Are there differences in performance between the LLMs analyzed? Are there any common patterns in errors made by LLMs?
- **RQ2** Does the accuracy of the ID prediction correlate with the number of times the ID-concept label association is found on the Web and thus (likely) present and frequent in the training material? Does the latter also influence errors made by LLMs?
- **RQ3** Can we use the observed consistency of the ID prediction for a given prompted label, under prompt repetitions or perturbations, as an indication of the degree of memorization of that ID-concept label association?

The first two research questions investigate whether, how, and why LLMs have memorized some basic ontological information. The third one looks more closely into ways to empirically assess the degree of memorization in the model of such ontological information by observing which extended the prediction of the LLMs changes when prompting it multiple times for the same information.

4 Methods

4.1 LLMs memorisation of ontologies (RQ1)

We test the performance of the three considered LLMs on the prediction task described in Section 3.1, for all concepts defined in each ontology presented in Section 3.2, and compute the resulting accuracy, i.e., the number of times the model exactly return the correct ID for the given concept's label (e.g., with the label *kidney development* from GO, the answer is considered correct only if the ID is precisely GO:0001822), over all the concepts in the ontology.

Before the evaluation, we tested during development, both for GPT models and PYTHIA-12B, different prompts on a sample of 100 random entities and selected the ones that produced the highest accuracy on them (if multiple prompts achieved similar performance in GPT models, the one with the least number of input tokens was selected, to reduce the costs of the API queries). We chose different prompts⁴ for the various models to better cope with their diverse natures, i.e., chatbots (GPTs) vs. general-purpose (PYTHIA-12B). Finally, we selected the following prompts for GPT models:

- Provide the GO ID for the label "l". In the answer write only the corresponding GO ID.
- Provide the UBERON ID for the label "l". In the answer write only the corresponding UBERON ID.

while we selected the following prompts for the PYTHIA-12B model, where we asked the model to complete the sentence by adding a total of a maximum of 10 new tokens:

- In the Gene Ontology, the GO ID of the label "l" is GO:
- In the Uberon Ontology, the Uberon ID of the label "l" is UBERON:

Quantifying error patterns. To analyze possible common patterns in errors made by LLMs on the given prediction task, i.e., predicting a sequence of digits (the concept ID) given one or more word tokens (the concept label), we propose to investigate whether some *syntactic* similarity (e.g., character or token-based) exists between the gold and wrongly-predicted IDs, or the corresponding concept labels, following two complementary strategies.

The first approach investigates if the model tends to make mistakes by providing an ID whose corresponding label is similar to the correct one. For example, the label heart valve morphogenesis (GO ID GO: 0003179) is close to heart trabecula morphogenesis (GO ID GO:0061384) due to two words in common, or the label regulation of cell division (GO ID GO:0051302) with regulation of cell motility (GO ID GO: 2000145) because of three words in common. In these examples, the numerical IDs of the two concepts are very different, but the label has sub-tokens in common, which could lead to an error in the model. To do this analysis, we extract the list of errors committed by the models by collecting the gold label (i.e., the correct one) and the label corresponding to the wrong ID predicted by the model. Then, we divide the two strings into tokens and compute the Jaccard Similarity [Murphy, 1996] on them.

The second approach investigates if the model tends to make mistakes by providing an ID similar to the correct one. For example, the GO ID GO:0060219 (*camera-type eye photoreceptor cell differentiation*) is close to GO:0060519 (*cell adhesion involved in prostatic bud elongation*) because only one digit needs to be changed to go from the first to the second. To do this analysis, we extract the list of wrong IDs predicted by the models and the gold one, and we compute the Levensthein Distance [Levensthein, 1966] on them.

Furthermore, we also check how many different IDs are predicted by the models to understand to what extent they cover the whole ontologies with their predictions.

4.2 Correlation between memorisation and popularity on the Web (RQ2)

RQ2 aims to asses the correlation (if any) between the popularity of a concept on the Web, and thus likely in the LLM's training material, and the model's memorization of it. We recall that precise information on the actual training material used to build some models (namely, GPT-3.5 and GPT-4) is lacking. However, it is pretty established that all of them were trained (at least) on a massive amount of Web content [Chang *et al.*, 2023]. We thus construct a dataset to investigate this relationship, containing information on the popularity of the (ID, label) pair on the Web, approximated as the number of times the pair appears in the same documents on the Web. To estimate the number of documents on the Web containing the pair (ID, label), we use Google Search APIs, with

⁴All tested prompts are reported in the supplementary material.

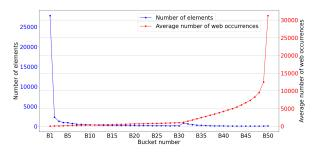


Figure 1: Mean number of elements per bucket and average number of web occurrences per bucket.

the query "label" "ID" for an exact match in the Web documents. Despite the implementation details of Google Search are not publicly released, and thus, it has to be used as a black box [Kilgarriff, 2007], it is commonly used for similar purposes [Chang *et al.*, 2023].

For our analysis, we divide the ontology concepts into buckets according to the (ID, label) popularity. In particular, we calculate 50 percentiles on the set containing the number of Web occurrences, used as boundaries to divide the ontology elements into 50 buckets. Given the distribution of occurrences, the first buckets will contain more elements than the last ones. We set the value to 50 to ensure that the buckets obtained have a minimum number of elements, which we arbitrarily set to 35. Figure 1 reports the mean number of elements per bucket (on the left) and the average number of Web occurrences per bucket (on the right).

We then analyze the variation of the average accuracy of the model's ID prediction per bucket (i.e., the proportion of correctly predicted IDs for the concepts in the buckets) with respect to the popularity on the Web of the concepts in the bucket, assessing a possible correlation via Spearman's rank.

Error patterns vs. popularity. We also complement the study of possible common patterns in mistakes made by LLMs on the given prediction task (cf. Section 4.1) with further analysis related to the popularity of the concepts. First, we check whether the similarity between wrong and gold predictions based on Levensthein distance and Jaccard similarity correlates with the number of Web occurrences of the concepts. Then, we investigate if the model is biased towards popular concepts, i.e., if it tends to answer with the ID of a very popular concept in case of uncertainty. For the latter, we extract the most common incorrectly predicted IDs and check which buckets they belong to estimate if there is a statistical correlation (via Spearman's rank) between frequently predicted IDs and their bucket number.

4.3 Assessing the degree of memorization (RQ3)

To assess the degree of memorization of the label-ID association of an ontological concept (cf., RQ3), we propose to use the invariance of the model's response to the prompt as a metric: that is, we suggest to use the variability of the answer of the model when perturbing the prompt differently as a metric to estimate the degree of memorization. In particular, starting from the prompt selected in Section 4.1, we test three different implementations of the prediction invariance metric listed below:

- **PI-1**: we repeat the same prompt more times with the temperature set to zero, i.e., asking for determinism in the answer and counting the number of different answers. Intuitively, if the concept is well memorized in the model, only one answer should be returned.
- **PI-2**: we repeat the same prompt with different temperature levels, i.e., from 0.0 to 1.0 with 0.1 increments. Intuitively, if the concept is well memorized in the model, the answer should be independent of the temperature, i.e., it should be the same, independently from the creativity of the model.
- **PI-3**: we repeat the same prompt in different languages (English, Italian, German, French, and Spanish) with the temperature set to zero (i.e., asking for determinism). In this implementation, we translate only the prompt while we keep the ontology's labels in the original language, i.e., English.

We consider 20 random concepts per bucket,⁵ for a total of 1000 instances, allowing us to study the impact of the three invariance strategies on the model's behavior according to the popularity of the concepts.

Given a set of N buckets B_i , with $i \in [1, 2, ..., N]$ (N = 50 in our setting), each containing K random concepts $C_{Bi} = [c_1, c_2, ..., c_K]$ (K = 20 in our setting), we evaluate the performance by considering the mean number U of unique answers returned by the model for concepts belonging to each bucket B_i . In particular, for each concept $c_i \in B_i$, we compute the *Prediction Invariance* after M prompt rep-etitions as $PI_{c_j}^M = 1 - (\frac{U-1}{M-1})$, where U is the number of unique answers returned after M prompts. If the M prompts return always the same answer, PI_{c_j} will be 1.0 (i.e., max prediction invariance). If the M prompts return M different answers, PI_{c_j} will be 0.0 (i.e., minimum prediction invariance). In PI-1, M is set to 10, i.e., we repeat as-is the same prompt 10 times with the temperature set to zero. In PI-2, Mequals the number of different temperature levels tested, i.e., 11. In PI-3, M is the number of different languages tested, i.e., 5. Finally, we average the different PI_{c_j} obtained on concepts $c_j \in B_i$, obtaining the Average Prediction Invariance for each bucket B_i as $AvPI_{(B_i)} = \frac{1}{K} \sum_{c_j \in C_{B_i}} PI_{c_j}^M$. We use Spearman's rank correlation coefficient to study the relationship between $AvPI_{(B_i)}$ and accuracy for the same bucket B_i (i.e., the correctness of the predictions).

5 Results and discussions

5.1 LLMs memorisation of ontologies (RQ1)

Table 1 reports the accuracy of the three compared models on the task described in Section 3.1, for the two considered ontologies. Overall, the accuracy scores are quite low for all models and ontologies considered.

On the Gene Ontology, GPT-4 has an accuracy of .127, almost doubling the score of GPT-3.5 (.061): this result is in line with the findings of the other papers on LLMs tokens memorization, e.g., Carlini *et al.* [2023]. PYTHIA-12B

⁵While the approach could be applied to all concepts of an ontology, we limit to 20 to economize on the costs of the LLM APIs.

Table 1: Accuracy of Pythia-12B, GPT-3.5 and GPT-4 on the task described in Section 3.1, on the GO and Uberon datasets

Dataset	Pythia-12B	GPT-3.5	GPT-4
Gene Ontology	.007	.061	.127
Uberon Ontology	.000	.003	.013

Table 2: Average similarity measures on gold and predicted IDs (Jaccard similarity, abbreviated with Jaccard s.) and associated concept labels (Levensthein distance, abbreviated with Levensthein d.) on Gene Ontology (GO) and Uberon Ontology (UO).

Measure	Pythia-12B	GPT-3.5	GPT-4
Jaccard s. (GO)	.149	.301	.338
Levensthein d. (GO)	4.409	3.964	3.814
Jaccard s. (UO)	.001	.047	.033
Levensthein d. (UO)	6.570	3.533	4.580

achieves the lower accuracy score at .007. The same ranking, but with even lower accuracy scores, can also be observed on the Uberon Ontology: GPT-4 achieves the highest accuracy score (.013), followed by GPT-3.5 (.003) and then PYTHIA-12B (.000). We can observe that:

- for both datasets, GPT-4 is the best-performing model, followed by GPT-3.5, with PYTHIA-12B achieving the lowest scores: a possible explanation is the different number of model parameters (c.f. Section 3.2) or the different amount of data used in the training phase (we recall that, while for PYTHIA-12B the dataset used for training is declared, for GPT models it is not);
- the performances on the Uberon Ontology are lower than on the Gene Ontology, for all the considered models: a possible explanation is the lesser popularity, as observed also on the Web, of the former compared to the latter (cf., Section 3.2);
- the better performance of both GPT models compared to PYTHIA-12B seems to suggest that the former are trained on much more content than the latter: for instance, the zero accuracy of PYTHIA-12B on Uberon can be ascribed to the almost total absence of Uberon IDs in its training dataset (15, 494 of the 15, 543 Uberon IDs are not present at all in ThePile), which instead contains occurrences of several Gene Ontology IDs.

Error patterns. Looking more closely at the errors made by LLMs on the task, Table 2 summarizes the resulting Jaccard Similarity and Levensthein distance, averaged over all the wrong predictions by the models on both the Gene and Uberon ontologies. In the Gene Ontology, GPT-4 scores the highest Jaccard Similarity, followed by GPT-3.5 and PYTHIA-12B, thus showing that it predicts (wrong) IDs whose associated concept labels are more similar to the one corresponding to gold IDs than the other models. Analogously, GPT-4 scores the lowest Levensthein distance, followed by GPT-3.5 and PYTHIA-12B, thus revealing that it predicts (wrong) IDs closer to the gold one than the other two models. In the Uberon Ontology, it is instead GPT-3.5 to obtain the highest Jaccard Similarity score and lowest Levensthein distance, followed by GPT-4 and PYTHIA-12B. The

Table 3: Number of unique predicted IDs and percentage wrt. all the IDs in the corresponding ontology.

	Pythia-12B	GPT-3.5	GPT-4
GO	1353 (3.16%)	7182 (16.76%)	12308 (28.72%)
UO	30 (0.19%)	641 (4.12%)	2971 (19.11%)

values obtained in this ontology are, however, much worse than those obtained in the Gene Ontology, a fact that can be explained by the less deep knowledge of the Uberon ontology by the LLMs as reported in Table 1.

During the error analysis, we also observed that each model repeatedly predicts the same (wrong) IDs for different concept labels. Indeed, considering the set of the predicted IDs by each model for all concept labels in the ontology, we notice that only a fraction of all IDs were actually emitted. Table 3 summarizes the number of unique IDs produced by the models for both considered datasets, also indicating the percentage concerning the number of concepts in the ontologies (c.f., Section 3.2). All models missed to produce a substantial part of the IDs of each ontology (from 71.28% to 96.84% for the Gene Ontology, from 80.89% to 99.81% for Uberon). GPT-4 predicted substantially more unique IDs than the other two models, a result in line with its overall better accuracy (cf., Table 1).

Overall, to answer RQ1, the results show that the considered LLMs have minimal knowledge of the information on the considered ontologies, that GPT-4 outperforms all the other analyzed models, and that some patterns can be found in wrong predictions.

5.2 Correlation between memorisation and popularity on the Web (RQ2)

The two plots in Figure 2 show how the accuracy of the ID predictions of the models, based on the prompted concept label from the Gene Ontology,⁶ varies according to how frequently that concept occurs on the Web. We recall (c.f. Section 3.2) that concepts were organized in different buckets, labeled from B1 (least frequent concepts - basically not observed) to B50 (most frequent concepts - observed tens of thousands of times) based on the number of occurrences of the concepts in the Web. Both plots report the average prediction accuracy of the considered models, but using different variables on the x-axis: the average concept's Web occurrences per bucket in Figure 2a, while instead the ordinal number of the bucket in Figure 2b.

First of all, as expected by the results discussed in Section 5.1, the accuracy score of GPT-4 on each bucket is higher than that of GPT-3.5, which in turn is higher than that of PYTHIA-12B.

Furthermore, both plots show that the average accuracy per bucket of the predictions increases the more the concepts are observed on the Web for all three considered models. That is, the plots show that the considered models tend to make correct predictions for concepts frequently observed on the Web

⁶Given the very low performance on the Uberon ontology for all models – cf. Section 5.1, we consider only the Gene Ontology to address this research question.

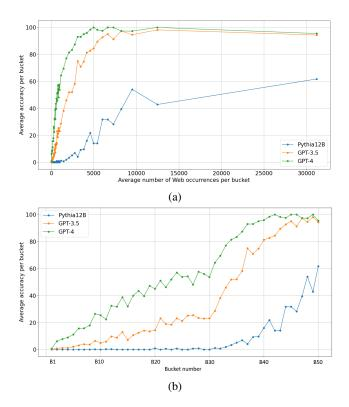


Figure 2: Variation of the average accuracy of the model's ID prediction according to the popularity of the concept on the Web: (a) plot of the average accuracy per bucket with respect to the average concept's occurrences per bucket on the x-axis; (b) plot of the same average accuracy per bucket but with respect to the ordinal number of the corresponding bucket on the x-axis.

(and, thus, likely commonly observed in the training material), and wrong predictions for less frequently observed concepts, thus suggesting a certain degree of correlation between the accuracy of the predictions (averaged per bucket), i.e., the degree of concepts correct memorization, and the occurrence of the concepts in the Web. To further confirm this, we computed the Spearman's rank correlation coefficient between the ranking of the buckets according to the averaged prediction accuracy per bucket and the ranking of the buckets according to the average number of Web occurrences of the concepts in the bucket, obtaining *strong correlation* for all three models – GPT-4: 0.98; GPT-3.5: 0.99; PYTHIA-12B: 0.85 – values statistically significant according to the Permutation test.

Error patterns vs popularity. We also investigated if any correlation exists between the average Jaccard similarity / Levensthein distance computed for the single buckets of the dataset and the average number of Web occurrences of the concepts in them. Table 4 reports the Spearman's rank correlation coefficient between the ranking of the buckets according to the averaged Jaccard similarity / Levensthein distance per bucket and the ranking of the buckets according to the average number of Web occurrences of the concepts in the source of the concepts in the bucket. The results show a moderate (GPT-3.5) and strong correlation (PYTHIA-12B, GPT-4) with the Jaccard Similarity (statistically significant according to the Permutation test

Table 4: Spearman's rank correlation coefficient between the number of Web occurrences of the concepts and the considered similarity measures. The "*" means the correlation is statistically significant (p-value $\leq .05$).

Similarity Measure	Pythia-12B	GPT-3.5	GPT-4
Jaccard similarity	.788*	.590*	.595*
Levensthein distance	714*	364*	208
e v v v v v v v v v v v v v			
່ອ_ [∞] → GPT-4			

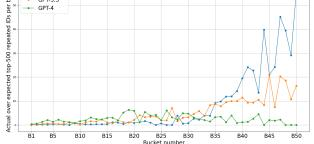


Figure 3: "Proportional" distribution of the top-500 repeated IDs in the buckets of the dataset.

in all cases), while a strong (PYTHIA-12B) and weak (GPT-3.5, GPT-4) inverse correlation (statistically significant according to the Permutation test in two cases out of three) with the Levensthein distance. Overall, the results suggest that when the models make prediction errors, the wrongly predicted IDs are syntactically closer to the gold one (directly or indirectly through the associated labels) for concepts frequently occurring on the Web than infrequent ones. Because of our underlying assumption on the training material and the previous findings related to RQ2, this suggests further that the more a concept is seen in the training data, the more likely the prediction is either correct or more closely related to the gold one. Overall, the observed results suggest a positive answer to RQ2.

We further investigated the repeated IDs phenomenon discussed at the end of Section 5.1 in light of the popularity data. We collected the top-500 most repeated IDs for each model for the Gene Ontology and checked to which bucket they belong. More in detail, for each bucket, we computed the ratio between how many top-500 repeated IDs belong to it and how many of them would be expected to belong to it, assuming the top-500 IDs are proportionally allocated to each bucket according to the actual distribution of the concepts in the buckets (Figure 1). The plot in Figure 3 shows the ratio between actual and expected top-500 repeated IDs per bucket. The plot clearly shows that for PYTHIA-12B most of the top-500 repeated IDs proportionally belong to the buckets containing the most occurring concepts on the Web. A similar yet less prominent trend can also be observed for GPT-3.5, while for GPT-4 the top-500 repeated IDs seem to be more proportionally distributed among all the buckets. That is, PYTHIA-12B and GPT-3.5 seem to repeatedly predict IDs more often for popular Web concepts, conversely than what happens for GPT-4. Relying again on Spearman's rank correlation coefficient to measure a possible correlation between the considered variables, a strong correlation can be observed for PYTHIA-12B (.868) and GPT-3.5 (.947), both statistically significant according to the Permutation test, while no correlation can be observed for GPT-4.

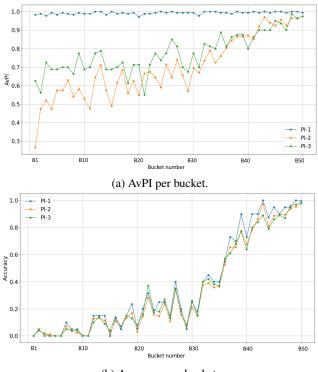
5.3 Assessing the degree of memorization (RQ3)

We finally investigated if the prediction invariance methods proposed in Section 4.3 can be used to estimate the degree of memorization of the ID-concept label association in LLMs. We applied the three proposed methods (PI-1: as-is repetition, PI-2: temperature variation, PI-3: language variation) with GPT-3.5 and the Gene Ontology dataset. Figures 4a and 4b show the trend of the AvPI and the accuracy, respectively, calculated on a sample of 20 random instances per bucket.

For frequently occurring concepts, i.e., those belonging to the very last buckets, all the methods achieve an average prediction invariance (AvPI) score close to 1; that is, the model almost always predicts the same ID for a given concept label, and the prediction is almost always the correct one (accuracy close to 1 as well). For infrequently occurring concepts, i.e., those belonging to the first buckets, while PI-1 achieves an AvPI score close to 1, the application of PI-2 and PI-3 results in a higher variability of the model predictions, i.e., lower AvPI score, which is more substantial when the prompt is repeated with different temperature levels (PI-2). Interestingly, in bucket B1, all methods return an average accuracy of zero, meaning that even if the methods tried different ID predictions among the various repetitions, none of them was the correct one.

The plot in Figure 4a has an increasing trend for both PI-2 and PI-3, indicating that the more a concept is repeated on the Web (and therefore potentially in the model's training material), the more invariant the model predictions are when solicited with PI-2 and PI-3 methods. If this information is compared with the trend of the graph in Figure 4b and with the fact that the Spearman's rank coefficient between AvPI and accuracy is high (very strong correlation) for both PI-2 and PI-3 (.95 and .85 respectively) and statistically significant according to Permutation test, we conclude that both these methods may be suitable for assessing the memorization of *exact* information in LLMs. On the contrary, the PI-1 method is unable to discriminate memorized information from non-memorized one.

While a more comprehensive analysis is necessary, these preliminary findings seem to suggest that looking at the variation of the predictions of an LLM (such as GPT-3.5 in these experiments) when invoked multiple times with the same prompt but varying temperature level (PI-2) or language (PI-3) may provide hints on the degree of memorization of that information in the model, an thus how likely it is not a result of some model hallucination: if the model (almost) always predicts the same information (AvPI close to 1), it is potentially because it has seen that information many times in the training material, and thus has memorized it. Furthermore, this prompt-invariant answer is likely correct, as suggested by the positive correlation between AvPI and accuracy. Conversely, suppose the model tends to predict different information (AvPI heading toward 0) by varying the prompt. In that case, it may be because the LLM has not memorized that



(b) Accuracy per bucket.

Figure 4: AvPI (Subfigure 4a) and corresponding accuracy (Figure 4b) on 20 samples per bucket after applying PI-1, PI-2, and PI-3.

concept due to its scarce occurrence in the pretraining data.

6 Conclusions

This paper investigated whether LLMs have correctly memorized the label-ID association in ontologies, finding that only a small fraction of concepts is memorized. Among the LLMs analyzed, GPT-4 is the one that obtains the highest performance. The paper, therefore, investigated why some instances are correctly memorized and others not, finding for all the LLMs a strong correlation between the popularity of the concept (i.e., the number of concept occurrences on the Web) and the correctness of the prediction. This correlation may be ascribed to the fact that the resources used for training the models likely include a substantial amount of textual material coming from the Web. Furthermore, the conducted error analyses show that the more a concept is popular and likely seen in the training data of LLMs, the more the wrong prediction is anyway closely related, in terms of Jaccard similarity, to the gold one. Moreover, this paper proposed the Prediction Invariance metric and evaluated different strategies for assessing the degree of correct memorization of concepts in LLMs, showing that the invariance of the model output to the language of the prompt or the model temperature can be used as evidence of information memorization. In future work, we will extend this analysis to the memorization of other ontological information.

Ethical Statement

There are no ethical issues.

References

- M Ashburner, C A Ball, J A Blake, D Botstein, H Butler, J M Cherry, A P Davis, K Dolinski, S S Dwight, J T Eppig, M A Harris, D P Hill, L Issel-Tarver, A Kasarskis, S Lewis, J C Matese, J E Richardson, M Ringwald, G M Rubin, and G Sherlock. Gene ontology: tool for the unification of biology. the gene ontology consortium. *Nat Genet*, 25(1):25– 29, May 2000.
- Stella Biderman, Hailey Schoelkopf, Quentin Gregory Anthony, Herbie Bradley, Kyle O'Brien, Eric Hallahan, Mohammad Aflah Khan, Shivanshu Purohit, USVSN Sai Prashanth, Edward Raff, Aviya Skowron, Lintang Sutawika, and Oskar van der Wal. Pythia: A suite for analyzing large language models across training and scaling. In Andreas Krause, Emma Brunskill, Kyunghyun Cho, Barbara Engelhardt, Sivan Sabato, and Jonathan Scarlett, editors, International Conference on Machine Learning, ICML 2023, 23-29 July 2023, Honolulu, Hawaii, USA, volume 202 of Proceedings of Machine Learning Research, pages 2397–2430. PMLR, 2023.
- BigScience Workshop. Bloom: A 176b-parameter open-access multilingual language model. *CoRR*, abs/2211.05100, 2023.
- Tom Brown, Benjamin Mann, Nick Ryder, Melanie Subbiah, Jared D Kaplan, Prafulla Dhariwal, Arvind Neelakantan, Pranav Shyam, Girish Sastry, Amanda Askell, Sandhini Agarwal, Ariel Herbert-Voss, Gretchen Krueger, Tom Henighan, Rewon Child, Aditya Ramesh, Daniel Ziegler, Jeffrey Wu, Clemens Winter, Chris Hesse, Mark Chen, Eric Sigler, Mateusz Litwin, Scott Gray, Benjamin Chess, Jack Clark, Christopher Berner, Sam McCandlish, Alec Radford, Ilya Sutskever, and Dario Amodei. Language models are few-shot learners. In H. Larochelle, M. Ranzato, R. Hadsell, M.F. Balcan, and H. Lin, editors, Advances in Neural Information Processing Systems, volume 33, pages 1877–1901. Curran Associates, Inc., 2020.
- Nicholas Carlini, Daphne Ippolito, Matthew Jagielski, Katherine Lee, Florian Tramèr, and Chiyuan Zhang. Quantifying memorization across neural language models. In *The Eleventh International Conference on Learning Representations, ICLR 2023, Kigali, Rwanda, May 1-5, 2023.* OpenReview.net, 2023.
- Kent K. Chang, Mackenzie Cramer, Sandeep Soni, and David Bamman. Speak, memory: An archaeology of books known to chatgpt/gpt-4. In Houda Bouamor, Juan Pino, and Kalika Bali, editors, *Proceedings of the 2023 Conference on Empirical Methods in Natural Language Processing, EMNLP 2023, Singapore, December 6-10, 2023*, pages 7312–7327. Association for Computational Linguistics, 2023.
- Chunyuan Deng, Yilun Zhao, Xiangru Tang, Mark Gerstein, and Arman Cohan. Investigating data contamination in modern benchmarks for large language models, 2023.

- Leo Gao, Stella Biderman, Sid Black, Laurence Golding, Travis Hoppe, Charles Foster, Jason Phang, Horace He, Anish Thite, Noa Nabeshima, Shawn Presser, and Connor Leahy. The pile: An 800gb dataset of diverse text for language modeling. *CoRR*, abs/2101.00027, 2021.
- Yuan He, Jiaoyan Chen, Ernesto Jiménez-Ruiz, Hang Dong, and Ian Horrocks. Language model analysis for ontology subsumption inference. In Anna Rogers, Jordan L. Boyd-Graber, and Naoaki Okazaki, editors, *Findings of the Association for Computational Linguistics: ACL 2023, Toronto, Canada, July 9-14, 2023*, pages 3439–3453. Association for Computational Linguistics, 2023.
- Sven Hertling and Heiko Paulheim. OLaLa: Ontology matching with large language models. *CoRR*, abs/2311.03837, 2023.
- Jie Huang, Hanyin Shao, and Kevin Chen-Chuan Chang. Are large pre-trained language models leaking your personal information? In Yoav Goldberg, Zornitsa Kozareva, and Yue Zhang, editors, *Findings of the Association for Computational Linguistics: EMNLP 2022*, pages 2038–2047, Abu Dhabi, United Arab Emirates, December 2022. Association for Computational Linguistics.
- Shotaro Ishihara. Training data extraction from pre-trained language models: A survey. *CoRR*, abs/2305.16157, 2023.
- Michael J Kahana, Nicholas B Diamond, and Ada Aka. Laws of human memory, Apr 2022.
- Adam Kilgarriff. Last words: Googleology is bad science. *Computational Linguistics*, 33(1):147–151, 2007.
- Rob Koeling, Diana McCarthy, and John Carroll. Domainspecific sense distributions and predominant sense acquisition. In Raymond Mooney, Chris Brew, Lee-Feng Chien, and Katrin Kirchhoff, editors, *Proceedings of Human Language Technology Conference and Conference on Empirical Methods in Natural Language Processing*, pages 419– 426, Vancouver, British Columbia, Canada, October 2005. Association for Computational Linguistics.
- Eric Lehman, Sarthak Jain, Karl Pichotta, Yoav Goldberg, and Byron Wallace. Does BERT pretrained on clinical notes reveal sensitive data? In Kristina Toutanova, Anna Rumshisky, Luke Zettlemoyer, Dilek Hakkani-Tur, Iz Beltagy, Steven Bethard, Ryan Cotterell, Tanmoy Chakraborty, and Yichao Zhou, editors, *Proceedings of the 2021 Conference of the North American Chapter of the Association for Computational Linguistics: Human Language Technologies*, pages 946–959, Online, June 2021. Association for Computational Linguistics.
- Vladimir Iosifovich Levenshtein. Binary codes capable of correcting deletions, insertions and reversals. *Soviet Physics Doklady*, 10(8):707–710, feb 1966. Doklady Akademii Nauk SSSR, V163 No4 845-848 1965.
- Christopher J. Mungall, Carlo Torniai, Georgios V. Gkoutos, Suzanna E. Lewis, and Melissa A. Haendel. Uberon, an integrative multi-species anatomy ontology. *GenomeBiology.com*, 13(1), 1 2012.

- Allan H. Murphy. The finley affair: A signal event in the history of forecast verification. *Weather and Forecasting*, 11(1):3 20, 1996.
- Leonardo Ranaldi, Elena Sofia Ruzzetti, and Fabio Massimo Zanzotto. PreCog: Exploring the relation between memorization and performance in pre-trained language models. In Ruslan Mitkov and Galia Angelova, editors, Proceedings of the 14th International Conference on Recent Advances in Natural Language Processing, RANLP 2023, Varna, Bulgaria, 4-6 September 2023, pages 961–967. IN-COMA Ltd., Shoumen, Bulgaria, 2023.
- Oscar Sainz, Jon Campos, Iker García-Ferrero, Julen Etxaniz, Oier Lopez de Lacalle, and Eneko Agirre. NLP evaluation in trouble: On the need to measure LLM data contamination for each benchmark. In Houda Bouamor, Juan Pino, and Kalika Bali, editors, *Findings of the Association for Computational Linguistics: EMNLP 2023*, pages 10776– 10787, Singapore, December 2023. Association for Computational Linguistics.
- Kushal Tirumala, Aram H. Markosyan, Luke Zettlemoyer, and Armen Aghajanyan. Memorization without overfitting: Analyzing the training dynamics of large language models. In *NeurIPS*, 2022.
- Hugo Touvron, Thibaut Lavril, Gautier Izacard, Xavier Martinet, Marie-Anne Lachaux, Timothée Lacroix, Baptiste Rozière, Naman Goyal, Eric Hambro, Faisal Azhar, Aurelien Rodriguez, Armand Joulin, Edouard Grave, and Guillaume Lample. Llama: Open and efficient foundation language models, 2023.
- Alex Wang, Yada Pruksachatkun, Nikita Nangia, Amanpreet Singh, Julian Michael, Felix Hill, Omer Levy, and Samuel Bowman. Superglue: A stickier benchmark for generalpurpose language understanding systems. In H. Wallach, H. Larochelle, A. Beygelzimer, F. d'Alché-Buc, E. Fox, and R. Garnett, editors, *Advances in Neural Information Processing Systems*, volume 32. Curran Associates, Inc., 2019.