Numerical Discretisation of Hyperbolic Systems of Moment Equations Describing Sedimentation in Suspensions of Rod-Like Particles

Sina Dahm[†], Jan Giesselmann^{*}, Christiane Helzel[†], January 29, 2024

Abstract

We present a numerical discretisation of the coupled moment systems, previously introduced in Dahm and Helzel [3], which approximate the kinetic multi-scale model by Helzel and Tzavaras [8] for sedimentation in suspensions of rod-like particles for a two-dimensional flow problem and a shear flow problem. We use a splitting ansatz which, during each time step, separately computes the update of the macroscopic flow equation and of the moment system. The proof of the hyperbolicity of the moment systems in [3] suggests solving the moment systems with standard numerical methods for hyperbolic problems, like LeVeque's Wave Propagation Algorithm [10]. The number of moment equations used in the hyperbolic moment system can be adapted to locally varying flow features. An error analysis is proposed, which compares the approximation with 2N+1 moment equations to an approximation with 2N+3 moment equations. This analysis suggests an error indicator which can be computed from the numerical approximation of the moment system with 2N+1 moment equations. In order to use moment approximations with a different number of moment equations in different parts of the computational domain, we consider an interface coupling of moment systems with different resolution. Finally, we derive a conservative high-resolution Wave Propagation Algorithm for solving moment systems with different numbers of moment equations.

1 Introduction

We are interested in the development of numerical methods for solving the coupled moment systems, introduced in Dahm and Helzel [3], which approximate the kinetic multi-scale model by Helzel and Tzavaras [8] for sedimentation in suspensions of rod-like particles. A typical phenomenon during the sedimentation process in initially well-stirred suspensions of rod-like particles under the influence of gravity is the formation of concentration instabilities. Guazzelli and coworkers observed experimentally in [6], [5] that after some time and under the influence of gravity, the interplay of the particle orientation and the flow field generated by the sedimenting rods leads to a destruction of the spatially homogeneous distribution of the rods and structural instabilities like cluster formations. While the rods are nearly isotropic in regions with low particle densities, they are strongly oriented in the direction of gravity in regions of particle packages.

^{*}Technical University of Darmstadt, Department of Mathematics, 64293 Darmstadt, Germany

 $^{^{\}dagger}$ Heinrich Heine University Düsseldorf, Faculty of Mathematics and Natural Sciences, Institut of Mathematics, 40225 Düsseldorf, Germany

First numerical simulations in [3] have shown that different levels of detail are required to accurately approximate the spatially varying behaviour of the particles. While a high number of moment equations is needed to resolve the complex flow structure in spatial regions of the domain with clusters, few moment equations are sufficient in spatial regions of the domain with low particle densities. Thus, for deriving an accurate and efficient approximation of the concentration instabilities observable during the process of sedimentation in suspensions of rod-like particles, the number of moment equations used in the hyperbolic moment system should be adapted to locally varying flow features and accuracy requirements.

The central goal of this paper is to describe numerical discretisations for the coupled moment systems which can adaptively adjust the level of detail. Alternatively, approximations of coupled kinetic-fluid problems have been considered which directly approximate the high dimensional kinetic equation, see for example [11].

In section 2, we introduce the multiscale model by Helzel and Tzavaras [8] for sedimentation in suspensions of rod-like particles and its approximation by hyperbolic systems of moment equations derived by Dahm and Helzel [3]. As in [3], we restrict our considerations to shear flow and two-dimensional flow and more importantly allow the particles to orient only on S^1 , i.e. the plane spanned by the direction of shear and the direction of gravity. In section 3 an error estimate for the one-dimensional moment system coupled to the flow equation is proved, which motivates an error indicator that can be used in practical computations. In section 4, the numerical discretisation of the one-and two-dimensional homogenous moment system is presented. Since it was shown in [3] that the one- and two-dimensional moment systems are hyperbolic, we can solve the moment systems with the high-resolution Wave Propagation Algorithm by LeVeque [10]. We distinguish between a uniform approximation, in which the number of moment equations is fixed globally for the entire domain and a non-uniform approximation, in which the number of moment equations is adapted locally. We derive a conservative high-resolution Wave Propagation Algorithm for solving moment systems with different resolution. Bulk-coupling of the moment equations with the flow equations is challenging. For shear flow, an inhomogeneous, one-dimensional hyperbolic system is coupled to the flow equation, which in the simplest case reduces to the diffusion equation. For twodimensional flow, an inhomogeneous, two-dimensional hyperbolic system is coupled to the Navier-Stokes equation. In section 5, we provide a splitting algorithm for solving the coupled moment system for shear flow and two-dimensional flow. We provide accuracy studies for several test problems and illustrate that the error indicator can efficiently be used to predict regions with larger errors.

2 A Kinetic Model for Sedimentation in Suspensions of Rod-Like Particles and its Approximation by Hyperbolic Systems of Moment Equations

In this section, we briefly introduce the general multiscale model by Helzel and Tzavaras [8] for sedimentation in dilute suspensions of rod-like particles under the influence of gravity as well as the simpler models for shear flow and two-dimensional flow with director f on S^1 . Moreover, we present the hyperbolic systems of moment equations derived by Dahm and Helzel [3], which represent a lower-dimensional approximation of the kinetic equation. The reader is referred to [8] and [3] for a detailed derivation of the models presented in this section.

2.1 Multiscale Models for Sedimentation in Suspensions of Rod-Like Particles

In [8], Helzel and Tzavaras describe sedimentation in dilute suspensions of inflexible rod-like particles with a high-dimensional multiscale model which couples a kinetic Smoluchowski equation for the rod orientation to a Navier-Stokes equation for the macroscopic flow. Kinetic models of this type were established by Doi and Edwards [4].

The mathematical model considers rigid rod-like particles in a dilute suspension under the influence of gravity. Let l denote the constant length of the molecules and b their constant width. As we consider slender rods, we assume $b \ll l$. Let ν denote the constant number density of the rod-like molecules. The characteristic feature of a dilute suspension is that the rods are well separated, as expressed by $\nu \ll l^{-3}$. Further, we assume that the density of particles is not constant in time and space so that clusters are allowed to form. Let d be the spatial dimension. In a physical space $\Omega \subset \mathbb{R}^d$, the probability distribution function $f = f(t, \boldsymbol{x}, \boldsymbol{n})$ models the time-dependent probability that a particle with orientation $\boldsymbol{n} \in S^{d-1}$, where S^{d-1} is the unit sphere embedded in \mathbb{R}^d , has a center of mass at position $\boldsymbol{x} \in \mathbb{R}^d$. Moreover, $\boldsymbol{u}(t, \boldsymbol{x})$ describes the macroscopic velocity field and $p = p(t, \boldsymbol{x})$ the pressure of the solvent. The model accounts for the effects of gravity which acts in the direction of \boldsymbol{e}_3 , where \boldsymbol{e}_3 is the unit vector in the upward direction. In non-dimensional form, the multiscale model is given as

$$\partial_{t} f + \nabla_{x} \cdot (\boldsymbol{u}f) + \nabla_{n} \cdot (P_{\boldsymbol{n}^{\perp}} \nabla_{\boldsymbol{x}} \boldsymbol{u} \boldsymbol{n} f) - \nabla_{x} \cdot ((I + \boldsymbol{n} \otimes \boldsymbol{n}) \boldsymbol{e}_{3} f)$$

$$= D_{r} \Delta_{n} f + \gamma \nabla_{x} \cdot (I + \boldsymbol{n} \otimes \boldsymbol{n}) \nabla_{x} f,$$

$$\sigma = \int_{S^{d-1}} (d\boldsymbol{n} \otimes \boldsymbol{n} - I) f d\boldsymbol{n},$$

$$Re \left(\partial_{t} \boldsymbol{u} + (\boldsymbol{u} \cdot \nabla_{x}) \boldsymbol{u}\right) = \Delta_{x} \boldsymbol{u} - \nabla_{x} p + \delta \gamma \nabla_{x} \cdot \sigma - \delta \int_{S^{d-1}} f d\boldsymbol{n} \boldsymbol{e}_{3},$$

$$\nabla_{x} \cdot \boldsymbol{u} = 0.$$

$$(1)$$

We give a short explanation of the different terms in model (1). The transport of the center of mass of the rods due to the macroscopic velocity \boldsymbol{u} and gravity is described with the second and fourth term in the first line. The third term models the rotation of the axis of the particles due to a macroscopic velocity gradient $\nabla_x \boldsymbol{u}$, where $P_{n\perp} \nabla_x \boldsymbol{u} \boldsymbol{n}$ is the orthogonal projection of the vector $\nabla_x \boldsymbol{u} \boldsymbol{n}$ onto the tangent space in \boldsymbol{n} . On the right hand side of the first equation, rotation and translation of the rod-like particles due to Brownian motion is modeled. The dynamic of an incompressible fluid is described by a Navier-Stokes equation which is extended by an additional elastic stress tensor σ and a buoyancy term. Thermodynamic consistency justifies the form of σ as shown in [8]. Moreover, four non-dimensional parameters are used in the full model (1): Re, a Reynolds number based on the sedimentation velocity, D_r , the rotational diffusion coefficient, δ , which measures the relative importance of buoyancy versus viscous stresses and γ , which measures the relative importance of elastic forces over buoyancy forces. We will restrict to the case $\gamma = 0$.

Physical applications of the model assume a three-dimensional physical space $\Omega \subset \mathbb{R}^3$ in which the orientation of the particles is characterised by a director $\mathbf{n} \in S^2$. In this case, model (1) is a time-dependent five dimensional system of coupled partial differential equations.

2.1.1 Simplified Model for Two-Dimensional Flow

A simplification of the general model (1) can be achieved by restricting to a two-dimensional flow and more importantly, to restrict the orientation of the rod like particles to take values only on S^1 . In this case, we consider a velocity field of the form $\mathbf{u} = (u(t,x,z),0,w(t,x,z))^T$. The director $\mathbf{n} \in S^1$, which characterises the orientation of the rod-like particles, is restricted to take non-zero values only in the sphere embedded in the (x,z)-plane. We set $\mathbf{n} = (\cos\theta,0,\sin\theta)$, with the angle $\theta \in [0,2\pi]$ measured counter-clockwise from the positive x-axis. For $\gamma = 0$, the general model (1) reduces to

$$\partial_{t}f + \partial_{\theta} \left(\left((\partial_{z}w - \partial_{x}u)\cos\theta\sin\theta - \partial_{z}u\sin^{2}\theta + \partial_{x}w\cos^{2}\theta \right) f \right)$$

$$+ \partial_{x} \left((u - \cos\theta\sin\theta) f \right) + \partial_{z} \left(w - \left(1 + \sin^{2}(2\theta) \right) f \right) = D_{r}\partial_{\theta\theta}f,$$

$$Re \left(\partial_{t}u + u\partial_{x}u + w\partial_{z}u \right) + \partial_{x}p = \partial_{xx}u + \partial_{zz}u,$$

$$Re \left(\partial_{t}w + u\partial_{x}w + w\partial_{z}w \right) + \partial_{z}p = \partial_{xx}w + \partial_{zz}w - \delta \int_{0}^{2\pi} f d\theta,$$

$$\partial_{x}u + \partial_{z}w = 0,$$

$$(2)$$

where $f = f(t, x, z, \theta)$ describes the distribution of the particles as a function of time t, space $(x, z) \in \mathbb{R}^2$ and orientation $\theta \in [0, 2\pi]$.

2.1.2 Simplified Model for Shear Flow

Considering shear flow and orientations of particles restricted to S^1 further simplifies the general model (1). We assume $\mathbf{u} = (0, 0, w(t, x))^T$ and $f = f(t, x, \theta)$. The most general form of the pressure which is consistent with the ansatz of shear flow is $p = -\kappa(t)z$, where $\kappa(t)$ can account for an externally imposed pressure gradient. Here, see also [8], we use $\kappa = \delta \bar{\rho}$ where $\bar{\rho}$ is the total mass of suspended rods to describe an equilibrated flow. For $\gamma = 0$, the coupled system for shear flow is given as

$$\partial_t f + \partial_\theta (\partial_x w \cos^2 \theta f) - \partial_x (\sin \theta \cos \theta f) = D_r \partial_{\theta \theta} f,$$

$$Re \partial_t w = \partial_{xx} w + \delta \left(\bar{\rho} - \int_0^{2\pi} f d\theta \right).$$
(3)

For periodic boundary conditions the average density is constant in time, i.e.

$$\bar{\rho} = \frac{1}{|\Omega|} \int_{\Omega} \int_{0}^{2\pi} f(t, x, \theta) d\theta = \frac{1}{|\Omega|} \int_{\Omega} \int_{0}^{2\pi} f(0, x, \theta) d\theta.$$

Note that the evolution of f in (2) and (3) is described by a conservation law. Furthermore, integration of f over S^1 leads in both cases to a conservation law for the density as a function of space and time.

2.2 Hyperbolic Moment System for Shear Flow

As in Dahm and Helzel [3], the dimension of the multi-scale model (3) is reduced by replacing the distribution function f in the kinetic model (3) by a hierarchy of moment equations.

Using the quantities

$$\rho(x,t) := \int_0^{2\pi} f(x,t,\theta) d\theta,$$

$$C_l(x,t) := \frac{1}{2} \int_0^{2\pi} \cos(2l\theta) f(x,t,\theta) d\theta, \quad l = 1, 2, ...$$

$$S_l(x,t) := \frac{1}{2} \int_0^{2\pi} \sin(2l\theta) f(x,t,\theta) d\theta, \quad l = 1, 2, ...$$
(4)

and setting $C_0 = \frac{1}{2}\rho$, $S_0 = 0$, the infinite system of partial differential equations for shear flow is given as

$$\begin{split} \partial_t \rho &= \partial_x S_1, \\ \partial_t C_l &= \frac{1}{4} \partial_x (S_{l+1} - S_{l-1}) - \frac{l}{2} \partial_x w (S_{l-1} + 2S_l + S_{l+1}) - 4l^2 D_r C_l, \quad l = 1, 2, \dots \\ \partial_t S_l &= \frac{1}{4} \partial_x \left(C_{l-1} - C_{l+1} \right) + \frac{l}{2} \partial_x w \left(C_{l-1} + 2C_l + C_{l+1} \right) - 4l^2 D_r S_l, \quad l = 1, 2, \dots \end{split}$$

The system is closed with $C_{N+1} = S_{N+1} = 0$ which is based on the assumption that higher order moments decay faster than lower order moments as they correspond to a larger eigenvalue of the Laplace Operator on S^1 . The closed moment system can be written in the form

$$\partial_t Q(x,t) + A \partial_x Q(x,t) = \phi(Q(x,t)), \tag{5}$$

where $Q(x,t)=(\rho,C_1,S_1,...,C_N,S_N)$ represents the vector of moments. The coefficient matrix $A\in\mathbb{R}^{(2N+1)\times(2N+1)}$ has the components

$$A_{1,3} := -1, \quad A_{3,1} := -\frac{1}{8},$$

$$\begin{pmatrix} a_{2(N-j)-2,2(N-j)-2} & \cdots & a_{2(N-j)-2,2(N-j)+1} \\ \vdots & & \vdots \\ a_{2(N-j)+1,2(N-j)-2} & \cdots & a_{2(N-j)+1,2(N-j)+1} \end{pmatrix} := \begin{pmatrix} 0 & 0 & 0 & -\frac{1}{4} \\ 0 & 0 & \frac{1}{4} & 0 \\ 0 & \frac{1}{4} & 0 & 0 \\ -\frac{1}{4} & 0 & 0 & 0 \end{pmatrix}, \quad j = 0, ..., N-2.$$

Note that our definition of A defines some of the components twice. However, all those values are zero. While the kinetic equation in (3) is a time-dependent partial differential equation in space and orientation, the system of moment equations (5) depends only on space and time. The moment system (5) has to be considered with the diffusion equation

$$Re\partial_t w = \partial_{xx} w + \delta \left(\bar{\rho} - \int_0^{2\pi} f d\theta \right).$$
 (6)

In [3], we showed that the moment system (5) is hyperbolic. Moreover, we showed that the update

$$\partial_t Q(x,t) = \phi(Q(x,t)) \tag{7}$$

resulting from the source term of the moment system is equivalent with a spectral method for the drift diffusion equation

$$\partial_t f + \partial_\theta (\partial_x w \cos^2 \theta f) = D_r \partial_{\theta\theta} f, \tag{8}$$

which is also described in more detail in [3] and [7].

Note that the density is a conserved quantity of the moment system, since the source term in (5) only acts on the higher order moments. Furthermore, note that the density distribution function $f(t, x, \theta)$ can be reconstructed from the moments using an expansion of the form

$$f(t, x, \theta) = \frac{1}{2\pi} \rho(x, t) + \sum_{i=1}^{\infty} \left(\frac{2}{\pi} C_i(x, t) \cos(2i\theta) + \frac{2}{\pi} S_i(x, t) \sin(2i\theta) \right). \tag{9}$$

In practical computations a finite number of moments will be used in order to approximate f.

2.3 Hyperbolic Moment Systems for Two-Dimensional Flow

For two-dimensional flow, the infinite system of moment equations is given as

$$\partial_{t}\rho = -u\partial_{x}\rho + \partial_{x}S_{1} - \left(w - \frac{3}{2}\right)\partial_{z}\rho - \partial_{z}C_{1},$$

$$\partial_{t}C_{l} = -u\partial_{x}C_{l} + \frac{1}{4}\partial_{x}(S_{l+1} - S_{l-1}) - \partial_{z}\left(\frac{1}{4}C_{l-1} + \left(w - \frac{3}{2}\right)C_{l} + \frac{1}{4}C_{l+1}\right)$$

$$- \frac{l}{2}(\partial_{z}w - \partial_{x}u)C_{l-1} + \frac{l}{2}(\partial_{z}w - \partial_{x}u)C_{l+1}$$

$$- \frac{l}{2}(\partial_{z}u + \partial_{x}w)S_{l-1} + l(\partial_{z}u - \partial_{x}w)S_{l} - \frac{l}{2}(\partial_{z}u + \partial_{x}w)S_{l+1}$$

$$- 4l^{2}D_{r}C_{l}, \quad l = 1, ..., N$$

$$\partial_{t}S_{l} = -u\partial_{x}S_{l} + \frac{1}{4}\partial_{x}(C_{l-1} - C_{l+1}) - \partial_{z}\left(\frac{1}{4}S_{l-1} + \left(w - \frac{3}{2}\right)C_{l} + \frac{1}{4}S_{l+1}\right)$$

$$- \frac{l}{2}(\partial_{z}w - \partial_{x}u)S_{l-1} + \frac{l}{2}(\partial_{z}w - \partial_{x}u)S_{l+1}$$

$$+ \frac{l}{2}(\partial_{z}u + \partial_{x}w)C_{l-1} - l(\partial_{z}u - \partial_{x}w)C_{l} + \frac{l}{2}(\partial_{z}u + \partial_{x}w)C_{l+1}$$

$$- 4l^{2}D_{r}S_{l}, \quad l = 1, ..., N.$$

Again, the system is closed with $C_{N+1} = S_{N+1} = 0$. The moment equations can be rewritten in the form

$$\partial_t Q(x, z, t) + A \partial_x Q + B \partial_z Q = \phi(Q). \tag{10}$$

The coefficient matrix $A \in \mathbb{R}^{(2N+1)\times(2N+1)}$ has the entries

$$a_{1,3} := -1,$$

$$a_{3,1} := -\frac{1}{8},$$

$$a_{i,i} := u, \qquad i = 1, ..., 2N + 1,$$

$$\begin{pmatrix} a_{2(N-j)-2,2(N-j)-2} & \cdots & a_{2(N-j)-2,2(N-j)+1} \\ \vdots & & \vdots \\ a_{2(N-j)+1,2(N-j)-2} & \cdots & a_{2(N-j)+1,2(N-j)+1} \end{pmatrix} := \begin{pmatrix} 0 & 0 & 0 & -\frac{1}{4} \\ 0 & 0 & \frac{1}{4} & 0 \\ 0 & \frac{1}{4} & 0 & 0 \\ -\frac{1}{4} & 0 & 0 & 0 \end{pmatrix}, j = 0, ..., N - 2.$$

All other components of A are equal to zero. The coefficient matrix $B \in \mathbb{R}^{(2N+1)\times(2N+1)}$ has the form

$$b_{1,2} := 1, \quad b_{2,1} := \frac{1}{8},$$

$$b_{j,j+2} := \frac{1}{4}, \quad b_{j+2,j} := \frac{1}{4}, \quad j = 2, ..., 2N - 1,$$

$$b_{j,j} := w - \frac{3}{2}, \qquad j = 1, ..., 2N + 1.$$

All other components of B are equal to zero. The two-dimensional moment system (10) has to be considered with the flow equation

$$Re (\partial_t u + u \partial_x u + w \partial_z u) + \partial_x p = u_{xx} + u_{zz},$$

$$Re (\partial_t w + u \partial_x w + w \partial_z w) + \partial_z p = w_{xx} + w_{zz} - \delta \int_0^{2\pi} f d\theta,$$

$$\partial_x u + \partial_z w = 0.$$
(11)

In [3], we showed that also the moment system (10) is hyperbolic.

3 Estimating modelling errors

Our goal is to control the difference between the solution to the (2N+1)-moments system and the solution to the (2N+3) moments system based on information that can be computed from the solution of the (2N+1)-moments system. We will prove such an estimate in the case of one space dimension and periodic boundary conditions. The rationale is that we plan to solve the (2N+1)-moments system numerically and would like to assert whether its solution also provides a good approximation of the (2N+3) moments system. In particular, we avoid dependence of constants in our estimate on the (2N+3)-moments solution. We denote the flat, 1-dimensional torus by \mathbb{T} .

For any $N \in \mathbb{N}$ the (2N+1)-moments system is endowed with an energy, energy flux pair. Indeed, let $Q = (\rho, C_1, S_1, ..., C_N, S_N)$ we define entropy η and entropy flux q by

$$\eta(Q) := \frac{1}{2}C_0^2 + \sum_{i=1}^N C_i^2 + S_i^2, \tag{12}$$

$$q(Q) := \frac{1}{4}S_1C_0 + \frac{1}{4}\sum_{i=2}^{N} (C_iS_{i-1} + C_{i-1}S_i)$$
(13)

Lemma 3.1. Any solution (Q, w) of the 2N + 1-moments system with

$$Q \in L^{\infty}(0,T;L^{2}(\mathbb{T})), w \in L^{\infty}(0,T;H^{1}(\mathbb{T})) \cap L^{2}(0,T;H^{2}(\mathbb{T}))$$

satisfies:

$$\partial_t \left(\eta(Q) + \frac{Re}{2} (\partial_x w)^2 \right) + \partial_x \left(q(Q) - \partial_x w \partial_{xx} w \right) =$$

$$\partial_x w \frac{1}{2} \left(\sum_{\ell=1}^{N-1} C_\ell S_{\ell+1} - S_\ell C_{\ell+1} \right) - 4D_r \sum_{\ell=1}^N \ell^2 (C_\ell^2 + S_\ell^2) - (\partial_{xx} w)^2 - \delta \partial_x w \partial_x \rho$$

in the sense of distributions.

This can be seen by smoothing the solution Q in space and time.

In order, to bound the difference between the solutions to the (2N+3) and (2N+1) moments systems, we will need the following generalised Gronwall lemma:

Proposition 3.2. [1, Prop 6.2, Generalised Gronwall lemma] Suppose that the nonnegative functions $y_1 \in C([0,T]), y_2, y_3 \in L^1([0,T]), a \in L^{\infty}([0,T]), and the real number <math>A \geq 0$ satisfy

$$y_1(T') + \int_0^{T'} y_2(t) dt \le A + \int_0^{T'} a(t)y_1(t) dt + \int_0^{T'} y_3(t) dt$$

for all $T' \in [0,T]$. Assume that for $B \geq 0, \beta > 0$, and every $T' \in [0,T]$, we have

$$\int_0^{T'} y_3(t) dt \le B \left(\sup_{t \in [0, T']} y_1^{\beta}(t) \right) \int_0^{T'} (y_1(t) + y_2(t)) dt.$$

Set $E = \exp\left(\int_0^T a(t)dt\right)$. Provided $8AE \le (8B(1+T)E)^{-1/\beta}$ holds, then

$$\sup_{t \in [0,T]} y_1(t) + \int_0^T y_2(t) dt \le 8AE.$$

Note that if $\hat{\rho}, \hat{C}_1, \hat{S}_1, ..., \hat{C}_N, \hat{S}_N$ solve the (2N+1)-moments system and we insert $\hat{Q} := (\hat{\rho}, \hat{C}_1, \hat{S}_1, ..., \hat{C}_N, \hat{S}_N, 0, 0)^T$ into the (2N+3)-moments system then the evolution equation for w and all but the last two evolution equations for the C_i, S_i are satisfied. In the evolution equation for C_{N+1} we have (due to $\hat{C}_{N+1} = \hat{S}_{N+1} = 0$)

$$\partial_t 0 + \frac{1}{4} \partial_x \hat{S}_N + \frac{N+1}{2} \partial_x \hat{w} (\hat{S}_N + 2 \cdot 0) + 4(N+1)^2 D_r 0$$

which is, in general, not zero. Thus, we can understand \hat{Q} as the solution of a perturbed (2N+3)-moments system with perturbations

$$-\frac{1}{4}\partial_x \hat{S}_N - \frac{N+1}{2}\hat{S}_N \partial_x \hat{w} =: \hat{R}_{2N+2}, \tag{14}$$

$$+\frac{1}{4}\partial_x \hat{C}_N + \frac{N+1}{2}\hat{C}_N \partial_x \hat{w} =: \hat{R}_{2N+3}, \tag{15}$$

in the evolution equation for C_{N+1} , S_{N+1} respectively.

If we define the vector $\hat{R} := (0, ..., 0, \hat{R}_{2N+2}, \hat{R}_{2N+3})^T$, then the homogeneously extended (2N+1)-moments solution \hat{Q} satisfies the perturbed (2N+3)-moments system:

$$\partial_t \hat{Q} + A \partial_x \hat{Q} = \hat{\phi}(\hat{Q}) + \hat{R} \tag{16}$$

$$\operatorname{Re} \partial_t \hat{w} = \partial_{xx} \hat{w} + \delta(\bar{\rho} - \hat{\rho}), \tag{17}$$

where we write $\hat{\phi}$ to emphasise the dependence on \hat{w} .

Now, we plan to show that the difference between (\hat{Q}, \hat{w}) and the exact solution of the (2N+3) moments system (Q, w) can be bounded in terms of \hat{R} and norms of (\hat{Q}, \hat{w}) . It turns out that this can only be done rigorously if \hat{R} is small enough and certain norms of \hat{Q} and $\partial_x \hat{w}$ are not too large. This is a reflection of the fact that the equations allow for the development of clusters that are associated with instabilities.

In the following, let η be the entropy of the (2N+3)-moments system and note that $\eta'(Q)$ is given by $(C_0, 2C_1, 2S_1, \ldots, 2C_{N+1}, 2S_{N+1})$.

Theorem 3.3. Let (\hat{Q}, \hat{w}) be a solution to (16), (17) with $\hat{R} \in L^2((0,T) \times \mathbb{T})$ and let (Q, w) solve (5), (6). Assume that

$$Q \in L^{\infty}(0,T;L^{2}(\mathbb{T}))$$

$$\hat{Q} \in L^{\infty}((0,T) \times \mathbb{T})$$

$$w \in L^{\infty}(0,T;H^{1}(\mathbb{T})) \cap L^{2}(0,T;H^{2}(\mathbb{T}))$$

$$\hat{w} \in L^{\infty}(0,T;W^{1,\infty}(\mathbb{T})) \cap L^{2}(0,T;H^{2}(\mathbb{T}))$$

Set

$$y_1 := \int_{\mathbb{T}} \frac{1}{2} (C_0 - \hat{C}_0)^2 + \sum_{i=1}^{N+1} ((S_i - \hat{S}_i)^2 + (C_i - \hat{C}_i)^2) + \frac{Re}{2} (\partial_x w - \partial_x \hat{w})^2 dx$$

then, provided

$$16^{3} \left(y_{1}(0) + \int_{0}^{T} \|\hat{R}\|_{L^{2}(\mathbb{T})}^{2} dt \right) \left((1+T) \frac{1}{2\sqrt{D_{r}}} \right)^{2}$$

$$\leq \exp \left(-3 \left(\int_{0}^{T} (\|\partial_{x} \hat{w}\|_{\infty} + 2\delta^{2} + 12 \max_{1 \leq \ell \leq N} (\ell+1) (\|\hat{S}_{\ell}\|_{\infty} + \|\hat{C}_{\ell}\|_{\infty})) dt \right) \right)$$
(18)

is satisfied, the following estimate holds

$$\sup_{1 \le t \le T} y_1(t) + \int_0^T \frac{1}{2} \|\partial_{xx} w - \partial_{xx} \hat{w}\|_{L^2(\mathbb{T})}^2 + D_r \sum_{\ell=1}^{N+1} \ell^2 (\|S_{\ell} - \hat{S}_{\ell}\|_{L^2(\mathbb{T})}^2 + \|C_{\ell} - \hat{C}_{\ell}\|_{L^2(\mathbb{T})}^2) dt \\
\le 8 \left(y_1(0) + \int_0^T \|\hat{R}\|_{L^2(\mathbb{T})}^2 dt \right) \\
\times \exp \left(3 \left(\int_0^T \|\partial_x \hat{w}\|_{\infty} + 2\delta^2 + 12 \max_{1 \le \ell \le N} (\ell+1) (\|\hat{S}_{\ell}\|_{\infty} + \|\hat{C}_{\ell}\|_{\infty}) dt \right) \right) \tag{19}$$

Proof. We observe that

$$\eta(Q) - \eta(\hat{Q}) - \eta'(\hat{Q})(Q - \hat{Q}) = \frac{1}{2}(C_0 - \hat{C}_0)^2 + \sum_{i=1}^{N+1}((S_i - \hat{S}_i)^2 + (C_i - \hat{C}_i)^2)$$

and
$$\eta'(Q) - \eta'(\hat{Q}) = \eta'(Q - \hat{Q})$$
. Thus, we have, in an almost everywhere sense,
$$\frac{d}{dt} \int_{\mathbb{T}} \frac{1}{2} (C_0 - \hat{C}_0)^2 + \sum_{i=1}^{N+1} ((S_i - \hat{S}_i)^2 + (C_i - \hat{C}_i)^2) + \frac{Re}{2} (\partial_x w - \partial_x \hat{w})^2 dx$$

$$= \int_{\mathbb{T}} (\eta'(Q) - \eta'(\hat{Q})) \cdot (\partial_t Q - \partial_t \hat{Q}) + Re(\partial_x w - \partial_x \hat{w}) (\partial_x t w - \partial_x t \hat{w}) dx$$

$$= \int_{\mathbb{T}} -(\eta'(Q) - \eta'(\hat{Q})) \cdot A(\partial_x Q - \partial_x \hat{Q}) + (\eta'(Q) - \eta'(\hat{Q})) \cdot (\phi(Q) - \hat{\phi}(\hat{Q}))$$

$$-(\partial_{xx} w - \partial_{xx} \hat{w})^2 + \delta(\partial_{xx} w - \partial_{xx} \hat{w}) (\rho - \hat{\rho}) - (\eta'(Q) - \eta'(\hat{Q})) \hat{R} dx$$

$$= \int_{\mathbb{T}} \sum_{\ell=1}^{N+1} \frac{-\ell}{2} (C_\ell - \hat{C}_\ell) \left[\partial_x w (S_{\ell-1} + 2S_\ell + S_{\ell+1}) - \partial_x \hat{w} (\hat{S}_{\ell-1} + 2\hat{S}_\ell + \hat{S}_{\ell+1}) \right]$$

$$+ \sum_{\ell=1}^{N+1} \frac{\ell}{2} (S_\ell - \hat{S}_\ell) \left[\partial_x w (C_{\ell-1} + 2C_\ell + C_{\ell+1}) - \partial_x \hat{w} (\hat{C}_{\ell-1} + 2\hat{C}_\ell + \hat{C}_{\ell+1}) \right]$$

$$-(\partial_{xx} w - \partial_{xx} \hat{w})^2 + \delta(\partial_{xx} w - \partial_{xx} \hat{w}) (\rho - \hat{\rho}) - (\eta'(Q) - \eta'(\hat{Q})) \hat{R}$$

$$-D_r \sum_{\ell=1}^{N+1} \ell^2 ((S_\ell - \hat{S}_\ell)^2 + (C_\ell - \hat{C}_\ell)^2) dx$$

$$= \int_{\mathbb{T}} \partial_x \hat{w} \sum_{\ell=1}^{N+1} (S_\ell - \hat{S}_\ell) (C_{\ell+1} - \hat{C}_{\ell+1}) - (C_\ell - \hat{C}_\ell) (S_{\ell+1} - \hat{S}_{\ell+1})$$

$$+ \sum_{\ell=1}^{N+1} \frac{\ell}{2} (S_\ell - \hat{S}_\ell) (\partial_x w - \partial_x \hat{w}) (C_{\ell-1} + 2C_\ell + C_{\ell+1}) - (C_\ell - \hat{C}_\ell) (\partial_x w - \partial_x \hat{w}) (S_{\ell-1} + 2S_\ell + S_{\ell+1})$$

$$-(\partial_{xx} w - \partial_{xx} \hat{w})^2 + \delta(\partial_{xx} w - \partial_{xx} \hat{w}) (\rho - \hat{\rho}) - (\eta'(Q) - \eta'(\hat{Q})) \hat{R}$$

$$-D_r \sum_{\ell=1}^{N+1} \ell^2 ((S_\ell - \hat{S}_\ell)^2 + (C_\ell - \hat{C}_\ell)^2) dx$$

Introducing the abbreviations

$$y_{1} := \int_{\mathbb{T}} \frac{1}{2} (C_{0} - \hat{C}_{0})^{2} + \sum_{i=1}^{N} ((S_{i} - \hat{S}_{i})^{2} + (C_{i} - \hat{C}_{i})^{2}) + \frac{Re}{2} (\partial_{x}w - \partial_{x}\hat{w})^{2} dx,$$

$$y_{2} := \int_{\mathbb{T}} (\partial_{xx}w - \partial_{xx}\hat{w})^{2} dx + D_{r} \sum_{\ell=1}^{N+1} \ell^{2} ((S_{\ell} - \hat{S}_{\ell})^{2} + (C_{\ell} - \hat{C}_{\ell})^{2}) dx,$$

$$y_{3} := \int_{\mathbb{T}} \partial_{x}\hat{w} \sum_{\ell=1}^{N+1} \left((S_{\ell} - \hat{S}_{\ell})(C_{\ell+1} - \hat{C}_{\ell+1}) - (C_{\ell} - \hat{C}_{\ell})(S_{\ell+1} - \hat{S}_{\ell+1}) \right) dx,$$

$$y_{4} := \int_{\mathbb{T}} \sum_{\ell=1}^{N+1} \left(\frac{\ell}{2} (S_{\ell} - \hat{S}_{\ell})(\partial_{x}w - \partial_{x}\hat{w})(\hat{C}_{\ell-1} + 2\hat{C}_{\ell} + \hat{C}_{\ell+1}) - (C_{\ell} - \hat{C}_{\ell})(\partial_{x}w - \partial_{x}\hat{w})(\hat{S}_{\ell-1} + 2\hat{S}_{\ell} + \hat{S}_{\ell+1}) \right) dx,$$

$$y_{5} := \int_{\mathbb{T}} \sum_{\ell=1}^{N+1} \left(\frac{\ell}{2} (S_{\ell} - \hat{S}_{\ell}) (\partial_{x} w - \partial_{x} \hat{w}) (C_{\ell-1} + 2C_{\ell} + C_{\ell+1} - \hat{C}_{\ell-1} - 2\hat{C}_{\ell} - \hat{C}_{\ell+1}) \right) \\ - \frac{\ell}{2} (C_{\ell} - \hat{C}_{\ell}) (\partial_{x} w - \partial_{x} \hat{w}) (S_{\ell-1} + 2S_{\ell} + S_{\ell+1} - \hat{S}_{\ell-1} - 2\hat{S}_{\ell} - \hat{S}_{\ell+1}) \right) dx, \\ y_{6} := \int_{\mathbb{T}} \delta(\partial_{xx} w - \partial_{xx} \hat{w}) (\rho - \hat{\rho}) dx, \\ y_{7} := -\int_{\mathbb{T}} (\eta'(Q) - \eta'(\hat{Q})) \hat{R} dx.$$

We can summarise our computation by

$$y_1' + y_2 \le |y_3| + |y_4| + |y_5| + |y_6| + |y_7| \tag{20}$$

and, in order to apply Proposition 3.2, we need to bound $|y_3|, \ldots, |y_7|$ in terms of y_1, y_2 and norms of (\hat{Q}, \hat{w}) .

Young's inequality implies

$$|y_3| \leq \|\partial_x \hat{w}\|_{\infty} y_1$$

and

$$|y_4| \le \frac{1}{4}y_2 + 2 \max_{1 \le \ell \le N} (\ell + 1) (\|\hat{S}_\ell\|_{\infty} + \|\hat{C}_\ell\|_{\infty}) y_1.$$

We can use the embedding of $H^1(0,1)$ into $L^{\infty}(0,1)$ with Lipschitz constant 2 to obtain

$$|y_5|^2 \le \|\partial_x (w - \hat{w})\|_{\infty}^2 4 \left(\sum_{\ell} \ell^2 (\|S_{\ell} - \hat{S}_{\ell}\|_{L^2}^2 + \|C_{\ell} - \hat{C}_{\ell}\|_{L^2}^2) \right) \left(\sum_{\ell} \|S_{\ell} - \hat{S}_{\ell}\|_{L^2}^2 + \|C_{\ell} - \hat{C}_{\ell}\|_{L^2}^2 \right) \le \frac{1}{4D_r} y_2^2 y_1.$$

Using Young's inequality twice more implies

$$|y_6| \le \frac{1}{4}y_2 + 2\delta^2 y_1$$

and

$$|y_7| \le y_1 + ||\hat{R}||_{L^2(\mathbb{T})}^2.$$

Thus, inserting the inequalities that we just derived into (20) and integrating in time from 0 to some T' we obtain for any $0 \le T' \le T$

$$y_{1}(T') + \int_{0}^{T'} \frac{1}{2} y_{2}(t) dt \leq y_{1}(0) + \int_{0}^{T'} \|\hat{R}\|_{L^{2}(\mathbb{T})}^{2} dt + \frac{1}{2\sqrt{D_{r}}} \sup_{0 \leq t \leq T'} \sqrt{y_{1}} \int_{0}^{T'} C_{S}(y_{1} + y_{2}) dt + \int_{0}^{T'} (\|\partial_{x} \hat{w}\|_{\infty} + 2\delta^{2} + 12 \max_{1 \leq \ell \leq N} (\ell + 1) (\|\hat{S}_{\ell}\|_{\infty} + \|\hat{C}_{\ell}\|_{\infty})) y_{1} dt$$
 (21)

where we write $\|\cdot\|_{\infty}$ instead of $\|\cdot\|_{L^{\infty}(0,1)}$ for brevity.

Thus, by invoking (3.2), we conclude that for any T such that

$$16^{3} \left(y_{1}(0) + \int_{0}^{T} \|\hat{R}\|_{L^{2}(\mathbb{T})}^{2} dt \right) \left((1+T) \frac{1}{2\sqrt{D_{r}}} \right)^{2}$$

$$\leq \exp \left(-3 \left(\int_{0}^{T} (\|\partial_{x}\hat{w}\|_{\infty} + 2\delta^{2} + 12 \max_{1 \leq \ell \leq N} (\ell+1) (\|\hat{S}_{\ell}\|_{\infty} + \|\hat{C}_{\ell}\|_{\infty})) dt \right) \right)$$
 (22)

the following bound for the difference between the solutions to both systems holds:

$$\sup_{0 \le t \le T} y_1(t) + \int_0^T \frac{1}{2} y_2(t) dt \le 8 \left(y_1(0) + \int_0^T \|\hat{R}\|_{L^2(\mathbb{T})}^2 dt \right) \\
\times \exp \left(3 \left(\int_0^T (\|\partial_x \hat{w}\|_{\infty} + 2\delta^2 + 12 \max_{1 \le \ell \le N} (\ell + 1) (\|\hat{S}_{\ell}\|_{\infty} + \|\hat{C}_{\ell}\|_{\infty})) dt \right) \right). \tag{23}$$

4 Numerical Discretisation of the 1D and 2D Homogenous Moment System

In this section, we present a numerical discretisation of the homogenous moment systems for shear flow (5) and two-dimensional flow (10) with $\phi(Q) = 0$. The update described by the source term is in each grid cell equivalent to a spectral method described in [7]. The source term will be added via a straight forward splitting approach and will not be discussed further.

As it could be shown in [3] that the one- and two-dimensional moment systems are hyperbolic, they can be solved with the high-resolution Wave Propagation Algorithm by LeVeque [10], a finite volume method for hyperbolic problems. We distinguish between a uniform approximation and a non-uniform approximation, which corresponds to a constant number of moment equations throughout the domain or a varying number of moment equations.

4.1 Uniform Approximation

For the uniform approximation, the number of moment equations is fixed globally for the entire domain. Thus, we consider

$$\partial_t Q + A \partial_x Q = 0, \quad A \in \mathbb{R}^{(2N+1)\times(2N+1)}$$
 (24)

where the matrix A is diagonalisable with real eigenvalues. We use the notation $A = R\Lambda R^{-1}$, where Λ is the diagonal matrix of eigenvalues $\lambda_1 \leq \ldots \leq \lambda_{2N+1}$ of A and R is the matrix whose columns are the corresponding linear independent eigenvectors r_1, \ldots, r_{2N+1} .

4.1.1 Wave Propagation Algorithm for 1D Moment System

The spatial domain $\Omega := [x_l, x_r]$ is discretised with an equidistant numerical grid $x_l = x_{\frac{1}{2}}, \dots, x_{M+\frac{1}{2}} = x_r$ with grid cells

$$C_i := \left[x_{i-\frac{1}{2}}, x_{i+\frac{1}{2}} \right], \quad i = 1, \dots, M,$$

of length $\Delta x := x_{i+\frac{1}{2}} - x_{i-\frac{1}{2}}$. For the discretisation of the time variable, we consider $0 = t^0 < t^1 < t^2 < \dots$ and define the length of the time step as $\Delta t := t^{n+1} - t^n$, $\forall n \in \mathbb{N}_0$. The discrete values of Q(x,t) in (24) at time t^n are stored at the midpoints of the grid cell, i.e.

$$Q_i^n \approx \frac{1}{\Delta x} \int_{x_{i-\frac{1}{2}}}^{x_{i+\frac{1}{2}}} Q(x, t^n) dx \approx Q(x_i, t^n), \quad i = 1, \dots, M$$
 (25)

approximates the cell averages in cell C_i at time t^n . For each time step, the cell averages are updated with LeVeque's high-resolution Wave Propagation Algorithm, which can be described in the general form

$$Q_i^{n+1} = Q_i - \frac{\Delta t}{\Delta x} \left(\mathcal{A}^+ \Delta Q_{i-1/2} + \mathcal{A}^- \Delta Q_{i+1/2} \right) - \frac{\Delta t}{\Delta x} \left(\tilde{F}_{i+1/2} - \tilde{F}_{i-1/2} \right). \tag{26}$$

The fluctuations \mathcal{A}^{\pm} are defined as

$$\mathcal{A}_{i+1/2}^{\pm} := \sum_{p=1}^{2N+1} (\lambda^p)^{\pm} \mathcal{W}_{i+\frac{1}{2}}^p, \tag{27}$$

with waves $W_{i-\frac{1}{2}}^p = \alpha_p r_p$. The coefficients describe the eigenvector decomposition of the jump in Q at the grid cell interface, i.e. $(\alpha_1, \ldots, \alpha_{2N+1})^T = R^{-1}(Q_i^n - Q_{i-1}^n)$. The second-order correction terms \tilde{F} are for all i given as

$$\tilde{F}_{i-1/2} = \frac{1}{2} \sum_{p=1}^{2N+1} |\lambda^p| \left(1 - \frac{\Delta t}{\Delta x} |\lambda^p| \right) \tilde{\mathcal{W}}_{i-1/2}^p.$$

The tilde indicates that limited versions of the waves are used to suppress unphysical oscillations near discontinuities or steep gradients as described in detail in [10].

While the Wave Propagation Algorithm (26) is not written in flux difference form, one obtains a conservative method for the homogeneous hyperbolic system (24) if

$$AQ_i - AQ_{i-1} = \mathcal{A}^- \Delta Q_{i-\frac{1}{2}} + \mathcal{A}^+ \Delta Q_{i-\frac{1}{2}}.$$
 (28)

Computing the waves by an eigenvector decomposition of $Q_i - Q_{i-1}$ using the eigenvectors of A as outlined above provides a conservative method.

4.1.2 Wave Propagation Algorithm for 2D Moment System

For the approximation of the two-dimensional homogenous moment system

$$\partial_t Q + A \partial_x Q + B \partial_y Q = 0, \tag{29}$$

with $A, B \in \mathbb{R}^{(2N+1)\times(2N+1)}$ as described in subsection 2.3, we assume that the velocity field $(u(t, x, z), 0, w(t, x, z))^T$ is constant in time over a time step and externally imposed. The two-dimensional spatial domain $\Omega := [x_l, x_r] \times [z_l, z_r]$ is discretised on an equidistant numerical grid with grid cells

$$C_{i,j} := \left[x_{i-\frac{1}{2}}, x_{i+\frac{1}{2}} \right] \times \left[z_{j-\frac{1}{2}}, z_{j+\frac{1}{2}} \right], \quad i = 1, \dots, M, j = 1, \dots, N,$$

of length $\Delta x:=x_{i+\frac{1}{2}}-x_{i-\frac{1}{2}}$ and $\Delta z:=z_{j+\frac{1}{2}}-z_{j-\frac{1}{2}}.$ The average value of Q(x,z,t) over the (i,j)-th grid cell at time t^n

$$Q_{i,j}^{n} \approx \frac{1}{\Delta x \Delta z} \int_{z_{j-1/2}}^{z_{j+1/2}} \int_{x_{i-1/2}}^{x_{i+1/2}} Q\left(x, z, t^{n}\right) dx dz = \frac{1}{\Delta x \Delta z} \int_{C_{i,j}} Q\left(x, z, t^{n}\right) dx dz, \tag{30}$$

is updated with a method of the form

$$Q_{i,j}^{n+1} = Q_{i,j}^{n} - \frac{\Delta t}{\Delta x} \left(\mathcal{A}^{+} \Delta Q_{i-1/2,j} + \mathcal{A}^{-} \Delta Q_{i+1/2,j} \right) - \frac{\Delta t}{\Delta z} \left(\mathcal{B}^{+} \Delta Q_{i,j-1/2} + \mathcal{B}^{-} \Delta Q_{i,j+1/2} \right) - \frac{\Delta t}{\Delta x} \left(\tilde{F}_{i+1/2,j} - \tilde{F}_{i-1/2,j} \right) - \frac{\Delta t}{\Delta z} \left(\tilde{G}_{i,j+1/2} - \tilde{G}_{i,j-1/2} \right),$$

 \mathcal{A}^{\pm} and \mathcal{B}^{\pm} are the fluctuations resulting from solving Riemann problems in the x- and z-direction. The fluxes \tilde{F} and \tilde{G} perform second order corrections. The details can again be found in [10].

4.2 Non-Uniform Approximation with Interface Coupling

For the non-uniform approximation, the number of moment equations in the moment system is adjusted adaptively. Depending on locally varying flow structures or accuracy requirements, the domain of interest is divided into intervals in which moment systems with different numbers of moment equations are considered. This leads to cell interfaces at which moment systems with different numbers of moment equations have to be coupled.

4.2.1 Generalised Riemann Problems for Moment Systems with Different Resolution

At interfaces between two cells in which moment systems with different resolutions are used, generalised Riemann problems of the following form are considered

$$\begin{array}{lll} \partial_t Q^{2N+1} + A^{2N+1} \partial_x Q^{2N+1} & = & 0, & \partial_t Q^{2M+1} + A^{2M+1} \partial_x Q^{2M+1} & = & 0, \\ & Q^{2N+1}(x,0) & = & Q_L^{2N+1}, & Q^{2M+1}(x,0) & = & Q_R^{2M+1}, & (31) \\ & x < 0, & x > 0, & x > 0, \end{array}$$

where $A^{2N+1} \in \mathbb{R}^{(2N+1)\times(2N+1)}$ and $A^{2M+1} \in \mathbb{R}^{(2M+1)\times(2M+1)}$ correspond to the coefficient matrix (2.2) of the one dimensional moment system, $M \neq N$ and $Q^{2N+1} \in \mathbb{R}^{2N+1}$, $Q^{2M+1} \in \mathbb{R}^{2M+1}$. Without loss of generality we assume $N \leq M$. The change of the number of moment equations leads to a change of the eigenvalues and eigenvectors of the matrix A and thus influences the waves.

We approximate a solution of (31) by a piecewise constant function of the form

$$Q(x,t) = \begin{cases} Q_L^{2N+1}, & x - \lambda_1^{2N+1}t < 0, \\ Q_L^{2N+1} + \sum_{p=1}^{i} \mathcal{W}^{p,2N+1}, & x \in (\lambda_i^{2N+1}t, \lambda_{i+1}^{2N+1}t), & i = 1, \dots, N, \\ Q_R^{2M+1} + \sum_{p=2M+1}^{k} \mathcal{W}^{p,2M+1}, & x \in (\lambda_{k-1}^{2M+1}t, \lambda_k^{2M+1}t), & k = 2M+1, \dots, M+2, \\ Q_R^{2M+1}, & x - \lambda_{2M+1}^{2M+1}t > 0. \end{cases}$$
(32)

Here λ_i^{2N+1} , $i=1,\ldots,N$ are the negative eigenvalues of the coefficient matrix A^{2N+1} and λ_j^{2M+1} , $j=M+2,\ldots,2M+1$ are the positive eigenvalues of A^{2M+1} . Note that $\lambda_{N+1}^{2N+1}=\lambda_{M+1}^{2M+1}=0$. Thus, for x<0 the piecewise constant solution, with 2N+1 components, is computed by adding the left moving waves $\mathcal{W}^{p,2N+1}=\alpha_p r_p^{N+1}$, $p=1,\ldots,N$, with $\alpha=(R^{2N+1})^{-1}(Q_R^{2N+1}-Q_L^{2N+1})$ and eigenvectors of A^{2N+1} which correspond to negative eigenvalues, to the left initial state Q_L^{2N+1} . Here Q_R^{2N+1} consists of the first 2N+1 components of Q_R^{2M+1} . Analogously, the piecewise constant solution for x>0 is computed by adding the right moving waves $\mathcal{W}^{p,2M+1}=\alpha_p r_p^{2M+1}$, $p=2M+1,\ldots,M+2$, with $\alpha=(R^{2M+1})^{-1}(Q_R^{2M+1}-Q_L^{2M+1})$, to the initial state Q_R^{2M+1} . Now the left state $Q_L^{2M+1}\in\mathbb{R}^{2M+1}$ is obtained from Q_L^{2N+1} by adding zeros at the components $2N+2,\ldots,2M+1$.

In order to visualise the solution of the generalised Riemann problem for the homogeneous system of moment equations, we start with piecewise constant initial values which are obtained from steady state solutions of (8) with constant externally imposed velocity gradient $\partial_x w$ and initial values $f(0,\theta) = 1/2\pi$ using the spectral method from [7]. The spectral method for (8) is based on an expansion of f of the form (9) but with a finite number of moments. Thus, the spectral method directly provides the initial values for the moments.

Example 4.3. We consider the generalised Riemann problem (31) for different values of N and M. For x < 0 we use $w_x/D_r = 1$, for x > 0 we use $w_x/D_r = 4$ in order to compute the initial values for the moments using a spectral method for the computation of steady states of (8).

As a reference solution for the generalised Riemann problem we compute the solution of the detailed model

$$\partial_t f(x, t, \theta) + \partial_x (-\cos \theta \sin \theta f) = 0 \tag{33}$$

using the steady state solutions of (8) as initial values in f. We compute the numerical solution f of (33) at time t = 5 using the two-dimensional Wave Propagation Algorithm adapted to this scalar transport equation. We then numerically integrate this solution over θ to compute the reference solution $\rho(x,t)$.

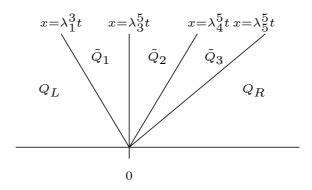


Figure 1: Structure of the solution Q of the generalised Riemann Problem (31) for N=1 and M=2. The value of Q is constant in each wedge of the x-t plane.

In Figure 1, the solution of the generalised Riemann Problem (31) is visualised in the x-t plane for N=1 and M=2. For x<0 we consider the coefficient matrix A^3 and for $x\geq 0$ the matrix A^5 to

compute the waves. While the negative eigenvalue λ_1^3 of A^3 gives the wave speed of the left-going wave $\mathcal{W}^{1,3}$, the positive eigenvalues λ_4^5 and λ_5^5 of A^5 describe the wave speeds of the right-going waves. Both matrices A^3 and A^5 have the eigenvalue $\lambda=0$ as centered eigenvalue. The jump in Q across this centered wave follows from \tilde{Q}_1 and \tilde{Q}_2 .

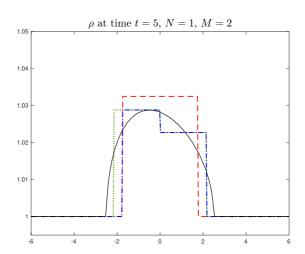
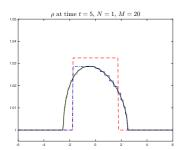
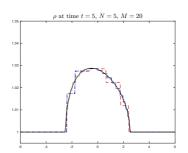


Figure 2: Solution ρ of the generalised Riemann problem (31) described in example 4.3 at time t=5. For x<0 we used $w_x/D_r=1$, for x>0 we used $w_x/D_r=4$. The blue dashed dotted curve is the solution for N=1 and M=2. The red dashed curve uses N=M=1 and the green dotted curve uses N=M=2 moment equations. The black solid curve is a highly resolved reference solution.

In Figure 2, the constructed solution of the generalised Riemann problem in example 4.3 is visualised at time t=5. The blue dashed-dotted curve shows the first component ρ of the solution vector Q of the generalised Riemann problem described in example 4.3 coupling moment systems of order N=1 and M=2. The red dashed curve uses 2N+1=2M+1=3 moment equations throughout the domain. The green dotted curve uses 2N+1=2M+1=5 moment equations throughout the domain. The black solid curve is a highly resolved reference solution. Note that ρ is a Riemann invariant of the centered wave for the 3×3 moment system and of the second and fourth wave of the 5×5 moment system. The jump in the moments at x=0 is neither an eigenvector of A^3 nor of A^5 but instead follows from the coupling of the two different solutions.





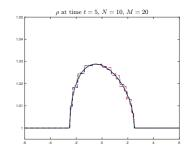
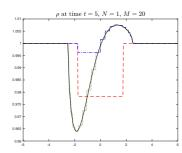
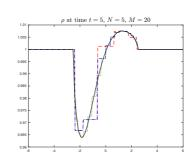


Figure 3: Solution ρ of the generalised Riemann problem described in example 4.3 at time t=5. For x<0 we use $w_x/D_r=1$, for x>0 we use $w_x/D_r=4$. The blue dashed dotted curve uses different values of N on the left hand side of the interface and M=20 on the right hand side of the interface. This solution is compared with a rough solution (red dashed curve) and a detailed solution (green dotted curve) which use 2N+1=2M+1 moment equations throughout the domain. The black solid curve is a highly resolved reference solution.

Figure 3 shows that a spatial coupling of moment systems with different resolution leads to an accurate approximation of the reference solution once the resolution of the moment systems is large enough on both sides of the interface. The red dashed curve is a rough solution using moment systems of order N=1, N=5, and N=10 throughout the domain. For N=1 and M=20, the solution in ρ (blue dashed dotted curve) roughly approximates the highly resolved reference solution (black solid curve). At lower computational costs, the approximation using N=10 and M=20 compares well with the detailed solution using N=M=20 (green dotted curve).





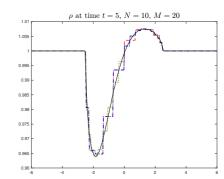


Figure 4: Solution ρ of the generalised Riemann problem described in example 4.3 at time t=5. For x<0 we used $w_x/D_r=10$, for x>0 we used $w_x/D_r=40$. The blue dashed dotted curve uses different values of N on the left hand side of the interface and M=20 on the right hand side of the interface. This solution is compared with a rough solution (red dashed curve) and a detailed solution (green dotted curve) which use 2N+1=2M+1 moment equations throughout the domain. The black solid curve is a highly resolved reference solution.

In Figure 4, we consider an analogous test problem as in example 4.3 but we used $w_x/D_r = 10$ for

x < 0 and $w_x/D_r = 40$ for x > 0 for the computation of the piecewise constant initial values. Using N = 10 and M = 20 produces accurate results. In the next section we will describe a wave propagation algorithms which uses this wave decomposition of the generalised Riemann problem.

4.3.1 Conservative Wave Propagation Algorithm for 1D Moment System with Different Resolution

We now develop a Wave Propagation Algorithm for the moment system with different resolution. At grid cell interfaces with different numbers of moment equation the wave decomposition used in the numerical method is based on the generalised Riemann problem (31) discussed in the previous section. As the flux function of the moment system on the left hand side of the interface differs from the flux function on the right hand side, fluctuations defined in analogy to the standard form (27) do not lead to a conservative method. In fact, the condition (28), which guaranties conservation in the standard case, is not even well defined if vectors and matrices with different dimension are used across a grid cell interface where the number of moment equations changes.

To derive a conservative Wave Propagation Algorithm for solving moment systems with different numbers of moment equations, we use an alternative procedure to define the fluctuations $\mathcal{A}^{\pm}\Delta Q_{i-\frac{1}{2}}$. For homogeneous linear hyperbolic systems (24) the fluctuations can alternatively be defined using

$$A^{+}\Delta Q_{i-\frac{1}{2}} = AQ_{i} - AQ_{i-\frac{1}{2}}^{*}, \quad A^{-}\Delta Q_{i-\frac{1}{2}} = AQ_{i-\frac{1}{2}}^{*} - AQ_{i-1}.$$
(34)

Here $Q_{i-\frac{1}{2}}^*$ is the solution of the Riemann problems with piecewise constant initial values given by Q_{i-1} and Q_i at the interface $x_{i-\frac{1}{2}}$. This value can be computed using

$$Q_{i-\frac{1}{2}}^* = Q_{i-1} + \sum_{p:\lambda^p < 0} \mathcal{W}_{i-1/2}^p \tag{35}$$

or alternatively by using

$$Q_{i-\frac{1}{2}}^* = Q_i - \sum_{p: \lambda p > 0} \mathcal{W}_{i-1/2}^p. \tag{36}$$

The stationary wave of the homogeneous Riemann problem with constant number of moment equations can be ignored since $W^{N+1,2N+1}$ is an eigenvector with eigenvalue zero and therefore this wave does not contribute to the flux AQ^* at the interface.

If the same number of moment equations is used in adjacent cells, we have the same flux function on both sides of the interface $x = x_{i-\frac{1}{2}}$. For 2N+1 moment equations, formula (34) leads to

$$\begin{split} \mathcal{A}^{+}\Delta Q_{i-\frac{1}{2}} &= A^{2N+1}Q_{i}^{2N+1} - A^{2N+1}Q_{i}^{2N+1} + \sum_{p=1}^{2N+1} \left(\lambda^{p,2N+1}\right)^{+} \mathcal{W}_{i-\frac{1}{2}}^{p,2N+1} \\ &= \sum_{p=1}^{2N+1} \left(\lambda^{p,2N+1}\right)^{+} \mathcal{W}_{i-1/2}^{p,2N+1}, \end{split}$$

$$\begin{split} \mathcal{A}^-\Delta Q_{i-\frac{1}{2}} &= A^{2N+1}Q_{i-1}^{2N+1} + \sum_{p=1}^{2N+1} \left(\lambda^{p,2N+1}\right)^- \mathcal{W}_{i-\frac{1}{2}}^{p,2N+1} - A^{2N+1}Q_{i-1}^{2N+1} \\ &= \sum_{p=1}^{2N+1} \left(\lambda^{p,2N+1}\right)^- \mathcal{W}_{i-1/2}^{p,2N+1}. \end{split}$$

Analogously for adjacent cells in which 2M + 1 moments are used.

At the interface between cells in which different numbers of moment equations are used, we solve Riemann problems between states Q_{i-1}^{2N+1} and Q_i^{2M+1} (or Q_{i-1}^{2M+1} and Q_i^{2N+1}). To construct a conservative method, we assign both states at the interface to the flux function of the moment system of higher order. Again, we assume 2M+1>2N+1. We extend the vector $Q_{i-1}^{2N+1}\in\mathbb{R}^{2N+1}$ to a vector of length 2M+1 by adding 2M-2N zeros, i.e., we define

$$\tilde{Q}_{i-1}^{2N+1} := \begin{pmatrix} Q_{i-1}^{2N+1} \\ 0 \\ \vdots \\ 0 \end{pmatrix} \in \mathbb{R}^{2M+1}.$$

Moreover, we use (36) for both fluctuations $\mathcal{A}^{\pm}\Delta Q_{i-\frac{1}{2}}$, i.e. we set

$$Q_{i-\frac{1}{2}}^* = Q_i^{2M+1} - \sum_{p:\lambda^{p,2M+1}>0} \mathcal{W}_{i-\frac{1}{2}}^{p,2M+1}.$$

Then, the fluctuations are given as

$$\begin{split} \mathcal{A}^{+}\Delta Q_{i-\frac{1}{2}} &= A^{2M+1}Q_{i}^{2M+1} - A^{2M+1}Q_{i-\frac{1}{2}}^{*} \\ &= A^{2M+1}Q_{i}^{2M+1} - A^{2M+1}Q_{i}^{2M+1} + \sum_{p=1}^{2M+1} \left(\lambda^{p,2M+1}\right)^{+} \mathcal{W}_{i-\frac{1}{2}}^{p,2M+1} \\ &= \sum_{p=1}^{2M+1} \left(\lambda^{p,2M+1}\right)^{+} \mathcal{W}_{i-\frac{1}{2}}^{p,2M+1}, \\ \mathcal{A}^{-}\Delta Q_{i-\frac{1}{2}} &= A^{2M+1}Q_{i-\frac{1}{2}}^{*} - A^{2M+1}\tilde{Q}_{i-1}^{2N+1} \\ &= A^{2M+1}Q_{i}^{2M+1} - \sum_{p=1}^{2M+1} \left(\lambda^{p,2M+1}\right)^{+} \mathcal{W}_{i-\frac{1}{2}}^{p,2M+1} - A^{2M+1}\tilde{Q}_{i-1}^{2N+1} \\ &= A^{2M+1}\left(Q_{i}^{2M+1} - \tilde{Q}_{i-1}^{2N+1}\right) - \sum_{p=1}^{2M+1} \left(\lambda^{p,2M+1}\right)^{+} \mathcal{W}_{i-\frac{1}{2}}^{p,2M+1}. \end{split}$$

Since $\mathcal{A}^-\Delta Q_{i-\frac{1}{2}}$ is the fluctuation due to the left moving waves, this term updates the cell average values in cell (i-1) where we only use 2N+1 moment equations. Therefore, we only use the first 2N+1 components of $\mathcal{A}^-\Delta Q_{i-\frac{1}{2}}$ to update the cell averages in cell (i-1). For the second order correction

terms at the interface $i - \frac{1}{2}$ we use the N + M + 1 waves and corresponding wave speeds discussed in subsubsection 4.2.1, i.e. we compute

$$\tilde{F}_{i-\frac{1}{2}} = \frac{1}{2} \sum_{p=1}^{N} |\lambda^{p,2N+1}| \left(1 - \frac{\Delta t}{\Delta x} |\lambda^{p,2N+1}|\right) \tilde{\mathcal{W}}_{i-\frac{1}{2}}^{p,2N+1} + \frac{1}{2} \sum_{p=M+2}^{2M+1} |\lambda^{p,2M+1}| \left(1 - \frac{\Delta t}{\Delta x} |\lambda^{p,2M+1}|\right) \tilde{\mathcal{W}}_{i-\frac{1}{2}}^{p,2M+1}.$$

To obtain vectors of the same length, we add zeros as components $2N+2,\ldots,2M+1$ to $\tilde{\mathcal{W}}_{i-\frac{1}{2}}^{p,2N+1}$ and only use the first 2N+1 components of the correction flux for the update of the moments in cell i-1 but the whole vector for the update in cell i. The wave limiter described in [10] limits waves based on a comparison with neighbouring waves of the same family, i.e. neighbouring waves which correspond to the same eigenvector are compared. In order to apply limiting for the waves at the interface $i-\frac{1}{2}$ one needs to compute two additional wave decompositions at the interfaces $i-\frac{3}{2}$ and $i+\frac{1}{2}$.

We summarise our results in the following theorem.

Theorem 4.4. Let

$$\mathcal{A}^{+}\Delta Q_{i-\frac{1}{2}} = \sum_{p=1}^{2M+1} \left(\lambda^{p,2M+1}\right)^{+} \mathcal{W}_{i-\frac{1}{2}}^{p,2M+1},$$

$$\mathcal{A}^{-}\Delta Q_{i-\frac{1}{2}} = A^{2M+1} \left(Q_{i}^{2M+1} - \tilde{Q}_{i-1}^{2N+1}\right) - \sum_{p=1}^{2M+1} \left(\lambda^{p,2M+1}\right)^{+} \mathcal{W}_{i-\frac{1}{2}}^{p,2M+1}$$
(37)

at interfaces between cells in which moment systems with 2N+1 and 2M+1, M>N, moment equations are used and

$$\mathcal{A}^{+} \Delta Q_{i-\frac{1}{2}} = \sum_{p=1}^{2N+1} \left(\lambda^{p,2N+1} \right)^{+} \mathcal{W}_{i-1/2}^{p,2N+1},$$

$$\mathcal{A}^{-} \Delta Q_{i-\frac{1}{2}} = \sum_{p=1}^{2N+1} \left(\lambda^{p,2N+1} \right)^{-} \mathcal{W}_{i-1/2}^{p,2N+1}$$
(38)

at interfaces between cells in which moment systems with 2N + 1 = 2M + 1 moment equations are used. Then the high-resolution Wave Propagation Algorithm

$$Q_i^{n+1} = Q_i - \frac{\Delta t}{\Delta x} \left(\mathcal{A}^+ \Delta Q_{i-1/2} + \mathcal{A}^- \Delta Q_{i+1/2} \right) - \frac{\Delta t}{\Delta x} \left(\widetilde{F}_{i+1/2} - \widetilde{F}_{i-1/2} \right)$$
(39)

is a conservative method in the first 2N + 1 components for solving moment systems with different resolution in different spatial regions of the domain.

Proof. At interfaces between cells in which moment systems with 2N + 1 and 2M + 1, M > N are used, we have

$$\begin{split} &\mathcal{A}^{-}\Delta Q_{i-\frac{1}{2}}+\mathcal{A}^{+}\Delta Q_{i-\frac{1}{2}} \\ &=\sum_{p=1}^{2M+1}\left(\lambda^{p,2M+1}\right)^{+}\mathcal{W}_{i-\frac{1}{2}}^{p,2M+1}+A^{2M+1}\left(Q_{i}^{2M+1}-\tilde{Q}_{i-1}^{2N+1}\right)-\sum_{p=1}^{2M+1}\left(\lambda^{p,2M+1}\right)^{+}\mathcal{W}_{i-\frac{1}{2}}^{p,2M+1} \\ &=A^{2M+1}Q_{i}^{2M+1}-A^{2M+1}\tilde{Q}_{i-1}^{2N+1} \\ &=A^{2M+1}Q_{i}^{2M+1}-A^{2M+1}\tilde{Q}_{i-1}^{2N+1}. \end{split}$$

At interfaces between cells in which moment systems with 2N + 1 = 2M + 1 moment equations are used, the fluctuations (38) are defined in the standard form and obviously fulfil the conservation condition. As the second order correction terms are defined in flux difference form, (39) leads to a conservative update.

The form of our moment equations (5) shows that only ρ is a conserved quantity. Our approximation of the homogeneous moment system obtained by ignoring the source term conserves the minimal number of moments used anywhere in the computational domain by defining a unique flux at each grid cell interface. After applying the source term update to the moment system only ρ will be conserved.

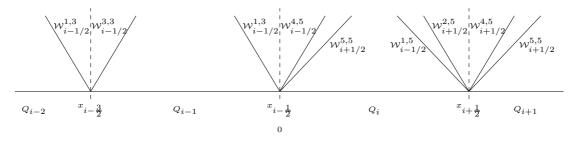


Figure 5: Schematic diagram of Godunov's method for solving the generalised Riemann Problem (31) for N=1 and M=2. The Riemann problem is solved at each cell interface.

Figure 5 gives a schematic diagram of Godunov's method for solving the generalised Riemann problem (31) for N=1 and M=2. At the interface $x_{i-\frac{3}{2}}$, the Riemann problem between the states Q_{i-2}^3 and Q_{i-1}^3 has to be solved. The flux function at this interface is given as $A^3Q_{i-\frac{3}{2}}^*$. Analogously, the flux function at the interface $x_{i+\frac{1}{2}}$ is given as $A^5Q_{i-\frac{1}{2}}^*$. At the interface $x_{i-\frac{1}{2}}$, three moment equations are used on the left and five moment equations on the right hand side of the interface. To get a method which is conservative in the first three components, we choose the coefficient matrix A^5 to compute the numerical flux function.

5 Bulk-Coupling of Moment Equations with Flow Equations

In this section, we study the numerical discretisation of the one- and two-dimensional hyperbolic moment systems coupled to the diffusion equation (6) or the two-dimensional Navier-Stokes equation (11).

5.1 Bulk-Coupling for Shear Flow

We consider the one-dimensional moment system (5) coupled to (6). We discretise the spatial domain $\Omega = [x_l, x_r]$ and the time variable t in the same way as described in subsubsection 4.1.1. We define the discrete values of the velocity w(x, t) and of the vector of moments Q(x, t) on a staggered grid as visualised in Figure 6.

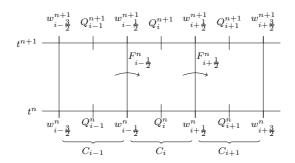


Figure 6: Illustration of the staggered grid used for the discretisation of the coupled moment system for shear flow.

The discrete value of the velocity at time t^n is stored at the nodes of the grid, i.e.

$$w_{i+\frac{1}{2}}^n \approx w\left(x_{i+\frac{1}{2}}, t^n\right), \quad i = 1, \dots, m+1$$

approximates the point value on the interface $x_{i+\frac{1}{2}}$ at time t^n . The discrete value of the moments at time t^n is stored at the midpoints of the grid cell, see (25).

We compute the numerical solution of the coupled moment system for shear flow with an operator splitting method in which we separately approximate the different components of the coupled moment system. We use Strang splitting for solving the inhomogeneous diffusion equation as well as for solving the inhomogeneous system of moment equations. The steps of the algorithm for solving the coupled moment system for one time step are presented in Algorithm 1. The approach is comparable to the splitting method presented by Cheng and Knorr [2] for the Vlasov-Poisson equation. While in [2] a Poisson equation is considered, we have an inhomogeneous diffusion equation.

Algorithm 1 Operator splitting algorithm for solving the coupled moment system for shear flow.

```
1. \frac{1}{2}\Delta t step on \partial_t Q(x,t) = \phi(Q(x,t)).

2. \frac{1}{4}\Delta t step on \partial_t w(x,t) = \delta(\bar{\rho} - \rho).

3. \frac{1}{2}\Delta t step on \partial_t w(x,t) - \partial_{xx} w(x,t) = 0. Calculate \partial_x w(x,t).

4. \frac{1}{4}\Delta t step on \partial_t w(x,t) = \delta(\bar{\rho} - \rho).

5. \Delta t step on \partial_t Q(x,t) + A\partial_x Q(x,t) = 0.

6. \frac{1}{4}\Delta t step on \partial_t w(x,t) = \delta(\bar{\rho} - \rho).

7. \frac{1}{2}\Delta t step on \partial_t w(x,t) = \delta(\bar{\rho} - \rho).

8. \frac{1}{4}\Delta t step on \partial_t w(x,t) = \delta(\bar{\rho} - \rho).

9. \frac{1}{2}\Delta t step on \partial_t Q(x,t) = \phi(Q(x,t)).
```

The system of ordinary differential equations resulting from the source term of the moment system is solved with the classical Runge-Kutta method. For each time step, the update of the discrete velocity field w(x,t) is computed with the Crank-Nicolson method for periodic solutions. This solution is used to calculate

 $\partial_x w(x_i, t^n) = \frac{w_{i+\frac{1}{2}}^n - w_{i-\frac{1}{2}}^n}{\Delta x}, \quad i = 1, \dots, m.$

We calculate the solution of the homogeneous system of moment equations with the high-resolution Wave Propagation Algorithm by LeVeque, described in subsubsection 4.1.1. We use the test case that was already considered in [3] to study the accuracy of this approach.

Example 5.2. We study the one-dimensional moment system (5) coupled to (6) with initial data on the interval [0, 100] of the form

$$\rho(x,0) = \exp(-(x-50)^2),$$

$$C_i(x,0) = S_i(x,0) = 0, \quad i = 1,..., N,$$

$$w(x,0) = 0$$

and periodic boundary conditions. The parameters are set to $D_r = 0.01$, Re = 1 and $\delta = 1$. We compute the solution of ρ at time t = 30.

In Table 1, we present a convergence study for the problem in example 5.2 for different values of N. As there is no analytical solution for the coupled problem for shear flow, we use a highly resolved numerical solution of the coupled problem calculated on a very fine grid with 8192 grid cells as a reference solution. We compare the highly resolved solution of ρ with the numerical solution of ρ on coarse grids for different values of N. As the grids are chosen in the way that all grid points on coarser grids are also grid points on the fine grid, we can compare the numerical solutions of ρ on coincident grid points. In the first test, the highly resolved solution and the coarse solution use the same number of moment equations. We show the L_{∞} -error and the experimental order of convergence (EOC), computed by comparing the error on two different grids

$$EOC = \frac{\log(\|\rho_n - \rho_n^{ex}\|_{\infty} / \|\rho_{2n} - \rho_{2n}^{ex}\|_{\infty})}{\log(2)}.$$

 ρ_n denotes the numerical solution computed on a coarse grid with n grid cells in x at time t=30. ρ_n^{ex} is the reference solution which is computed on a fine grid in x at time t=30 and subsequently projected onto the grid with n cells. In all computations for Table 1, we discretised the coupled problem for shear flow with the methods presented in Algorithm 1. The results in Table 1 confirm second order convergence rates.

	N=1		N=2		N=3		N=10	
grid	L_{∞} -Error	EOC						
512	$5.8162 \cdot 10^{-3}$		$2.1098 \cdot 10^{-3}$		$8.4068 \cdot 10^{-4}$		$1.0134 \cdot 10^{-3}$	
1024	$1.7213 \cdot 10^{-3}$	1.75	$5.8559 \cdot 10 - 4$	1.85	$2.3662 \cdot 10^{-4}$	1.83	$2.9458 \cdot 10^{-4}$	1.78
2048	$4.4172 \cdot 10^{-4}$	1.96	$1.4176 \cdot 10^{-4}$	2.05	$6.5280 \cdot 10^{-5}$	1.86	$7.5300 \cdot 10^{-5}$	1.97

Table 1: Accuracy study for the coupled problem for shear flow using N = 1, 2, 3, 10 moment equations. The reference solution uses the same number of moment equations as the coarse solution. The models are coupled with Algorithm 1.

Next, we calculate the reference solution on a highly resolved grid with 8192 grid cells using N=20 moment equations. We compare this reference solution with the numerical solution on a coarse grid using $N=\{3,6,10,15\}$ moments in Table 2.

	N=3		N=6		N=10		N=15	
			L_{∞} -Error		L_{∞} -Error		L_{∞} -Error	EOC
	$9,0513 \cdot 10^{-3}$		$2.4774 \cdot 10^{-3}$		$4.2754 \cdot 10^{-3}$		$4.4779 \cdot 10^{-3}$	
512	$8.4361 \cdot 10^{-3}$	0.10	$6.9811 \cdot 10^{-4}$	1.83	$1.2723 \cdot 10^{-3}$	1.75	$1.3225 \cdot 10^{-3}$	1.76
1024	$8.3212 \cdot 10^{-3}$	0.02	$3.3731 \cdot 10^{-4}$	1.05	$3.5854 \cdot 10^{-4}$	1.83	$3.3623 \cdot 10^{-4}$	1.98
2048	$8.2830 \cdot 10^{-3}$	0.007	$3.3305 \cdot 10^{-4}$	0.02	$8.5690 \cdot 10^{-5}$	2.06	$8.8320 \cdot 10^{-5}$	1.93

Table 2: Accuracy study for the coupled shear flow problem using N = 3, 6, 10, 15. The reference solution uses N = 20 moment equations. The models are coupled with Algorithm 1.

The accuracy study in Table 2 illustrates the convergence due to grid refinement as well as due to an increase of the number of moments. For N=3 the error due to an inadequate number of moment equations dominates the error on all grids and we do not observe convergence as the mesh is refined. For N=6 the discretisation error dominates the error on relatively coarse grids. On finer grids the error due to an insufficient value of N dominates the total error. Therefore, we only observe the expected second order convergence rates on the coarser grids. For $N \geq 10$ the discretisation error dominates the total error on all considered grids and we observe the expected second order convergence rates as the grid is refined. From the different values of the error on grids with 1024 or 2048 cells one can also observe how an increase of the number of moment equations leads to a decrease of the error.

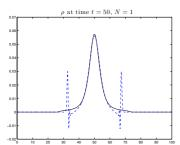
In the following example, we use the discretisation presented in section 4 and section 5 to again solve the coupled moment system for shear flow. Now we adapt the number of moment equations locally in order to resolve the solution structure accurately and efficiently. Based on the results of section 3, we will use the magnitude of the residuum as an error indicator and choose the number of moments accordingly.

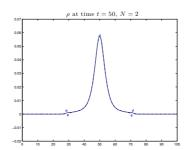
Example 5.3. We consider the moment system for shear flow (5) coupled to the diffusion equation (6) with initial data on the interval [0, 100] of the form

$$\rho(x,0) = \exp(-10(x-50)^2)$$
$$w(x,0) = 0.$$

All other moments are initially set to zero. We use the parameters $D_r = 0.01$ and $\delta = 1$ and periodic boundary conditions. The solution is computed at time t = 50 and the zeroth order moment ρ will be shown. We compare this solution using different levels of detail with the solution of the coupled problem for shear flow using the same number of moment equations throughout the domain.

In Figure 7, the solution of the coupled moment system using the same number of moment equations throughout the domain is illustrated.





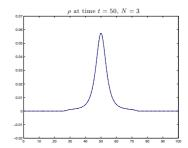


Figure 7: Approximation of the coupled problem for shear flow as described in example 5.3. The blue dashed dotted curve shows the density at time t = 50 for different values of N. The black solid line is a reference solution.

We plot the density ρ at time t=50 for $N=1,\,N=2$ and N=3 as a blue dashed line. The black solid line is a reference solution using N=20. Using N=1, i.e. only the three moment equations for ρ , C_1 and S_1 , approximations of the coupled fluid-moment system lead to negative and thus unphysical values in density for $x\in(30,40)\cup(60,70)$. In spatial regions of low density the solution of the moment system using N=1 moment equations approximates the highly resolved solution very well. The solution of the coupled moment system using N=2 moments still leads to negative values of density in the intervals [25,35] and [65,75]. Also in the area of the highest density [45,55], the moment system using N=1 or N=2 leads to visible deviations from the solution structure of the reference solution. The density computed by the coupled moment system with N=3 moment equations compares well with the reference solution and does not show any unphysical values.

The analytical considerations of section 3 suggest that the quantities

$$|\hat{R}_{2N+2}| := |\frac{1}{4}\partial_x S_N + \frac{N+1}{2}\partial_x w S_N|, \quad |\hat{R}_{2N+3}| := |\frac{1}{4}\partial_x C_N + \frac{N+1}{2}\partial_x w C_N|$$

can be used as error indicators. In Figures 8 and 9 we plot these quantities for the numerical solution at time t = 50 using N = 1, 2, 3.

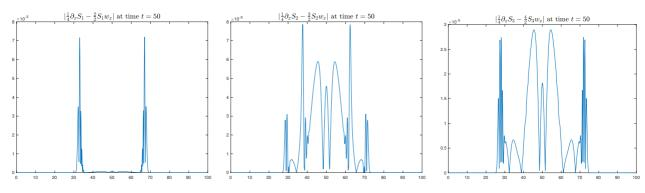


Figure 8: Error indicators $|\hat{R}_{2N+2}|$ at time t=50 for $N=1,\,N=2$ and N=3. Note the different scaling of the y axis.

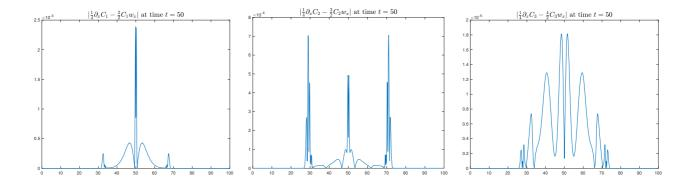


Figure 9: Error indicators $|\hat{R}_{2N+3}|$ at time t = 50 for N = 1, N = 2 and N = 3. Note the different scaling of the y axis.

For N=1, we can see that the magnitude of $|\hat{R}_4|$ has maximal values for $x\in(30,40)\cup(60,70)$. Precisely in these intervals, the moment ρ for N=1 has unphysical values in Figure 7. The error indicator $|\hat{R}_5|$ has its maximum at the center. For N=2 both $|\hat{R}_6|$ and $|\hat{R}_7|$ indicate the largest error within the interval [27,73] but the magnitude of the error indicators for N=2 are more than an order of magnitude smaller than for N=1. For N=3 the magnitude of the error indicators $|\hat{R}_8|$ and $|\hat{R}_9|$ decrease further. In this case the solution structure of ρ compares well with the reference solution.

Finally, in Figure 10 we show the two components of the error indicator for the highly resolved reference solution using N = 20. Now both error indicators have values on the level of machine precision.

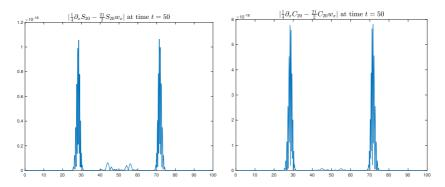


Figure 10: Error indicators for the resolved reference solution computed at t = 50.

Based on these observations, we choose the number of moment equations used in the coupled moment system in the different regions of the domain [0, 100] to compute an accurate and efficient approximation of the solution of Example 5.3. We use N=1 for the intervals [0, 20] and [80, 100], N=2 for $[20, 25] \cup [75, 80]$ and N=3 for [25, 75]. In Figure 11, the first component ρ of the solution of the coupled moment system with different resolution in different spatial regions and initial data as described in Example 5.3 is shown as a blue dashed line. We again compare this solution of the coupled moment system using different levels of detail with a highly resolved reference solution, which is given as a black solid line. The solution of

the coupled moment system using different levels of resolution shows no unphysical values and compares very well with the solution structure of the reference solution.

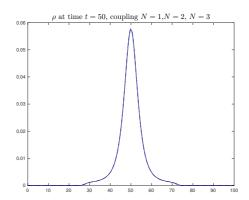


Figure 11: Approximation of the coupled problem for shear flow as described in Example 5.3. The blue dashed dotted curve shows the density at time t = 50. We use N = 1 for $x \in [0, 20] \cup [80, 100]$, N = 2 for $x \in [20, 25] \cup [75, 80]$ and N = 3 for $x \in [25, 75]$. The black solid line is a reference solution.

The comparison demonstrates that a local increase of the number of moment equations can avoid the unphysical solutions observed in the under-resolved case. The adaptive usage of moment systems of higher resolution leads to accurate approximations at lower computational costs. The error indicators obtained from the residuum provide a useful selection criteria for choosing the number of moments.

5.4 Bulk-Coupling for Two-Dimensional Flow

We present the numerical discretisation of the two-dimensional moment system (10) coupled to the flow equation (11). The two-dimensional spatial domain $\Omega := [x_l, x_r] \times [z_l, z_r]$ is discretised as described in subsubsection 4.1.2.

To apply the High-Resolution Wave Propagation Algorithm by LeVeque from subsubsection 4.1.2, the components of the discrete vector of moments $Q_{i,j}^n$ are defined as the average value over the (i,j)-th grid cell at time t^n , see (30). To solve the Navier-Stokes Equation with the projection method by Lee [9], the divergence-free velocity field (u,w) in the two-dimensional Navier-Stokes equation is discretised on a staggered grid. While $(U_{i,j}^n, W_{i,j}^n)$ is defined at the cell center of $C_{i,j}$, the horizontal and vertical components of the discrete edge velocity field $(u_{i\pm 1/2,j}^n, w_{i,j\pm 1/2}^n)$ are defined at the midpoints of the interfaces $(x_{i\pm 1/2}, z_j)$ and $(x_i, z_{j\pm 1/2})$ of the cell $C_{i,j}$. We compute the cell average $U_{i,j}^n = (U_{i,j}^n, W_{i,j}^n)$ over the (i,j)-th grid cell at time t^n as

$$\boldsymbol{U}_{i,j}^{n} \approx \frac{1}{\Delta x \Delta z} \int_{C_{i,j}} \boldsymbol{u}(x, z, t^{n}) dx dz.$$
(40)

The discrete edge velocity is calculated by taking the average of the cell-centered values. For example, the left edge value of cell $C_{i,j}$ is

$$u_{i-1/2,j}^n = \frac{1}{2}(U_{i-1,j}^n + U_{i,j}^n). \tag{41}$$

The numerical solution of the coupled moment system for the two-dimensional flow problem is computed with the steps presented in Algorithm 2.

Algorithm 2 Operator splitting algorithm for solving the coupled moment system for two-dimensional flow.

1.
$$\frac{1}{2}\Delta t$$
 step on $\partial_t Q(\boldsymbol{x},t) = \phi(Q(\boldsymbol{x},t))$.

2. $\frac{1}{4}\Delta t$ step on $w_t(\boldsymbol{x},t) = -\frac{\delta}{Re}\rho$.

3. $\frac{1}{2}\Delta t$ step on Navier-Stokes; Calculate $\partial_x u(\boldsymbol{x},t)$, $\partial_z u(\boldsymbol{x},t)$, $\partial_x w(\boldsymbol{x},t)$, $\partial_z w(\boldsymbol{x},t)$.

4. $\frac{1}{4}\Delta t$ step on $\partial_t w(\boldsymbol{x},t) = -\frac{\delta}{Re}\rho$.

5. Δt step on $\partial_t Q(\boldsymbol{x},t) + A\partial_x Q(\boldsymbol{x},t) + B\partial_z Q(\boldsymbol{x},t) = 0$.

6. $\frac{1}{4}\Delta t$ step on $\partial_t w(\boldsymbol{x},t) = -\frac{\delta}{Re}\rho$.

7. $\frac{1}{2}\Delta t$ step on Navier-Stokes; Calculate $\partial_x u(\boldsymbol{x},t)$, $\partial_z u(\boldsymbol{x},t)$, $\partial_x w(\boldsymbol{x},t)$, $\partial_z w(\boldsymbol{x},t)$.

8. $\frac{1}{4}\Delta t$ step on $\partial_t w(\boldsymbol{x},t) = -\frac{\delta}{Re}\rho$.

9. $\frac{1}{2}\Delta t$ step on $\partial_t Q(\boldsymbol{x},t) = \phi(Q(\boldsymbol{x},t))$.

In each time step, the system of ordinary differential equations resulting from the source term of the moment system is solved with the classical Runge-Kutta method. The Navier-Stokes equation is solved with the projection method by Long Lee [9]. The solution is used to calculate the discrete derivatives

$$\partial_{x}u(x_{i},y_{j},t^{n}) = \frac{u_{i+\frac{1}{2},j}^{n} - u_{i-\frac{1}{2},j}^{n}}{\Delta x}, \quad i = 1,\dots, m, \quad j = 1,\dots, m,$$

$$\partial_{z}u(x_{i},y_{j},t^{n}) = \frac{u_{i,j+\frac{1}{2}}^{n} - u_{i,j-\frac{1}{2}}^{n}}{\Delta z}, \quad i = 1,\dots, m, \quad j = 1,\dots, m,$$

$$\partial_{x}w(x_{i},y_{j},t^{n}) = \frac{w_{i+\frac{1}{2},j}^{n} - w_{i-\frac{1}{2},j}^{n}}{\Delta x}, \quad i = 1,\dots, m, \quad j = 1,\dots, m,$$

$$\partial_{z}w(x_{i},y_{j},t^{n}) = \frac{w_{i,j+\frac{1}{2}}^{n} - w_{i,j-\frac{1}{2}}^{n}}{\Delta z}, \quad i = 1,\dots, m, \quad j = 1,\dots, m.$$

The solution of the homogeneous system of moment equations is calculated with the high-resolution Wave Propagation Algorithm by LeVeque described in subsubsection 4.1.2.

5.5 Numerical Simulation for the Coupled Moment System in a two-dimensional Flow

In the two-dimensional case we consider the sedimentation of a droplet of rod-like particles.

Example 5.6. We consider the two-dimensional moment system (10) coupled to the flow equations (11) on the domain $[0, 100] \times [0, 100]$ with doubly periodic boundary conditions. The initial values are set to

$$u(x, y, 0) = v(x, y, 0) = 0$$

$$\rho(x, y, 0) = \exp(-0.025((x - 50)^2 + (y - 75)^2))$$

$$C_i(x, y, 0) = S_i(x, y, 0) = 0, \quad i = 1, \dots, N$$

We set the parameter values to $\delta = 1$, Re = 1 and vary the rotational diffusion parameter to consider $D_r = 1$ and $D_r = 0.1$.

In Figure 12 we show the sedimenting droplet at three different times using $D_r = 1$ and N = 4. The initially circular droplet deforms as it sediments.

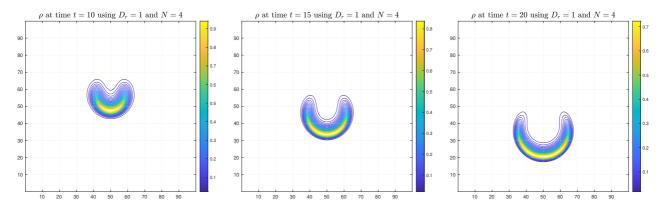


Figure 12: Approximation of the two-dimensional coupled problem using $D_r = 1$ and N = 4. Contour plots of density ρ are shown at times t = 10, 15, 20.

The solution structure at time t = 20 computed with fewer moment equations is shown in Figure 13. For N = 1 differences in the solution structure are clearly visible. For N = 2, 3 the solution structure compares well with those observed for N = 4.

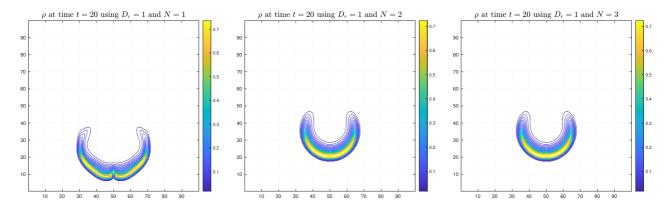


Figure 13: Approximation of the two-dimensional coupled problem at time t = 20 using $D_r = 1$ and from left to right N = 1, 2, 3.

Motivated by the error indicator derived for shear flow, we also consider the quantities

$$|\hat{R}_{2N+2}| := \left| -\frac{1}{4} \partial_x S_N - \frac{1}{4} \partial_z C_N - \frac{N+1}{2} (\partial_z w - \partial_x u) C_N - \frac{N+1}{2} (\partial_z u + \partial_x w) S_N \right|$$

$$|\hat{R}_{2N+3}| := \left| \frac{1}{4} \partial_x C_N - \frac{1}{4} \partial_z S_N - \frac{N+1}{2} (\partial_z w - \partial_x u) S_N + \frac{N+1}{2} (\partial_z u + \partial_x w) C_N \right|.$$

In Figure 14 we show contour plots of $|\hat{R}_{2N+2}|$ for N=1,2,3 at time t=20. Contour plots of $|\hat{R}_{2N+3}|$ look similar and are therefore not shown here. The error indicator shows the expected behavior. In particular it becomes smaller as N increases, indicating that this quantity is well suited as error indicator.

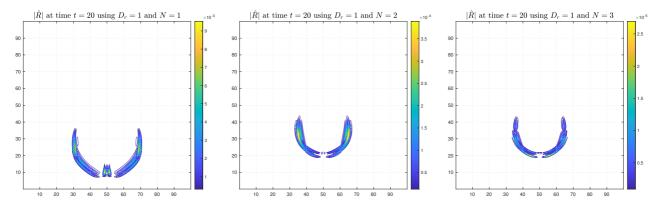


Figure 14: $|\hat{R}_{2N+2}|$ at time t=20 using $D_r=1$ and from left to right N=1,2,3. Note the different scales of the colorbar.

In Figure 15 we show the sedimenting droplet at different times for $D_r = 0.1$ and N = 4. In this case the droplet starts to split into three smaller droplets with high density.

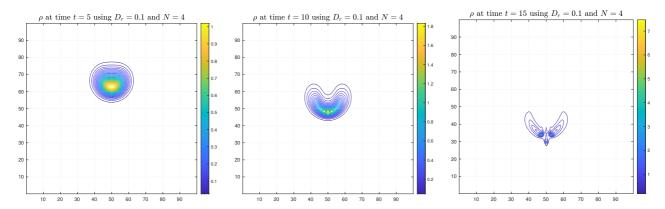


Figure 15: Approximation of the two-dimensional coupled problem using $D_r = 0.1$ and N = 4. Contour plots of density ρ are shown at times t = 5, 10, 15.

In Figure 16 we show the solution at time t = 15 computed using N = 1, 2, 3.

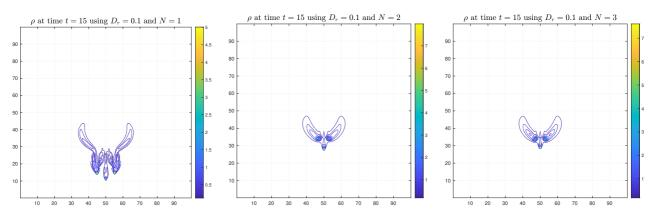


Figure 16: Approximation of the two-dimensional coupled problem at time t = 15 using $D_r = 0.1$ and N = 1, 2, 3.

For N=1 and N=2 we observe small negative values of density which are unphysical. In Figure 17 we show contour plots of the corresponding error indicators $|\hat{R}_{2N+2}|$.

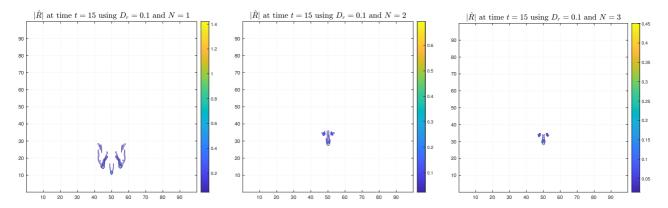


Figure 17: $|\hat{R}_{2N+2}|$ at time t=15 using $D_r=0.1$ and from left to right N=1,2,3. Note the different scales of the colorbar.

The error indicator predicts a relatively large error in regions where the concentration is very large. In such regions an assumption analogously to inequality (18) from Theorem 3.3 might not even be satisfied and the use of the considered quantity as error indicator might not be justified. Furthermore, note that high concentrations of rod-like particles located at small regions in space might arise as solutions of the coupled system (1) but might not correspond to solution structures observed in the sedimentation process. A reason for this discrepancy is that our coupled kinetic-fluid model was derived under the assumption of a dilute suspension. In the concentrated regime so-called excluded volume effects would have an influence on the microscopic orientation and consequently on the solution structure of the coupled model. In the future we plan to include such effects into the model equations.

All two-dimensional computations were performed on a grid with 512×512 grid cells.

6 Conclusions

We presented a numerical discretisation of the coupled hyperbolic moment systems which approximate a simplified multiscale model for sedimentation in suspensions of rod-like particles. For the shear flow problem, an experimental study confirmed second order convergence. We adaptively adjusted the level of detail of the model by coupling moment systems with different numbers of moment equations. We derived a conservative high-resolution finite volume method for solving the moment systems with different resolution. A theoretically justified error indicator was introduced and used to determine regions in which an accurate approximation requires a higher number of moment equations.

A future goal is the derivation of physically more realistic, moment based models and efficient numerical methods that approximate the dynamics of sedimenting rod-like particles dispersed in a three-dimensional fluid.

Acknowledgments

Funded by the Deutsche Forschungsgemeinschaft (DFG, German Research Foundation) - SPP 2410 Hyperbolic Balance Laws in Fluid Mechanics: Complexity, Scales, Randomness (CoScaRa), within the Project

"A posteriori error estimators for statistical solutions of barotropic Navier-Stokes equations" 525877563 and FOR 5409 Structure-preserving Numerical Methods for Bulk and Interface Coupling of Heterogeneous Models, within the Project "Structure-Preserving Methods for Complex Fluids" 463312734.

References

- [1] S. Bartels. Numerical methods for nonlinear partial differential equations, volume 47 of Springer Series in Computational Mathematics. Springer, Cham, 2015.
- [2] C. Z. Cheng and G. Knorr. The integration of the vlasov equation in configuration space. *Journal of Computational Physics*, 22(3):330–351, 1976.
- [3] S. Dahm and C. Helzel. Hyperbolic systems of moment equations describing sedimentation in suspensions of rod-like particles. *Multiscale Modeling & Simulation*, 20(3):1002–1039, 2022.
- [4] M. Doi and S. F. Edwards. *The theory of polymer dynamics*. International series of monographs on physics. Oxford Univ. Press, 1986.
- [5] E. Guazzelli and J. Hinch. Fluctuations and instability in sedimentation. *Annual Review of Fluid Mechanics*, 43(1):97 116, 2011.
- [6] E. Guazzelli, J. F. Morris, and S. Pic. A Physical Introduction to Suspension Dynamics. Cambridge Texts in Applied Mathematics. Cambridge University Press, 2011.
- [7] C. Helzel and M. Schneiders. Numerical approximation of the smoluchowski equation using radial basis functions. *Journal of Computational Mathematics*, 38(1):176 194, 2020.
- [8] C. Helzel and A. E. Tzavaras. A kinetic model for the sedimentation of rod-like particles. *Multiscale Modeling and Simulation*, 15:500 536, 2017.
- [9] L. Lee. A class of high-resolution algorithms for incompressible flows. Computers and Fluids, 39(6):1022 1032, 2010.
- [10] R. J. LeVeque. Wave propagation algorithms for multidimensional hyperbolic systems. *Journal of Computational Physics*, 131(2):327 353, 1997.
- [11] K. Wegener, D. Kuzmin, and S. Turek. Efficient numerical solution of the fokker-planck equation using physics-conforming finite element methods. *Journal of Numerical Mathematics*, 0(0), 2023. doi:doi:10.1515/jnma-2023-0017.