# LitE-SNN: Designing Lightweight and Efficient Spiking Neural Network through Spatial-Temporal Compressive Network Search and Joint Optimization

Qianhui Liu<sup>1</sup>, Jiaqi Yan<sup>2</sup>, Malu Zhang<sup>3</sup>, Gang Pan<sup>2</sup> and Haizhou Li<sup>4,1</sup>

<sup>1</sup>National University of Singapore, Singapore

<sup>2</sup>Zhejiang University, China

<sup>3</sup>University of Electronic Science and Technology of China, China

<sup>4</sup>The Chinese University of Hong Kong, Shenzhen (CUHK-Shenzhen), China

### **Abstract**

Spiking Neural Networks (SNNs) mimic the information-processing mechanisms of the human brain and are highly energy-efficient, making them well-suited for low-power edge devices. However, the pursuit of accuracy in current studies leads to large, long-timestep SNNs, conflicting with the resource constraints of these devices. In order to design lightweight and efficient SNNs, we propose a new approach named LitESNN that incorporates both spatial and temporal compression into the automated network design process. Spatially, we present a novel Compressive Convolution block (CompConv) to expand the search space to support pruning and mixed-precision quantization while utilizing the shared weights and pruning mask to reduce the computation. Temporally, we are the first to propose a compressive timestep search to identify the optimal number of timesteps under specific computation cost constraints. Finally, we formulate a joint optimization to simultaneously learn the architecture parameters and spatial-temporal compression strategies to achieve high performance while minimizing memory and computation costs. Experimental results on CI-FAR10, CIFAR100, and Google Speech Command datasets demonstrate our proposed LitESNNs can achieve competitive or even higher accuracy with remarkably smaller model sizes and fewer computation costs. Furthermore, we validate the effectiveness of our LitESNN on the trade-off between accuracy and resource cost and show the superiority of our joint optimization. Additionally, we conduct energy analysis to further confirm the energy efficiency of LitESNN.

### 1 Introduction

Spiking Neural Networks (SNNs) have gained great attention in recent years due to their ability to mimic the information-processing mechanisms of the human brain. They use the timing of the signals (spikes) to communicate between neuronal units. A unit in SNNs is only active when it receives or emits a spike, enabling event-driven processing and high

energy efficiency. Moreover, the received spikes are weight-accumulate into the membrane potential using only accumulate (AC) operations, which consumes much lower energy than the standard energy-intensive multiply-accumulate (MAC) strategy in artificial neural networks (ANNs) [Farabet et al., 2012]. The processing mechanism of SNN can be realized in neuromorphic hardware, such as Truenorth [Merolla et al., 2014], Loihi [Davies et al., 2018], etc.

The energy efficiency advantages of SNNs make them well-suited for deployment on low-power edge devices. These devices typically have significant resource constraints, such as limited memory capacity and computing resources. Yet, achieving high accuracy with SNN often requires large networks and extended processing timesteps, as they provide superior feature learning and more nuanced data representation. However, this approach increases the demands on memory and computation, which poses challenges for deployment on resource-constrained devices and undermines the potential advantages of SNNs.

Neural architecture search (NAS) aims to automate the neural network design under specific resource constraints. Recent studies have applied NAS to SNN to enable flexible and effective network design and have demonstrated better performance compared to manually designed SNN architectures. However, most of these works do not consider resource constraints in the search process [Na et al., 2022; Che et al., 2022] and only aim at improving the accuracy. While [Kim et al., 2022a] considers the number of spikes, thereby reducing communication overhead, this metric alone is insufficient for a comprehensive evaluation of resource consumption. To better evaluate resource utilization, we use model size for assessing memory footprint, which is also related to memory access energy, and computation complexity for measuring computational cost. These metrics offer more direct and comprehensive indicators of memory and computing resource demands [Zhang et al., 2016].

To design a lightweight and efficient SNN characterized by small model size and low computation complexity as well as high performance, we incorporate compression within the NAS framework. Existing model compression techniques, including pruning and quantization, reduce the number of parameters and the number of bits used to represent each parameter, respectively, benefiting memory footprint, power efficiency and computational complexity. However, existing SNN pruning and quantization works are all based on fixed architectures, remaining a question of how to integrate them into evolving SNN architectures in search process. In addition to spatial domain, SNNs uniquely feature a temporal domain that dictates time iterations (also known as timesteps). By compressing these iterations, we can directly reduce computational operations and save energy. As current SNN-based NAS methods all originate from CNNs and lack temporal considerations, the potential of implementing the compressive timesteps in NAS has not yet been exploited.

In this paper, we introduce a novel approach named LitESNN that incorporates both spatial and temporal compression into the automated network design process, aimed at designing SNNs with compact models and lower computational complexity. Spatially, we propose a Compressive Convolution block (CompConv) that expands the search space to incorporate pruning and quantization. Considering the variable synaptic formats in neuromorphic hardware, CompConv supports mixed-precision quantization to make the network design more flexible and efficient. Meanwhile, we utilize the shared weights and shared pruning masks to reduce the computation introduced by mixed-precision. Temporally, we propose a compressive timestep search that is tailored for the temporal domain of SNNs. Given the computational cost constraint, the model can find the optimal timesteps in accordance with the architecture and spatial compression. Finally, we formulate a multi-objective joint optimization that simultaneously determines the network architecture and compression strategies. This joint optimization ensures a cohesive optimization of these factors, avoiding local optimal and suboptimal global solutions resulting from multiple singleobjective optimizations. We conduct the experiments on two image datasets CIFAR10, CIFAR100 and a speech dataset Google Speech Command. Experimental results show that our proposed LitESNNs achieve competitive accuracy with remarkably smaller model sizes and fewer computation costs. Furthermore, we validate the effectiveness of our LitESNN in balancing accuracy with resource cost and the superiority of our joint optimization. Additionally, we conduct energy analysis to further confirm the energy efficiency of LitESNN.

## 2 Related Work

#### 2.1 Neural Architecture Search

Neural architecture search (NAS) aims to automatically design neural architectures that achieve optimal performance using limited resources. In artificial neural networks (ANNs), NAS networks have surpassed manually designed architectures on many tasks such as image classification [Liu et al., 2019; Cai et al., 2019]. In SNN domain, [Na et al., 2022] presented a spike-aware NAS framework involving direct supernet training and an evolutionary search algorithm with spike-aware fitness. However, this approach is confined to exploring a few predefined blocks, limiting the potential to discover optimal designs beyond them. [Kim et al., 2022a] selected the architecture that can represent diverse spike activation patterns across different data samples. [Che et al., 2022] proposed a spike-based differentiable hierarchical search based on the DARTS [Liu et al., 2019] framework. The SNNs de-

signed by these two works are more flexible and have better accuracy, however, their focus is solely on the accuracy aspect, neglecting critical factors like resource costs. Moreover, they do not consider the time domain during the search process, which is an important aspect of SNN.

### 2.2 Model Compression

Pruning involves removing unnecessary connections to reduce the number of parameters and computational needs. In ANNs, many existing studies employed important scores-based pruning [Sehwag *et al.*, 2020], which involves training importance scores for each weight to quantify its relevance in predictions. In SNNs, [Chen *et al.*, 2021] proposed a gradient-based rewiring method to learn the connectivity and weight parameters of SNNs. [Chen *et al.*, 2022] addressed the pruning of deep SNNs by modeling the state transition of dendritic spine. [Kim *et al.*, 2022b] introduced the lottery ticket hypothesis-based pruning for sparse deep SNNs.

Quantization reduces the number of bits used to represent each parameter to reduce the memory footprint and computation complexity. Some ANN-based works [Sehwag et al., 2020; Cai and Vasconcelos, 2020] set the quantizer based on the weight and activation distribution. [Rueckauer et al., 2017] converted the binary ANN to obtain a binary SNN. [Srinivasan and Roy, 2019] used STDP to learn the one-bit weight synapses. However, these methods apply uniform bitwidth, neglecting the different sensitivities of different filters. [Lui and Neftci, 2021] employed a layer-wise Hessian trace analysis for bit-width allocation per layer, but it is limited to a three-layer shallow network.

There are several works that consider both pruning and quantization. [Deng et al., 2021] adapted ADMM optimization with spatio-temporal backpropagation for SNN pruning and quantization. However, this approach is performed sequentially and may lead to suboptimal results, e.g., the best network architecture for the dense and full-precision model is not necessarily the optimal one after pruning and quantization [Wang et al., 2020]. [Rathi et al., 2018] presented a joint pruned and quantized SNN with STDP-based learning, but it is limited to a fixed and shallow (two layers) structure. Current SNN research lacks a comprehensive approach that simultaneously considers the neural architecture design, pruning and quantization. Therefore, we need a solution to jointly optimize these aspects. Similar work in ANN needs to train a large supernet and distill a number of smaller sub-networks, followed by training the accuracy predictors and evolutionary search [Wang et al., 2020]. The whole training process takes 100 GPU days on V100 GPU. Considering that SNNs usually require more training time than ANNs [Kim et al., 2022a], it is not practical to utilize this approach for SNNs.

In time domain, [Li et al., 2023] dynamically determines the number of timesteps during inference on an input-dependent basis. While this work effectively reduces timesteps, it is limited to the inference stage and cannot be optimized together with other training parameters, which also makes it unsuitable for use in NAS. In this paper, we will jointly optimize the pruning, mixed-precision quantization, and timestep compression through the NAS framework to develop lightweight and efficient SNNs.

# 3 Method

### 3.1 Preliminary

We choose a widely used spiking neural model Leaky Integrate-and-Fire (LIF) to describe the neural behavior. The dynamics of iterative version [Zheng *et al.*, 2021] can be written as:

$$u_i^{t,n} = \tau_{decay} u_i^{t-1,n} (1 - y_i^{t-1,n}) + \sum_j W_{i,j}^n y_j^{t,n-1}$$
 (1)

where  $\tau_{decay}$  denotes the membrane decay constant,  $W_{ij}$  is the synaptic weight between the j-th neuron (or feature map) and the i-th neuron (or feature map). If the membrane potential at timestamp t of the neuron in n-th layer  $u^{t,n}$  is larger than the threshold  $V_{th}$ , the output spike  $y_i^{t,n}$  is set to 1; otherwise it is set to 0. Our method builds upon the search space of spikeDHS [Che  $et\ al.$ , 2022], which is a spiking-based differentiable hierarchical search framework that can find best-performed architectures for SNNs. The search space consists of a number of cells and each cell (depicted in Figure 1(a)) is defined as a repeated and searchable unit with N nodes (depicted in Figure 1(b)),  $\{x_i\}_N$ . Each cell receives input from two previous cells and forms its output by concatenating all outputs of its nodes. Each node can be described by:

$$x_j = f(\sum_{i < j} o^{i,j}(x_i)) \tag{2}$$

where f is a spiking neuron taking the sum of all operations as input,  $o^{(i,j)}$  is the operation associated with the directed edge connecting node i and j. During search, each edge is represented by a weighted average of candidate operations. The information flow connecting node i and node j becomes:

$$\bar{o}^{(i,j)}(x) = \sum_{o \in \mathcal{O}^{i,j}} \frac{exp(\alpha_o^{(i,j)})}{\sum_{o \in \mathcal{O}^{i,j}} exp(\alpha_o^{(i,j)})} \cdot o(x)$$
 (3)

where  $\mathcal{O}^{i,j}$  denotes the operation space on edge (i,j) and  $\alpha_o^{(i,j)}$  is the weight of operation o, which is a trainable continuous variable. After search, a discrete architecture is selected by replacing each mixed operation  $\bar{o}^{(i,j)}$  with the most likely operation  $o^{i,j}$  that has  $\max_{o\in\mathcal{O}^{(i,j)}}\alpha_o^{(i,j)}$ .

### 3.2 Compressive Convolution (CompConv)

To design lightweight and efficient SNNs, in this work, we incorporate compression techniques into the neural archi-

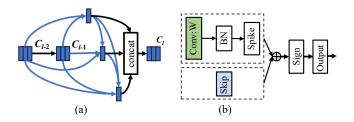


Figure 1: Hierarchical search space. (a) Cell structure search space with 3 nodes. (b) Within one node, two candidate operations are summed filtered by a sign function.

tecture search to take advantage of the efficiency and flexibility of automatic network design. To this end, we propose a novel compressive convolutional block (CompConv) to replace the standard convolution (green block in Figure 1) to enable the search of compressive SNNs. Neuromorphic hardware like Loihi is capable of supporting sparse kernels and variable synaptic formats [Davies *et al.*, 2018; Davies and others, 2021], which inspired us to utilize weight pruning and mixed-precision quantization for compression in LitESNN.

As shown in Figure 2(a), a naive solution to integrate mixed-precision quantization with pruning is to organize each bit-width quantization operation and the corresponding pruning mask into a separate branch and update each branch individually, which can be described

$$W_q^{(j)} = Q_j(W^{(j)}) (4)$$

$$e^{(j)}(W) = W_q^{(j)} \odot mask^{(j)}$$
 (5)

$$\bar{e}(W) = \sum_{j}^{len(B)} \frac{exp(\beta^{(j)})}{\sum_{j}^{len(B)} exp(\beta^{(j)})} e^{(j)}(W)$$
 (6)

$$W_{output} = \bar{e}(W) \tag{7}$$

where  $W^{(j)}$  represents the weight tensor of j-th branch,  $Q_j$  is a quantization function that follows [Cai  $et\ al.$ , 2017], which quantizes the input value by the j-th candidate bitwidth.  $mask^{(j)}$  is a binary matrix where each element indicates whether the weights have been pruned (assigned a 0) or retained (assigned a 1) of j-th branch. The details of pruning method will be introduced in Supplementary.  $W_q^{(j)}$  and  $e^{(j)}(W)$  represent the quantized weights and operation of j-th branch respectively.  $\beta^{(j)}$  is the weight of j-th operation and B denotes the bit-width candidate space. However, this approach significantly increases the computation, as we need to update the weights and mask for each individual branch. Additionally, it has been found in [Cai and Vasconcelos, 2020] that branches with low  $\beta$  values receive few gradients, potentially leading to the under-trained of weights and mask.

In contrast, our CompConv provides **a more efficient solution** by sharing the weights and pruning mask among all branches within a block. As depicted in Figure 2(b), we first quantize W with different bit-width in different branches to get  $W_q$  and then perform pruning mask on the weighted average of  $W_q$ . The Equation (4-7) can be rewritten as

$$W_q^{(j)} = Q_j(W) \tag{8}$$

$$e^{(j)}(W) = W_q^{(j)}$$
 (9)

$$\bar{e}(W) = \sum_{j}^{len(B)} \frac{exp(\beta^{(j)})}{\sum_{j}^{len(B)} exp(\beta^{(j)})} e^{(j)}(W) \qquad (10)$$

$$W_{output} = \bar{e}(W) \odot mask$$
 (11)

where we remove the  $W^{(j)}$  and  $mask^{(j)}$  in each branch and utilize universal shared W and mask instead. This modification allows the gradient to be fully applied to the W and

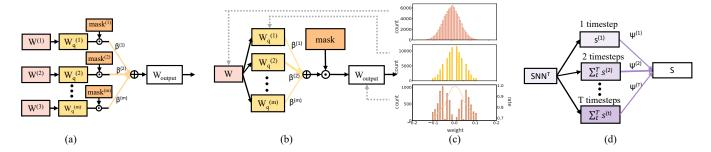


Figure 2: (a) A naive solution that integrates mixed-quantization with pruning. (b) Our proposed CompConv for a more efficient integration. (c) Visualization of the distribution of W,  $\bar{e}(W)$ , and  $W_{output}$  with pruning rates. (d) Our proposed timestep search solution.

mask, eliminating the possibility of underfitting and simplifying the search space. Overall, our proposed CompConv offers a more efficient solution for achieving compression with mixed-precision quantization and pruning in the search space of automatic lightweight SNN designs.

Figure 2(c) illustrates the distributions of W,  $\bar{e}(W)$ , and  $W_{output}$  with pruning rates. W displays a symmetric, continuous distribution with a central peak diminishing towards the edges.  $\bar{e}(W)$  represents the weighted average of W quantized with 2-bit and 4-bit precision, showing a discrete but similarly trending distribution. The pruning rate curve indicates that weights with smaller absolute values undergo more pruning due to their lower importance. Thus, the distribution of the  $W_{output}$  forms a pattern that is high on the sides and low at the center and far sides.

# 3.3 Compressive Timestep Search

The selection of timesteps in SNNs is crucial, as it influences the network's ability to process temporal information. A longer timestep can improve accuracy but comes with increased computational cost due to the necessity for more time iterations. Conversely, a shorter timestep may reduce computational cost but potentially at the expense of temporal detail and accuracy. Recognizing this, our work focuses on incorporating the timestep selection into the search process to automatically balance computational cost with performance.

To assess the computational operations associated with different timesteps, we follow the convention of the neuromorphic computing community to use the total synaptic operations (SynOps) metric [Wu *et al.*, 2021], defined as:

$$SynOps = (1 - p\%)k_h k_w C_{in} C_{out} HWS \qquad (12)$$

where p is the pruning rate,  $k_h$  and  $k_w$  denote the kernel height and width,  $C_{in}$  and  $C_{out}$  denote the input and output channel size, H and W is the height and width of the feature map. S is the average spike rate, which is originally defined as

$$S = \sum_{t}^{T} s^{(t)} \tag{13}$$

where T is the total time length,  $s^{(t)}$  indicates the average spike rate per neuron at the t-th timestep. We can see that

the number of timesteps will affect the spike rate S and, consequently, the computational cost of the network. As shown in Figure 2(d), to enable this search, we consider a range of candidate timestep count  $\{1, 2, \ldots, T\}$  and modify the Equation (13) by introducing trainable weights for each number of timesteps:

$$S = \sum_{t}^{T} \left( \frac{exp(\psi^{(t)})}{\sum_{t}^{T} exp(\psi^{(t)})} \sum_{t'}^{t} s^{(t')} \right)$$
(14)

where  $\psi^{(t)}$  is the weight of having t timesteps,  $\frac{exp(\psi^{(t)})}{\sum_{t}^{T}exp(\psi^{(t)})}$  is the relative weight with the total sum equaling 1. For illustration, consider a scenario where the total time length T is 6, and the relative weights for each timestep  $t \in \{1, 2, 3, 4, 5, 6\}$  are trained as [0, 0, 0, 0, 0.6, 0.4]. According to Equation (14), the spike rate S would include the sum of spike rates for the first 5 timesteps, plus 40% of the spike rate from the 6-th timestep. If the weight distribution changes to [0, 0, 0, 0, 0, 1], the spike rate S would be computed as the sum of spike rates across all 6 timesteps, which degenerate to Equation (13). The trained weights  $\psi$  allow us to evaluate the impact of the timestep selection on the overall network performance. We will introduce how to balance network performance against computational cost in Section 3.4.

# 3.4 Loss Function and Joint Optimization Algorithm

The objective of LitESNN is to identify SNNs that are both lightweight and efficient, achieving high performance while minimizing memory and computation costs. This can naturally be formulated as a multi-objective optimization problem. We formulate the following loss function:

$$Loss = Loss_{CE} + \lambda_1 Loss_{MEM} + \lambda_2 Loss_{COMP}$$
 (15)

where the coefficient  $\lambda_1$  and  $\lambda_2$  serve as regularization parameters that control the trade-off among  $Loss_{CE}$ ,  $Loss_{MEM}$  and  $Loss_{COMP}$ . The first term  $Loss_{CE}$  represents the crossentropy (CE) loss, responsible for evaluating the predictive accuracy of the SNN. Following [Che *et al.*, 2022], the original definition of  $Loss_{CE}$  is:

$$Loss_{CE} = CE^{(T)} = CE\left(\frac{1}{T}\sum_{t=1}^{T}O(t), y\right), \qquad (16)$$

where O(t) denotes the output of the SNN and y represents the target label. But as  $Loss_{CE}$  is also influenced by the number of timesteps, we rewrite it as:

$$Loss_{CE} = \sum_{t}^{T} \frac{exp(\psi^{(t)})}{\sum_{t}^{T} exp(\psi^{(t)})} \cdot CE^{(t)}$$
 (17)

The second term  $Loss_{MEM}$  quantify the memory usage of the network, which is measured by the model size:

$$Loss_{MEM} = b_w k_h k_w C_{in} C_{out} (1 - p\%)$$
 (18)

where  $b_w$  is the bit-width of the network weights. During search, the  $b_w$  is a weighted average of candidate bit-width and can be calculated as

$$b_w = \sum_{j}^{len(B)} \frac{exp(\beta^{(j)})}{\sum_{j}^{m} exp(\beta^{(j)})} \cdot q^{(j)}$$
 (19)

where  $q^j$  denotes the j-th bitwidth candidate. The third term  $Loss_{COMP}$  assesses the computational cost, which is affected not only by the number of synaptic operations (Syn-Ops) but also by the operational precision [Cai and Vasconcelos, 2020]. Therefore, we define this term as bit-SynOps, reflecting the computational complexity of the model. The corresponding equation is:

$$Loss_{COMP} = Bit-SynOps = b_w SynOps \qquad (20)$$

The joint optimization comprises two steps for each iteration. First, we conduct the first forward pass and update the weights, which constitute the foundational components of the network. Then, a second forward pass is conducted using the updated weights and we simultaneously update  $\beta$  and mask within our CompConv, as well as the  $\psi$  and architecture parameters  $\alpha$ . Both two steps apply the loss function in Equation (15). Our joint optimization ensures cohesive and efficient optimization, avoiding local optimal and suboptimal global solutions resulting from multiple single-objective optimizations [Wang  $et\ al.$ , 2020].

After search, we decode the cell structure (in Figure 1(a)) by retaining the two strongest incoming edges for each node and select the node operation (in Figure 1(b)) with the strongest edge, where the strength of edge is determined by  $\alpha$ . The bit-width (in Figure 2(b)) chosen for each cell is decoded by the branch with the highest weight  $\beta$ . We also select the number of timesteps with the highest weight  $\psi$  (in Figure 2(d)). During the retraining, we use the auxiliary loss as in [Che *et al.*, 2022]. The weights and masks are retrained to adapt to single-branch network. We adopt the surrogate gradient to direct train the SNN and use the Dspike function [Li *et al.*, 2021] to approximate the derivative of spike activity.

# 4 Experiments

### 4.1 Experimental Settings

**Datasets.** We evaluate our proposed LitESNN on two image datasets: CIFAR-10 [Krizhevsky *et al.*, 2009], CIFAR-100 [Krizhevsky *et al.*, 2009]. We also choose an audio dataset Google Speech Command (GSC) [Warden, 2018] which represents the keyword-spotting task commonly deployed on edge devices for quick responses.

Layer	CIFAR channel × feature size	GSC channel × feature size
stem	$(C_{\text{CIFAR}}) \times (32 \times 32)$	$(C_{\rm GSC}) \times (40 \times 98)$
Cell1	$(C_{CIFAR}) \times (32 \times 32)$	$(C_{GSC}) \times (40 \times 98)$
Cell2	$(C_{\text{CIFAR}}) \times (32 \times 32)$	$(C_{\rm GSC}) \times (40 \times 98)$
Cell3	$(2 \times C_{\text{CIFAR}}) \times (16 \times 16)$	$(2 \times C_{\rm GSC}) \times (20 \times 49)$
Cell4	$(2 \times C_{\text{CIFAR}}) \times (16 \times 16)$	$(2 \times C_{\rm GSC}) \times (20 \times 49)$
Cell5	$(2 \times C_{\text{CIFAR}}) \times (16 \times 16)$	$(4 \times C_{\rm GSC}) \times (10 \times 25)$
Cell6	$(4 \times C_{\text{CIFAR}}) \times (8 \times 8)$	$(4 \times C_{\rm GSC}) \times (10 \times 25)$
Cell7	$(4 \times C_{CIFAR}) \times (8 \times 8)$	· · · · · · · · · · · · · · · · · · ·
Cell8	$(4 \times C_{\text{CIFAR}}) \times (8 \times 8)$	-
Pooling	$(4 \times C_{CIFAR}) \times (1 \times 1)$	$(4 \times C_{GSC}) \times (1 \times 1)$
FC	10	12

Table 1: Network backbone for CIFAR and GSC datasets.

CIFAR-10 has 60,000 images of 10 classes with a size of  $32 \times 32$ . Among them, there are 50,000 training images and 10,000 testing images. CIFAR-100 has the same configurations as CIFAR-10, except it contains 100 classes. We split the dataset into 9,000 training samples and 1,000 test samples. The pre-processing method we use on these two datasets is the same as [Che *et al.*, 2022].

GSC has 35 words spoken by 2,618 speakers. Following the pre-processing method used in related studies [Yang et al., 2022], we split the dataset into 12 classes, which include 10 keywords and two additional classes. We apply Mel Frequency Cepstrum Coefficient (MFCC) to extract acoustic features. The sampling frequency is 16kHz, the frame length and shift are set to 30ms and 10ms, and the filter channel is defined as 40.

Hyperparameters. We implement our LitESNN using Pytorch on NVIDIA GeForce RTX 3080 (10G) GPUs. During the architecture search, we conduct 50 epochs with a batch size of 30. We use the SGD optimizer with momentum 0.9 and a learning rate of 0.025 to update network weights w and employ the Adam optimizer with a learning rate of  $3e^{-4}$  to update  $\beta$ , mask, and  $\alpha$ . During the retraining, we train for 200 epochs with a batch size of 50, using the SGD optimizer with momentum 0.9 and a cosine learning rate of 0.025. The neuron parameters  $\tau_{decay}$  and  $V_{reset}$  are set to 0.2 and 0 respectively. The threshold  $V_{th}$  is initialized to 0.5. The temperature parameter in Dspike function is set to 3 and the settings of other parameters follow [Che *et al.*, 2022].

**Architecture.** The architecture backbone is reported in Table 1. The stem layer has a structure of Conv-Spike-BN with a kernel size of  $3 \times 3$ . The initial channel counts are denoted as  $C_{\text{CIFAR}}$  and  $C_{\text{GSC}}$  for CIFAR and GSC datasets, with respective values of 48 and 16 during the search. For the rest of the network, we employ 8 searchable cells on CIFAR dataset and 6 searchable cells on GSC dataset. The final two layers are a global pooling and a fully-connected layer. Each of the searchable cells has 4 nodes with each node containing two candidate operations: Conv  $3\times3$  and skip. In this paper, the bit-width candidate space is set as  $\{1, 2, 4\}$ . For image datasets, we search on CIFAR-10 and then retrain on target datasets including CIFAR-10 and CIFAR-100. For audio dataset GSC, we use the architecture searched on its own. During retraining,  $C_{\text{CIFAR}}$  is increased to 144 to extract more features from raw data. The auxiliary loss is applied at Cell6 for CIFAR dataset and Cell5 for GSC dataset. To facilitate

	CIFAR-10				CIFAR-100					
Model	Acc. (%)	Model Size (MB)	Bit-SynOps (M)	Bitwidth.	#Timesteps	Acc. (%)	Model Size (MB)	Bit-SynOps (M)	Bitwidth.	#Timesteps
[Rueckauer et al., 2017]	83.35	0.27	-	1	4			-		
[Srinivasan and Roy, 2019]	66.23	2.10	-	1	25			-		
[Chen et al., 2021]	92.54 92.50	41.73 17.68	847 638	32 (FP) 32 (FP)	8 8	69.36 67.47	11.60 2.56	1179 882	32 (FP) 32 (FP)	8
[Deng et al., 2021]	87.84 87.59	8.62 2.87	-	3 3	8 8	57.83 55.95	5.75 2.87	-	3 1	8
[Kim et al., 2022b]	93.50 93.46	12.02 2.88	950 560	32 (FP) 32 (FP)	5 5	71.45 71.00	12.02 2.88	663 517	32 (FP) 32 (FP)	5 5
[Chen et al., 2022]	92.49 90.21	3.28 1.10	1290 1245	32 (FP) 32 (FP)	8 8			-		
[Kim et al., 2022a]	94.12 93.73	199.72 168.24	166504 133203	32 (FP) 32 (FP)	8 5	73.04 70.06	82.84 77.60	39243 27735	32 (FP) 32 (FP)	5 5
[Na et al., 2022]	93.15 92.54	83.68 21.76	18739 12787	32 (FP) 32 (FP)	8	69.16	42.76	19547	32 (FP)	8
[Che et al., 2022]	95.50 95.36	56.00 56.00	41781 40564	32 (FP) 32 (FP)	6 6	76.25 76.03	56.00 48.00	51577 50270	32 (FP) 32 (FP)	6
[Xu et al., 2023]	93.41	44.68	-	32 (FP)	4			-		
[Shen et al., 2023]	91.09	25.12	-	32 (FP)	2	73.48	25.12	-	32 (FP)	4
Our Work (large) Our Work (medium) Our Work (small)	95.60±0.24 94.52±0.05 91.98±0.15	3.60 1.23 0.55	2863 913 298	searched searched searched	searched (6) searched (5) searched (4)	77.10±0.04 74.51±0.35 69.55±0.11	3.62 1.27 0.59	3590 1110 372	searched searched searched	searched (6) searched (5) searched (4)

Table 2: Performance comparison with the state-of-the-art lightweight SNNs on CIFAR10 and CIFAR100 datasets.

a comparison with state-of-the-art SNNs which span a wide range of model size and Bit-SynOps on CIFAR, we set three scales of LitESNNs. Large scale uses the  $\lambda_1,\,\lambda_2$  and p of 0, 0 and 50; medium scale employs  $5e^{-10},\,5e^{-14}$  and 80; and small scale adopt  $1e^{-9},\,1e^{-13}$  and 90. On GSC, we use  $\lambda_1,\,\lambda_2$  and p of  $1e^{-9},\,1e^{-13}$  and 70.

### 4.2 Comparison with Existing SNNs

Table 2<sup>1</sup> presents a comprehensive comparison between our proposed LitESNNs and other state-of-the-art lightweight SNNs on CIFAR10 and CIFAR-100 datasets. Our largescale LitESNN achieves state-of-the-art accuracy on CIFAR-10 and CIFAR-100 datasets while maintaining a remarkably compact model size of 3.60MB and 3.62MB and relatively fewer BitSynOps of 2863M and 3590M. We can see that, this compressed SNN achieves superior accuracy compared with the baseline model without compression [Che et al., 2022]. This result reveals the potential of compression to remove noisy and irrelevant connections to enhance the ability to capture valuable information. Our small-scale LitESNN has a model size of only 0.55MB and Bit-SynOps of 298M, smaller than all other models except the model size of [Rueckauer et al., 2017] on CIFAR-10 dataset. Nevertheless, it achieves a competitive accuracy of 91.98%, outperforming [Rueckauer et al., 2017] by a big margin of 8.63%. Notice that [Chen et al., 2021], [Kim et al., 2022b] and [Chen et al., 2022] also maintain a good performance with relatively small model size and Bit-SynOps. This is because they employ

Model	Acc. (%)	Model Size (MB)	Bit-SynOps (M)	Bitwidth.	#Timesteps
[Yılmaz et al., 2020]	75.20	0.468	_	32 (FP)	10
[Orchard et al., 2021]	88.97	0.952	-	32 (FP)	-
[Yang et al., 2022]	92.90	0.36	768	32 (FP)	32
Our Work	94.14±0.06	0.30	37	searched	searched (3)

Table 3: Performance comparison with other SNNs on Google Speech Command dataset.

effective pruning methods to reduce the number of parameters. Despite this, under similar model sizes or Bit-SynOps, our LitESNNs still achieve higher accuracy. For example, on CIFAR-10 dataset, our medium-scale LitESNN achieves 94.52% accuracy with a 1.23MB model, surpassing [Kim et al., 2022b] by 1% while being 1.6MB smaller. The results of our timestep search are also shown in Table 2. From large-scale to small-scale LitESNN, we observe that the optimal number of timesteps decreases from 6 to 4. This is because the increased  $\lambda_1$  and  $\lambda_2$  values in the search impose stricter resource limits. Consequently, the network tends to select a smaller number of timesteps to minimize calculations.

On the GSC dataset, as reported in Table 3, our model gets an accuracy of 94.14% with a compact model size of 0.3M and Bit-SynOps of only 37M, which outperforms all the comparison methods in terms of accuracy and resource cost. It is worth noting that the model sizes of other compared methods are all less than 1MB. This is because GSC belongs to the keyword-spotting task that tends to run on the portable device. For such tasks, it is important to employ smaller models to minimize power consumption and speed up the response.

# **4.3** Effectiveness of $\lambda_1$ and $\lambda_2$

In this section, we vary  $\lambda_1$  and  $\lambda_2$  in Equation (15) and validate its effect on the trade-off between accuracy and resource

<sup>&</sup>lt;sup>1</sup>The results of comparison SNNs are from original papers, or (if not provided) from our experiments using publicly available code from the paper. If the original paper reported multiple results, we list two results with the highest accuracy in the table.

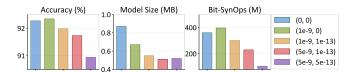


Figure 3: Ablation study of  $\lambda_1$  and  $\lambda_2$ .

Model	Acc. (%)	Model Size (MB)	Bit-SynOps (M)	Design Cost (GPU days)				
Sequential Optimization								
A + P + Q + T (large)	94.73	3.43	2426	7.04				
A + P + Q + T (medium)	92.76	1.40	1001	7.04				
A + P + Q + T (small)	85.99	0.73	505	7.04				
Joint Optimization								
LitESNN (large)	95.60	3.60	2863	5.01				
LitESNN (medium)	94.52	1.23	913	4.99				
LitESNN (small)	91.98	0.55	298	4.48				

Table 4: Performance comparison of our joint optimization with sequential optimization.

costs in the LitESNN on CIFAR-10 dataset. The other parameters maintain the same setting as our small-scale LitESNN.

Figure 3 illustrates that increasing  $\lambda_1$  and  $\lambda_2$  leads to stricter resource limits, resulting in a trend of smaller network sizes and fewer Bit-SynOps, but at the expense of accuracy. Notably,  $\lambda_1$  (the memory coefficient) and  $\lambda_2$  (the computational cost coefficient) have interconnected effects on model size and Bit-SynOps. For instance, a rise in  $\lambda_2$  alone, altering the network's search setting from (1e-9, 0) to (1e-9, 1e-13), impacts both Bit-SynOps and model size. This is because the constraint on Bit-SynOps limits model size, reducing both metrics. Similarly, adjusting the settings from (1e-9, 1e-13) to (5e-9, 1e-13) also decreases both model size and Bit-SynOps. The search results demonstrate that  $\lambda_1$  and  $\lambda_2$  can trade-off between accuracy and computational cost, while also coordinating changes in model size and Bit-SynOps.

## 4.4 Comparison with Sequential Optimization

In this section, we conduct a comparative analysis between our LitESNNs and the SNNs optimized using the sequential scheme on CIFAR-10 dataset to validate the effectiveness our joint optimization scheme. The comparison models are derived by sequentially performing neural architecture search (A), pruning (P), quantization (Q) and timestep selection (T). The methods used in each step follow the corresponding scales of LitESNNs. We also conduct a comparison of the total time required to design the network from scratch (including search and retraining).

As shown in Table 4, the three versions of LitESNN consistently outperform models that are derived from sequential optimization, achieving higher accuracy with comparable model sizes and Bit-SynOps. Since each step in sequential models applies the same methods as LitESNNs, their inferior accuracy and longer design time demonstrate the effectiveness of our joint optimization. It is worth noting that the small-scale sequential model suffers a substantial accuracy loss. This can be attributed to its high sparsity of 90%, making it sensitive to parameter adjustments. Small changes in parameter values arising from subsequent quantization may have a large impact

Model	#Addition(M)	#Multiplication(M)	Energy (mJ)
ANN (large)	970.12	970.12	4.46
ANN (medium)	413.53	413.53	1.90
ANN (small)	221.63	221.63	1.02
AutoSNN [Na et al., 2022]	585.60	28.31	0.63
SpikeDHS [Che et al., 2022]	1305.65	23.89	1.26
LitESNN (large)	705.01	11.94	0.68
LitESNN (medium)	271.41	4.78	0.26
LitESNN (small)	129.74	2.39	0.13

Table 5: Energy cost comparison for a single forward.

on the network. Whereas our joint optimization takes into account the intertwined effects of various compressive factors, thereby effectively mitigating accuracy degradation.

### 4.5 Energy Consumption

In this section, we estimate the theoretical energy consumption of our LitESNN using the common approach in the neuromorphic community [Rathi and Roy, 2021; Li *et al.*, 2021]. The energy is measured in 45nm CMOS technology [Horowitz, 2014], where the addition operation costs 0.9 pJ energy and the multiplication operation costs 3.7 pJ. These energy values are based on 32-bit floating-point operations. Since our model uses quantization to a smaller bit width, the reported energy values for our model are overestimates compared to those of other models.

Table 5 presents the energy consumption of our LitESNNs and corresponding ANN counterpart with the same network architecture. Our LitESNNs with three scales respectively cost 0.68 mJ, 0.26 mJ and 0.13 mJ for a single forward and consumes over 6× lower energy compared with ANN. Compared with our baseline model SpikeDHS, LitESNNs achieve an energy reduction of more than 0.58mJ. We also compare our results with AutoSNN, which focuses on designing energy-efficient SNNs. Its energy consumption is comparable with our large-scale LitESNN, larger than our small and medium-scale LitESNNs. It's essential to acknowledge that energy consumption is not only from computation but also from memory access, a topic beyond the scope of our study as it is more about hardware design. Nevertheless, it's worth noting that our model's smaller size and lower bit-width can contribute to reducing access-related energy consumption.

### 5 Conclusion

In this paper, we propose the LitESNN to integrate spatiotemporal compression into the automatic network design. We present the CompConv that expands the search space to support pruning and mixed-precision quantization. Meanwhile, we propose the compressive timestep search to identify the optimal number of timesteps to process SNNs. We also formulate a joint optimization algorithm to learn these compression strategies and architecture parameters. Experimental results show that our LitESNN exhibits competitive accuracy, compact model size, and fewer computation costs, making it an attractive choice for deployment on resource-constrained edge devices and opening new possibilities for the practical implementation of SNNs in real-world applications.

### References

- [Cai and Vasconcelos, 2020] Zhaowei Cai and Nuno Vasconcelos. Rethinking differentiable search for mixed-precision neural networks. In *CVPR*, pages 2349–2358, 2020.
- [Cai *et al.*, 2017] Zhaowei Cai, Xiaodong He, Jian Sun, and Nuno Vasconcelos. Deep learning with low precision by half-wave gaussian quantization. In *CVPR*, pages 5918–5926, 2017.
- [Cai *et al.*, 2019] Han Cai, Ligeng Zhu, and Song Han. Proxylessnas: Direct neural architecture search on target task and hardware. In *ICLR*, 2019.
- [Che *et al.*, 2022] Kaiwei Che, Luziwei Leng, Kaixuan Zhang, Jianguo Zhang, Qinghu Meng, Jie Cheng, Qinghai Guo, and Jianxing Liao. Differentiable hierarchical and surrogate gradient search for spiking neural networks. *NeurIPS*, 35:24975–24990, 2022.
- [Chen *et al.*, 2021] Yanqi Chen, Zhaofei Yu, Wei Fang, Tiejun Huang, and Yonghong Tian. Pruning of deep spiking neural networks through gradient rewiring. In *IJCAI*, pages 1713–1721, 2021.
- [Chen *et al.*, 2022] Yanqi Chen, Zhaofei Yu, Wei Fang, Zhengyu Ma, Tiejun Huang, and Yonghong Tian. State transition of dendritic spines improves learning of sparse spiking neural networks. In *ICML*, pages 3701–3715, 2022.
- [Davies and others, 2021] Mike Davies et al. Taking neuromorphic computing to the next level with loihi2. *Intel Labs' Loihi*, 2:1–7, 2021.
- [Davies *et al.*, 2018] Mike Davies, Narayan Srinivasa, Tsung-Han Lin, Gautham Chinya, Yongqiang Cao, Sri Harsha Choday, Georgios Dimou, Prasad Joshi, Nabil Imam, Shweta Jain, et al. Loihi: A neuromorphic manycore processor with on-chip learning. *IEEE Micro*, 38(1):82–99, 2018.
- [Deng et al., 2021] Lei Deng, Yujie Wu, Yifan Hu, Ling Liang, Guoqi Li, Xing Hu, Yufei Ding, Peng Li, and Yuan Xie. Comprehensive snn compression using admm optimization and activity regularization. *IEEE Trans. Neural Netw. Learn. Syst.*, 2021.
- [Farabet et al., 2012] Clément Farabet, Rafael Paz, Jose Pérez-Carrasco, Carlos Zamarreño-Ramos, Alejandro Linares-Barranco, Yann LeCun, Eugenio Culurciello, Teresa Serrano-Gotarredona, and Bernabe Linares-Barranco. Comparison between frame-constrained fix-pixel-value and frame-free spiking-dynamic-pixel convnets for visual processing. Frontiers in Neuroscience, 6:32, 2012.
- [Horowitz, 2014] Mark Horowitz. 1.1 computing's energy problem (and what we can do about it). In 2014 IEEE international solid-state circuits conference digest of technical papers (ISSCC), pages 10–14. IEEE, 2014.
- [Kim et al., 2022a] Youngeun Kim, Yuhang Li, Hyoungseob Park, Yeshwanth Venkatesha, and Priyadarshini Panda.

- Neural architecture search for spiking neural networks. In *ECCV*, pages 36–56. Springer, 2022.
- [Kim *et al.*, 2022b] Youngeun Kim, Yuhang Li, Hyoungseob Park, Yeshwanth Venkatesha, Ruokai Yin, and Priyadarshini Panda. Exploring lottery ticket hypothesis in spiking neural networks. In *ECCV*, pages 102–120. Springer, 2022.
- [Krizhevsky *et al.*, 2009] Alex Krizhevsky, Geoffrey Hinton, et al. Learning multiple layers of features from tiny images. 2009.
- [Li *et al.*, 2021] Yuhang Li, Yufei Guo, Shanghang Zhang, Shikuang Deng, Yongqing Hai, and Shi Gu. Differentiable spike: Rethinking gradient-descent for training spiking neural networks. *NeurIPS*, 34:23426–23439, 2021.
- [Li *et al.*, 2023] Yuhang Li, Abhishek Moitra, Tamar Geller, and Priyadarshini Panda. Input-aware dynamic timestep spiking neural networks for efficient in-memory computing. *DAC*, 2023.
- [Liu *et al.*, 2019] Hanxiao Liu, Karen Simonyan, and Yiming Yang. DARTS: differentiable architecture search. In *ICLR*, 2019.
- [Lui and Neftci, 2021] Hin Wai Lui and Emre Neftci. Hessian aware quantization of spiking neural networks. In *International Conference on Neuromorphic Systems* 2021, pages 1–5, 2021.
- [Merolla et al., 2014] Paul A Merolla, John V Arthur, Rodrigo Alvarez-Icaza, Andrew S Cassidy, Jun Sawada, Filipp Akopyan, Bryan L Jackson, Nabil Imam, Chen Guo, Yutaka Nakamura, et al. A million spiking-neuron integrated circuit with a scalable communication network and interface. Science, 345(6197):668–673, 2014.
- [Na et al., 2022] Byunggook Na, Jisoo Mok, Seongsik Park, Dongjin Lee, Hyeokjun Choe, and Sungroh Yoon. Autosnn: Towards energy-efficient spiking neural networks. In *ICML*, pages 16253–16269. PMLR, 2022.
- [Orchard *et al.*, 2021] Garrick Orchard, E Paxon Frady, Daniel Ben Dayan Rubin, Sophia Sanborn, Sumit Bam Shrestha, Friedrich T Sommer, and Mike Davies. Efficient neuromorphic signal processing with loihi 2. In *SiPS*, pages 254–259. IEEE, 2021.
- [Rathi and Roy, 2021] Nitin Rathi and Kaushik Roy. Dietsnn: A low-latency spiking neural network with direct input encoding and leakage and threshold optimization. *IEEE Transactions on Neural Networks and Learning Systems*, 2021.
- [Rathi et al., 2018] Nitin Rathi, Priyadarshini Panda, and Kaushik Roy. Stdp-based pruning of connections and weight quantization in spiking neural networks for energy-efficient recognition. IEEE Transactions on Computer-Aided Design of Integrated Circuits and Systems, 38(4):668–677, 2018.
- [Rueckauer et al., 2017] Bodo Rueckauer, Iulia-Alexandra Lungu, Yuhuang Hu, Michael Pfeiffer, and Shih-Chii Liu.

- Conversion of continuous-valued deep networks to efficient event-driven networks for image classification. *Frontiers in Neuroscience*, 11:682, 2017.
- [Sehwag et al., 2020] Vikash Sehwag, Shiqi Wang, Prateek Mittal, and Suman Jana. Hydra: Pruning adversarially robust neural networks. NeurIPS, 33:19655–19666, 2020.
- [Shen *et al.*, 2023] Jiangrong Shen, Qi Xu, Jian K Liu, Yueming Wang, Gang Pan, and Huajin Tang. Esl-snns: An evolutionary structure learning strategy for spiking neural networks. In *AAAI*, 2023.
- [Srinivasan and Roy, 2019] Gopalakrishnan Srinivasan and Kaushik Roy. Restocnet: Residual stochastic binary convolutional spiking neural network for memory-efficient neuromorphic computing. *Frontiers in Neuroscience*, 13:189, 2019.
- [Wang et al., 2020] Tianzhe Wang, Kuan Wang, Han Cai, Ji Lin, Zhijian Liu, Hanrui Wang, Yujun Lin, and Song Han. Apq: Joint search for network architecture, pruning and quantization policy. In CVPR, pages 2078–2087, 2020.
- [Warden, 2018] Pete Warden. Speech commands: A dataset for limited-vocabulary speech recognition. *arXiv* preprint *arXiv*:1804.03209, 2018.
- [Wu et al., 2021] Jibin Wu, Yansong Chua, Malu Zhang, Guoqi Li, Haizhou Li, and Kay Chen Tan. A tandem learning rule for effective training and rapid inference of deep spiking neural networks. *IEEE Transactions on Neural Networks and Learning Systems*, 2021.
- [Xu et al., 2023] Qi Xu, Yaxin Li, Jiangrong Shen, Jian K Liu, Huajin Tang, and Gang Pan. Constructing deep spiking neural networks from artificial neural networks with knowledge distillation. In CVPR, pages 7886–7895, 2023.
- [Yang et al., 2022] Qu Yang, Qi Liu, and Haizhou Li. Deep residual spiking neural network for keyword spotting in low-resource settings. In *Interspeech*, pages 3023–3027, 2022.
- [Yılmaz *et al.*, 2020] Emre Yılmaz, Ozgür Bora Gevrek, Jibin Wu, Yuxiang Chen, Xuanbo Meng, and Haizhou Li. Deep convolutional spiking neural networks for keyword spotting. In *INTERSPEECH*, pages 2557–2561, 2020.
- [Zhang et al., 2016] Shijin Zhang, Zidong Du, Lei Zhang, Huiying Lan, Shaoli Liu, Ling Li, Qi Guo, Tianshi Chen, and Yunji Chen. Cambricon-x: An accelerator for sparse neural networks. In 2016 49th Annual IEEE/ACM International Symposium on Microarchitecture (MICRO), pages 1–12. IEEE, 2016.
- [Zheng *et al.*, 2021] Hanle Zheng, Yujie Wu, Lei Deng, Yifan Hu, and Guoqi Li. Going deeper with directly-trained larger spiking neural networks. In *AAAI*, volume 35, pages 11062–11070, 2021.