Delocate: Detection and Localization for Deepfake Videos with Randomly-Located Tampered Traces

Juan Hu¹, Xin Liao¹, Difei Gao², Satoshi Tsutsui³, Qian Wang⁴, Zheng Qin¹, Mike Zheng Shou²

¹ College of Computer Science and Electronic Engineering, Hunan University, China

² Show Lab, National University of Singapore, Singapore

³ ROSE Lab, Nanyang Technological University, Singapore

⁴ School of Cyber Science and Engineering, Wuhan University, China

Abstract

Deepfake videos are becoming increasingly realistic, showing subtle tampering traces on facial areas that vary between frames. Consequently, many existing Deepfake detection methods struggle to detect unknown domain Deepfake videos while accurately locating the tampered region. To address this limitation, we propose Delocate, a novel Deepfake detection model that can both recognize and localize unknown domain Deepfake videos. Our method consists of two stages named recovering and localization. In the recovering stage, the model randomly masks regions of interest (ROIs) and reconstructs real faces without tampering traces, resulting in a relatively good recovery effect for real faces and a poor recovery effect for fake faces. In the localization stage, the output of the recovery phase and the forgery ground truth mask serve as supervision to guide the forgery localization process. This process strategically emphasizes the recovery phase of fake faces with poor recovery, facilitating the localization of tampered regions. Our extensive experiments on four widely used benchmark datasets demonstrate that Delocate not only excels in localizing tampered areas but also enhances cross-domain detection performance.

1 Introduction

Deepfakes, AI-generated videos of people, pose serious threats to society [Chesney et al., 2019; Wang *et al.*, 2022], emphasizing the need for reliable detection methods. While some detection methods focus on specific forgery patterns, state-of-the-art Deepfake techniques generate different forgeries in varying regions of a facial image, as depicted in Fig. 3(a) [Rossler *et al.*, 2019; Zi *et al.*, 2020; Dolhansky *et al.*, 2020; Li *et al.*, 2020b]. This variability results in randomlylocated tampered traces, as shown in Fig. 3(b), making it difficult to anticipate the traces in the next frame based on previous ones or from one facial area to another. This complicates Deepfake detection, as methods relying on specific patterns can be easily evaded. In real-world scenarios, videos may be generated using unknown manipulation techniques, ren-

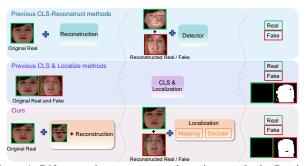


Figure 1: Diferences between ours and previous methods. Previous CLS-Reconstruct methods mainly emphasize classification while overlooking localization aspects. Previous CLS & Localize methods leverage real and fake labels for feature extraction, without initially modeling real samples to extract robust features. Our method integrates both classification and localization, with a dedicated focus on real samples, enabling us to extract features for enhanced performance.

dering tampered traces even harder to detect. Furthermore, real-world situations often require convincing users of fake videos. In this regard, pointing to the manipulated part of a face greatly assists users in understanding the underlying reasons behind the model decision. Thus, it is crucial to develop methods capable of not only recognizing tampered traces in unseen domains but also localizing forgery areas.

Recently, reconstruction-prediction-based methods have achieved relatively high detection performance. These methods typically involve the encoder and decoder that encode the input data into a low-dimensional representation and subsequently decode the original inputs from that representation. For example, [Khalid et al., 2020] use reconstruction scores to classify real and fake videos. Moreover, reconstructing and predicting future frame representations [Hu et al., 2022], forgery configurations [Chen et al., 2022b], pseudo training samples [Chen et al., 2022a], artifact representations [Dong et al., 2022], the whole faces [Cao et al., 2022; Shi et al., 2023], the masked relation [Yang et al., 2023], and mask regions [Chen et al., 2023] can boost the detection performance. However, as illustrated in Fig. 1, these methods overlook the importance of reprocessing the reconstructed results to locate the forgery areas. To push Deepfake forensics, works that tackle Deepfake localization [He et al., 2021; Guo et al., 2023; Kong et al., 2022; Lai et al., 2023; Huang et al., 2022; Zhao et al., 2023; Tânțaru et al., 2024] are emerged. As illustrated in Fig. 1, these methods utilize both real and fake labels to extract features, which may ignore the general features leading to a performance drop in cross-domain detection.

Our Ideas. We present two relatively under-explored ideas for reconstruction-prediction-based Deepfake detection methods. First, to address the tampered traces that appear randomly on a face, we design a unique masking strategy for a "Recovering" module, enforcing the model to extract unspecific features and amplifying the artifacts in Deepfake faces. Second, to pinpoint manipulated parts, we design a novel "Localization" module.

We name our method as Delocate, which, in essence, works as follows: It begins with only real face images and pretrains a masked autoencoder. This autoencoder is guided by facial parts, allowing it to highlight the unspecific inconsistent parts of faces in fake videos. Subsequently, the masked autoencoder predicts the masked regions of interest (ROIs) based on the unmasked facial parts and interframes. This strengthens the understanding of relationships between facial parts and their temporal consistency. To expose more tampered traces, we introduce a model to locate the forgery regions. During the localization stage, the outputs from the recovery stage are utilized for mapping and classification, simultaneously localizing the tampered regions of fake faces. The classification outcomes and localization results synergistically enhance each other to improve detection performance. Contributions. (1) We propose Delocate to learn representations guided by facial parts, enabling the detection of Deepfake videos in unknown domains.

(2) Unlike most detection methods that simply predict real or fake, **Delocate** can precisely localize tampered regions on faces. Learning to localize actually enhances the model's ability to detect fake videos.

(3) Extensive experiments on benchmark datasets, including FaceForensics++ (FF++) [Rossler *et al.*, 2019], Celeb-DF (CDF) [Li *et al.*, 2020b], DeeperForensics-1.0 (DFo) [Jiang *et al.*, 2020], DFDC [Dolhansky *et al.*, 2020] show that Delocate achieves effective performance under various metrics.

2 Related Work

Deepfake detection. The detection methods can be broadly divided into generalized (CLS-Generalize) methods and reconstruction-prediction-based (CLS-Reconstruct) methods. The generalized methods contain methods based on implicit clues, explicit clues, and both implicit and explicit clues. Methods implicit clues [Afchar et al., 2018; Nguyen et al., 2019; Tan et al., 2019; Rossler et al., 2019; Li et al., 2020a; Sun et al., 2021; Sabir et al., 2019; Zhao et al., 2021a; Sun et al., 2022; Chen et al., 2021; Zhao et al., 2021b; Dong et al., 2023] use supervised learning to distinguish genuine and fake videos without explicitly incorporating clues to detect Deepfake videos, making it challenging to understand the underlying detection clues. Methods that employ explicit clues [Li et al., 2018; Yang et al., 2019; Mittal et al., 2020; Luo et al., 2021; Nadimpalli and Rattani, 2022; Haliassos et al., 2021; Hu et al., 2022; Chai et al., 2020; Zheng et al., 2021; Guan et al., 2022; Hu *et al.*, 2022; Shiohara and Yamasaki, 2022; Wang et al., 2023] have achieved more promising performance. Furthermore, Huang et al. [Huang et al., 2023] explore explicit and implicit embeddings for Deepfake detection. However, given the rapid advancement of Deepfake technology, various falsification traces can be left behind, rendering detection methods that rely on explicit features vulnerable to attack.

The reconstruction-prediction-based methods [Khalid et al., 2020; Hu *et al.*, 2022; Chen et al., 2022b; Chen et al., 2022a; Dong et al., 2022; Cao et al., 2022; Yang et al., 2023; Chen et al., 2023; Shi *et al.*, 2023] are explained in Sec. 1. Though these methods achieve promising detection performance, they do not focus on forgery localization.

Deepfake localization. Kindly note that while there is a vast array of research papers on image localization, our discussion here is specifically focused on papers related to Deepfake localization (**CLS & Localize**). There are few works that focus on Deepfake localization. Kong et al. [Kong et al., 2022] use the noise map and semantic map to predict the forgery regions. Lai et al. [Lai et al., 2023] use the mask decoder to locate forgery areas and classify videos. Zhao et al. [Zhao et al., 2023] proposed RGB-Noise correlation to obtain the predicted manipulation regions. A recent paper [Chao et al., 2023] proposes a two-stream network for improving detection performance. These methods push the Deepfake forensic one step further to forgery localization, but they struggle to classify cross-domain Deepfake videos.

3 Method

This section presents the details of **Delocate** for Deepfake video detection. Specifically, the proposed method is composed of two stages: (1) Recovering for the Consistency Learning, and (2) Localization for the Discrepancy Learning stage, as shown in Fig. 2.

Notations. Let A^{or} , A^{of} , A^{rr} , A^{rf} , A^{mr} , A^{mf} , A^{olr} , A^{olf} , A^{olf} , A^{plr} , A^{plf} be original real faces, original fake faces, recovered real faces, recovered fake faces, masked real faces, masked fake faces, original real face localization, original fake face localization, predicted real face localization, and predicted fake face localization.

3.1 Recovering for Consistency Learning

In this stage, we perform self-supervised learning of real faces to learn generic facial part consistency features. As a result, the unspecific inconsistencies of fake faces with randomly-located tampered traces are exposed. Furthermore, we finetune the model with real faces and fake faces.

Masking strategy tailored to learn the consistent face representation. We design a facial part masking strategy to ensure that the model can learn the consistencies of all facial parts. The designed facial part masking strategy is different from the frame masking strategy of VideoMAE [Tong *et al.*, 2022].

First, as shown in Fig. 3(b), the tampered traces may only be sporadically present in one part and not related to other facial parts. Hence, we devise the masking strategy by considering Deepfake's domain knowledge. Specifically, we split the faces into different facial parts, i.e., eyes, cheek & nose, and lips, enabling the model to focus on both local and global

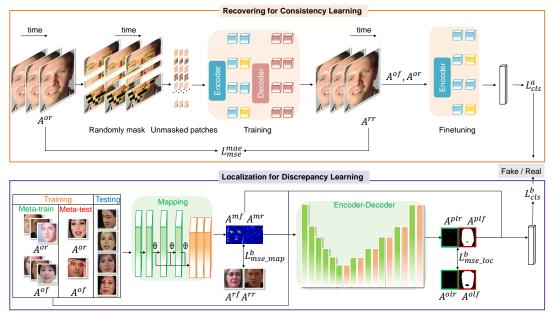


Figure 2: Pipeline of the propose Delocate. In the Recovering stage, Delocate learns unspecific features by developing the designed masking strategy and recovery process. In the Localization stage, Delocate leverage devised mapping module and encoder-decoder module to maximize the discrepancy between real videos and Deepfake videos and locate the forgery areas.



(a) Different forgery patterns (b) Random forgery traces

Figure 3: The significance of the randomly-located traces. Different forgery patterns employ different shapes to alter the face area, rendering random tampered traces across different frames, which cannot be predicted based on the current frame, resulting in strong unpredictability. (I) Face2Face in FF++. (II) FSGAN in DFDC (III) DeepFakes in FF++. (IV) Deepfake in Celeb-DF.

consistencies among all facial parts. We make this design choice because randomly masking pixels might disregard the importance of global consistency across various facial parts. Neglecting such global facial part consistency could impede the model's ability to learn accurate facial part consistency features, leading to difficulties in detecting differences between real and fake videos from reconstructed faces.

Second, the original masking strategy of VideoMAE [Tong *et al.*, 2022], with a high masking ratio, would make it too challenging to restore the original appearance without any artifacts or distortions. If reconstruction artifacts occur, real faces will contain them, and fake faces will display both reconstructed artifacts and tampering artifacts. This makes it difficult to distinguish between real and fake videos since both have artifacts. Therefore, we propose a masking strategy that focuses on ROIs and utilizes a relatively low masking ratio to enable the model to reconstruct the original faces more accurately.

The ROIs extraction is partially inspired by Facial Action Coding System (FACS) [Friesen and Ekman, 1978], which considers the action units of FACS as fundamental elements. Drawing from psychology studies [Friesen and Ekman, 1978; Wang *et al.*, 2014; Wang *et al.*, 2015; Li and Deng, 2020; Russell and Fernandez-Dols, 1997], it is well-known that real faces exhibit inherent consistency in these elements. Consequently, when we mask ROIs, it becomes more challenging to reconstruct these regions for fake faces compared to real faces.

We reference the action units of eyebrows, lower eyelid, nose root, cheeks, mouth corner, side of the chin, and chin to calculate bounding box coordinates according to facial keypoints. Specifically, R_1 and R_2 are the eyebrows, and R_3 and R_4 are the lower eyelid, and R_5 is the nose root, and R_6 and R_7 are the cheeks, and R_8 and R_9 are the mouth corner, and R_{10} is the side of the chin, and R_{11} is the chin. We discuss more about the masking strategy in the ablation study.

Network architecture. Our masked autoencoder is based on an asymmetric encoder-decoder architecture [He *et al.*, 2022]. To consider temporal correlation, the vanilla Vision Transformers (ViT) and joint space-time attention [Tong *et al.*, 2022] are adopted for recovering.

Recover masked faces. The masked patches of faces are dropped in the processing of the encoder, leaving the unmasked areas. In this way, the decoder predicts the missing facial part based on the unmasked areas. The reconstruction quality of masked patches is calculated with the MSE loss function L_{mse}^{mae} .

$$L_{mse}^{mae} = \frac{1}{n} \sum_{i=1}^{n} (A_i^{or} - A_i^{rr})^2.$$
(1)

If the model learns consistencies among facial parts, the loss between the reconstructed patches and the input patches should decrease. Our facial part masking strategy makes each part selected randomly, which enforces the model to learn the representation unspecific to any facial part. Furthermore, because this stage only uses real videos and does not use any Deepfake videos, it can prevent the model from over-fitting to any specific tampering pattern. In this way, the pretrained recovery model is obtained. Let $A^{rr} = RE^r \times A^{or}$, subject to $0 < RE^r < 1$, where RE^r represents the recovery quality of A^{or} . A higher score of RE^r indicates better reconstruction quality.

Finetuning the recovery model. We discard the decoder and apply the encoder to uncorrupted A^{or} and A^{of} for finetuning. The finetuning process uses a cross-entropy loss for detection.

$$L_{cls}^{a} = \frac{-1}{N} \sum_{i=1}^{N} \left[y_{i}^{A^{o}} \log p_{i}^{A^{o}} + (1 - y_{i}^{A^{o}}) \log(1 - p_{i}^{A^{o}}) \right],$$
(2)

where $p_i^{A^\circ}$ is the predicted label of original faces, $y_i^{A^\circ}$ is the groud truth label of original faces. Since the recovery model learns the facial part consistency of real videos, the well-trained encoder can extract the consistency features of real videos. For fake videos, as shown Fig. 3, they are generated by different forgery patterns and tampered with different areas, and the tampered traces can show up in random regions. Consequently, the tampered traces can not be predicted. If the masked areas contain tampered traces, the recovery process can be affected. If there are no tampered traces in the masked area, the tampered traces in unmasked areas can not be recovered. That is, regardless of whether the tampering traces will influence the recovery process, which makes the features extracted from the encoder different from those of the original videos.

3.2 Localization for Discrepancy Learning

In this stage, we leverage the well-trained recovery model from the first stage and map the recovery result to enlarge the discrepancy between real and fake videos.

Input data. We load the trained recovery model to obtain A^{or} , and input A^{of} , A^{or} , A^{rf} , and A^{rr} into the Localization stage. Let $A^{rf} = RE^f \times A^{of}$, where RE^f represents the recovery quality of A^{of} .

Data split strategy. To avoid over-fitting to specific Deepfake patterns, we use meta-learning [Jia *et al.*, 2021] and randomly divide the training data into Meta-train set and Metatest set, where fake faces in Meta-train and Meta-test have different manipulated patterns.

Network architecture. We utilize the first convolutional layer of ResNet-18 [He *et al.*, 2016]. Instead of directly utilizing ResNet-18, we employ the first three residual blocks of ResNet-18 and concat the outputs of these residual blocks. Second, the concatenated outputs are fed into three convolutional layers for face mapping. The dimensions of the mapped faces are $56 \times 56 \times 3$. In this way, A^{mr} and A^{mf} can be represented as, $A^{mr} = MA^r \times A^{rr}$, subject to $0 < MA^r < 1$, $A^{mf} = MA^r \times A^{rf}$, subject to $0 < MA^f < 1$, where MA^r and MA^f represent the mapping quality of A^{rr} and A^{rf} . Third, the extracted mapping features are leveraged for classification purposes. Fourth, these features, alongside the original faces and localization labels, are fed into an encoder-decoder framework.

The encoder incorporates the SENet architecture [Hu et al., 2018], while the decoder adopts the UNet framework [Ron-

neberger et al., 2015]. To enhance the network's focus on pivotal regions, the SCSE Module [Wu et al., 2022] is integrated into the decoder. The classification outcomes derived from the mapping features are governed by the constraint $L^b_{mse_map}$, establishing a link with the encoder-decoder's localization component. This localization module is similarly regulated by $L^b_{mse_loc}$. Both the mapping and localization results collectively contribute to the overall classification constraint L^b_{cls} . Instead of focusing on one task of classification and localization, our classification and localization results are mutually constrained and mutually promoted to facilitate us to complete multi-tasks of classification and localization.

Detection loss. To amplify the differences between A^{or} and A^{of} , we should satisfy:

$$A^{mr} - A^{mf} \gg A^{or} - A^{of}.$$
(3)

Combine the analyses of the A^{mr} , A^{mf} , A^{or} , and A^{of} , Eq. (3) can be represented as:

$$A^{rr}(MA^r - \frac{1}{RE^r}) \gg A^{rf}(MA^f - \frac{1}{RE^f}).$$
(4)

Since the recovery model is trained on real data A^{or} and the randomly-located traces of A^{of} could influence the recovery process, we have $A^{rr} > A^{rf}$. Moreover, the recovery quality of A^{of} can be smaller than that of A^{or} . That is, $0 < RE^f < RE^r < 1$. To satisfy Eq. (5), it is necessary to ensure that $MA^r \gg MA^f$. Therefore, we minimize the MSE loss $L^b_{mse_map}$ between the mapped faces and the reconstructed faces. Consequently, $L^b_{mse_map}$ allows the A^{mr} to be constrained by the consistency of A^{rr} , while the A^{rf} are constrained by the inconsistency. In this way, the model is able to recover A^{rr} but fails to recover A^{rf} , ensuring that $MA^r \gg MA^f$. These discrepancies enable the model to detect the failed reconstructed faces and better locate the tampered areas without misjudging the real faces.

For each pixel value in predicted localization masks A_{pix}^{plr} , we normalize it and process it as follows.

$$A_{pix}^{plr} = \begin{cases} 1, & \text{if } A_{pix}^{plr} \ge 0.5\\ 0, & \text{if } A_{pix}^{plr} < 0.5 \end{cases}.$$
 (5)

The primary objective of localization is to minimize the MSE loss $L^b_{mse,loc}$ between the ground truth localization mask and predicted localization mask.

Moreover, we also minimize the binary cross-entropy L_{cls}^b between the video labels and the combined outputs of the mapping and localization features.

For each epoch, a sample batch is formed with the same number of fake videos and real videos to construct the binary detection task. To simulate unknown domain detection during training, the Meta-train phase performs training by sampling many detection tasks, and is validated by sampling many similar detection tasks from the Meta-test. Thereafter, the parameters of Meta-train phase can be updated. The goal of Meta-test phase is to enforce a classifier that performs well on Meta-train and can quickly generalize to the unseen domains of Meta-test, so as to improve the cross-domain detection performance. The final loss function of the Localization stage is:

$$L^{b} = (L^{b}_{cls} + L^{b}_{mse_map} + L^{b}_{mse_loc})_{Meta^{train}} + (L^{b}_{cls} + L^{b}_{mse_map} + L^{b}_{mse_loc})_{Meta^{train}})_{Meta^{test}}.$$
(6)

which combines the Meta-test loss of L^b_{cls} , $L^b_{mse_map}$, and $L^b_{mse_loc}$ and Meta-train loss of L^b_{cls} , $L^b_{mse_map}$, and $L^b_{mse_loc}$ to achieve joint optimization.

Detection results. We average the output of Recovering stage and Localization stage to get the final detection score.

4 **Experiment**

4.1 Experimental Setup

Datasets. Four public Deepfake video datasets, i.e., FF++ [Rossler et al., 2019], CDF [Li et al., 2020b], DFo [Jiang et al., 2020], DFDC [Dolhansky et al., 2020] are utilized to evaluate the proposed method and existing methods. FF++ is made up of 4 types manipulated algorithms: DeepFakes (DF) [DeepFakes, 2018], Face2Face (F2F) [Thies et al., 2018], FaceSwap (FS) [FaceSwap, 2018], NeuralTextures (NT) [Thies et al., 2019]. Moreover, 4000 videos are synthesized based on the 4 algorithms. These videos are widely used in various Deepfake detection scenarios. Celeb-DF contains 5639 videos that are generated by an improved DeepFakes algorithm [Li et al., 2020b]. The tampered traces in some inchoate datasets are relieved in Celeb-DF. DeeperForensics-1.0 dataset is published for real-world Deepfake detection. DFDC is a large-scale Deepfake detection dataset published by Facebook.

Implementation details. In the Recovering stage, the masking ratio, batch size, patch size, and input size are set as 0.75, 8, 16, 224, respectively. The AdamW [Loshchilov and Hutter, 2017] optimizer with an initial learning rate $1.5 \cdot 10^{-4}$, momentum of 0.9 and a weight decay 0.05 is utilized to train the recovery model. The finetuning of the Recovering stage utilizes the AdamW optimizer with an initial learning rate $1 \cdot 10^{-3}$ to detect videos. The SGD optimizer is used for optimizing the Localization stage with the initial learning rate 0.1, momentum of 0.9, and weight decay of $5 \cdot 10^{-4}$. We use FFmpege [Lei *et al.*, 2013] to extract 30 frames from each video. The dlib [Sharma *et al.*, 2016] is utilized to extract faces and detect 68 facial landmarks. We follow Kong et al. [Kong et al., 2022] to extract the ground truth of forgery localization.

Comparison methods. We compare Delocate with the generalized methods (**CLS-Generalize**) that are representative of implicit methods, explicit methods, and explicit and implicit combined methods, i.e., MultiAtt [Zhao *et al.*, 2021a], LipForensics [Haliassos *et al.*, 2021], Huang et al. [Huang et al., 2023]. We also compare Delocate with reconstruction-prediction-based methods (**CLS-Reconstruct**), i.e., OST [Chen et al., 2022a], RECCE [Cao et al., 2022], MRL [Yang et al., 2023], and DisGRL [Shi *et al.*, 2023]. Furthermore, we compare the localization methods (**CLS & Localize**), i.e., Kong et al. [Kong et al., 2022], Zhao et al. [Zhao et al., 2023], Chao et al. [Chao et al., 2023].

Table 1: Comparisons of detection performance (AUC (%) and EER (%)) between **Delocate** and other methods on CDF, DFo, and DFDC datasets when trained on 4 types of videos of FF++.

Method	CDF		Dł	Fo	DFDC	
	AUC ↑	EER↓	AUC ↑	EER↓	AUC ↑	EER↓
MultiAtt	76.7	32.8	72.4	34.7	67.3	38.3
LipForensics	82.4	24.2	97.6	10.6	73.5	36.5
Huang et al.	83.8	24.9	90.8	15.3	81.2	26.8
OST	74.8	31.2	95.1	9.7	83.3	25.0
RECCE	73.7	30.3	89.3	16.9	74.0	31.1
MRL	86.7	18.3	91.1	15.6	74.5	30.1
DisGRL	76.7	28.3	88.4	18.5	74.8	30.0
Kong et al.	70.7	35.5	82.6	24.7	63.3	40.8
Zhao et al.	74.8	30.0	80.9	25.8	79.0	26.1
Chao et al.	86.2	18.1	99.0	7.6	82.5	25.1
Delocate	91.3	14.1	99.1	6.6	84.0	24.7

4.2 Generalization to Unknown Domains

We enforce Delocate to learn unspecific features for Deepfake video detection with randomly-located tampered traces. The unknown domain detection is precisely the scenario where tampered traces are often randomly-located. To test the performance of Delocate, we simulate unknown domain Deepfake detection in multiple scenarios.

Comparisons of classification. First, we conduct experiments by training the model on FF++ with all 4 types of videos, but testing on other datasets, i.e., CDF, DFo, DFDC, and we use Area Under Curve (AUC) and Equal Error Rate (EER) to evaluate the classification performance. The enormous differences between the training domain and the testing domain make it challenging to improve unknown domain detection performance. Nonetheless, the results in Table 1 show that Delocate manages to improve the classification performance at the same time. For example, Delocate improves the AUC on CDF from 86.2% (the localization method: Chao et al. [Chao et al., 2023]) to 91.3%.

Second, to avoid performing experiments on a particular training mode, we change the training mode and conduct other unknown domain detection experiments. Specifically, we implement experiments by selecting one type of FF++ for training, but testing on other datasets, i.e., CDF, DFo, DFDC. Since there is only one type of video for training in experiments, we randomly split the training data into Meta-train and Meta-test with 7 : 3. Results in Table 2 illustrate that Delocate outperforms previous methods in many scenarios. Compared with classification methods, OST [Chen et al., 2022a] performs better than Delocate in 3 scenarios. Despite these results, it is worth noting that Delocate achieves better classification performance, especially with a 2.4% improvement over OST [Chen et al., 2022a] when training on FS and testing on CDF. We also observe that Delocate performs better AUC performance than that of localization methods [Kong et al., 2022; Zhao et al., 2023; Chao et al., 2023]. For instance, when training on DF and testing on CDF, Delocate achieves a 5.8% AUC improvement over Chao et al. [Chao et al., 2023].

Table 2: Comparisons of the detection performance (AUC (%)) between Delocate and other methods on CDF, DFo, and DFDC datasets when trained on one type of videos of FF++.

Method		DF			F2F			FS			NT	
method	CDF	DFo	DFDC									
MultiAtt	68.7	80.6	70.1	69.6	81.9	68.6	70.4	82.5	70.1	70.2	82.9	66.9
LipForensics	69.3	90.1	70.8	69.1	72.4	71.4	72.3	71.9	71.8	70.9	73.2	69.8
Huang et al.	72.9	90.9	72.8	74.2	91.2	75.8	72.7	89.9	71.9	74.8	91.3	73.5
OST	76.6	93.8	75.7	79.9	94.7	79.8	79.2	90.9	80.2	75.3	92.9	75.2
RECCE	69.7	78.0	68.0	70.5	75.7	71.1	69.7	73.3	71.1	70.1	74.5	70.2
MRL	72.9	79.3	72.2	70.6	79.5	71.2	73.1	84.2	70.5	71.4	82.1	72.4
DisGRL	71.5	79.2	70.2	70.3	78.9	72.0	73.3	82.9	71.0	72.8	83.7	72.3
Kong et al.	69.3	80.8	62.6	68.4	79.4	62.1	69.2	79.2	62.9	70.1	79.2	62.3
Zhao et al.	71.2	79.8	76.2	70.4	79.6	76.1	73.0	79.0	75.9	71.8	79.2	74.6
Chao et al.	72.4	89.1	75.0	79.7	90.6	76.2	80.4	90.5	80.1	75.4	91.6	72.3
Delocate	78.2	94.5	76.3	80.9	93.3	79.9	81.6	91.5	80.8	76.8	90.9	75.9

Table 3: Comparisons of localization performance (IoU and PBCA) between **Delocate** and localization methods on CDF, DFo, and DFDC datasets when trained on 4 types of videos of FF++.

Method	CDF		Γ	DFo	DFDC		
11201100	IoU↑	PBCA↑	IoU↑	PBCA↑	IoU↑	PBCA↑	
Kong et al.	0.709	0.721	0.843	0.826	0.616	0.624	
Zhao et al.	0.789	0.767	0.904	0.905	0.708	0.706	
Chao et al.	0.798	0.784	0.921	0.919	0.741	0.726	
Delocate	0.801	0.802	0.937	0.926	0.738	0.727	

Comparisons of localization. We use Intersection over Union (IoU) and Pixel-wise Binary Classification Accuracy (PBCA) [Kong et al., 2022] to evaluate the localization performance. We train the model on FF++ and test it in other datasets. Table 3 shows that Chao et al. [Chao et al., 2023] the best IoU results in testing DFDC. Delocate performs best results in other scenarios.

We also conduct forgery localization analyses for the CLS & Localize methods and show the results in Fig. 4. It shows that the localization area identified by Kong et al. [Kong et al., 2022], Zhao et al. [Zhao et al., 2023] and Chao et al. [Chao et al., 2023] exhibits sporadic mismatches across various regions when compared to the ground truth. For the CDF, DFo, and DFDC datasets, Delocate aligns more closely with the ground truth region compared to the area localized by Zhao et al. [Zhao et al., 2023] and Chao et al. [Chao et al., 2023]. It may be because Delocate focuses on unspecific features during the reconstruction stage, thereby revealing inconsistencies in the synthetic faces. In the localization stage, it maps the outcomes of the reconstruction, where the classification and localization results mutually influence and enhance each other. This process leads to the extraction of more generalized features, consequently improving the crossdomain performance.

4.3 Intra-dataset Detection Performance

To provide a comprehensive assessment of the proposed Delocate, we compare Delocate with the state-of-the-art methods in the scenario of intra-dataset detection. Specifically, we

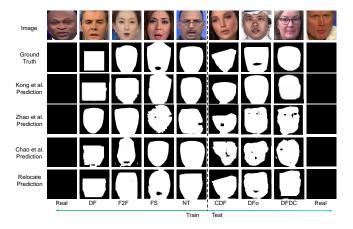


Figure 4: Comparisons of predicted forgery regions on CDF, DFo, and DFDC datasets when trained on 4 types of videos of FF++.

conduct experiments on 4 subsets of FF++ (C23). The training data and testing data of intra-dataset experiments are from the same subset of FF++. Table 4 shows that most methods perform well in intra-dataset detection. Chao et al. [Chao et al., 2023] achieves the highest intra-dataset detection score while **Delocate** has a slight decrease of 0.2% in average accuracy compared. This drop may be due to the fact that the model improves the unknown domain performance while sacrificing a little bit of intra-domain performance to fit the unseen domain.

4.4 Ablation Study

To implement the ablation study, we conduct experiments by training on FF++ but testing on the CDF, DFo, and DFDC datasets.

Influence of the masking ratio. We trained models on the FF++ dataset with different masking ratios. Note that instead of defining the masking ratio as the ratio of masked area to the entire face, we define the masking ratio as the ratio of masked area to the corresponding ROIs facial parts. The reason why we do not use the original definition of mask ratio, that is, the ratio of the mask area to the whole face, is that we focus on ROIs and split faces into three parts and only randomly mask

Table 4: Comparisons of the Intra-dataset evaluation (AUC (%)) between Delocate and other methods.

Method	DF	FS	F2F	NT
MultiAtt	99.6	100	99.3	98.3
LipForensics	99.8	100	99.3	99. 7
Huang et al.	99.6	99.8	99.5	98.4
OST	99.0	98.8	99.1	95.9
RECCE	99.7	99.9	99.2	98.4
MRL	99.2	98.1	97.3	98.6
DisGR	99.0	99.1	98.3	99.6
Kong et al.	99.7	99.6	99.4	98.9
Zhao et al.	99.8	99.4	99.0	97.9
Chao et al.	100	100	99.9	99.4
Delocate	99.8	99.7	99.7	99.3

Table 5: Ablation study - The detection performance (AUC (%)) of different masking ratios on testing datasets after training on FF++.

e			e
Mask ratio	CDF	DFo	DFDC
55%	89.0	94.2	80.8
65%	90.6	92.6	81.8
75%	91.3	99.1	84.0
85%	90.3	92.8	81.9
95%	89.9	92.7	81.0

one part of the whole face at one time. We are supposed to focus on the corresponding masked ROIs parts in the masking process rather than the whole face.

In Table 5, we observe that Delocate scales well with the masking ratio of 75%. The performance gets a slight drop in the masking ratio of 55% and 65% indicating that low masking ratios may hinder learning robust features. When the mask rate is 85% and 95%, the detection performance is also degraded. That may be because that high masking ratio can raise the difficulty of reconstructing faces. If both real faces and fake faces are not reconstructed well, the distinction between them can be reduced. Therefore, we set the masking ratio as 75% in the experiments.

Influence of the masking strategy. We modify the masking strategies of MAE [He *et al.*, 2022] to improve the generalization. To evaluate the effectiveness of the improved masking strategy, we compare the proposed masking strategy with masking strategies of MAE and VideoMAE. Furthermore, since the modified strategy randomly selects parts to mask, evaluating the effects of different masked parts is important. To analyze the effectiveness of the ROIs, we compare the proposed strategy with the masking strategy that does not focus

Table 6: Ablation study - The detection performance (AUC (%)) of different mask strategies on the testing datasets after training on FF++.

Masking strategy	CDF	DFo	DFDC
MAE masking	86.4	95.8	79.1
VideoMAE masking	86.5	95.6	79.5
Eye	91.1	98.7	80.1
cheek & nose	90.2	88.2	81.3
Lip	90.8	88.2	81.7
w/o ROIs	90.9	88.9	83.5
Proposed strategy	91.3	99.1	84.0

Table 7: Ablation study - Effects of MAE, VideoMAE, Recovering stage, Localization stage, Meta-learning, Mapping and Encoder-Decoder.

	CDF	DFo	DFDC
MAE	76.4	88.2	71.1
VideoMAE	77.4	89.3	71.8
w/o Recovering stage	89.0	96.5	80.9
w/o Localization stage	85.8	95.4	80.0
w/o Meta-learning	89.6	96.1	81.4
w/o Mapping	88.2	95.3	80.9
w/o Encoder-Decoder	89.9	96.7	82.8
MAE + Localization stage	82.8	92.9	75.1
VideoMAE + Localization stage	83.7	93.2	75.8
RECCE + Localization stage	81.8	92.4	76.2
Delocate	91.3	99.1	84.0

on ROIs. We trained models on the FF++ dataset with different masking strategies.

The results of 1^{st} , 2^{nd} , and 7^{th} lines in Table 6 demonstrate that modifying the masking strategies of MAE [He et al., 2022] and VideoMAE [Tong et al., 2022] can improve the detection performance. The results in the 3^{rd} , 4^{th} and 5^{th} lines, which represent methods that mask eye areas, cheek and nose areas, and lip areas, respectively, show a performance degradation compared to the proposed strategy. That is, random masking a part of all facial parts is more conducive to extracting robust features than masking a certain part only. Moreover, the results of the 6^{th} line and 7^{th} lines show that the proposed masking strategy that focuses on ROIs achieves better performance than the masking strategy without ROIs. The reason is that the model can better capture the differences between real and fake videos by masking patches in these ROIs, as fake videos typically lack consistency. Therefore, the proposed masking strategy is effective in detecting Deepfake videos.

Influence of MAE and VideoMAE. We compare the detection performance of the Delocate with the original MAE and VideoMAE methods for Deepfake detection. The results are shown in the 1^{st} and 2^{nd} line of Table 7. The detection performance of the original MAE and VideoMAE is lower than that of Delocate, demonstrating the effectiveness of the modifications in Delocate.

Influence of Recovering stage and Localization stage. To validate the performance of each stage, we compare the performance of a single stage with that of both stages combined. The results are shown in the 3^{rd} and 4^{th} lines of Table 7. We can see that removing either the Recovering stage or the Localization stage degraded the detection performance, as each stage plays a crucial role in Deepfake detection. Combining both stages improves the performance by magnifying the distinction between real and fake videos.

Influence of Meta-learning, Mapping, and Encoder-Decoder. We remove the meta-learning, mapping, and Encoder-Decoder module to carry out experiments, respectively, and the results are shown in the 5^{th} , 6^{th} , 7^{th} line of Table 7. Compared with results of 11^{th} line, the method without meta-learning, mapping, and Encoder-Decoder module achieves worse results than the proposed Delocate with these modules. The meta-learning approach simulates crossdomain detection in the training phase, improving detection performance. The mapping module can reveal the inconsistencies by developing the autoencoder of the Recovering stage, which facilitates the Encoder-Decoder module to locate the forgery regions. The Encoder-Decoder module achieves the forgery localization, providing a guidance for the classification results.

5 Conclusion

This paper focuses on the detection and localization of Deepfakes, particularly in identifying Deepfake videos with randomly-located tampered traces. By focusing equally on all facial parts rather than relying on specific facial parts, our two-stage model can learn unspecific facial consistencies and general representations. In the Recovering stage, the model is trained to recover faces from partially masked ROIs on the face, which facilitates the model to learn the facial part consistencies of real videos. In the Localization stage, the model enforces a mapping and an encoder-decoder strategy to expose the forgery areas in synthetic ones. Extensive experiments illustrate the generalizability of Delocate in detection and localization.

References

- [Afchar et al., 2018] Darius Afchar et al. Mesonet: a compact facial video forgery detection network. In *WIFS*, pages 1–7, 2018.
- [Cao et al., 2022] Junyi Cao et al. End-to-end reconstruction-classification learning for face forgery detection. In *CVPR*, pages 4113–4122, 2022.
- [Chai et al., 2020] Lucy Chai et al. What makes fake images detectable? understanding properties that generalize. In *ECCV*, pages 103–120, 2020.
- [Chao et al., 2023] Shuai Chao et al. Locate and verify: A two-stream network for improved deepfake detection. In ACM MM, pages 7131–7142, 2023.
- [Chen et al., 2021] Shen Chen et al. Local relation learning for face forgery detection. In *AAAI*, volume 35, pages 1081–1088, 2021.
- [Chen et al., 2022a] Liang Chen et al. Ost: Improving generalization of deepfake detection via one-shot test-time training. In *NeurIPS*, volume 35, pages 24597–24610, 2022.
- [Chen et al., 2022b] Liang Chen et al. Self-supervised learning of adversarial example: Towards good generalizations for deepfake detection. In *CVPR*, pages 18710–18719, 2022.
- [Chen et al., 2023] Han Chen et al. Learning features of intra-consistency and inter-diversity: Keys toward generalizable deepfake detection. *TCSVT*, 33(3):1468–1480, 2023.
- [Chesney et al., 2019] Bobby Chesney et al. Deepfakes: A looming challenge for privacy, democracy, and national security. *Calif. L. Rev.*, 107:1753, 2019.
- [DeepFakes, 2018] DeepFakes. Accessed october 10, 2018. https://github.com/deepfakes/faceswap, 2018.

- [Dolhansky *et al.*, 2020] Brian Dolhansky et al. The deepfake detection challenge (DFDC) dataset. *arXiv preprint arXiv:2006.07397*, 2020.
- [Dong *et al.*, 2023] Shichao Dong et al. Implicit identity leakage: The stumbling block to improving deepfake detection generalization. In *CVPR*, pages 3994–4004, 2023.
- [Dong et al., 2022] Shichao Dong et al. Explaining deepfake detection by analysing image matching. In *ECCV*, pages 18–35, 2022.
- [FaceSwap, 2018] FaceSwap. Accessed october 29, 2018. https://github.com/MarekKowalski/FaceSwap/, 2018.
- [Friesen and Ekman, 1978] E Friesen et al. Facial action coding system: a technique for the measurement of facial movement. *Palo Alto*, 3(2):5, 1978.
- [Guan *et al.*, 2022] Jiazhi Guan et al. Delving into sequential patches for deepfake detection. In *NeurIPS*, volume 35, pages 4517–4530, 2022.
- [Guo et al., 2023] Xiao Guo et al. Hierarchical fine-grained image forgery detection and localization. In *CVPR*, pages 3155–3165, 2023.
- [Haliassos *et al.*, 2021] Alexandros Haliassos *et al.* Lips don't lie: A generalisable and robust approach to face forgery detection. In *CVPR*, pages 5039–5049, 2021.
- [He *et al.*, 2016] Kaiming He et al. Deep residual learning for image recognition. In *CVPR*, pages 770–778, 2016.
- [He *et al.*, 2022] Kaiming He et al. Masked autoencoders are scalable vision learners. In *CVPR*, pages 16000–16009, 2022.
- [He et al., 2021] Yinan He et al. Forgerynet: A versatile benchmark for comprehensive forgery analysis. In *CVPR*, pages 4360–4369, 2021.
- [Hu *et al.*, 2022] Juan Hu et al. FInfer: Frame inferencebased deepfake detection for high-visual-quality videos. In *AAAI*, volume 36, pages 951–959, 2022.
- [Hu et al., 2018] Jie Hu et al. Squeeze-and-excitation networks. In *CVPR*, pages 7132–7141, 2018.
- [Huang et al., 2022] Yihao Huang et al. Fakelocator: Robust localization of gan-based face manipulations. *TIFS*, 17:2657–2672, 2022.
- [Huang et al., 2023] Baojin Huang et al. Implicit identity driven deepfake face swapping detection. In *CVPR*, pages 4490–4499, 2023.
- [Jia *et al.*, 2021] Yunpei Jia et al. Dual-branch meta-learning network with distribution alignment for face anti-spoofing. *IEEE TIFS*, 17:138–151, 2021.
- [Jiang *et al.*, 2020] Liming Jiang et al. Deeperforensics-1.0: A large-scale dataset for real-world face forgery detection. In *CVPR*, pages 2889–2898, 2020.
- [Khalid et al., 2020] Hasam Khalid et al. Oc-fakedect: Classifying deepfakes using one-class variational autoencoder. In *CVPRW*, pages 656–657, 2020.

- [Kong et al., 2022] Chenqi Kong et al. Detect and locate: Exposing face manipulation by semantic-and noise-level telltales. *TIFS*, 17:1741–1756, 2022.
- [Lai et al., 2023] Yingxin Lai et al. Detect any deepfakes: Segment anything meets face forgery detection and localization. In *CCBR*, pages 180–190, 2023.
- [Lei *et al.*, 2013] Xiaohua Lei et al. Design and implementation of a real-time video stream analysis system based on ffmpeg. In *WCSE*, pages 212–216, 2013.
- [Li and Deng, 2020] Shan Li et al. Deep facial expression recognition: A survey. *IEEE TAC*, 13(3):1195–1215, 2020.
- [Li *et al.*, 2018] Yuezun Li et al. In ictu oculi: Exposing AI created fake videos by detecting eye blinking. In *WIFS*, pages 1–7, 2018.
- [Li *et al.*, 2020a] Xiaodan Li et al. Sharp multiple instance learning for deepfake video detection. In *ACM MM*, pages 1864–1872, 2020.
- [Li *et al.*, 2020b] Yuezun Li et al. Celeb-DF: A large-scale challenging dataset for deepfake forensics. In *CVPR*, pages 3207–3216, 2020.
- [Loshchilov and Hutter, 2017] Ilya Loshchilov et al. Decoupled weight decay regularization. *arXiv preprint arXiv:1711.05101*, 2017.
- [Luo et al., 2021] Yuchen Luo et al. Generalizing face forgery detection with high-frequency features. In *CVPR*, pages 16317–16326, 2021.
- [Mittal *et al.*, 2020] Trisha Mittal et al. Emotions don't lie: An audio-visual deepfake detection method using affective cues. In *ACM MM*, pages 2823–2832, 2020.
- [Nadimpalli and Rattani, 2022] Aakash Varma Nadimpalli et al. On improving cross-dataset generalization of deep-fake detectors. In *CVPR*, pages 91–99, 2022.
- [Nguyen *et al.*, 2019] Huy H Nguyen et al. Capsuleforensics: Using capsule networks to detect forged images and videos. In *ICASSP*, pages 2307–2311, 2019.
- [Ronneberger et al., 2015] Olaf Ronneberger et al. U-net: Convolutional networks for biomedical image segmentation. In *MICCAI*, pages 234–241, 2015.
- [Rossler *et al.*, 2019] Andreas Rossler *et al.* Faceforensics++: Learning to detect manipulated facial images. In *ICCV*, pages 1–11, 2019.
- [Russell and Fernandez-Dols, 1997] James A Russell et al. *The psychology of facial expression*. Cambridge university press, 1997.
- [Sabir *et al.*, 2019] Ekraam Sabir et al. Recurrent convolutional strategies for face manipulation detection in videos. *Interfaces (GUI)*, 3(1):80–87, 2019.
- [Sharma et al., 2016] S Sharma et al. Farec-cnn based efficient face recognition technique using dlib. In ICACCCT, pages 192–195, 2016.
- [Shi et al., 2023] Zenan Shi et al. Discrepancy-guided reconstruction learning for image forgery detection. In *IJCAI*, pages 1387–1395, 2023.

- [Shiohara and Yamasaki, 2022] Kaede Shiohara et al. Detecting Deepfakes with self-blended images. In CVPR, pages 18720–18729, 2022.
- [Sun *et al.*, 2021] Ke Sun et al. Domain general face forgery detection by learning to weight. In *AAAI*, volume 35, pages 2638–2646, 2021.
- [Sun *et al.*, 2022] Ke Sun et al. Dual contrastive learning for general face forgery detection. In *AAAI*, volume 36, pages 2316–2324, 2022.
- [Tan et al., 2019] Mingxing Tan et al. Efficientnet: Rethinking model scaling for convolutional neural networks. In *ICML*, pages 6105–6114, 2019.
- [Thies *et al.*, 2018] Justus Thies et al. Face2face: Real-time face capture and reenactment of rgb videos. In *CVPR*, pages 2387–2395, 2018.
- [Thies *et al.*, 2019] Justus Thies et al. Deferred neural rendering: Image synthesis using neural textures. *TOG*, 38(4):1–12, 2019.
- [Tong et al., 2022] Zhan Tong et al. Videomae: Masked autoencoders are data-efficient learners for self-supervised video pre-training. In *NeurIPS*, volume 35, pages 10078– 10093, 2022.
- [Wang *et al.*, 2014] Su-Jing Wang et al. Micro-expression recognition using dynamic textures on tensor independent color space. In *ICPR*, pages 4678–4683, 2014.
- [Wang *et al.*, 2015] Su-Jing Wang et al. Micro-expression recognition using color spaces. *TIP*, 24(12):6034–6047, 2015.
- [Wang *et al.*, 2022] Zhi Wang et al. Deepfake forensics via an adversarial game. *TIP*, 31:3541–3552, 2022.
- [Wang et al., 2023] Tianyi Wang et al. Noise based deepfake detection via multi-head relative-interaction. In *AAAI*, volume 37, pages 14548–14556, 2023.
- [Wu et al., 2022] Haiwei Wu et al. Robust image forgery detection over online social network shared images. In *CVPR*, pages 13440–13449, 2022.
- [Yang et al., 2019] Xin Yang et al. Exposing deep fakes using inconsistent head poses. In *ICASSP*, pages 8261–8265, 2019.
- [Yang et al., 2023] Ziming Yang et al. Masked relation learning for deepfake detection. *TIFS*, 18:1696–1708, 2023.
- [Zhao *et al.*, 2021a] Hanqing Zhao et al. Multi-attentional deepfake detection. In *CVPR*, pages 2185–2194, 2021.
- [Zhao et al., 2021b] Tianchen Zhao et al. Learning selfconsistency for deepfake detection. In *ICCV*, pages 15023–15033, 2021.
- [Zhao et al., 2023] Hongjie Zhao et al. Hybrid domain metalearning network for face forgery detection and localization in deepfakes. In *IJCNN*, pages 1–8, 2023.
- [Zheng et al., 2021] Yinglin Zheng et al. Exploring temporal coherence for more general video face forgery detection. In *ICCV*, pages 15044–15054, 2021.

- [Zi et al., 2020] Bojia Zi et al. WildDeepfake: A challenging real-world dataset for deepfake detection. In ACM MM, pages 2382–2390, 2020.
- [Tânțaru et al., 2024] Dragoș-Constantin Tânțaru et al. Weakly-supervised deepfake localization in diffusiongenerated images. In *WCACV*, pages 6258–6268, 2024.