Leon Frischauf, Otmar Scherzer, and Cong Shi

Classification with neural networks with quadratic decision functions

Abstract: Neural network with quadratic decision functions have been introduced as alternatives to standard neural networks with affine linear one. They are advantageous when the objects to be identified are of compact basic geometries like circles, ellipsis etc. In this paper we investigate the use of such ansatz functions for classification. In particular we test and compare the algorithm on the MNIST dataset for classification of handwritten digits and for classification of subspecies. We also show, that the implementation can be based on the neural network structure in the software *Tensorflow* and *Keras*, respectively.

Keywords: Generalized activation functions; Classification

PACS: 49N45; 41A30; 65XX, 68TXX

1 Introduction

Classification deals with the problem of associating objects to predefined classes of objects of similar property. It is an essential component of the areas of machine learning and data analysis. The most important classification algorithms are k-means and hierarchical classification (see for instance [15]). Recently, neural networks have proven to be successful in a wide range of practical applications such as image classification [8], handwritten digit recognition [10], speech recognition [7, 11], to mention but a few. Today the success of machine learning methods is driven by the availability of large amounts of training data, efficient software and drastic improvements in computing power.

In this paper we follow up on the topic of classification with neural networks: In contrast to implementations with standard neural networks with *affine linear decision functions*, we investigate neural networks with *quadratic* decision func-

Leon Frischauf, Otmar Scherzer, Cong Shi, Faculty of Mathematics, University of Vienna, Oskar-Morgenstern-Platz 1, A-1090 Vienna, Austria

Otmar Scherzer, Cong Shi, Johann Radon Institute for Computational and Applied Mathematics (RICAM), Altenbergerstraße 69, A-4040 Linz, Austria

Otmar Scherzer, Christian Doppler Laboratory for Mathematical Modeling and Simulation of Next Generations of Ultrasound Devices (MaMSi), Oskar-Morgenstern-Platz 1, A-1090 Vienna, Austria

tions. These have been introduced in [13], where it was shown that they allow for better approximation of general functions than neural networks with affine linear decision functions. The main difference, and the advantage for our selected applications is, that the levels sets of neural networks with quadratic decision functions can be compact. A particular example, where the advantage becomes obvious is when subspecies are identified (see subsection 4.2). In applications neural network functions of such kind have been used in [16]. [5] proposed neural networks with radial decision functions, and proved an universal approximation result for ReLU-activated deep neural networks with quadratic decision functions.

Outline of the paper: In section 2 we make a formal definition of neural networks with quadratic decision functions. In section 3 we explain the implementation of classification algorithms with neural networks with quadratic decision functions and show some results in section 4. As expected the algorithm other classification algorithms, when the cluster to be identified has compact support. More specifically, we investigate letter recognition from the MNIST database [9]. Secondly we compare the performance of deep neural networks with affine linear decision functions with shallow networks with quadratic decision functions for identifying a subpopulation.

2 Background on neural network functions

The purpose of this paper is to investigate the use of neural network functions with *quadratic* decision functions for *classification*. In order to spot the difference to standard neural network functions, with affine linear decision functions, we recall their definition first.

Definition 2.1 (Neural networks with affine linear decision functions). Let $m \geq n \in \mathbb{N}$. Line vectors in \mathbb{R}^m and \mathbb{R}^n are denoted by

$$\mathbf{w} = (w^{(1)}, w^{(2)}, \dots, w^{(m)})^T$$
 and $\vec{x} = (u_1, u_2, \dots, u_n)^T$, respectively.

- A shallow neural network with affine linear decision functions (**ALNN**) is a function (here m = n)

$$\vec{x} \in \mathbb{R}^n \to \mathbf{p}(\vec{x}) := \Psi[\vec{p}](\vec{x}) := \sum_{i=1}^N \alpha_j \sigma\left(\mathbf{w}_j^T \vec{x} + \theta_j\right),$$
 (2.1)

with $\alpha_j, \theta_j \in \mathbb{R}$, $\mathbf{w}_j \in \mathbb{R}^n$; σ is an activation function, such as the sigmoid, $ReLU^k$ or Softmax function. Moreover,

$$\vec{p} = [\alpha_1, \dots, \alpha_N; \mathbf{w}_1, \dots, \mathbf{w}_N; \theta_1, \dots, \theta_N] \in \mathbb{R}^{n_*} \text{ with } n_* = (n+2)N$$

denotes the according parametrization of \mathbf{p} . In this context the set of **ALNN**s is given by

$$\mathbf{P} := \{ \mathbf{p} \text{ of the form Equation } 2.1 : \vec{p} \in \mathbb{R}^{n_*} \}.$$

More recently deep neural network functions with affine linear decision functions (**DNN**s) have become popular: An (L+2)-layer network looks as follows:

$$\vec{x} \in \mathbb{R}^{n} \to \mathbf{p}(\vec{x}) := \Psi[\vec{p}](\vec{x}) := \sum_{j_{L}=1}^{N_{L}} \alpha_{j_{L},L} \sigma_{L} \left(\sum_{j_{L}=1}^{N_{L-1}} \dots \left(\sum_{j_{1}=1}^{N} \alpha_{j_{1},1} \sigma_{1} \left(p_{j_{1},1}(\vec{x}) \right) \right) \right).$$
(2.2)

where

$$p_{j,l}(\vec{x}) = \mathbf{w}_{j,l}^T \vec{x} + \theta_{j,l} \text{ with } \alpha_{j,l}, \theta_{j,l} \in \mathbb{R} \text{ and } \mathbf{w}_{j,l} \in \mathbb{R}^n \text{ for all } l = 1, \dots, L.$$

Here $s \in \mathbb{R} \to \sigma_k(s)$, k = 1, ..., L, denote activation functions. Moreover, we denote the parametrizing vector by

$$\vec{p} = [\alpha_{1,1}, \dots, \alpha_{N_L,L}; \mathbf{w}_{1,1}, \dots, \mathbf{w}_{N_L,L}; \theta_{1,1}, \dots, \theta_{N_L,L}] \in \mathbb{R}^{n_*}.$$

A shallow linear neural network can also be called a 3-layer network. The notation 3-layer network is consistent with the literature because input-and output are counted on top. Therefore, a general (L+2)-layer network has only L internal layers.

In this paper we use neural network functions with decision functions, which are higher order polynomials, as summarized in [6], where many more of such families of functions have been considered:

Definition 2.2 (Neural networks with radial quadratic decision functions (**RQNN**)). This is the family of functions of the form

$$\vec{x} \to \mathbf{p}(\vec{x}) = \Psi[\vec{p}](\vec{x}) := \sum_{j=1}^{N} \alpha_j \sigma \left(\mathbf{w}_j^T \vec{x} + \xi_j \|\vec{x}\|^2 + \theta_j \right)$$

$$with \ \alpha_j, \theta_j \in \mathbb{R}, \mathbf{w}_j \in \mathbb{R}^n, \xi_j \in \mathbb{R}.$$

$$(2.3)$$

Moreover,

$$\vec{p} = [\alpha_1, \dots, \alpha_N; \mathbf{w}_1, \dots, \mathbf{w}_N; \xi_1, \dots, \xi_N; \theta_1, \dots, \theta_N] \in \mathbb{R}^{n_*} \text{ with } n_* = (n+3)N$$

denotes the according parametrization of \mathbf{p} . In this context the set of $\mathbf{RQNN}s$ is given by

$$\mathbf{P} := \{ \mathbf{p} \text{ of the form Equation } 2.3 : \vec{p} \in \mathbb{R}^{n_*} \}.$$

The composition of σ with the polynomial is called neuron.

RQNNs are shallow. Deep variants of it are denoted by **DRQNN**s. The terminology radial is due to the term $\xi_j \|\vec{x}\|^2$. If in the decision function, instead of $\xi_j \|\vec{x}\|^2$ a more general function $\|A_j\vec{x}\|^2$ with $A_j \in \mathbb{R}^{n \times n}$ would be used, then the term radial would be omitted.

Remark 1. For $\xi_j \neq 0$ the argument in Equation 2.3 rewrites to

$$\nu_j(\vec{x}) := \xi_j \|\vec{x}\|^2 + \hat{\mathbf{w}}_j^T \vec{x} + \theta_j = \xi_j \|\vec{x} - \vec{y}\|^2 + \kappa_j$$
 (2.4)

with

$$\vec{y}_j = -\frac{1}{2\xi_j} \hat{\mathbf{w}}_j^T \text{ and } \kappa_j = \theta_j - \frac{\|\hat{\mathbf{w}}_j\|^2}{4\xi_j}.$$
 (2.5)

We call the set of functions from Equation 2.3, which satisfy

$$\xi_j \ge 0 \text{ and } \kappa_j \le 0 \text{ for all } j = 1, \dots, N,$$
 (2.6)

Neural network with circular decision functions, because the level sets of ν_j are circles. These are radial basis functions (see for instance [2] for a general overview).

The focus of this paper is to investigate the use of **RQNN**s for solving classification problems. The main contribution is to show that **RQNN**s are compatible in performance with standard **DNN**s, and that the implementation is straight forward in standard machine learning software such as **Tensorflow** [1] and **Keras** [3]. In other words we show that *shallow quadratic* neural networks are compatible with *deep linear* neural networks in some classification applications.

3 Classification

Clustering refers to the task of identifying groups of data with similar properties in a large dataset. It is typically referred to unsupervised learning. Classification on the other hand uses labeled data (such as for instance obtained by cluster analysis) and is referred to supervised learning.

3.1 Clustering

Definition 3.1 (Clustering). Given a dataset $P = \{\vec{x}_1, \vec{x}_2, ..., \vec{x}_N\} \in \mathbb{R}^n$ and a target number of clusters k, the aim is to find a partition $C_1, ..., C_k$ of \mathbb{R}^n , that is

$$C_i \cap C_j = \emptyset$$
 for all $i \neq j \in \{1, \dots, k\}$ and $\bigcup_{i=1}^k C_i = \mathbb{R}^n$,

with centroids

$$\vec{x}_i^c := \frac{1}{|C_i|} \sum_{\vec{x}_i \in C_i} \vec{x}_j \quad \text{ for all } i = 1, \dots, k,$$

such that the functional

$$(C_1, \dots, C_k) \mapsto \sum_{i=1}^k \sum_{\vec{x}_j \in C_i} \|\vec{x}_j - \vec{x}_i^c\|^2$$

becomes minimal.

The most prominent clustering algorithms are k-means and hierarchical clustering (see for instance [15]).

- The k-means algorithms solves the problem from Definition 3.1. However, this problem is NP-hard, and in practice heuristics, such as the Voronoy cell decomposition (see for instance [14]), have to be implemented.
- Hierarchical clustering methods [15] aim at computing a hierarchy of clusters. There are two distinct approaches: agglomerative or divisive hierarchies. The first is a "bottom-up" approach, where each data point starts in its own cluster, and clusters are then merged together at each subsequent step. The second follows a "top-down" approach, where all data points start in the same cluster, and at each step the clusters are refined with subdivisions.

While these methods work rather well for diverse practical applications, they do not always provide optimal or even stable solutions. For instance, the k-means approach is very sensitive to the choices of initial centroids.

3.2 Classification

Clustering does not assume knowledge of some elements of P to be labeled. That is, we do not assume the knowledge of the labels i = 1, ..., k associated to some category of some elements in P. With such a supervision we enter the field of classification.

Definition 3.2 (Classification). Let $N_0, N \in \mathbb{N}$ with $N_0 \leq N$ and a dataset $P = \{\vec{x}_1, \vec{x}_2, ..., \vec{x}_N\} \subseteq \mathbb{R}^n$.

- We are giving training data $P_0 = \{(\vec{x}_j^l, l_j) : j = 1, ..., N_0\}$, which consists of pairs of elements of P and associated labels $l_j \in \{1, ..., k\}$, describing a category. We assume that \vec{x}_j^l , $j = 1, ..., N_0$ are pairwise different.
- $P \setminus P_0$ is called test data.

The goal is to find a partition C_1, \ldots, C_k of \mathbb{R}^n , such that

$$\vec{x}_i^l \in C_s \text{ if } l_i = s \text{ for all } j = 1, \dots, N_0 \text{ and } s = 1, \dots, k.$$

Finally each element of P can be assigned a label.

Classification with neural networks

The general idea behind is to construct a neural network function f from the set of data points (that is from \mathbb{R}^n) to the set of labels $\{1, \ldots, k\}$

$$f: \mathbb{R}^n \to \{1, \dots, k\}, \tag{3.1}$$

where the coefficients of the neurons are optimized using training data P_0 . Afterwards for given an arbitrary point \vec{x} the label $f(\vec{x})$ is associated to \vec{x} . In our setting, f is a composition of a neural network structure and a decision function (we mostly use threshold functions in contrast to the decision functions used for defining neural networks). The specified layer structure of the network can be an **ALNN** as defined in Equation 2.1 or an **RQNN** as defined in Equation 2.3. f is visualized in Figure 2 and Figure 3. Of course also deep neural network structures can be used, such as **DNN**s or **DRQNN**s, but this is not the main topic of this paper.

4 Binary classification

In the following we study two binary classification experiments with \mathbf{RQNNs} . In the two examples the data points are in \mathbb{R}^2 (see Figure 1 and Figure 9). In supervised learning, the training data is labeled. The goal is to assign each element a category ("Species 1" and "Species 2"). There are numerous machine learning techniques available to tackle binary classification issues, from k-means to advanced deep learning models. The optimal choice for performance, considering both speed and accuracy, varies depending on factors like the size and complexity of the data (such as the number of samples and features) and the quality of the

data (considering aspects like outliers and imbalanced datasets). By induction one may extend binary classification to classification with more than two species by simply rerunning the binary classification algorithms multiple times.

With neural networks the concrete problem of binary classification of 2D image data is to find a function f as in Equation 3.1 with k = 2 and n = 2. Thus

$$f: \mathbb{R}^2 \to \{1, 2\}$$
$$(x_1, x_2) = \vec{x} \mapsto l$$

where x_1 and x_2 are two coordinates (this are the two input neurons) of one data point in \mathbb{R}^2 to its label l (this is the output neuron); see Figure 2 and Figure 3. In our test the function f is an **ALNN** (see Equation 2.1), **DNN** (see Equation 2.2), **RQNN** (see Equation 2.3) or **DRQNN** (see Definition 2.2). The function f is determined in such a way that it optimally represents the input-output relation of training data and according labels (see *Algorithm 1*).

4.1 Implementation of RQNNs

The implementation of the binary classification algorithm with neural networks with radial quadratic decision functions (**RQNN**s) can be implemented with **TensorFlow** [1] and **Keras** [3] by *customized layers* in a straight forward manner.

In the following we outline the pseudocode for concrete implementations for training data in Algorithm 1 and for test data in Algorithm 2:

The implementation of **RQNN**s deviates from the implementation with a standard shallow affine linear neural network **ALNN** at the marked positions, where the code needs to be customized.

4.2 Subspecies classification

Goal of the following experiment is to classify a sub-species in a larger population: We randomly computed 6000 points in \mathbb{R}^2 . Each point was assigned to a species (denote by purple and green as shown in Figure 1). Each point has a label: subspecies is green and main species is purple (see Figure 1).

We have split the 6000 data points into 5000 training data and 1000 test data points. The selection of which data point corresponds to the training or test data has been done randomly.

Algorithm 1: The binary classification algorithm with RQNNs for training

Inputs:

 \vec{x} coordinates of the training data points.

input_dimension $(x_1, x_2) \leftarrow$ number of neurons of \vec{x} output_dimension $l \leftarrow$ number of neurons of output

Variables:

 $\mathbf{w}_i \leftarrow \text{(trainable)}$ weights for the "affine linear" part

$$\xi_i \leftarrow \text{(trainable)}$$
 weights for the "circular" part

 $\theta_i \leftarrow \text{bias for each neuron}$

Initialize:

 $\mathbf{w}_i, \, \xi_i \leftarrow \text{random Gaussian distribution}$

$$\theta_i \leftarrow 0$$

class Circular_layer(input_dimension, output_dimension)

function CALL(INPUTS)

outputs
$$\leftarrow \mathbf{w}_{j}^{T} \cdot \vec{x} + \xi_{j} \|\vec{x}\|^{2} + \theta_{j}$$

store outputs

return outputs

end function

function BACKPROP(LABELS):

update weights with Adam optimizer with a learning rate of 0.001, the number of iterations of the Adam optimizer corresponds to epochs number.

end function

end class

Algorithm 2: The binary classification algorithm with RQNNs for test data

```
Inputs: \vec{x} coordinates of the test data points.

Parameters: Trained weights from training process.

function CALL(INPUTS)

outputs \leftarrow model.predict(\vec{x}) (apply trained model \mathbf{w}_j^T \cdot \vec{x} + \xi_j \|\vec{x}\|^2 + \theta_j

onto test data)

while i \in outputs do

if i > 0.5 then

Point belongs to "Species 1"

else

Point belongs to "Species 2"

end if

choose next i

end while

end function
```

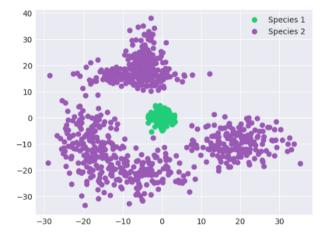


Fig. 1: Ground truth data for the subspecies classification experiment. Only part of the 5000 training data are shown.

We experiment with different layer structures of neural networks for binary classification; see Figure 2 for visualization of a shallow neural network and Figure 3 for a deep neural network, respectively. Additionally, we have conducted experiments using the k-means classification algorithm to compare effectiveness. The output layer contains a single neuron; classification is based on thresholding

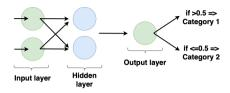


Fig. 2: Neural network structure of a shallow neural network. The output layer gives a number, can be interpreted as a probability, on which classification is performed by taking a threshold. f in Equation 3.1 maps input to category label, composing a neural and a decision function.

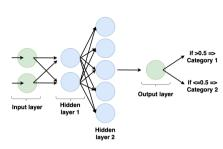


Fig. 3: Neural network structure of a deep neural network.

the values of the output neuron: If the number is larger than 0.5 it belongs to "Species 1", otherwise to "Species 2".

In Figure 4, Figure 5. Figure 6 and Figure 7 one sees the results of the binary classification $Algorithm\ 2$. Training was done with $Algorithm\ 1$ with 10 epochs - one epoch stands for one iteration of the Adam optimization algorithm. The initialization of weights in training $Algorithm\ 1$ is performed with Gaussian random values.

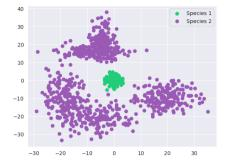


Fig. 4: Classification via \mathbf{RQNN} and 10 training epochs

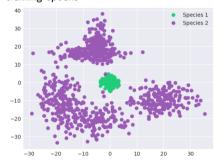


Fig. 6: Classification via two hidden layers of \mathbf{DNN} and 10 training epochs

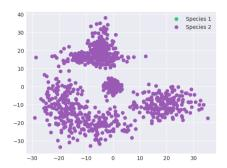


Fig. 5: Classification via \mathbf{ALNN} and 10 training epochs

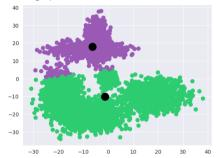


Fig. 7: Classification with k-means with 2 clusters

One observes that the classification via **RQNN** works perfect (see Figure 4), i.e., it reaches an accuracy of 100%. When using shallow **ALNN** it does not lead to reasonable classification (see Figure 5). When using e.g. more epochs, multihidden-layer **DNN**s are competitive with shallow **RQNN** (see Figure 6). The k-means algorithm does not yield effective results because it intends to split \mathbb{R}^2 into two non-compact domains. It is only somehow competitive when we increase the number of subspecies to four (see Figure 8). This approach necessitates manual merging of subspecies via post-processing, indicating a limitation in its ability to directly classify the subspecies. However, one advantage of k-means is that it does not require the data labels, because it is an unsupervised method. The full results can be found in Table 1.

Туре	Epochs	# of neurons	Accuracy
RQNN	10	[5]	1
ALNN	10	[5]	0.823
\mathbf{DNN}	10	[5]	0.997
k-means (2 clusters)	-	-	0.508
k-means (4 clusters)	-	-	0.815

Tab. 1: Overview of the result of the numerical experiments. It indicates the advantage of using \mathbf{RQNNs} in comparison with \mathbf{ALNNs} for this scenario. One has to use \mathbf{DNNs} to match the performance of an \mathbf{RQNN} . The accuracy is calculated by the percentage of points classified correctly.

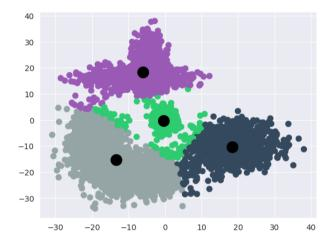


Fig. 8: Classification with k-means with 4 clusters

4.3 Binary classification of handwritten digits

For a more practical example, we consider the MNIST dataset (see [9]) consisting of 70.000 handwritten digits. We have used 60000 data points for training the neural network and 10000 data points for testing.

The dataset is visualized in \mathbb{R}^2 with the t-distributed stochastic neighbor embedding (t-SNE) (see [12]), see https://towardsdatascience.com/dimensionality-reduction-using-t-distributed-stochastic-neighbor-embedding-t-sne-on-the-mnist-9d36a3dd4521. In Figure 9 one sees the visualization of MNIST data in \mathbb{R}^2 , which has been used for training in Algorithm 1.

Туре	Epochs	# of neurons in each layer	Accuracy (Crossentropy)
RQNN	10	[5]	0.9250
DRQNN	10	[5,5,5]	0.9616
DRQNN	30	[20,20,20]	0.9630
ALNN	10	[5]	0.9023
\mathbf{DNN}	10	[5,5,5]	0.9593
DNN	30	[20,20,20]	0.9766

Tab. 2: Overview of the result of the numerical experiments for deep networks. It indicates the advantage of using **RQNN**s in comparison with **ALNN**s for this scenario.

The goal is to classify the number 8 versus the others, which is a binary classification problem.

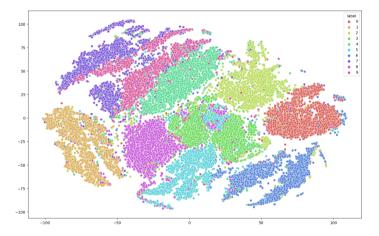


Fig. 9: (t-SNE) embedding of MNIST shows visualization of numbers in 2 dimension. Different colors correspond to different numbers (0-9).

Different neural network structures, for example, RQNN, ALNN, and DNN have been compared with k-means, where the results are illustrated in Table 2. It indicates the advantage of using DRQNNs (see Figure 12) or RQNNs (see Figure 10) in comparison with ALNNs (see Figure 11). ALNNs do not lead to sufficiently well results, so one has to use at least DNNs (see Figure 13). In Figure 14 one observes the clustering performed with k-means. The full comparison can be seen in Table 2. The visualizations of the classification are provided in Figure 3.

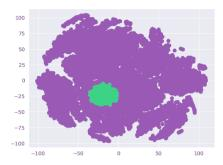


Fig. 10: Binary-classification via \mathbf{RQNN} and 10 training epochs. The green area corresponds to the digit 8, the purple area of not being digit 8.

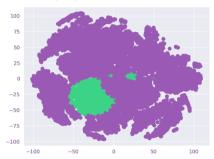


Fig. 12: Binary-classification via DRQNN and 30 training epochs. The green area corresponds to the digit 8, the purple area of not being digit 8.

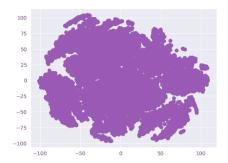


Fig. 11: Binary-classification via ${\bf ALNN}$ and 10 training epochs. With only one linear layer, it could not cluster the digit 8, so there is no green area.

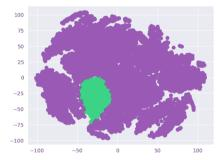


Fig. 13: Binary-classification via \mathbf{DNN} and 30 training epochs. The green area corresponds to the digit 8, the purple area of not being digit 8.

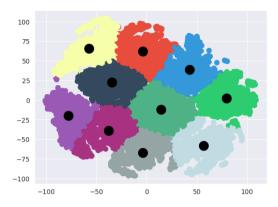


Fig. 14: Classification with k-means with 10 clusters. Each digit represents a cluster. In order to get a reasonable cluster for digit 8 we have to overestimate the number k of clusters.

5 Conclusion

In this work we have show that shallow neural networks with quadratic decision functions are an alternative to deep neural network for binary classification. The algorithms can also be implemented easily based on existing software such as **Tensorflow** and **Keras** by using customized layers in the implementation. We see an enormous benefit in the problem of detecting subspecies. One should mention that currently different methodologies are used to prove approximation properties of **RQNNs** and **ALNNs** for arbitrary functions. In [6] we used wavelet constructions to prove approximation properties of **RQNNs**, while for **ALNNs** the standard way of proving approximation properties is via the universal approximation theorem (see [4]). The difference in these two approaches is necessary due to the compactness of the level sets of the according neural network functions.

Acknowledgment: This research was funded in whole, or in part, by the Austrian Science Fund (FWF) 10.55776/P34981 – New Inverse Problems of Super-Resolved Microscopy (NIPSUM), and SFB 10.55776/F68 "Tomography Across the Scales", project F6807-N36 (Tomography with Uncertainties), and 10.55776/T1160 "Photoacoustic Tomography: Analysis and Numerics". For the purpose of open access, the author has applied a CC BY public copyright license to any Author Accepted Manuscript version arising from this submission. The financial support by the

Austrian Federal Ministry for Digital and Economic Affairs, the National Foundation for Research, Technology and Development and the Christian Doppler Research Association is gratefully acknowledged.

References

- M. Abadi et al. TensorFlow: Large-Scale Machine Learning on Heterogeneous Sys-[1] tems. Preprint on ArXiv 1603.04467. 2021. URL: https://arxiv.org/abs/1603.04467 (cit. on pp. 4, 7).
- M. D. Buhmann. Radial Basis Functions. 2003. DOI: 10.1017/cbo9780511543241 (cit. on p. 4).
- [3] F. Chollet et al. "Keras." In: (2015). URL: https://keras.io (cit. on pp. 4, 7).
- G. Cybenko. "Approximation by superpositions of a sigmoidal function." In: Mathematics of Control, Signals, and Systems 2.4 (1989), pp. 303-314. DOI: 10.1007/ bf02551274 (cit. on p. 15).
- F. Fan, J. Xiong, and G. Wang. "Universal approximation with quadratic deep networks." In: Neural Networks 124 (2020), pp. 383-392. DOI: 10.1016/j.neunet.2020.01. 007 (cit. on p. 2).
- L. Frischauf, O. Scherzer, and C. Shi. Quadratic neural networks for solving inverse [6] problems. Tech. rep. 2401.09445. 2023. URL: https://arxiv.org/abs/2401.09445 (cit. on pp. 3, 15).
- [7] G. Hinton et al. "Deep Neural Networks for Acoustic Modeling in Speech Recognition: The Shared Views of Four Research Groups." In: IEEE Signal Processing Magazine 29.6 (2012), pp. 82–97. DOI: 10.1109/msp.2012.2205597 (cit. on p. 1).
- A. Krizhevsky, I. Sutskever, and G. E. Hinton. "ImageNet classification with deep convolutional neural networks." In: Communications of the Association for Computing Machinery 60.6 (2017), pp. 84–90. DOI: 10.1145/3065386 (cit. on p. 1).
- C. Cortes and C. Burges, eds. The MNIST database of handwritten digits. Microsoft Research Lab - Redmond, 1998 (cit. on pp. 2, 12).
- Y. LeCun, L. Jackel, L. Bottou, A. Brunot, C. Cortes, J. Denker, H. Drucker, I. [10] Guyon, U. Muller, and E. e. Sackinger. "Comparison of learning algorithms for handwritten digit recognition." In: International conference on artificial neural networks. Vol. 60. 1. 1995, pp. 53-60 (cit. on p. 1).
- [11] Y. LeCun and B. Y. "Convolutional networks for images, speech, and time series." In: Communications of the Association for Computing Machinery 3361.10 (1995), pp. 255-258 (cit. on p. 1).
- L. Maaten and G. Hinton. "Visualizing Data using t-SNE." In: Journal of Machine [12] Learning Research (JMLR) 9.11 (2008), pp. 2579-2605 (cit. on p. 12).
- H. N. Mhaskar. "Approximation properties of a multilayered feedforward artificial [13] neural network." In: Advances in Computational Mathematics 1.1 (1993), pp. 61-80. ISSN: 1019-7168. DOI: 10.1007/bf02070821 (cit. on p. 2).
- T. M. Mitchell. Machine Learning. New York: McGraw Hill Education, 1997 (cit. on p. 5).

- [15] F. Nielsen. Introduction to HPC with MPI for Data Science. Springer, 2016. ISBN: 978-3-319-21903-5 (cit. on pp. 1, 5).
- [16] N. Tsapanos, A. Tefas, N. Nikolaidis, and I. Pitas. "Neurons With Paraboloid Decision Boundaries for Improved Neural Network Classification Performance." In: IEEE Transactions on Neural Networks and Learning Systems 30.1 (2019), pp. 284–294. DOI: 10.1109/tnnls.2018.2839655 (cit. on p. 2).