arXiv:2401.09110v1 [eess.SY] 17 Jan 2024

Global and Local Error-Tolerant Decentralized State Estimation under Partially Ordered Observations

Dajiang Sun, Christoforos N. Hadjicostis, Fellow, IEEE, and Zhiwu Li, Fellow, IEEE

Abstract-We investigate decentralized state estimation for a discrete event system in a setting where the information received at a coordinator may be corrupted or tampered by a malicious attacker. Specifically, a system is observed by a set of (local) observation sites (OSs) which occasionally send their recorded sequences of observations to the coordinator that is in charge of estimating the system state. The malfunctions and attacks, referred to as errors in this paper, include symbol deletions, insertions and replacements, each of which bears a positive cost. Two types of errors, global errors and local errors, are proposed to describe the impact of errors on decentralized information processing. Global errors occur when all OSs record the same error, while local errors occur when different OSs record different errors. Distinguishing these types of errors is important for a proper design of decentralized information processing (so as to be more resilient and better equipped to handle errors and failures). For each type of error, we propose two methods to efficiently perform state estimation: one based on appropriately modifying the original system and the other based on inferring the matching behavior of the original system. For each method, we adopt an estimation-by-release methodology to design an algorithm for constructing a corresponding synchronizer for state estimation.

Index Terms—Cost constraints, decentralized state estimation, discrete event system, global and local information tampering.

NOMENCLATURE

$\mathbb{Z}_{\geq 0}$	Set of non-negative integers.
\mathcal{I}^{-1}	$\{1,\ldots,m\}$, index set of OSs.
O_i	<i>i</i> -th observation site.
Σ_i	Set of events observed by O_i .
$\Sigma_{\mathcal{I}}$	$\bigcup_{i \in \mathcal{I}} \Sigma_i$, set of events observed by at least one OS.
c_u	Cost constraint.
C_u	$\{0, 1,, c_u\}$, set of costs corresponding to c_u .
$[R]^{c_u}$	Error Relation Matrix (ERM) with c_u .
$\frac{[R]^{c_u}}{\mathcal{R}^{c_u}}(\cdot)$	Set of erroneous sequences of events with costs.
$ au_g$	Erroneous SI-state under global error (E_g SI-state).
G_g	Cost-constrained globally modified system.
$\mathcal{S}_g(\cdot, \cdot)$	E _g -synchronizer.
$\mathcal{TO}_{g}^{c_{u}}(\cdot)$	Set of global-error-tolerant TO-sequences (GETO-
5	sequences) upon "·".
\widetilde{B}_{a}	Global-error-tolerant-sequence-builder (E _a TS-

 B_g Global-error-tolerant-sequence-builder (E_gTSbuilder).

This work was supported in part by the National Key R&D Project of China under Grant 2018YFB1700104 and the Science and Technology Development Fund of Macau SAR under Grant 0029/2023/RIA1.

Dajiang Sun is with the School of Electro-Mechanical Engineering, Xidian University, Xi'an, 710071, China (e-mail: djsun@stu.xidian.edu.cn).

Christoforos N. Hadjicostis is with the Department of ECE, University of Cyprus, Nicosia, Cyprus (e-mail: hadjicostis.christoforos@ucy.ac.cy).

Zhiwu Li is with the Institute of Systems Engineering, Macau University of Science and Technology, Taipa, Macao SAR, China, and also with the School of Electro-Mechanical Engineering, Xidian University, Xi'an, 710071, China (e-mail: zhwli@xidian.edu.cn).

 $\widetilde{\mathcal{S}}_{g}(\cdot, \cdot) = \mathbf{E}_{g}$ T-synchronizer.

- $\{[R_i]\}_{i\in\mathcal{I}}^{c_u}$ Set of local ERMs with cost constraint c_u . τ_l Erroneous SI-state under local error (ElSI-state).
- τ_l Erroneous SI-state under local error (E_l SI-s G_l Cost-constrained locally modified system.
- B^m Multi-S-builder (MS-builder).

 $S_l(\cdot, \cdot)$ E_l-synchronizer.

- $\mathcal{TO}_{l}^{c_{u}}(\cdot)$ Set of local-error-tolerant TO-sequences (LETO-sequences) upon ".".
- \hat{B}_l Local-error-tolerant-sequence-builder (E_lTSbuilder).

 $\widetilde{\mathcal{S}}_l(\cdot, \cdot) = E_l$ T-synchronizer.

I. INTRODUCTION

With the proliferation of information and communication technologies, large-scale systems such as cyber-physical systems have become increasingly complex and interconnected. These systems comprise several interacting components and are typically geographically distributed, which can be advantageous for fault tolerance, safety, and security. During the operation of these systems, a primary objective is to analyze the information from sensors and estimate the system's state.

In the context of discrete event systems (DESs), characterized by dynamic systems with discrete-state spaces and event-driven mechanisms, the state estimation problem [10]-[13] aims to identify a set of possible states that necessarily includes the true state of the system, considering various models and observation settings. This task serves as the foundation for various applications, including control [1], [2], diagnosis [3]-[5], security and privacy [6], [7], and synthesis problems [8], [9]. The presence of variations in information processing settings and possibly inaccurate observations makes this task challenging. In [11], the authors present two methods to achieve conservative and exact state estimates in a multichannel networked DES, also considering communication delays. The work in [12] focuses on I-detectability and Iopacity, which are directly related to initial-state estimation in DES modeled by unambiguous weighted automata.

Recently, approaches to state estimation have evolved to include possibly erroneous observations [14]–[20], [22]. This involves abnormalities like cyber attacks, malfunctioning sensors and actuators, and communication errors. In [14], the authors tackle centralized state estimation in the presence of a bounded number of adversarial attacks. Additionally, the work in [15] introduces corresponding notions in a stochastic setting by considering probabilistic sensor failures. Carvalho *et al.* [16] address the problem of intrusion detection and mitigation in supervisory control systems, where the actuators can be attacked. In [17], a supervisor synthesis approach is

proposed to defy the cyber attack problem, using an automaton to describe an attack model that can intercept and alter sensor measurements. The work in [18] formulates the problem of synthesizing a supervisor capable of ensuring robustness against sensor deception attacks, and reduces this problem to a supervisory control problem with arbitrary control patterns. Readers are referred to the work in [21] for a more extensive survey about attacks on cyber-physical systems modeled by time-driven and event-driven models.

Under decentralized information processing, a system is monitored by a set of observation sites (OSs) [23], [24] that occasionally send local information to a coordinator (this procedure is called synchronization). Specifically, in this paper, we assume that each OS only records and reports the sequences of observations. The time instants at which synchronization is initiated depend on the synchronization strategy related to each OS. During each synchronization step, the coordinator receives a set of observation sequences and analyzes them to obtain a set of possible states through predesigned processes. We refer to the observation sequences sent by the OSs, as well as the rule that the coordinator adopts to process the local information received at each synchronization step, as the protocol for the decentralized observation-based information processing (DO-based protocol).

The system information passes through several components before reaching the coordinator: it starts with the sensor devices, goes through communication channels, and is processed by the OS before finally arriving at the coordinator. At each point in this flow, there are potential vulnerabilities where malfunctions or malicious attacks may occur. Moreover, the situation becomes more complex when considering whether each OS has its own sensors or not. For instance, if all OSs share the same sensors,¹ incorrect sensor information will affect all OSs that have access to that malfunctioned sensor device. We assume that the information can only be tampered before the synchronization, i.e., the set of sequences of observations received at the coordinator is equal to that recorded at the OSs; otherwise, the synchronization policy can provide additional information for the coordinator when performing the state estimation task, which can make the details heavy compared with the methodology proposed in this paper. We refer to "errors" instead of malicious attacks and malfunctions in the remainder of this work since this term can encompass both situations.

This paper concentrates on the decentralized state estimation problem for a DES under the DO-based protocol, where local and global errors may occur. A global error describes a scenario where the occurrence of an error is recorded (identically) by all relevant OSs; a local error is different in the sense that the occurrence of an error affects the information recorded at only one of the OSs. As a result, any sequence of observations received at the coordinator might be subject to different errors. The errors are formalized as symbol deletions, insertions, and replacements. A deletion or replacement error involves maliciously deleting or altering certain data in the information flow. An insertion error occurs when non-existent data is deliberately or unintentionally inserted into the information flow. Intuitively, the information flow in the system is processed in the following manner. First, a sequence of events is generated by the system. Then, this sequence is projected into partially ordered sequences, recorded by different OSs. Finally, these partially ordered sequences are sent to the coordinator for further processing. With this understanding in mind, the term "global errors" refers to those errors that occur in the information flow before being projected into partially ordered sequences and recorded by the OSs; while "local errors" refers to those errors that may occur in each of the partially ordered sequences before they get recorded by different OSs.

The main contributions of this paper are as follows. First, it formulates an error model with a matrix based on the relation mapping. Specifically, the entries of the matrix represent the possible errors associated with costs. Second, the problems of global/local error-tolerant decentralized state estimation are defined under the corresponding error model. Third, for each error type, two methods are presented to accomplish the state estimation task: one method is based on modifying the system and the other method is based on inferring the matching sequences. We adopt an *estimation-by-release* methodology to design the corresponding algorithms in order to reduce computational complexity, which is analyzed explicitly.

II. PRELIMINARIES

A. System Model

We adopt conventional notations for a DES from [10], [26]. Let Σ be a finite set of events. Σ^* denotes the set of all finite-length sequences over Σ , including the empty string ϵ . A language $L \subseteq \Sigma^*$ is a set of strings. Given strings $s, t \in \Sigma^*$, the concatenation of strings s and t is the string st, i.e., the sequence of symbols in s followed by the sequence of symbols in t. Also, the concatenation of two languages L_1 and L_2 is defined by $L_1L_2 = \{s_1s_2|s_1 \in L_1, s_2 \in L_2\}$. We say $\sigma \in s$ if there exist $w, t \in \Sigma^*$, $\sigma \in \Sigma$, such that $s = w\sigma t$. The length of a string s, denoted by |s|, is the number of symbols (events) in s, with $|\epsilon| = 0$. We use s/t to denote the symbol sequence after t in s (note that $s/s = \epsilon$ and $s/\epsilon = s$). For any string $s \in \Sigma^*$, we define $s \cdot \epsilon = \epsilon \cdot s = s$.

The system considered in this paper is modeled by a nondeterministic finite automaton $G = (Q, \Sigma, \delta, Q_0)$, where Q is the finite set of states, Σ is the finite set of events, $\delta : Q \times \Sigma \to 2^Q$ is the next-state transition function, and $Q_0 \subseteq Q$ is the set of initial states. The event $\sigma \in \Sigma$ is said to be defined at $q \in Q$ if $|\delta(q, \sigma)| > 0$. The domain of transition function δ can be extended from $Q \times \Sigma$ to $Q \times \Sigma^*$ in the standard recursive manner: $\delta(q, \sigma s) = \delta(\delta(q, \sigma), s) = \bigcup_{q' \in \delta(q, \sigma)} \delta(q', s)$ for any $q \in Q$, $\sigma \in \Sigma$, and $s \in \Sigma^*$. The behavior of G from state $q \in Q$ is the language $L(G, q) = \{s \in \Sigma^* | \delta(q, s) \neq \emptyset\}$. If there exists a set of marked states Q_m with $Q_m \subseteq Q$, the marked behavior of G is $L_m(G) = \{s \in \Sigma^* | \exists q_0 \in Q_0, \delta(q_0, s) \cap Q_m \neq \emptyset\}$.

¹Compared with the situation where each OS has its own sensors, this scenario is still worth studying. The decentralized observation setting is a compromise due to the naturally distributed physical components of the system. The existence of OSs can serve as a bridge between the system and the coordinator, such that assigning to each OS its own sensor devices can be both expensive and unnecessary.

B. Decentralized Observation-Based Information Processing

Under decentralized observation-based information processing, we assume that a system is observed by m observation sites (OSs) whose index set is denoted by $\mathcal{I} = \{1, \ldots, m\}$. For any OS O_i , $i \in \mathcal{I}$, we use $\Sigma_{o,i}$ to denote the set of events that can be observed partially by O_i . Then, the natural projection function $P_{\Sigma_{o,i}} : \Sigma^* \to \Sigma_{o,i}^*$ is defined recursively as

$$P_{\Sigma_{o,i}}(\epsilon) = \epsilon \quad \text{and} \quad P_{\Sigma_{o,i}}(s\sigma) = \begin{cases} P_{\Sigma_{o,i}}(s)\sigma, & \text{if } \sigma \in \Sigma_{o,i}, \\ P_{\Sigma_{o,i}}(s), & \text{if } \sigma \notin \Sigma_{o,i}. \end{cases}$$

The natural projection function can map any system behavior to the sequence of observations associated with it. For the sake of notational simplicity, $\Sigma_{o,i}$ and $P_{\Sigma_{o,i}}$ will be denoted by Σ_i and P_i , respectively. The DO-based protocol in this paper is as follows:

1) Each O_i uses its projection function $P_i : L(G, Q) \to \Sigma_i^*$ to record the sequences of observations. A recorded observation sequence is forgotten after each synchronization. Hereafter, we refer to the observation sequences provided by OSs at each synchronization as partially ordered sequences of observations (PO-sequences).

2) Synchronization strategy: Each O_i has its own decisionmaking policy as to whether or not to initiate a synchronization based on its recorded-observations. A particular synchronization strategy is not specified in this work since we assume that errors do not occur after the synchronization. We also assume that the coordinator does not have knowledge of the exact OSs that initiate the synchronization. This information, if known, could be used to improve state estimation but it is not crucial in terms of our methodology (see [25]).

3) The synchronization function: The coordinator utilizes the sequences of events received from all OSs to infer possible totally ordered sequences of observations that can be viewed as a synchronization function $S : \Sigma_1^* \times \cdots \times \Sigma_m^* \to 2^{\Sigma_{\mathcal{I}}^*}$, where $\Sigma_{\mathcal{I}} = \bigcup_{i \in \mathcal{I}} \Sigma_i$ is the set of events that are observable by at least one OS. We use notation $P_{\mathcal{I}}$ to denote the natural projection function with respect to (w.r.t.) $\Sigma_{\mathcal{I}}$. The coordinator reconstructs the possible system observation sequences $\omega_{\mathcal{I}} \in$ $\Sigma_{\mathcal{I}}^*$ based on PO-sequences, $\tau^{(i)} \in P_i(L(G,Q)), i \in \mathcal{I}$. In particular, the synchronization function satisfies the following property:

$$\omega_{\mathcal{I}} \in S(\tau^{(1)}, \dots, \tau^{(m)}) \Leftrightarrow P_i(\omega_{\mathcal{I}}) = \tau^{(i)}, \forall i \in \mathcal{I}.$$

We next describe some operators that will be used in the remainder of this paper. For event $\sigma \in \Sigma$, we use $I(\sigma) = \{i \in \mathcal{I} | \sigma \in \Sigma_i\}$ to denote the index set of OSs that can observe σ . For $i \in I(\sigma)$, $\Omega_i(\sigma) = \{\sigma \omega \in \Sigma_i^*\}$ is the set of sequences of observations that, starting with event σ , may be recorded by O_i . From the viewpoint of the coordinator, the unobservable reach of the subset of states $Q' \subseteq Q$ is given by

$$\mathrm{UR}(Q') = \{ q \in Q | \exists q' \in Q', \exists u \in (\Sigma \backslash \Sigma_{\mathcal{I}})^* : q \in \delta(q', u) \}$$

whereas the observable reach of the subset of states $Q' \subseteq Q$ under $e \in \Sigma_{\mathcal{I}}$ is given by

$$\mathbf{R}_e(Q') = \{ q \in Q | \exists q' \in Q' : q \in \delta(q', e) \}.$$

We define $R_{\epsilon}(Q') := UR(Q')$.

Convention: The definitions and formulations of problems related to decentralized state estimation in this paper are described based on a single synchronization step. Additionally, we make the assumption, without loss of generality, that the system is known to be in the set of initial states Q_0 . One can easily extend the proposed approaches to a scenario where several synchronizations are initiated during the system evolution, each time following the steps described for a single synchronization.

Suppose that a sequence of events t is executed by a system. The synchronization information state (SI-state) is defined based on the information recorded by the m OSs: $IS(t) = (P_1(t), \ldots, P_m(t))$. At each synchronization, the transmission of the PO-sequences frees the memory of OSs, i.e., the SI-state becomes $T_e = (\epsilon, \ldots, \epsilon)$ after each synchronization. We use T to denote the set of SI-states and $\tau = (\tau^{(1)}, \ldots, \tau^{(m)}) \in \Sigma_1^* \times \cdots \times \Sigma_m^*$ to denote an element of T. The totally ordered sequences (TO-sequences) upon τ , denoted by $\mathcal{TO}(\tau)$, are defined as a subset of sequences of events in Σ_T^* ,

$$\mathcal{TO}(\tau) = \{ \omega \in \Sigma_{\mathcal{I}}^* | \forall i \in \mathcal{I} : P_i(\omega) = \tau^{(i)} \}.$$
(1)

We next review the notion of sequence-builder (S-builder) which was originally proposed in [25] for the case of inferring the TO-sequences without having to explicitly enumerate them. The definition has been slightly modified to account for the fact that we cannot be certain which OSs initiate the synchronization.

Definition 1. (S-builder) Given an SI-state τ_0 , an S-builder is a five-tuple transition system $B = (T, \Sigma_s, T_0, T_e, h)$ where

- $T \subseteq \Sigma_1^* \times \cdots \times \Sigma_m^*$ is the set of SI-states;
- $\Sigma_s = \{\sigma | \exists i \in \mathcal{I} : \sigma \in \tau_0^{(i)}\} \subseteq \Sigma_{\mathcal{I}}$ is the set of events appearing in the initial state T_0 ;
- $T_0 \in T$ is the initial state with $T_0 = \tau_0$;
- $T_e \in T$ is the ending state;
- $h : T \times \Sigma_s \to T$ is the event release transition function, which is defined as follows: for any $\tau = (\tau^{(1)}, \ldots, \tau^{(m)}) \in T$, $\tau' = (\tau'^{(1)}, \ldots, \tau'^{(m)}) \in T$, and $\sigma \in \Sigma_s$, it holds:

$$h(\tau, \sigma) = \tau' \Rightarrow \forall i \in I(\sigma), \forall j \in \mathcal{I}/I(\sigma) :$$

$$\tau^{(i)} \in \Omega_i(\sigma) \land \tau'^{(i)} = \tau^{(i)}/\sigma \land \tau'^{(j)} = \tau^{(j)}.$$

III. ERROR MODEL AND ITS IMPACT ON SEQUENCES

Given an observation sequence ω , it is possible for one or more symbols in ω to be deleted or replaced with other symbols, or for additional symbols to be inserted into ω at any position. Let Σ_1 and Σ_2 be two sets of events. Relation $R \subseteq \Sigma_1 \times \Sigma_2$ is a mapping $R : \Sigma_1 \to 2^{\Sigma_2}$ defined by $\sigma_2 \in R(\sigma_1)$ if and only if $(\sigma_1, \sigma_2) \in R$ where $\sigma_1 \in \Sigma_1$ and $\sigma_2 \in \Sigma_2$. With this definition at hand, the error relation could be defined as follows.

Definition 2. Given a set of events $\Sigma_{\mathcal{I}}$, the error relation on $\Sigma_{\mathcal{I}}$ is defined as $R_{e,\mathcal{I}} \subseteq ((\Sigma_{\mathcal{I}} \cup \{\epsilon\}) \times (\Sigma_{\mathcal{I}} \cup \{\epsilon\}))$, where $(\sigma_1, \sigma_2) \in R_{e,\mathcal{I}}$ indicates that σ_1 could be altered into σ_2 . More specifically, $R_{e,\mathcal{I}} = R_{d,\mathcal{I}} \cup R_{in,\mathcal{I}} \cup R_{r,\mathcal{I}} \cup R_{no,\mathcal{I}}$ where

- 1) $R_{d,\mathcal{I}}$ is said to be a deletion (error) relation if $R_{d,\mathcal{I}} = \{(\sigma_1, \sigma_2) | \sigma_1 \in \Sigma_{\mathcal{I}}, \sigma_2 = \epsilon\};$
- 2) $R_{in,\mathcal{I}}$ is said to be an insertion (error) relation if $R_{in,\mathcal{I}} = \{(\sigma_1, \sigma_2) | \sigma_1 = \epsilon, \sigma_2 \in \Sigma_{\mathcal{I}}\};$
- 3) $R_{r,\mathcal{I}}$ is said to be a replacement (error) relation if $R_{r,\mathcal{I}} = \{(\sigma_1, \sigma_2) | \sigma_1, \sigma_2 \in \Sigma_{\mathcal{I}} \land \sigma_1 \neq \sigma_2\};$
- 4) $R_{no,\mathcal{I}}$ is said to be an error-less relation if $R_{no,\mathcal{I}} = \{(\sigma_1, \sigma_2) | \sigma_1 = \sigma_2 \in \Sigma_{\mathcal{I}} \cup \{\epsilon\}\}.$

Remark 1. The error relation provides a uniform framework for the (non)occurrences of error between two specific symbols, $\sigma_1, \sigma_2 \in \Sigma_{\mathcal{I}} \cup \{\epsilon\}$. Relation $(\sigma_1, \sigma_2) \in R_{in,\mathcal{I}}$ is used to describe the scenario where an event σ_2 is inserted in the observation sequences with $\sigma_1 = \epsilon$. Similarly, relation $(\sigma_1, \sigma_2) \in R_{d,\mathcal{I}}$ (respectively, $(\sigma_1, \sigma_2) \in R_{r,\mathcal{I}}$) describes the situation that σ_1 is deleted (respectively, replaced) in the observation sequence with $\sigma_2 = \epsilon$ (respectively, $\sigma_2 \in \Sigma_{\mathcal{I}}$, $\sigma_2 \neq \sigma_1$). Note that, $R_{no,\mathcal{I}}$, a reflexive relation which indicates that no error happens in the specific symbol, is included in $R_{e,\mathcal{I}}$ to allow for a comprehensive definition of the relation between symbols. We say that an "error action (σ_1, σ_2) " occurs if σ_1 is altered into σ_2 provided that $(\sigma_1, \sigma_2) \in R_{e,\mathcal{I}}$ holds with $\sigma_1 \neq \sigma_2$, and that an "error-less action (σ_1, σ_1) " occurs when symbol σ_1 is unaltered in the sequence. In the rest of the paper, R will be used instead of $R_{e,\mathcal{I}}$ whenever it is clear from context. The inclusion of $(\epsilon, \epsilon) \in R_{no,\mathcal{I}}$ ensures the function's completeness.

We assume that the errors incurred during one synchronization step have bounded total costs. The definition of cost is as follows: given an error relation R, the cost upon R is defined as a function $\mathcal{A} : R \to \mathbb{Z}_{\geq 0}$ which assigns a cost to an error(less) action in R (here, $\mathbb{Z}_{\geq 0}$ denotes the set of non-negative integers). Specifically, for all error-less actions $(\sigma_1, \sigma_1) \in R$, it holds that $\mathcal{A}((\sigma_1, \sigma_1)) = 0$. The error relation with cost can be represented by a matrix, denoted by [R], called an *Error Relation Matrix* (ERM), whose row and column indices index the elements of $\Sigma_{\mathcal{I}} \cup {\epsilon}$, such that the entries of [R], for all $\sigma_1, \sigma_2 \in \Sigma_{\mathcal{I}} \cup {\epsilon}$, are defined by

$$[R]_{\sigma_1,\sigma_2} = \begin{cases} \mathcal{A}((\sigma_1,\sigma_2)), & \text{if } (\sigma_1,\sigma_2) \in R, \\ \infty, & \text{if } (\sigma_1,\sigma_2) \notin R. \end{cases}$$

Given an ERM [R] w.r.t. $\Sigma_{\mathcal{I}} \cup \{\epsilon\}$, the error function with cost, denoted by $\mathcal{R} : \Sigma_{\mathcal{I}}^* \to 2^{(\Sigma_{\mathcal{I}} \times \mathbb{Z}_{\geq 0})^*}$, is inductively defined as follows:

- $\mathcal{R}(\epsilon) = \{(\sigma, [R]_{\epsilon,\sigma}) | \exists \sigma \in \Sigma_{\mathcal{I}} : [R]_{\epsilon,\sigma} \neq \infty\};$ • $\forall \sigma \in \Sigma_{\mathcal{I}} : \mathcal{R}(\sigma) = \{(\sigma', [R]_{\sigma,\sigma'}) | \exists \sigma' \in \Sigma_{\mathcal{I}} \cup \{\epsilon\} :$
- $\forall \sigma \in \mathcal{I}_{\mathcal{I}} : \mathcal{K}(\sigma) = \{ (\sigma, [\kappa]_{\sigma,\sigma'}) | \exists \sigma \in \mathcal{I}_{\mathcal{I}} \cup \{\epsilon\} \\ [R]_{\sigma,\sigma'} \neq \infty \};$ • $\forall \sigma \omega \in \Sigma_{\mathcal{I}}^* : \mathcal{R}(\sigma \omega) = \mathcal{R}(\epsilon)^* \mathcal{R}(\sigma) \mathcal{R}(\epsilon)^* \mathcal{R}(\omega).$

As usual, $\mathcal{R}(\epsilon)^*$ denotes the set of all finite concatenations of the set $\mathcal{R}(\epsilon)$. Note that, the last item implies that there exist insertion actions before and after an observation. Given a sequence $\omega \in \Sigma_{\mathcal{I}}^*$, $\mathcal{R}(\omega)$ represents the set of all possible erroneous sequences w.r.t. the sequence ω , each of which has the form $(\sigma_1, c_1) \dots (\sigma_i, c_i) \dots (\sigma_n, c_n)$ where $\sigma_i \in \Sigma_{\mathcal{I}} \cup \{\epsilon\}$ and $c_i \in \mathbb{Z}_{\geq 0}$. Given a sequence $\hat{\omega}_r = (\sigma_1, c_1) \dots (\sigma_i, c_i) \dots (\sigma_n, c_n) \in \mathcal{R}(\omega)$, we use² $\omega_r = \sigma_1 \dots \sigma_i \dots \sigma_n$ and $c_{\omega_r} = \sum_{i=1}^n c_i$ to denote the corresponding sequence of events and its total cost, respectively. Thus, the set of erroneous sequences of events with costs, denoted by $\overline{\mathcal{R}}(\omega)$, is defined as $\overline{\mathcal{R}}(\omega) = \{(\omega_r, c_{\omega_r}) | \hat{\omega}_r \in \mathcal{R}(\omega)\}$.

Under the assumption that there exists an upper bound on the cost of errors, denoted by a non-negative integer $c_u \in \mathbb{Z}_{\geq 0}$, upon any sequence ω , $\overline{\mathcal{R}}(\omega)$ could be re-represented by $\overline{\mathcal{R}}^{c_u}(\omega) = \{(\omega_r, c_{\omega_r}) | \hat{\omega}_r \in \mathcal{R}(\omega) \wedge c_{\omega_r} \leq c_u\}$. Hereafter, we use $[R]^{c_u}$ to denote that an ERM [R] has the cost constraint c_u and $\mathbf{C_u} = \{0, 1, \dots, c_u\}$ is the corresponding set of costs. We will omit the superscript " c_u " in the description of entries of $[R]^{c_u}$ when it is clear in the context. Note that for all $\sigma \in \Sigma_{\mathcal{I}}, [R]_{\sigma,\sigma} = 0$, i.e., there should be an error-less action for each event in $\Sigma_{\mathcal{I}}$.

Example 1. Given a set of events $\Sigma_{\mathcal{I}} = \{\alpha_{12}, \beta_{13}, \sigma_2, \gamma_3\}$ (the subscripts of events match the indices of OSs that observe the specific events), consider the following ERM $[R]^2$ w.r.t. $\Sigma_{\mathcal{I}} \cup \{\epsilon\}$ (the superscript indicates the cost constraint).

The ERM presents four error actions, each of which has one unit of cost, and five error-less actions (since $|\Sigma_{\mathcal{I}} \cup \{\epsilon\}| = 5$). Note that $[R]_{\epsilon,\alpha_{12}} = 1$ indicates that symbol α_{12} can be inserted at any position with a cost of one unit; $[R]_{\beta_{13},\epsilon} = 1$ indicates that symbol β_{13} can be deleted with a cost of one unit. The same principle applies to other error actions in $[R]^2$. Given a sequence $\omega = \alpha_{12}\sigma_2\beta_{13}\beta_{13}\gamma_3$, the set of possible erroneous sequences with costs, based on the error function, is $\overline{\mathcal{R}}^2(\omega) = \{(\omega, 0), (\alpha_{12}\sigma_2\beta_{13}\gamma_3, 1), (\alpha_{12}\sigma_2\beta_{13}\beta_{13}\beta_{13}, 1), (\alpha_{12}\sigma_2\beta_{13}\beta_{13}\gamma_3\alpha_{12}\alpha_{12}, 2), \dots\}$.

IV. STATE ESTIMATION UNDER GLOBAL ERRORS

The global error is used to describe a scenario where the occurrence of an error influences the observations of all OSs which can observe the erroneous symbol. Notice that a typical assumption in this case is that the error action $(\sigma_1, \sigma_2) \in R$ only affects the OSs whose observable sets contain both σ_1 and σ_2 . Here, however, we forego this assumption in the case of global error. This means we allow any error action $(\sigma_1, \sigma_2) \in R$ to occur, for two reasons: first, it is a more comprehensive and general setting; second, the methods presented in this section do not have any restriction on addressing this general setting. These discussions lead to the following definition.

Given an ERM $[R]^{c_u}$, suppose that a sequence of events t is executed by a system. Let $(\omega_r, c_{\omega_r}) \in \overline{\mathcal{R}}^{c_u}(P_{\mathcal{I}}(t))$ be the corrupted sequence with its associated cost. The erroneous SI-state under global error (E_gSI-state), received at the coordinator, is $\tau_g = (\tau_g^{(1)}, \ldots, \tau_g^{(m)})$, where $\tau_g^{(i)} = P_i(\omega_r)$. We use ω_r

²Despite the potential presence of ϵ in $\sigma_1 \dots \sigma_i \dots \sigma_n$, it is irrelevant in string comparisons since $s \cdot \epsilon = \epsilon \cdot s = s$ for any string $s \in \Sigma^*$. The same logic will be applied in subsequent sections.

to denote the possible erroneous sequence w.r.t. $P_{\mathcal{I}}(t)$, which indicates that errors have occurred before being recorded at each OS and $\tau_g^{(i)} = P_i(\omega_r)$ denotes the corresponding POsequences. With this definition, the error-tolerant state estimation problem under consideration in this section is formulated below.

Problem 1. (DO-based state estimation under bounded global error (DO-E_gSE)) Given system $G = (Q, \Sigma, \delta, Q_0)$, bounded global errors may happen w.r.t. an ERM $[R]^{c_u}$: following a string $t \in \Sigma^*$, which occurs in the system and results in a synchronization, the E_gSI-state received at the coordinator is $\tau_g = (\tau_g^{(1)}, \ldots, \tau_g^{(m)})$, where $\tau_g^{(i)} = P_i(\omega_r)$ with $\omega_r \in \overline{\mathcal{R}}^{c_u}(P_{\mathcal{I}}(t))$. The coordinator needs to compute the set of error-tolerant state estimates

$$\mathcal{E}_{g}^{c_{u}}(\tau_{g}, Q_{0}) = \{(q, c) \in Q \times \mathbf{C}_{\mathbf{u}} | \exists q_{0} \in Q_{0}, \exists u \in L(G, q_{0}) : q \in \delta(q_{0}, u) \land (\exists (\omega_{r}, c) \in \overline{\mathcal{R}}^{c_{u}}(P_{\mathcal{I}}(u)), \forall i \in \mathcal{I} : P_{i}(\omega_{r}) = \tau_{a}^{(i)}\}.$$

Note that one can also focus on calculating the set of least cost error-tolerant state estimates

$$\begin{split} \mathcal{E}_g^{c_u,m}(\tau_g,Q_0) &= \{(q,c_m) \in \mathcal{E}_g^{c_u}(\tau_g,Q_0) | \\ & \nexists(q,c) \in \mathcal{E}_q^{c_u}(\tau_g,Q_0) : c < c_m\}, \end{split}$$

but we do not explicitly discuss this case in the remainder of this paper.

A. $DO-E_qSE$ from the Perspective of System Modification

The basic idea is to modify a system by encoding all possible error actions based on an ERM $[R]^{c_u}$. Then, the DO- E_gSE could be performed using the standard method presented in [25] for the case of DO-based state estimation.

Given an NFA $G = (Q, \Sigma, \delta, Q_0)$, the cost-constrained globally modified system w.r.t. an ERM $[R]^{c_u}$, is a fourtuple NFA, denoted by $G_g = (Q_{c_u}^g, \Sigma \cup \{\epsilon\}, \delta_g, Q_{0,c_u}^g)$, where $Q_{c_u}^g \subseteq Q \times \mathbf{C_u}$ is the set of states, $\Sigma \cup \{\epsilon\}$ is the set of events, $Q_{0,c_u}^g = Q \times \{0\} \subseteq Q_{c_u}^g$ is the set of initial states, and $\delta_g : Q_{c_u}^g \times (\Sigma \cup \{\epsilon\}) \to 2^{Q_{c_u}^g}$ is the state transition function, defined as follows: for any $(q, c) \in Q_{c_u}^g, \sigma \in \Sigma \cup \{\epsilon\}$, one has $\delta_g((q, c), \sigma) = \Delta_{g_1} \cup \Delta_{g_2} \cup \Delta_{g_3}$, where

$$\begin{split} \Delta_{g_1} &= \begin{cases} \delta(q,\sigma) \times \{c\}, & \text{if } \sigma \in \Sigma \setminus \Sigma_{\mathcal{I}} \wedge \delta(q,\sigma)! \\ \emptyset, & \text{otherwise.} \end{cases} \\ \Delta_{g_2} &= \begin{cases} \delta(q,\sigma') \times \{c+[R]_{\sigma',\sigma}\}, & \text{if } \exists \sigma' \in \Sigma_{\mathcal{I}} : c+[R]_{\sigma',\sigma} \\ & \leq c_u \wedge \sigma \neq \sigma' \wedge \delta(q,\sigma')! \\ \emptyset, & \text{otherwise.} \end{cases} \\ \delta_{g_3} &= \begin{cases} \{(q,c+[R]_{\epsilon,\sigma})\}, & \text{if } \sigma \neq \epsilon \wedge c+[R]_{\epsilon,\sigma} \leq c_u, \\ \emptyset, & \text{otherwise.} \end{cases} \end{split}$$

The inequality predicates $c + [R]_{\sigma',\sigma} \leq c_u$ and $c + [R]_{\epsilon,\sigma} \leq c_u$ in the above function indirectly capture the necessity for $\sigma \in R(\sigma')$ and $\sigma \in R(\epsilon)$, respectively. The same logic will be applied throughout this work. The cost component of each state represents the total cost of error actions upon a possible string from an initial state to that particular state.

If we focus on the cost-constrained globally modified system G_g which is known to be in the states $Q_0 \times \{0\}$, the state estimation of G_g after the coordinator receives τ_g is given by

$$\mathcal{E}_{G_g}(\tau_g, Q_0 \times \{0\}) = \{(q, c) | \exists (q_0, 0) \in Q_0 \times \{0\}, \exists u \in L(G_g, (q_0, 0)) : P_{\mathcal{I}}(u) \in \mathcal{TO}(\tau_g) \land (q, c) \in \delta_g((q, 0), u)\},$$

where $\mathcal{TO}(\tau_g)$ is the set of TO-sequences based on the POsequences of τ_g in G_g (see (1) in Section II.B).

Lemma 1. Consider a sequence of events t occurring in system G such that the E_g SI-state is τ_g w.r.t. an ERM $[R]^{c_u}$. Given its modified system G_g , the DO- E_g SE after the coordinator receives τ_g is given by

$$\mathcal{E}_g^{c_u}(\tau_g, Q_0) = \mathcal{E}_{G_g}(\tau_g, Q_0 \times \{0\}).$$

Proof. (\subseteq) For any $(q,c) \in \mathcal{E}_q^{c_u}(\tau_q,Q_0)$, there exist $q_0 \in Q_0$ and $u' \in L(G, q_0)$, such that $q \in \delta(q_0, u')$. Moreover, letting $\omega = P_{\mathcal{I}}(u')$, there exists $(\omega_r, c) \in \overline{\mathcal{R}}^{c_u}(\omega)$ with $\omega_r \in \mathcal{TO}(\tau_q)$. Suppose that $u' = u_1 \sigma'_1 u_2 \sigma'_2 \dots u_n \sigma'_n u_{n+1}$, where $u_i \in (\Sigma \setminus \Sigma_{\mathcal{I}})^*$, for $i \in \{1, \ldots, n+1\}$ and $\sigma'_i \in \Sigma_{\mathcal{I}}$, for $j \in \{1, \ldots, n\}$. Then, $\omega = \sigma'_1 \ldots \sigma'_n$ and $\omega_r = s_1 \sigma_1 s_2 \sigma_2 \dots s_n \sigma_n s_{n+1}$, where $s_i \in \Sigma_{\mathcal{I}}^*$, for any $\alpha \in s_i$, $[R]_{\epsilon,\alpha} \neq \infty$, and $[R]_{\sigma'_i,\sigma_j} \neq \infty$, for $i \in \{1,\ldots,n+1\}$ and $j \in \{1,\ldots,n\}$. Also, $c = \sum_{i \in \{1,\ldots,n+1\}} \sum_{\alpha \in s_i} [R]_{\epsilon,\alpha} +$ $\Sigma_{j \in \{1,\dots,n\}}[R]_{\sigma'_i,\sigma_j}$. Let $u = t_1 \sigma_1 t_2 \dots t_i \sigma_i t_{i+1} \dots t_n \sigma_n t_{n+1}$ where $t_i = u_{i_1} \tilde{s}_{i_1} \dots u_{i_j} s_{i_j} \dots u_{i_{n_i}} s_{i_{n_i}} u_{i_{n_i+1}}$ such that $u_i =$ $u_{i_1} \ldots u_{i_j} \ldots u_{i_{n_i+1}}$ and $s_i = s_{i_1} \ldots s_{i_k} \ldots s_{i_{n_i}}$ for $i \in$ $\{1, \ldots, n+1\}, j \in \{1, \ldots, n_i+1\}, k \in \{1, \ldots, n_i\}.$ Moreover, $\omega_r = P_{\mathcal{I}}(u)$. Since the events in t_i either belong to $\Sigma \setminus \Sigma_{\mathcal{I}}$ or can be regarded as inserted events, according to the definition of δ_q in modified system G_q , $(q,c) \in \delta_q((q_0,0),u)$ holds, which completes the proof of $\mathcal{E}_q^{c_u}(\tau_g, Q_0) \subseteq \mathcal{E}^{G_g}(\tau_g, Q_0 \times \{0\}).$

The reserve (\supseteq) can be proved similarly, which completes the proof of the lemma.

This lemma implies that the problem of DO- E_gSE is reduced to the problem of DO-based state estimation in the modified system, where the E_gSI -state τ_g is viewed as a normal SI-state. In [25], state estimation under the DObased protocol is achieved through the construction of the synchronizer via a breadth-first search based on the notion of S-builder.

Here, we use E_g -synchronizer $S_g(\tau_g, Q_0 \times \{0\}) = (T, \Sigma_s, T_0, T_e, h_s, c_g, C_g)$ to denote such a synchronizer of the modified system G_g w.r.t. an E_g SI-state τ_g and a set of states UR($Q_0 \times \{0\}$), where $c_g : T \to 2^{Q_{c_u}^g}$ is the state estimation function, C_g summarizes this mapping for each state of the S-builder, and T_e is the marked state. We initialize by setting $T_0 = \tau_g$ and $c_g(T_0) = UR(Q_0 \times \{0\})$. For simplicity, we use S_g instead of $S_g(\cdot)$ when it is clear in the context. After presenting the next theorem, we provide an example. Readers can refer to the work in [25] for further details. The proof is included in the Appendix (because it is not presented in [25]).

Theorem 1. Given an E_gSI -state τ_g w.r.t. an ERM $[R]^{c_u}$, let $S_g(\tau_g, Q_0 \times \{0\}) = (T, \Sigma_s, T_0, T_e, h_s, c_g, C_g)$ be the corresponding synchronizer of the modified system G_g . It

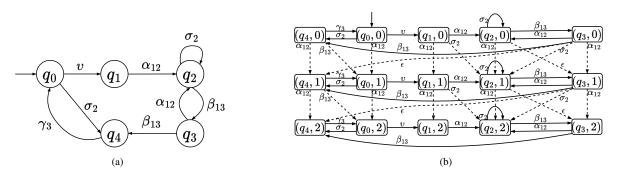


Fig. 1. (a) NFA model G where $\Sigma_1 = \{\alpha_{12}, \beta_{13}\}, \Sigma_2 = \{\alpha_{12}, \sigma_2\}$, and $\Sigma_3 = \{\beta_{13}, \gamma_3\}$ discussed in Example 1 and (b) modified system G_g w.r.t. the ERM $[R]^2$ (dotted lines used to indicate that these transitions are the results of error actions).

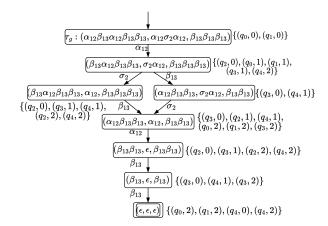


Fig. 2. The synchronizer of the modified system G_g w.r.t. the given τ_g and $Q_0 = \{q_0\}$, in which $c_g(\tau_g) = \text{UR}(Q_0 \times \{0\}) = \{(q_0, 0), (q_1, 0)\}$. The corresponding set of state estimates is displayed next to each SI-state.

holds $\mathcal{E}_g^{c_u}(\tau_g,Q_0) = c_g(T_e)$, where $c_g(T_e)$ is the set of state estimates assigned to T_e .

Example 2. Consider the system G shown in Fig. 1(a) with $\mathcal{I} = \{1, 2, 3\}$, where $\Sigma_1 = \{\alpha_{12}, \beta_{13}\}$, $\Sigma_2 = \{\alpha_{12}, \sigma_2\}$, and $\Sigma_3 = \{\beta_{13}, \gamma_3\}$. Let us consider the ERM $[R]^2$ shown in Example 1. The corresponding modified system G_g w.r.t. $[R]^2$ for G is shown in Fig. 1(b).

Suppose that string $t = v\alpha_{12}\sigma_2\beta_{13}\beta_{13}\gamma_3 \in L(G)$ (which is unknown to the coordinator) occurs in the system originating from state q_0 and ending at state q_0 . If, at this time instant, a synchronization is initiated such that the coordinator receives $\tau_g = (\alpha_{12}\beta_{13}\alpha_{12}\beta_{13}\beta_{13}, \alpha_{12}\sigma_2\alpha_{12}, \beta_{13}\beta_{13}\beta_{13})$, we know that there exists $(\omega_r, c_{\omega_r}) \in \overline{\mathcal{R}}^{c_u}(P_{\mathcal{I}}(t))$ such that $\tau_g^{(i)} = P_i(\omega_r)$. By Theorem 1, Algorithm 1 in [25] is applied to construct the corresponding synchronizer of the modified system G_g , as shown in Fig. 2, where the state estimates assigned to each SI-state are positioned alongside them. Then, we obtain that DO-E_gSE is $\mathcal{E}_g^{c_u}(\tau_g, Q_0) = c_g((\epsilon, \epsilon, \epsilon)) =$ $\{(q_0, 2), (q_1, 2), (q_4, 0), (q_4, 2)\}$.

B. $DO-E_gSE$ from the Perspective of S-builder Modification

If the error model (ERM $[R]^{c_u}$) changes (e.g., if the costs are time-varying), the coordinator needs to re-construct the modified system accordingly to utilize the approach. This leads to increased computational complexity and additional difficulty. To this end, the method proposed in this subsection concentrates on the inference of possible matching TO-sequences, which may be tampered such that the E_g SI-states is τ_g . Based on the possible matching TO-sequences, error-tolerant state estimates can be directly obtained using the original system without requiring any additional modification. Here, we first define the matching TO-sequences (called global-error-tolerant TO-sequences).

Definition 3. (Global-error-tolerant TO-sequences (GETOsequences)) Suppose that a sequence of events t occurs in a system G, such that the E_gSI-state is $\tau_g = (\tau_g^{(1)}, \ldots, \tau_g^{(m)})$ w.r.t. an ERM $[R]^{c_u}$. The set of GETO-sequences upon τ_g , denoted by $\mathcal{TO}_g^{c_u}(\tau_g)$, is defined as a subset of sequences of events in $\Sigma_{\mathcal{I}}^*$ with associated costs, i.e.,

$$\mathcal{TO}_{g}^{c_{u}}(\tau_{g}) = \{(\omega, c) \in \Sigma_{\mathcal{I}}^{*} \times \mathbf{C}_{\mathbf{u}} | \exists \omega_{r} \in \Sigma_{\mathcal{I}}^{*} : \\ \omega_{r} \in \mathcal{TO}(\tau_{q}) \land (\omega_{r}, c) \in \overline{\mathcal{R}}^{c_{u}}(\omega) \}.$$

Lemma 2. Consider a sequence of events t occurring in system G such that the E_g SI-state is τ_g w.r.t. an ERM $[R]^{c_u}$. The DO- E_g SE after the coordinator receives τ_g is given by

$$\mathcal{E}_{g}^{c_{u}}(\tau_{g}, Q_{0}) = \{(q, c) | \exists q_{0} \in Q_{0}, \exists u \in L(G, q_{0}) : (P_{\mathcal{I}}(u), c) \in \mathcal{TO}_{a}^{c_{u}}(\tau_{g}) \land q \in \delta(q_{0}, u) \}.$$

Proof. This equation directly follows from the definitions of $\mathcal{E}_q^{c_u}(\tau_g, Q_0)$ and $\mathcal{TO}_q^{c_u}(\tau_g)$.

As defined above, GETO-sequences are the set of possible observation sequences of a system associated with costs such that the sequences can be tampered and the E_gSI -state is τ_g . If all GETO-sequences can be inferred, then it becomes possible to perform DO- E_gSE directly on the original system. Based on the notion of S-builder, a global-error-tolerant-sequencebuilder is defined below whose marked language can be used to infer GETO-sequences of the given E_gSI -state τ_g .

Definition 4. (Global-error-tolerant-sequence-builder ($\mathbb{E}_g \text{TS}$ builder)) Given an $\mathbb{E}_g \text{SI-state } \tau_g$ w.r.t. an ERM $[R]^{c_u}$, an $\mathbb{E}_g \text{T-S-builder}$ is a five-tuple transition system $\widetilde{B}_g = (\widetilde{T}_g, \Sigma^p, \widetilde{T}_{g,0}, \widetilde{T}_{g,e}, \widetilde{h}_g)$, where

T̃_g ⊆ *T* × C_u is the set of E_gSI-states associated with costs;

- Σ^p ⊆ (Σ_I ∪ {ε}) × (Σ_I ∪ {ε}) \ ({ε} × {ε}) is the set of pairs of events, where σ^p_[0] and σ^p_[1] denote the first and second components of an event σ^p ∈ Σ^p, respectively;
- $T_{g,0} = (\tau_g, 0) \in T_g$ is the initial state with zero cost;
- T_{g,e} ⊆ {T_e} × C_u is the set of marked and ending states associated with possibly different costs;
- $h_g: T_g \times \Sigma^p \to T_g$ is the deterministic event release transition function, defined as follows: for any $(\tau, c) = (\tau^{(1)}, \ldots, \tau^{(m)}, c), (\tau', c') = (\tau'^{(1)}, \ldots, \tau'^{(m)}, c') \in \widetilde{T}_g, \sigma^p = (\sigma^p_{[0]}, \sigma^p_{[1]}) \in \Sigma^p$, it holds

$$\begin{split} \widetilde{h}_{g}((\tau,c),\sigma^{p}) &= (\tau',c') \Rightarrow \mathrm{H1} \vee \mathrm{H2} \\ \mathrm{H1} \Leftrightarrow \sigma^{p}_{[1]} &= \epsilon \wedge \tau = \tau' \wedge c' = c + [R]_{\sigma^{p}_{[0]},\sigma^{p}_{[1]}} \leq c_{u} \\ \mathrm{H2} \Leftrightarrow \sigma^{p}_{[1]} &\neq \epsilon \wedge h(\tau,\sigma^{p}_{[1]}) = \tau' \wedge \\ c' &= c + [R]_{\sigma^{p}_{[0]},\sigma^{p}_{[1]}} \leq c_{u} \end{split}$$

The domain of function \tilde{h}_g can be extended to $\tilde{T}_g \times (\Sigma^p)^*$ in the standard recursive manner: $\tilde{h}_g((\tau_{g1}, c), \sigma^p t^p) = \tilde{h}_g(\tilde{h}_g((\tau_{g1}, c), \sigma^p), t^p)$ for $(\tau_{g1}, c) \in \tilde{T}_g, \sigma^p t^p \in (\Sigma^p)^*$.

Since an error action occurs globally to a specific event, the mechanism used by the E_q TS-builder is identical to that of the S-builder. In other words, the transition function h_a constructs the state space of the E_q TS-builder recursively by releasing the events in τ_q . However, if possible, we need to assume that every released event is a result of an error(-less) action, particularly since there is also the error action of deletion in the system observations. Therefore, we use the set of pairs of events Σ^p to denote the set of transition symbols. Given $\sigma^p \in \Sigma^p, \, \sigma^p_{[1]}$ denotes the releasing event in a specific E_gSIstate while $\sigma_{[0]}^{p}$ denotes the possible event in the sequence of original observations. Consequently, (H1) holds when an event $\sigma^{p}_{[0]}$ is deleted from the original observations. We do not erase any event in τ but use the pair $(\sigma_{[0]}^p, \epsilon)$ as the transition and the only difference lies in the cost component of this specific E_a SI-state.

Similarly, (H2) holds when there exists $\sigma_{[1]}^p$ that satisfies the released condition, i.e., $h(\tau, \sigma_{[1]}^p) = \tau'$ (see Definition 1), but meantime this event can also be the outcome of an error action of replacement ($\sigma_{[0]}^p \neq \epsilon$) or insertion ($\sigma_{[0]}^p = \epsilon$) upon an event $\sigma_{[0]}^p$ such that $\sigma_{[1]}^p \in R(\sigma_{[0]}^p)$. As a result, we release the event $\sigma_{[1]}^p$ in τ and the transition is ($\sigma_{[0]}^p, \sigma_{[1]}^p$). (H2) also holds when $\sigma_{[0]}^p = \sigma_{[1]}^p$ (which implies $R_{\sigma_{[0]}^p,\sigma_{[1]}^p} = 0$), indicating that $\sigma_{[1]}^p$ is the event to be released and the possible event in the GETO-sequences. Note that the cost associated with each E_g SI-state refers to the total cost of error actions upon the path from the initial state to this particular state. Due to error actions of deletion, there may be multiple possible ending states associated with different costs. Based on the definitions of (H1) and (H2), it is easy to verify that for any $t^p \in L_m(\tilde{B}_g)$, $t^p[1] \in \mathcal{TO}(\tau_q)$.

Lemma 3. (Monotonicity property) Let (τ, c) and (τ', c') be two E_gSI-states with costs in an E_gTS-builder. If there exists $\sigma^p \in \Sigma^p$ such that $(\tau', c') = \tilde{h}_q((\tau, c), \sigma^p)$, then it holds

$$(\forall i \in \mathcal{I} : |\tau'^{(i)}| \le |\tau^{(i)}|) \land c' \ge c.$$
(2)

Proof. The proof follows directly from Definition 4.

7

For any synchronization policy, there exists $k_i \in \mathbb{N}$, such that $|\tau^{(i)}| = k_i$, i.e., the memory capacity of each OS is finite. When paired with the cost constraint $c_u \in \mathbb{Z}^+$ and the monotonicity property, it can be inferred from Definition 4 that the state space of an \mathbb{E}_g TS-builder \widetilde{B}_g is finite. Letting $t^p = \sigma_1^p \dots \sigma_n^p \in L(\widetilde{B}_g)$, we use $t^p[0]$ and $t^p[1]$ to denote the sequences formed by the first and second elements of the pairs in t^p , respectively. In this case, we have the following lemma. Lemma 4. Given an \mathbb{E}_g SI-state τ_g w.r.t. an ERM $[R]^{c_u}$, and its corresponding \mathbb{E}_g TS-builder \widetilde{B}_g , it holds:

1) $\forall t^{p} \in L_{m}(\widetilde{B}_{g}) : ((T_{e}, c) = \widetilde{h}_{g}(\widetilde{T}_{g,0}, t^{p}) \Rightarrow (t^{p}[1], c) \in \overline{\mathcal{R}}^{c_{u}}(t^{p}[0]));$ 2) $\mathcal{TO}_{g}^{c_{u}}(\tau_{g}) = \{(t^{p}[0], c) | \exists t^{p} \in L_{m}(\widetilde{B}_{g}) : (T_{e}, c) = \widetilde{h}_{g}(T_{g,0}, t^{p})\}.$

Proof. 1) For any $t^p = \sigma_1^p \dots \sigma_i^p \dots \sigma_n^p \in L_m(\widetilde{B}_g)$, $i \in \{1, \dots, n\}$, if there exists $(T_e, c) \in \widetilde{T}_{g,e}$ such that $\widetilde{h}_g((\tau_g, 0), t^p) = (T_e, c)$, according to the definition of \widetilde{h}_g , for any $\sigma_i^p \in t^p$, $[R]_{\sigma_{i[0]}^p, \sigma_{i[1]}^p} \neq \infty$. Thus, $(t^p[1], c) \in \overline{\mathcal{R}}(t^p[0])$, where $c = 0 + \sum_{i \in \{1, \dots, n\}} [R]_{\sigma_{i[0]}^p, \sigma_{i[1]}^p} \leq c_u$. It leads to $(t^p[1], c) \in \overline{\mathcal{R}}^{c_u}(t^p[0])$.

2) (\subseteq) Given a state τ_g , for any $(\omega, c) \in \mathcal{TO}_g^{c_u}(\tau_g)$, there exist $\omega_r \in \mathcal{TO}(\tau_g)$ and $(\omega_r, c) \in \overline{\mathcal{R}}^{c_u}(\omega)$. Suppose that $\omega = S_1^* \sigma'_1 S_2^* \dots S_i^* \sigma'_i S_{i+1}^* \dots \sigma'_n S_{n+1}^*$ and $\omega_r = \sigma_1 \dots \sigma_i \dots \sigma_n$ where $S_j^* \in \Sigma_T^*$; then, for any $\alpha_j \in S_j^*$, $[R]_{\alpha_j,\epsilon} \neq \infty, j \in \{1, \dots, n+1\}$, and $\sigma'_i \in \Sigma_I \cup \{\epsilon\}$, $\sigma_i \in \Sigma_I, [R]_{\sigma'_i,\sigma_i} \neq \infty, i \in \{1, \dots, n\}$ such that $c = \Sigma_{j \in \{1, \dots, n+1\}} \Sigma_{\alpha_j \in S_j^*} [R]_{\alpha_j,\epsilon} + \Sigma_{i \in \{1, \dots, n\}} [R]_{\sigma'_i,\sigma_i}$. Let $t^p = t_1^p (\sigma'_1, \sigma_1) t_2^p \dots t_i^p (\sigma'_i, \sigma_i) t_{i+1}^p \dots t_n^p (\sigma'_n, \sigma_n) t_{n+1}^p$, where $t_j^p [0] = S_j^*$, and for any $\alpha_j^p \in t_j^p [1], \alpha_j^p [1] = \epsilon, j \in \{1, \dots, n+1\}$. Then, we have $\tilde{h}_g(\tilde{T}_{g,0}, t^p) = (T_e, c)$ and $(t^p [1], c) \in \overline{\mathcal{R}}^{c_u}(t^p [0])$] (based on Condition 1) of this lemma) such that $\omega = t^p [0]$ and $\omega_r = t^p [1]$, which correctly indicates the " \subseteq " relation.

 (\supseteq) This part of the proof follows directly from Condition 1) of this lemma which completes the proof of Condition 2).

Intuitively, an approach to explore the DO- E_gSE is by taking the product of E_gTS -builder w.r.t. a given τ_g and the system observer w.r.t. the set of observable events $\Sigma_{\mathcal{I}}$. Although effective, this approach requires the full state spaces of both constructions. However, it is likely that not all states of these two structures are necessary to perform the task of state estimation. We argue that DO- E_gSE can be carried out concurrently with the construction of E_gTS -builder. This approach is called *estimation-by-release* which is also used in [25]. However, the corresponding procedures become complex due to the errors. The basic concept applied to the error scenario is as follows.

From the initial state $(\tau_g, 0)$, we calculate and assign to each E_gSI -state a set of states, which denotes the possible system states after following the observation sequences from $(\tau_g, 0)$ to this particular E_gSI -state, i.e., $t^p[0]$ for any t^p in the corresponding E_gTS -builder. Each transition $((\tau, c), \sigma^p, (\tau', c')) \in \tilde{h}_g$ signifies the release of $\sigma_{[1]}^p$ at (τ, c) and new state estimates are assigned to (τ', c') by updating the set of states assigned

to (τ, c) through the observation $\sigma_{[0]}^p$ (which implies that $((\tau, c), \sigma^p, (\tau', c'))$ is not feasible if $\sigma_{[0]}^p$ is not defined at any system state in the state estimates assigned to (τ, c)). Since for any E_q SI-state τ with cost c, there may exist multiple transitions originating from different states and ending at (τ, c) , the state estimation of (τ, c) involves different updated state estimates and assignments. Therefore, the state estimation of a specific E_q SI-state is only carried out if there is no other transition ending at it in subsequent release processes. Thus, we conclude the following rules.

Release rule: An E_a SI-state is eligible for the release procedure if and only if it has been assigned a state estimate.

Estimation rule: An E_g SI-state with cost can undergo the state estimation procedure if and only if no further release transitions terminate at it in the subsequent release processes.

Based upon the above rules, Algorithm 1 is proposed to construct the structure called an E_a T-synchronizer, where the main body is the sub-structure of an E_qTS builder, each state of which is assigned a set of system state estimates. The E_g T-synchronizer is denoted by $\widetilde{\mathcal{S}}_g(\tau_g, Q_0) = (\widetilde{T}_g, \Sigma^p, \widetilde{T}_{g,0}, \widetilde{T}_{g,e}, \widetilde{h}_{g,s}, \widetilde{c}_g, \widetilde{C}_g)$, where $(\widetilde{T}_g, \Sigma^p, \widetilde{T}_{g,0}, \widetilde{T}_{g,e}, \widetilde{h}_{g,s})$ is a sub-structure of the E_gTS-builder, $\widetilde{c}_g: \widetilde{T}_g \to 2^Q$ is the state-estimation function, \widetilde{C}_g summarizes this mapping for each state in S_g , and $T_{g,e}$ is the set of ending and marked states.

In order to satisfy the above two rules, we propose a two-level hierarchical release strategy, involving breadth-first search (BFS) over sequence components and depth-first search (DFS) over cost components from the initial state $(\tau_q, 0)$. Hereafter, we use "layer" to refer the depth-level in BFS.

Starting from the initial state $(\tau_q, 0)$, viewed as the root node, the release rule is easily fulfilled by performing the release procedure immediately after the state estimation for a specific E_q SI-state with cost. Due to the monotonicity property, there are two distinct types of release transitions represented by $((\tau, c), \sigma^p, (\tau', c')) \in h_g$. The first type occurs when $\tau = \tau'$ and c' > c, i.e., (H1) holds. This type suggests that event $\sigma^{p}[0]$ is assumed to be deleted in the system observations. In this case, (τ', c') is listed at the same layer as (τ, c) . The second type occurs when there exists $i \in \mathcal{I}, \tau'^{(i)} < \tau^{(i)}$ and $c' \geq c$, i.e., (H2) holds. This type encompasses other situations not covered by the first type. In this case, (τ', c') is listed at the next layer after (τ, c) . By examining these two types of release transitions, the approach guarantees that an E_q SI-state at the current layer cannot release an event that would terminate at a state from a previous layer. Additionally, it ensures that distinct E_q SI-states within the same layer do not involve transitions to each other.

Combining with the aforementioned release procedure rules, the assignment of state estimates is achieved in conjunction with the event release procedure using DFS to explore the specific E_a SI-state with different costs. Within each layer, we prioritize the state of the form (τ, c) , where c is the least cost among all states with the same τ (lines 7–10). By utilizing the DFS starting from the state (τ, c) (lines 17–19), state estimation is performed and assigned to the state (τ, c) (line 13). Following the state estimation, the release process

Algorithm 1 Construction of an E_q T-synchronizer

Require: System G, set of states Q_0 , $\overline{E_qSI}$ -state τ_q , and ERM

 $[R]^{c_u}$. **Ensure:** $\widetilde{\mathcal{S}}_g(\tau_g, Q_0) = (\widetilde{T}_g, \Sigma^p, \widetilde{T}_{g,0}, \widetilde{T}_{g,e}, \widetilde{h}_{g,s}, \widetilde{c}_g, \widetilde{C}_g)$ 1: $\widetilde{T}_{g,0} = (\tau_g, 0), \ \widetilde{T}_g = \{\widetilde{T}_{g,0}\}, \ \widetilde{c}_g(\widetilde{T}_{g,0}) = \mathrm{UR}(Q_0), \ \widetilde{C}_g = \{\widetilde{c}_g(\widetilde{T}_{g,0})\}, \ \widetilde{T}_{g,e} = \emptyset, \ \mathrm{add} \ \mathrm{tag} \ \text{"estimate" to} \ (\tau_g, 0);$ 2: while $T_{g,e} == \emptyset$ do T_{tag} is the set of states with tags "estimate"; 3: *Estimation*(T_{tag}); 4: $\widetilde{T}_{g,e} = \{ (T_e, c) \in \widetilde{T}_g \};$ 5: 6: end while 7: **procedure** *Estimation*(T_1) 8: for $\{(\tau, c) \in \widetilde{T}_1 | \nexists(\tau, c') \in \widetilde{T}_1 : c' < c\}$ do *Esti&DFS*((τ, c)); 9: 10: end for 11: procedure $Esti \& DFS((\tau, c))$ 12: **if** $(\tau, c) \neq (\tau_g, 0)$ **then** $\widetilde{c}_g((\tau,c)) = \bigcup_{((\tau',c'),\sigma^p,(\tau,c))\in \widetilde{h}_{g,s}} \mathrm{UR}(\mathrm{R}_{\sigma^p_{[\Omega]}}(\widetilde{c}_g(\tau',c')));$ 13: $\widetilde{C}_g = \widetilde{C}_g \cup \{\widetilde{c}_g((\tau, c))\};$ 14: 15: end if 16: Remove tag "estimate" of (τ, c) and $Release((\tau, c))$; 17: if $\exists (\tau, c_1) \colon \widetilde{c}_q((\tau, c_1)) = \emptyset$, such that $\nexists(\tau, c_2) \colon c_2 < c_1 \land$ $\widetilde{c}_q((\tau, c_2)) = \emptyset$ then *Esti&DFS*((τ, c_1)); 18: 19: end if 20: procedure $Release((\tau, c))$ 21: for $\sigma^p \in \{\sigma^p | \widetilde{h}_g((\tau, c), \sigma^p)! \land \mathrm{R}_{\sigma^p_{[0]}}(\widetilde{c}_g((\tau, c))) \neq \emptyset\}$ do add $h_g((\tau,c),\sigma^p)$ and $((\tau,c),\sigma,h_g((\tau,c),\sigma^p))$ to T_g 22: and $h_{g,s}$, respectively, and add tag "estimate" to $h_q((\tau, c), \sigma);$

23: end for

is carried out using the Release procedure (lines 20-23). Within this procedure, $h_g((\tau, c), \sigma^p)!$ and $R_{\sigma^p[0]}(\tilde{c}_g(\tau, c)) \neq \emptyset$ indicate that not only is σ^p defined at (τ, c) in the E_qTSbuilder, but also the first component of σ^p , i.e., $\sigma^p[0]$, is defined at (at least) one state in $\tilde{c}_q(\tau, c)$ in the original system. The reason behind employing a depth-first approach is to obtain each E_a SI-state associated with different costs within the same layer. This ensures that the state estimation and release operations are conducted in a comprehensive manner, capturing all possible states at each level of the breadth-first search.

Theorem 2. Given an E_g SI-state τ_g w.r.t. an ERM $[R]^{c_u}$, let $\widetilde{\mathcal{S}}_g(\tau_g, Q_0) = (\widetilde{T}_g, \Sigma^p, \widetilde{T}_{g,0}, \widetilde{T}_{g,e}, \widetilde{h}_{g,s}, \widetilde{c}_g, \widetilde{C}_g)$ be the corresponding \mathbf{E}_g T-synchronizer. It holds $\mathcal{E}_g^{c_u}(\tau_g, Q_0) =$ $\{(q,c)|\exists (T_e,c)\in T_{g,e}:q\in \widetilde{c}_g((T_e,c))\}.$

Proof. First, we need to prove that for any $(\tau, c) \in T_g$, we have

$$\widetilde{c}_g((\tau,c)) = \{q | \exists t^p \in L(\widetilde{\mathcal{S}}_g, \widetilde{T}_{g,0}) : (\tau,c) = \widetilde{h}_{g,s}(\widetilde{T}_{g,0}, t^p) \land \\ (\exists q_0 \in Q_0, \exists u \in L(G, q_0) : t^p[0] = P_{\mathcal{I}}(u) \land q \in \delta(q_0, u)) \}.$$

The distinction between S_g and S_g is manifested in the incorporation of an additional DFS procedure within each

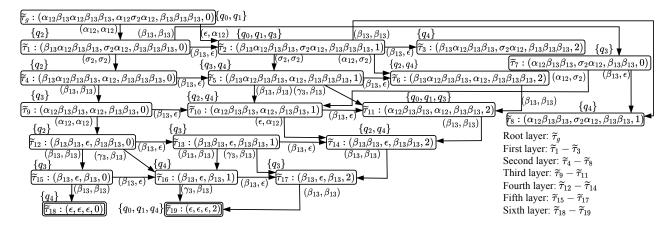


Fig. 3. The E_gT-synchronizer of the system G w.r.t. the given τ_g and Q_0 . The state estimate is displayed next to each state, where $\tilde{T}_{g,0} = \tilde{\tau}_g$ is the initial state with $\tilde{c}_g(\tilde{\tau}_g) = \text{UR}(Q_0) = \{q_0, q_1\}$ and $\tilde{T}_{g,e} = \{\tilde{\tau}_{18}, \tilde{\tau}_{19}\}$ is the set of marked and ending states. The states in each layer are listed to the side.

layer of S_g . Specifically, within each layer, we prioritize the E_g SI-state with the least cost for estimating the system states, thereby ensuring that both the release and the estimate rules are satisfied. Consequently, this proof follows from Theorem 1.

According to Lemma 2 and Condition 2) of Lemma 4, we have $\mathcal{E}_{g}^{c_u}(\tau_g, Q_0) = \{(q, c) | \exists t^p \in L_m(\widetilde{S}_g) : (T_e, c) = \widetilde{h}_{g,s}(\widetilde{T}_{g,0}, t^p) \land (\exists q_0 \in Q_0, \exists u \in L(G, q_0) : t^p[0] = P_{\mathcal{I}}(u) \land q \in \delta(q_0, u))\}$. Based on the aforementioned conclusion regarding $\widetilde{c}_g((\tau, c))$, we know that $\widetilde{c}_g((T_e, c)) = \{q | \exists t^p \in L_m(\widetilde{S}_g) : (T_e, c) = \widetilde{h}_{g,s}(\widetilde{T}_{g,0}, t^p) \land (\exists q_0 \in Q_0, \exists u \in L(G, q_0) : t^p[0] = P_{\mathcal{I}}(u) \land q \in \delta(q_0, u))\}$. Combining these two equations, we conclude that $\mathcal{E}_{g}^{c_u}(\tau_g, Q_0) = \{(q, c) | \exists (T_e, c) \in \widetilde{T}_{g,e} : q \in \widetilde{c}_g((T_e, c))\}$.

Example 3. Let us still consider system G, string t, and E_q SIstate τ_q shown in Example 2. Algorithm 1 is used to construct the corresponding E_q T-synchronizer $S_q(\tau_q, \{q_0\})$, as shown in Fig. 3. For the initial state $\tilde{\tau}_g$, the transitions (ϵ, α_{12}) and $(\alpha_{12}, \alpha_{12})$ are admissible, where α_{12} could be the original observation or the inserted events, since $R_{\epsilon}(\{q_0, q_1\}) \neq \emptyset$ and $R_{\alpha_{12}}(\{q_0, q_1\}) \neq \emptyset$. However, transition (β_{13}, ϵ) , an error action of deletion, is not possible here even though $h_g(\widetilde{\tau}_g,(\beta_{13},\epsilon))!$ due to $R_{\beta_{13}}(\{q_0,q_1\}) = \emptyset$. In this case, $\widetilde{ au}_g$ is the only state in this layer. In the next layer, we start procedure *Esti&DFS* for $\tilde{\tau}_1$ which has the least cost of E_g SI-state ($\alpha_{12}\beta_{13}\alpha_{12}\beta_{13}\beta_{13}, \sigma_2\alpha_{12}, \beta_{13}\beta_{13}\beta_{13}$). After the execution of line 13, the state estimates of $\tilde{\tau}_1$ are computed as $\widetilde{c}_q(\widetilde{\tau}_1) = \operatorname{UR}(\operatorname{R}_{\alpha_{12}}(\widetilde{c}_q(\widetilde{\tau}_q))) = \operatorname{UR}(\operatorname{R}_{\alpha_{12}}(\{q_0, q_1\})) =$ $\{q_2\}$. After state estimation, we immediately start procedure *Release* from $\tilde{\tau}_1$, where the transitions (σ_2, σ_2) , (β_{13}, β_{13}) , and (β_{13}, ϵ) end at $\tilde{\tau}_4, \tilde{\tau}_2$, and $\tilde{\tau}_7$, respectively. Then, procedure *Esti&DFS* is again executed upon $\tilde{\tau}_2$ which has the least cost among the states sharing the same E_aSI -state that have not yet been assigned state estimates. In this case, $\widetilde{c}_q(\widetilde{\tau}_2) = \mathrm{UR}(\mathrm{R}_{\beta_{13}}(\widetilde{c}_q(\widetilde{\tau}_1))) \cup \mathrm{UR}(\mathrm{R}_\epsilon(\widetilde{c}_g(\widetilde{\tau}_g))) = \{q_0, q_1, q_3\}.$ The procedures Release and Esti&DFS are subsequently executed upon $\tilde{\tau}_2$ and $\tilde{\tau}_3$, respectively. We then have state $\widetilde{\tau}_3$ and its assigned state estimates {4}. After these steps, this layer contains three states, i.e., $\tilde{\tau}_1$, $\tilde{\tau}_2$, and $\tilde{\tau}_3$. The remainder of this EgT-synchronizer can be constructed in a similar way. Note that $\widetilde{T}_{g,e} = \{\widetilde{\tau}_{18}, \widetilde{\tau}_{19}\}$ is the set of ending states and $\mathcal{E}_{g^u}^{c_u}(\tau_g, Q_0) = \{(q_4, 0)\} \cup (\{q_0, q_1, q_4\} \times \{2\}) = \{(q_0, 2), (q_1, 2), (q_4, 0), (q_4, 2)\}$. These estimates are the same as those computed in Example 2.

V. STATE ESTIMATION UNDER LOCAL ERRORS

A local error is a commonly occurring phenomenon in systems and can be considered as a more general scenario compared with a global error. A local error differs in the sense that a single error action has an impact on the information reported by one of the OSs. Consequently, the sequences of events received at the coordinator may be subject to diverse error actions.

We assume the existence of an error relation R_i for each of the OSs, denoted by $\{R_i\}_{i \in \mathcal{I}}$, where \mathcal{I} is the index set. The definition of each of $\{R_i\}_{i \in \mathcal{I}}$ is similar to the one presented in Section III. For any $i \in \mathcal{I}$, R_i is defined on Σ_i , so as the ERM $[R_i]$ and the corresponding error function with cost is of the form $\mathcal{R}_i : \Sigma_i^* \to 2^{(\Sigma_i \times \mathbb{Z}_{\geq 0})^*}$. We also assume there is an upper bound cost c_u that represents the cumulative cost of erroneous sequences reported by all OSs during a synchronization step. Hereafter, $\{[R_i]\}_{i \in \mathcal{I}}^{c_u}$ is referred to as the set of local ERMs and the superscript c_u is the corresponding total cost constraint.

Given $\{[R_i]\}_{i\in\mathcal{I}}^{c_u}$, suppose that a sequence of events t is executed by the system. The erroneous SI-state under local error (\mathbb{E}_l SI-state), received at the coordinator, is $\tau_l =$ $(\tau_l^{(1)}, \ldots, \tau_l^{(m)})$, where $(\tau_l^{(i)}, c_i) \in \overline{\mathcal{R}}_i(P_i(t))$ and $\sum_{i=1}^m c_i \leq$ c_u . Here, the notation $(\tau_l^{(i)}, c_i) \in \overline{\mathcal{R}}_i(P_i(t))$ indicates that the sequence recorded by each OS is tampered separately and $\sum_{i=1}^m c_i \leq c_u$ indicates that the sum of costs over all POsequences is below c_u . With this definition, the local errortolerant state estimation problem under consideration in this section is formulated as follows.

Problem 2. (DO-based state estimation under bounded local error (DO-E_lSE)) Given system $G = (Q, \Sigma, \delta, Q_0)$, bounded local errors may happen w.r.t. $\{[R_i]\}_{i\in\mathcal{I}}^{c_u}$ during one synchronization. Following a string $t \in \Sigma^*$, which occurs in the system and results in a synchronization, the E_l SI-state received at the coordinator is $\tau_l = (\tau_l^{(1)}, \ldots, \tau_l^{(m)})$, where

 $(\tau_l^{(i)}, c_i) \in \overline{\mathcal{R}}_i(P_i(t))$ and $\sum_{i=1}^m c_i \leq c_u$. The coordinator needs to compute the set of error-tolerant state estimates

$$\mathcal{E}_{l}^{c_{u}}(\tau_{l}, Q_{0}) = \{(q, c) \in Q \times \mathbf{C}_{\mathbf{u}} | \exists q_{0} \in Q_{0}, \exists u \in L(G, q_{0}) \\ q \in \delta(q_{0}, u) \land (\forall i \in \mathcal{I}, \exists c_{i} \in \mathbf{C}_{\mathbf{u}} : (\tau_{l}^{(i)}, c_{i}) \in \overline{\mathcal{R}}_{i}(P_{i}(u)) \land \\ c = \sum_{i=1}^{m} c_{i} \leq c_{u}) \}.$$

A. $DO-E_1SE$ from the Perspective of System Modification

Each time an event occurs in the system, at most m OSs could observe and record this observation. The original system model does not incorporate this information, but this can be easily accomplished by extending the events of transitions into *m*-tuples. Given an NFA $G = (Q, \Sigma, \delta, Q_0)$, we can incorporate the observation information by introducing an observation automaton $G_o = (Q, \Sigma^m, \delta_o, Q_0)$ for the DObased protocol, where Q is the set of system states, Q_0 is the set of initial states, $\Sigma^m = \{\sigma^m = (\sigma^{(1)}, \dots, \sigma^{(m)}) | \sigma \in$ $\Sigma, \forall i \in \mathcal{I} : \sigma^{(i)} = P_i(\sigma)$ is the set of *m*-tuple events, and $\delta_o: Q \times \Sigma^m \to 2^Q$ is the transition function, where for all $q, q' \in Q$, $(\exists \sigma \in \Sigma : (q, \sigma, q') \in \delta) \Leftrightarrow (\exists \sigma^m \in$ Σ^m : $(q, \sigma^m, q') \in \delta_o$). Obviously, for all $\sigma \in \Sigma \setminus \Sigma_{\mathcal{I}}$, $\sigma^m = (\epsilon, \dots, \epsilon) \in \Sigma^m.$

The only distinction between G and G_o lies in the expansion of transitions of G into m-tuples in G_o . The m components of transitions in G_{ρ} can be viewed as the information transmitted by different communication channels between sensors and OSs. This allows for a more specific description of how the occurrences of events in a system affect the recorded sequence of each OS. To improve the performance of G_o so that it can capture the influence of local errors, we incorporate the ERMs into the transition relations of G_o . The procedure is introduced as follows.

Given an observation automaton $G_o = (Q, \Sigma^m, \delta_o, Q_0)$, the cost-constrained locally modified system w.r.t. $\{[R_i]\}_{i\in\mathcal{I}}^{c_u}$, is a four-tuple NFA, denoted by $G_l = (Q_{c_u}^l, \Sigma_l^m, \delta_l, Q_{0,c_u}^l)$, where

•
$$Q_{c_u}^l \subseteq Q \times \mathbf{C}_{\mathbf{u}}$$
 is the set of states;

- $\Sigma_l^m = \Sigma^m \cup \Sigma_{l_{d,r}}^m \cup \Sigma_{l_{m}}^m \subseteq (\Sigma_1 \cup \{\epsilon\}) \times \cdots \times (\Sigma_m \cup \{\epsilon\})$ is the set of m-tuple events with:
 - $\begin{array}{rcl} & \Sigma^m_{l_{d,r}} &= \ \{(e^{(1)}, \dots, e^{(m)}) | \exists \sigma^m \in \Sigma^m, \forall i \in \mathcal{I} : \\ & (\sigma^{(i)}) &= \ \epsilon \Rightarrow e^{(i)} &= \ \epsilon) \land \ (\sigma^{(i)} \neq \ \epsilon \Rightarrow e^{(i)} \in \end{array}$ $- \sum_{l_{in}}^{m} = \{(e^{(1)}, \dots, e^{(m)}) | \exists i \in \mathcal{I} : e^{(i)} \in R_i(\epsilon) \setminus \{\epsilon\} \land (\forall j \in \mathcal{I} \setminus \{i\} : e^{(j)} = \epsilon)\}.$
- $Q_{0,c_u}^l = Q \times \{0\} \subseteq Q_{c_u}^l$ is the set of initial states;
- $\delta_l: Q_{c_u}^l \times \Sigma_l^m \to 2^{Q_{c_u}^l}$ is the transition function, defined for any $(q,c) \in Q_{c_u}^l$, $i \in \mathcal{I}$, $e^m = (e^{(1)}, \dots, e^{(m)}) \in \Sigma_l^m$ as $\delta_l((q,c), e^m) = \Delta_{l_1} \cup \Delta_{l_2} \cup \Delta_{l_3}$ where

$$\begin{split} \Delta_{l_1} &= \begin{cases} \delta_o(q, e^m) \times \{c\}, & \text{if } \mathcal{CD}1, \\ \emptyset, & \text{otherwise}, \end{cases} \\ \Delta_{l_2} &= \begin{cases} \delta_o(q, \sigma^m) \times \\ \{c + \sum_{i \in \mathcal{I} \land \sigma^{(i)} \neq \epsilon} [R_i]_{\sigma^{(i)}, e^{(i)}} \}, & \text{if } \mathcal{CD}2, \\ \emptyset, & \text{otherwise} \end{cases} \\ \Delta_{l_3} &= \begin{cases} \{(q, c + [R_i]_{\epsilon, e^{(i)}})\}, & \text{if } \mathcal{CD}3, \\ \emptyset, & \text{otherwise}, \end{cases} \end{split}$$

with CD1, CD2, and CD3 defined by:

- $\mathcal{CD}1: e^m \in \Sigma^m \wedge \delta_o(q, e^m)!;$ - $\mathcal{CD}2: e^m \in \Sigma^m_{l_{d,r}} \land (\exists \sigma^m \in \Sigma^m : \sigma^{(i)} = \epsilon \Rightarrow e^{(i)} =$ $\epsilon) \wedge (c + \sum_{i \in \mathcal{I}, \wedge} (i) \neq \epsilon} [R_i]_{\sigma^{(i)}, e^{(i)}} \leq c_u) \wedge \delta_o(q, \sigma^m)!];$ - $\mathcal{CD3}: e^m \in \sum_{l_{in}}^m \wedge (\exists i \in \mathcal{I}, \exists e^{(i)} \neq \epsilon: c + [R]_{\epsilon, e^{(i)}} \leq c_u.$
- In the process of constructing G_l , we use $e^m \in \Sigma_l^m$

to represent the possibly tampered information that could be recorded by the OSs for each $\sigma^m \in \Sigma^m$ (note that $\Sigma^m \subseteq \Sigma^m_l$). The set Σ^m_{lin} consists of *m*-tuple transitions that are considered to be erroneously inserted in the PO-sequences. For any $e^m \in \Sigma^m_{l_{in}}$, only one component in e^m is not ϵ (we explain this in the next remark). The set $\sum_{l_d}^m$ consists of mtuple transitions whose components represent the outcomes of erroneous replacements and/or deletions in the PO-sequences. The transition function δ_l describes the possible state evolution based on the transitions in Σ_l^m . Δ_{l_1} is the set of next states if the transition e^m is assumed to be error-free, Δ_{l_2} represents the set of next states if there exists a transition $\sigma^m \in \Sigma^m$ where the non- ϵ components (i.e., the components that are not ϵ) can be replaced or deleted to obtain the transition e^m , and Δ_{l_3} is the set of next states after the error actions of insertions have occurred. Thus, in any state of Δ_{l_3} , only the cost component is changed.

Remark 2. The function δ_l in a system simulates various scenarios when error(-less) actions in $\{[R_i]\}_{i \in \mathcal{T}}^{c_u}$ occur in specific *m*-tuple transitions. It is natural to question why there is only one non- ϵ component in $e^m \in \Sigma_{l_{in}}^m$, indicating that only one error action of insertion is considered at a time. Similarly, one may wonder why there are no error actions of insertions in $e^m\in \Sigma^m_{l_{d,r}}.$ These design choices are made to avoid redundancy and simplify the analysis. For states $(q,c), (q,c'') \in Q_{c_u}^l$, if there exists an event $e^m =$ $(\epsilon, \ldots, \epsilon, \sigma^{(i)}, \epsilon, \ldots, \sigma^{(j)}, \epsilon, \ldots, \epsilon)$ indicating that symbols $\sigma^{(i)}$ and $\sigma^{(j)}$ are inserted in the recorded PO-sequences of O_i and O_j , respectively, such that $((q,c), e^m, (q,c'')) \in \delta_l$ with c'' = $c + [R_i]_{\epsilon,\sigma^{(i)}} + [R_j]_{\epsilon,\sigma^{(j)}}$, then, we can simplify this procedure by using two separate transitions: $e_1^m = (\epsilon, \dots, \sigma^{(i)}, \dots \epsilon)$ and $e_2^m = (\epsilon, \ldots, \sigma^{(j)}, \ldots \epsilon)$. This approach allows us to simulate the situation in two steps: $((q,c), e_1^m, (q,c')) \in \delta_l$ with $c' = c + [R_i]_{\epsilon,\sigma^{(i)}}$ and $((q,c'), e_2^m, (q,c'')) \in \delta_l$ with $c'' = c' + [R_j]_{\epsilon,\sigma^{(j)}}$. This eliminates the need for the existence of e^m , as we can always find e_1^m and e_2^m that serve the same purpose. Importantly, there is no specific ordering requirement between e_1^m and e_2^m . The same reasoning can be applied in the absence of error actions of insertions in $\sum_{l,l=1}^{m}$.

Example 4. Consider again the system in Fig. 1(a). Its corresponding observation automaton G_o is shown in Fig. 4(a). Consider the following ERMs $\{[R_i]\}_{i \in \{1,2,3\}}^2$: $[R_{\star}]$

$$\begin{bmatrix} \mathbf{R}_1 \end{bmatrix} \qquad \begin{bmatrix} \mathbf{R}_2 \end{bmatrix} \qquad \begin{bmatrix} \mathbf{R}_3 \end{bmatrix}$$

$$\stackrel{\epsilon}{\leftarrow} \alpha_{12} \quad \beta_{13} \qquad \epsilon \quad \alpha_{12} \quad \sigma_2 \qquad 0 \quad \beta_{13} \quad \gamma_3$$

$$\stackrel{\epsilon}{\leftarrow} \alpha_{12} \quad \begin{pmatrix} 0 \quad 1 \quad \infty \\ \infty \quad 0 \quad \infty \\ 1 \quad \infty \quad 0 \end{pmatrix} \quad \stackrel{\epsilon}{\to} \begin{pmatrix} 0 \quad 1 \quad \infty \\ \infty \quad 0 \quad 1 \\ 1 \quad \infty \quad 0 \end{pmatrix} \quad \stackrel{\epsilon}{\to} \begin{pmatrix} 0 \quad \infty \quad \infty \\ \alpha_{12} \\ 1 \quad \infty \quad 0 \end{pmatrix} \quad \stackrel{\epsilon}{\to} \begin{pmatrix} 0 \quad \infty \quad \infty \\ \alpha_{13} \\ \alpha_{14} \\ \alpha_{15} \\ \alpha_{15$$

where $[R_1]$, $[R_2]$, and $[R_3]$ represent the ERMs for three OSs, respectively, with an upper bound cost of two in a single synchronization step. The corresponding modified system is depicted in Fig. 4(b). In state $(q_0, 0)$, the error-free transitions

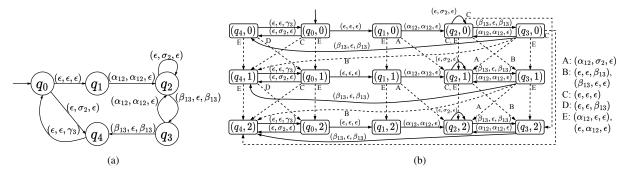


Fig. 4. (a) The observation automaton G_o of G in Figs. 1(a) and (b) the modified system G_l w.r.t. the ERM $\{[R_i]\}_{i \in \{1,2,3\}}^2$ in Example 4 (dotted lines are used to indicate that these transitions are the result of error actions; to keep the diagram concise, the transitions in the modified system are represented by labels A-E, shown on the right).

are $(\epsilon, \epsilon, \epsilon)$ and $(\epsilon, \sigma_2, \epsilon)$. Since α_{12} is present in both $R_1(\epsilon)$ and $R_2(\epsilon)$, and the costs $0 + [R_1]_{\epsilon,\alpha_{12}}$ and $0 + [R_2]_{\epsilon,\alpha_{12}}$ are both smaller than two, the transitions $(\alpha_{12}, \epsilon, \epsilon)$ and $(\epsilon, \alpha_{12}, \epsilon)$ are also defined at this state. Additionally, by $\epsilon \in R_2(\sigma_2)$ and $0 + [R_2]_{\sigma_2,\epsilon} = 1 \le 2$, we have that $((q_0, 0), (\epsilon, \epsilon, \epsilon), (q_4, 1)) \in$ δ_l . At state $(q_2, 0)$, since ϵ is present in both $R_1(\beta_{13})$ and $R_3(\beta_{13})$, we have $((q_2, 0), (\epsilon, \epsilon, \epsilon), (q_3, 2)) \in \delta_l$ due to $((q_2, (\beta_{13}, \epsilon, \beta_{13}), q_3) \in \delta_o$ and $0 + [R_1]_{\beta_{13},\epsilon} + [R_3]_{\beta_{13},\epsilon} = 2 \le 2$.

Let $t = \sigma_1 \ldots \sigma_n \in L(G, q)$ with $q \in Q$. The corresponding string in G_o is $t^m = (P_1(\sigma_1), \ldots, P_m(\sigma_1)) \ldots (P_1(\sigma_n), \ldots, P_m(\sigma_n))$. We define $l_i(t^m)$, $i \in \mathcal{I}$, to be the restriction of t^m to each of its components, i.e., $l_i(t^m) = P_i(\sigma_1) \ldots P_i(\sigma_n) = \sigma_1^{(i)} \ldots \sigma_n^{(i)}$. Given a modified system G_l which is known to be in the set of states $Q_0 \times \{0\}$, the state estimation of G_l after the coordinator receives τ_l is defined as $\mathcal{E}_{G_l}(\tau_l, Q_0 \times \{0\}) = \{(q, c) | \exists (q_0, 0) \in Q_{0, c_u}^l, \exists s^m \in L(G_l, (q_0, 0)), \forall i \in \mathcal{I} : l_i(s^m) = \tau_l^{(i)} \land (q, c) \in \delta_l((q_0, 0), s^m)\}$. Then, we have the following result.

Lemma 5. Given an E_l SI-state $\tau_l = (\tau_l^{(1)}, \ldots, \tau_l^{(m)})$, it holds

$$\mathcal{E}_l^{c_u}(\tau_l, Q_0) = \mathcal{E}_{G_l}(\tau_l, Q_0 \times \{0\})$$

and $(q, c) \in \delta_l((q_0, 0), s^m)$, which correctly indicates the " \subseteq " relation.

The reserve (\supseteq) can be proved similarly, which completes the proof of the theorem.

Definition 5. (Multi-S-builder (MS-builder)) Given an E_l SIstate τ_l w.r.t. $\{[R_i]\}_{i \in \mathcal{I}}^{c_u}$, an MS-builder is a five-tuple transition system $B^m = (T, \Sigma_s^m, T_0, T_e, h^m)$, where

- $T \subseteq \Sigma_1^* \times \cdots \times \Sigma_m^*$ is the set of E_l SI-states;
- $\Sigma^m_s = \Sigma^m_l \setminus \{(\epsilon, \dots, \epsilon)\}$ is the set of *m*-tuple events;
- $T_0 \in T$ is the initial state with $T_0 = \tau_l$;
- $T_e \in T$ is the marked ending state;
- h^m: T×Σ^m_s → T is the event release transition function, which is defined as follows: for any τ, τ' ∈ T, τ ≠ τ', and e^m = (e⁽¹⁾,...,e^(m)) ∈ Σ^m_s, it holds

$$h^m(\tau, e^m) = \tau' \Rightarrow \forall i \in \mathcal{I} : \tau'^{(i)} = \tau^{(i)} / e^{(i)}.$$

The marked language of the MS-builder captures all possible strings that can occur at some states of the G_l , where the corresponding E_l SI-state is τ_l . Next, we show how to apply the *estimation-by-release* approach described in Section IV.B to the state estimation problem here. Only the BFS strategy is employed here since there is no cost component in an MS-builder state.

The monotonicity property in an MS-builder is as follows: for any release transition $(\tau, e^m, \tau') \in h^m$, for all $i \in \mathcal{I}$, $|\tau'^{(i)}| < |\tau^{(i)}|$. We aim to construct the corresponding E_lsynchronizer S_l w.r.t. the specific τ_l and set of system states. There is one notable difference between h^m and h_s of the E_q -synchronizer S_q : In an S_q , different E_q SI-states within the same layer, determined through the BFS, will have release transitions that terminate at E_{q} SI-states in the same subsequent layer. In contrast, release transitions from one E_l SI-state may terminate at E_l SI-states in different subsequent layers. This difference arises due to the nature of the function h^m . In order to satisfy the estimation rule, we define the counting function $N : T \to \mathbb{Z}_{\geq 0}$, where for all $\tau \in T$, $N(\tau) =$ $\sum_{i=1}^{m} |\tau^{(i)}|$. This function is used to label the order of the estimation procedure for different τ based on its total number of events. According to the monotonicity property of the states in an MS-builder, the E_l SI-states with largest number of events and without assigning the system states satisfy the estimation rule. Therefore, in Algorithm 2, the E_l-synchronizer $S_l(\tau_l, Q_0 \times \{0\}) = (T, \Sigma_l^m, T_0, T_e, h_s^m, c_l, C_l)$ is constructed using the *estimation-by-release* approach, taking into account this difference, where $c_l : T \to 2^{Q_{c_u}^l}$ is the state estimation function and $c_l(T_0) = \text{UR}(Q_0 \times \{0\})$.

Algorithm 2 Construction of an E_l-synchronizer

Require: Modified system G_l , set of states $Q_0 \times \{0\}$, and E_l SI-state τ_l .

Ensure: $S_l(\tau_l, Q_0 \times \{0\}) = (T, \Sigma_l^m, T_0, T_e, h_s^m, c_l, C_l)$ 1: $T_0 = \tau_l, T = \{T_0\}, c_l(T_0) = \text{UR}(Q_0 \times \{0\}), C_l =$ $\{c_l(T_0)\}$, Release Level $RL = \emptyset$; 2: Release(τ_l); 3: while $RL \neq \emptyset$ do *Estimation*({ $\tau | N(\tau) = \max(RL)$ }); 4: $RL = RL \setminus \{\max(RL)\};$ 5: 6: end while 7: **procedure** *Estimation*(T_1) 8: for $\tau \in T_1$ do
$$\begin{split} c_l(\tau) &= \bigcup_{(\tau', e^m, \tau) \in h_s^m} \mathrm{UR}(\mathrm{R}_{e^m}(c_l(\tau')));\\ C_l &= C_l \cup \{c_l(\tau)\}; \end{split}$$
9: 10: 11: Release(τ); 12: end for 13: procedure $Release(\tau)$ 14: for $e^m \in \Sigma_l^m$ s.t. $h^m(\tau, e^m)! \wedge \mathcal{R}_{e^m}(c_l(\tau)) \neq \emptyset$ do add $h^m(\tau, e^m)$ and $(\tau, e^m, h^m(\tau, e^m))$ to T and h_s^m , 15: respectively, $RL = RL \cup \{N(h^m(\tau, e^m))\};$ 16: end for

Remark 3. The DO- E_l SE problem differs from its counterpart in the case of global error, where the relevant TO-sequences are inferred. In particular, the first events of all given msequences are processed at the same time as long as these m events collectively form an m-tuple event, as defined in the relevant states of the modified system. Given that there exists an ERM for each channel from the system to a specific OS, an event that is simultaneously observable by two OSs can now potentially be recorded as two distinct events. For instance, in Example 4, the occurrence of event α_{12} might go unnoticed by O_1 , yet be observed by O_2 . Therefore, in this subsection, we incorporate these various possibilities into the modified system, wherein the MS-builder functions solely as a systematic model designed to address the sequence.

Theorem 3. Given an E_l SI-state τ_l w.r.t. $\{[R_i]\}_{i\in\mathcal{I}}^{c_u}$, let $S_l(\tau_l, Q_0 \times \{0\}) = (T, \Sigma_l^m, T_0, T_e, h_s^m, c_l, C_l)$ be the corresponding E_l -synchronizer of the modified system G_l . It holds $\mathcal{E}_l^{c_u}(\tau_l, Q_0) = c_l(T_e)$.

Proof. The proof follows from Lemma 5 and Theorem 1. \Box

Example 5. We continue with Example 4. Suppose that the coordinator receives $\tau_l = (\alpha_{12}, \sigma_2\alpha_{12}\sigma_2, \gamma_3)$. First, we obtain the unobservable reach of the set $Q_0 \times \{0\}$ and assign it as the set of state estimates to τ_l , i.e., $\text{UR}(Q_0 \times \{0\}) = \{(q_0, 0), (q_1, 0), (q_4, 1)\}$. The corresponding E_l -synchronizer is portrayed in Fig. 5. For the sake of brevity, we write transition (x_1, x_2, x_3) in the form $x_1 x_2 x_3$. Using the counting function N, we could fulfill the *estimation rule* when constructing the synchronizer. For example, despite the direct connection

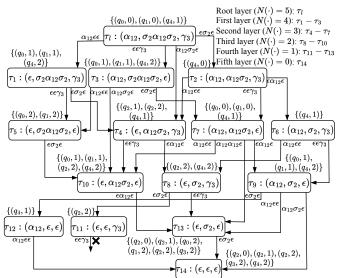


Fig. 5. The E_l -synchronizer of the modified system G_l w.r.t. the given τ_l and $UR(Q_0 \times \{0\}) = \{(q_0, 0), (q_1, 0), (q_4, 1)\}$. The corresponding set of state estimates is displayed next to each E_l SI-state. The states in each layer are listed to the side.

between τ_l and τ_4 through $\alpha_{12}\sigma_2\epsilon$, the estimation procedure works on the set of states $\{\tau_1, \tau_2, \tau_3\}$ in the first layer after the implementation of *Release* procedure at state τ_l , since there may exist other transitions that have not been released ending at τ_4 . Based on the discussion in Remark 2, let us assume the existence of a transition relation $((q_4, 1), \alpha_{12}\epsilon\gamma_3, (q_0, 2)) \in \delta_l$, where α_{12} is inserted in the original transition $\epsilon\epsilon\gamma_3$ defined at state $(q_4, 1)$. In the E_l -synchronizer shown in Fig. 5, this transition that can be represented as $(\tau_l, \alpha_{12}\epsilon\gamma_3, \tau_5) \in h_s^m$ has the same effect in the estimation process as transitions $(\tau_l, \alpha_{12}\epsilon\epsilon, \tau_1) \in h_s^m$ and $(\tau_1, \epsilon\epsilon\gamma_3, \tau_5) \in h_s^m$.

B. DO- E_lSE from the Perspective of S-builder Modification

In this subsection, we alternatively explore the possible TOsequences of the system without requiring any modifications, which leads to the following definition.

Definition 6. (Local-error-tolerant TO-sequences (LETOsequences)) Suppose that a sequence of events t occurs in G, such that the E_l SI-state is $\tau_l = (\tau_l^{(1)}, \ldots, \tau_l^{(m)})$ w.r.t. $\{[R_i]\}_{i \in \mathcal{I}}^{c_u}$. The set of LETO-sequences upon τ_l , denoted by $\mathcal{TO}_l^{c_u}(\tau_l)$, is defined as a subset of sequences of events in $\Sigma_{\mathcal{I}}^*$ with associated costs, i.e.,

$$\mathcal{TO}_{l}^{c_{u}}(\tau_{l}) = \{(\omega, c) \in \Sigma_{\mathcal{I}}^{*} \times \mathbf{C}_{\mathbf{u}} | \exists \omega \in \Sigma_{\mathcal{I}}^{*}, \forall i \in \mathcal{I}, \\ \exists c_{i} \in \mathbf{C}_{\mathbf{u}} : (\tau_{l}^{(i)}, c_{i}) \in \overline{\mathcal{R}}_{i}(P_{i}(\omega)) \land c = \Sigma_{i=1}^{m} c_{i} \leq c_{u} \}.$$

Lemma 6. Consider a sequence of events t occurring in system G such that the E_l SI-state is τ_l w.r.t. $\{[R_i]\}_{i \in \mathcal{I}}^{c_u}$. The DO- E_l SE after the coordinator receives τ_l is

$$\mathcal{E}_l^{c_u}(\tau_l, Q_0) = \{ (q, c) | \exists q_0 \in Q_0, \exists u \in L(G, q_0) : (P_\mathcal{I}(u), c) \in \mathcal{TO}_l^{c_u}(\tau_l) \land q \in \delta(q_0, u) \}.$$

Proof. This equation directly follows from the definitions of $\mathcal{E}_{l}^{c_{u}}(\tau_{l}, Q_{0})$ and $\mathcal{TO}_{l}^{c_{u}}(\tau_{g})$.

Unlike the standard S-builder and E_aTS-builder, the situation encountered here is more complex due to the possibility of different error actions upon different PO-sequences. To address this issue, we introduce the notion of release list, which is defined upon PO-sequences provided by each OS. For any $i \in \mathcal{I}$, given $\alpha \omega \in \Sigma_i^*$, we denote by $\Phi_i(\alpha\omega) = E_{i,D}(\alpha\omega) \dot{\cup} E_{i,R}(\alpha\omega) \dot{\cup} E_{i,I}(\alpha\omega) \dot{\cup} \{(\alpha,\alpha)\}$ the *re*lease list of pairs of releasing and received events upon the string $\alpha \omega$, where $E_{i,D}(\alpha \omega) = \{(\sigma, \epsilon) | \sigma \neq \epsilon, \epsilon \in R_i(\sigma)\}^3$, $E_{i,R}(\alpha\omega) = \{(\sigma,\alpha) | \sigma \neq \epsilon, \alpha \neq \epsilon, \sigma \neq \alpha, \alpha \in R_i(\sigma)\}, \text{ and }$ $E_{i,I}(\alpha\omega) = \{(\epsilon, \alpha) | \alpha \neq \epsilon, \alpha \in R_i(\epsilon)\}$ (i.e., the release list is defined upon the first event of $\alpha\omega$ with the convention that the first event appears on the left). The first component of each pair in $E_{i,D}(\cdot)$ ($E_{i,R}(\cdot)$ or $E_{i,I}(\cdot)$, respectively) indicates the possible original event (in the case of insertion, the original event can be considered as ϵ), which may be deleted (replaced or inserted, respectively). The second component indicates the reported event at this specific position. With these definitions in place, we can now introduce the notion of a corresponding S-builder to infer the LETO-sequences.

Definition 7. (Local-error-tolerant-sequence-builder (E_l TSbuilder)) Given an E_l SI-state τ_l w.r.t. $\{[R_i]\}_{i \in \mathcal{I}}^{c_u}$, an E_l TS-builder is a five-tuple transition system $\widetilde{B}_l = (\widetilde{T}_l, \Sigma^{pm}, \widetilde{T}_{l,0}, \widetilde{T}_{l,e}, \widetilde{h}_l)$, where

- *T̃_l* ⊆ *T* × C_u is the set of E_lSI-states associated with costs;
- $\Sigma^{pm} = ((\Sigma_{\mathcal{I}} \cup \{\epsilon\}) \times (\Sigma_1 \cup \{\epsilon\}) \times \cdots \times (\Sigma_m \cup \{\epsilon\})) \setminus \{(\epsilon, \dots, \epsilon)\}$ is the set of (m + 1)-tuple events and $\sigma_{[i]}^{pm}$, $i \in \{0, 1, \dots, m\}$, denotes the (i + 1)-st component of an event $\sigma^{pm} \in \Sigma^{pm}$;
- $T_{l,0} = (\tau_l, 0) \in T_l$ is the initial state with zero cost;
- T_{l,e} ⊆ {T_e} × C_u is the set of marked and ending states associated with possible different costs;
- \widetilde{h}_l : $\widetilde{T}_l \times \Sigma^{pm} \to \widetilde{T}_l$ is the deterministic event release transition function, which is defined as follows: for any $(\tau, c) = (\tau^{(1)}, \dots, \tau^{(m)}, c), (\tau', c') =$ $(\tau'^{(1)}, \dots, \tau'^{(m)}, c') \in \widetilde{T}_l, \sigma^{pm} \in \Sigma^{pm}$, it holds

$$\widetilde{h}_{l}((\tau, c), \sigma^{pm}) = (\tau', c') \Rightarrow \\ ((\sigma^{pm}_{[0]} = \epsilon \Rightarrow \text{LH1}) \land (\sigma^{pm}_{[0]} \in \Sigma_{\mathcal{I}} \Rightarrow \text{LH2}))$$

where:

$$\begin{split} \text{LH1} &\Leftrightarrow (\exists i \in \mathcal{I}, \exists (\epsilon, \sigma_{[i]}^{pm}) \in E_{i,I}(\tau^{(i)}) :\\ c' = c + [R_i]_{\epsilon,\sigma_{[i]}^{pm}} \leq c_u \wedge \tau'^{(i)} = \tau^{(i)}/\sigma_{[i]}^{pm}) \wedge\\ (\forall j \in \mathcal{I} \setminus \{i\} : \sigma_{[j]}^{pm} = \epsilon \wedge \tau'^{(j)} = \tau^{(j)}) \end{split} \\ \text{LH2} &\Leftrightarrow (\forall i \in I(\sigma_{[0]}^{pm}), \\ \exists (\sigma_{[0]}^{pm}, \sigma_{[i]}^{pm}) \in \Phi_i(\tau^{(i)}) \setminus E_{i,I}(\tau^{(i)}) :\\ c' = c + \sum_{i \in I(\sigma_{[0]}^{pm})} [R_i]_{\sigma_{[0]}^{pm}, \sigma_{[i]}^{pm}} \leq c_u \wedge\\ \tau'^{(i)} = \tau^{(i)}/\sigma_{[i]}^{pm}) \wedge\\ (\forall j \in \mathcal{I} \setminus I(\sigma_{[0]}^{pm}) : \sigma_{[j]}^{pm} = \epsilon \wedge \tau'^{(j)} = \tau^{(j)}) \end{split}$$

³For any $\phi \in E_{i,D}(\cdot)$, both components of ϕ are unrelated to "·", which is a natural outcome since we assume that the first component of ϕ is deleted in the original sequence. It is necessary to maintain this assumption at any position in the PO-sequences while ensuring that the cost constraints are satisfied. The domain of function \tilde{h}_l can be extended to $\tilde{T}_l \times (\Sigma^{pm})^*$ in the standard recursive manner: $\tilde{h}_l((\tau_{l1}, c), \sigma^{pm} t^{pm}) = \tilde{h}_l(\tilde{h}_l((\tau_{l1}, c), \sigma^{pm}), t^{pm})$ for $(\tau_{l1}, c) \in \tilde{T}_l, \sigma^{pm} t^{pm} \in (\Sigma^{pm})^*$.

In contrast to the $E_g TS$ -builder, the event release transition function in an $E_l TS$ -builder takes into account the release list $\Phi_i(\cdot)$ for each PO-sequence of every $E_l SI$ -state and selects one feasible event to be the potential observation of the system, i.e., $\sigma_{[0]}^{pm}$ of a particular σ^{pm} . Furthermore, the error actions of insertions for each PO-sequence are always considered individually and separately from other error actions due to the following two reasons. First, similar to the discussion in Remark 2, we can always simulate the situations of several error actions of insertions in an $E_l SI$ -state by considering consecutive single error actions of insertion. Second, unlike other error actions, this one does not offer potential observations in the system, indicating that it does not contribute to the update of the system state estimation. Therefore, given a transition relation $((\tau, c), \sigma^{pm}, (\tau', c')) \in \tilde{h}_l, \sigma_{[n]}^{pm}$ could be ϵ or not:

relation $((\tau, c), \sigma^{pm}, (\tau', c')) \in \tilde{h}_l, \sigma^{pm}_{[0]}$ could be ϵ or not: 1) $\sigma^{pm}_{[0]} == \epsilon$: (LH1) holds if there exists $(\epsilon, \sigma^{pm}_{[i]}) \in E_{i,I}(\tau^{(i)})$ that indicates the error action of insertion of the first symbol in $\tau^{(i)}$. Thus, only the first symbol in $\tau^{(i)}$ of τ is deleted, i.e., $\tau'^{(i)} = \tau^{(i)}/\sigma^{pm}_{[i]}$. Accordingly, if there exists $i \in \mathcal{I}$ such that $|E_{i,I}(\tau^{(i)})| \neq 0$, then for any $(\epsilon, \sigma) \in E_{i,I}(\tau^{(i)}), \tilde{h}_l(\tau, (\epsilon, \epsilon, \dots, \sigma, \dots, \epsilon))!$ (σ is in the (i+1)-st position).

2) $\sigma_{[0]}^{pm} \in \Sigma_{\mathcal{I}}$: (LH2) holds if, for all OSs whose sets of observable events contain $\sigma_{[0]}^{pm}$, each OS has a release list containing at least one pair of events with the releasing event being $\sigma_{[0]}^{pm}$, indicating that $\sigma_{[0]}^{pm}$ is a possible observation in the system. In other words, if there exists $i \in \mathcal{I}$, such that $\phi_i \in \Phi_i(\tau^{(i)}) \setminus E_{i,I}(\tau^{(i)})$ and $\phi_i[0] = \sigma_{[0]}^{pm}$, then, for any $j \in I(\phi_i[0])$, there exists $\phi_j \in \Phi_j(\tau^{(j)}) \setminus E_{j,I}(\tau^{(j)})$, such that $\phi_i[0] = \phi_j[0]$ ($\phi_i[0]$ and $\phi_j[0]$ are the first components of ϕ_i and ϕ_j , respectively). Clearly, both cases have to satisfy the cost constraints.

Example 6. Consider again the system in Example 4. The sub-structure (this is explained later) of the E_l TS-builder given $\tilde{\tau}_l = (\alpha_{12}, \sigma_2 \alpha_{12} \sigma_2, \gamma_3, 0)$ is illustrated in Fig. 6. We first examine the case when (LH1) holds in $\tilde{\tau}_l$. Let $\tau_l = (\alpha_{12}, \sigma_2 \alpha_{12} \sigma_2, \gamma_3)$. Since $[R_1]_{\epsilon, \alpha_{12}} = 1 \neq \infty$ and $(\epsilon, \alpha_{12}) \in E_{i,I}(\tau_l^{(1)})$, α_{12} may be an inserted observation in $\tau_l^{(1)}$. Therefore, let $\tilde{h}_l((\tau_l, 0), (\epsilon, \alpha_{12}, \epsilon, \epsilon)) = \tilde{\tau}_3$. Additionally, we discover that the first components of both $(\alpha_{12}, \alpha_{12}) \in \Phi_1(\tau_l^{(1)}) \setminus E_{1,I}(\tau^{(1)})$ and $(\alpha_{12}, \sigma_2) \in \Phi_2(\tau_l^{(2)}) \setminus E_{2,I}(\tau^{(2)})$ share the identical symbol, α_{12} . Hence, (LH2) holds due to $I(\alpha_{12}) = \{1, 2\}$ and $\tilde{h}_l((\tau_l, 0), (\alpha_{12}, \alpha_{12}, \sigma_2, \epsilon)) = \tilde{\tau}_{10}$.

We still use $t_{[i]}^{pm}$ to denote the sequence formed by the *i*-th element of each m + 1-tuple in t^{pm} . In this case, we have the following lemma. The state space of an E_lTS -builder \tilde{B}_l is finite, for the same reasons previously explained for the finiteness of the E_qTS -builder.

Lemma 7. Given an E_l SI-state τ_l w.r.t. $\{[R_i]\}_{i \in \mathcal{I}}^{c_u}$, and its corresponding E_l TS-builder \widetilde{B}_l , it holds:

1) $\forall t^{pm} \in L_m(\widetilde{B}_l) : ((T_e, c) = \widetilde{h}_l(\widetilde{T}_{l,0}, t^{pm}) \Rightarrow (\forall i \in \mathcal{I} : (t^{pm}_{[i]}, c_i) \in \overline{\mathcal{R}}_i(P_i(t^{pm}_{[0]})) \land c = \Sigma^m_{i=1}c_i \leq c_u));$

2)
$$\mathcal{TO}_{l}^{c_{u}}(\tau_{l}) = \{(t_{[0]}^{pm}, c) | \exists t^{pm} \in L_{m}(\widetilde{B}_{l}) : (T_{e}, c) = \widetilde{h}_{l}(\widetilde{T}_{l,0}, t^{pm})\}.$$

Proof. It follows from Lemma 4 and Definition 7. \Box

Based on the E_l TS-builder, the DO- E_l SE is performed using the estimation-by-release approach, implemented through the construction of the E_l T-synchronizer $S_l(\tau_l, Q_0)$ $(\widetilde{T}_l, \Sigma^{pm}, \widetilde{T}_{l,0}, \widetilde{T}_{l,e}, \widetilde{h}_{l,s}, \widetilde{c}_l, \widetilde{C}_l)$, which is detailed in Algorithm 3. The construction process of the E_l T-synchronizer follows a similar approach to that used in Algorithms 1 and 2, utilizing a breadth-first search procedure. However, the release and estimation part in the construction of the E_lT synchronizer combines the properties of both algorithms due to the following reasons: 1) Given $(\tau, c) \in T_l$, the release transitions originating at (τ, c) may end at (τ, c') , i.e., at the same layer; 2) Given $(\tau, c) \in T_l$, the release transitions originating at (τ, c) may end at (τ', c') and (τ'', c'') within different subsequent layers. Taking these considerations into account, we design Algorithm 3 by integrating the methods proposed in the previous sections. During the breadth-first search, at each layer, we use DFS to compute the state estimation for E_l SI-states with the same τ but different cost components. Additionally, we use the function N to label the E_l SI-state component in each T_l such that the state with the maximum number can be estimated first.

Theorem 4. Given an E_l SI-state τ_l w.r.t. $\{[R_i]\}_{i\in\mathcal{I}}^{c_u}$, let $\widetilde{\mathcal{S}}_l(\tau_l, Q_0) = (\widetilde{T}_l, \Sigma^{pm}, \widetilde{T}_{l,0}, \widetilde{T}_{l,e}, \widetilde{h}_{l,s}, \widetilde{c}_l, \widetilde{C}_l)$ be the corresponding E_l T-synchronizer. It holds $\mathcal{E}_l^{c_u}(\tau_l, Q_0) = \{(q, c) | \exists (T_e, c) \in \widetilde{T}_{l,e} : q \in \widetilde{c}_l((T_e, c))\}.$

Proof. First, we need to prove that for any $(\tau, c) \in \widetilde{T}_l$,

$$\widetilde{c}_l((\tau,c)) = \{ q | \exists t^{pm} \in L(\widetilde{\mathcal{S}}_l, \widetilde{T}_{l,0}) : (\tau,c) = \widetilde{h}_{l,s}(\widetilde{T}_{l,0}, t^{pm}) \\ \wedge (\exists q_0 \in Q_0, \exists u \in L(G,q_0) : t^{pm}[0] = P_{\mathcal{T}}(u) \land q \in \delta(q_0,u)) \}.$$

This proof follows from Theorem 2. Then, it is trivial that $\mathcal{E}_{l}^{c_{u}}(\tau_{l},Q_{0}) = \{(q,c)| \exists (T_{e},c) \in \widetilde{T}_{l,e} : q \in \widetilde{c}_{l}((T_{e},c))\},\$ which follows from Lemma 6, Condition 2 of Lemma 7 and Theorem 2.

Example 7. The E_l T-synchronizer w.r.t. τ_l in Example 5 is shown in Fig. 6. Note that from $\tilde{\tau}_l$, the DFS w.r.t the cost component is implemented to construct transition $(\tilde{\tau}_l, (\sigma_2, \epsilon\epsilon\epsilon), \tilde{\tau}_1)$ and assign state estimates to $\tilde{\tau}_1$, such that $\tilde{\tau}_l$ and $\tilde{\tau}_1$ are in the same layer. At the same time, there exist also transitions $(\tilde{\tau}_l, (\alpha_{12}, \alpha_{12}\sigma_2\epsilon), \tilde{\tau}_{10})$ and $(\tilde{\tau}_l, (\sigma_2, \epsilon\sigma_2\epsilon), \tilde{\tau}_2)$ released from $\tilde{\tau}_l$ such that $\tilde{\tau}_{10}$ and $\tilde{\tau}_2$ are in the different layers. Thus, the E_l T-synchronizer possesses the properties of both E_g T-synchronizer and E_l -synchronizer. As seen, $\tilde{T}_{l,e} = {\tilde{\tau}_{23}, \tilde{\tau}_{24}, \tilde{\tau}_{25}}$ is the set of ending states and $\mathcal{E}_l^{c_u}(\tau_l, Q_0) = \{(q_2, 0)\} \cup \{(q_2, 1)\} \cup (\{q_2, q_3, q_4\} \times \{2\}) =$ $\{(q_2, 0), (q_2, 1), (q_2, 2), (q_3, 2), (q_4, 2)\}.$

VI. DISCUSSION AND COMPARISON OF TWO METHODS

Given a system model $G = (Q, \Sigma, \delta, Q_0)$ and an ERM $[R]^{c_u}$, the modified system G_g has at most $|Q||c_u + 1|$ states. The transitions originating from a state with cost (q, c) will not end at states (q', c'), such that c > c'. Hence, there are at most

Algorithm 3 Construction of an E_l T-synchronizer

Require: System G, set of states Q_0 , E_l SI-state τ_l , and $\{[R_i]\}_{i \in \mathcal{I}}^{c_u}$.

Ensure: $\widetilde{\mathcal{S}}_{l}(\tau_{l}, Q_{0}) = (\widetilde{T}_{l}, \Sigma^{pm}, \widetilde{T}_{l,0}, \widetilde{T}_{l,e}, \widetilde{h}_{l,s}, \widetilde{c}_{l}, \widetilde{C}_{l})$ 1: $\widetilde{T}_{l,0} = (\tau_{l}, 0), \ \widetilde{T}_{l} = \{\widetilde{T}_{l,0}\}, \ \widetilde{c}_{l}(\widetilde{T}_{l,0}) = \operatorname{UR}(Q_{0}), \ \widetilde{C}_{l} = \{\widetilde{c}_{l}(\widetilde{T}_{l,0})\}, \text{ Release Level } RL = \{N(\tau_{l})\};$

- 2: while $RL \neq \emptyset$ do
- 3: Estimation($\{(\tau, c) \in T_l | N(\tau) = \max(RL)\}$);
- 4: $RL = RL \setminus \{\max(RL)\};$
- 5: end while
- 6: **procedure** *Estimation*(T_1);
- 7: for $\{(\tau, c) \in \widetilde{T}_1 | \nexists(\tau, c') \in \widetilde{T}_1 : c' < c\}$ do
- 8: $Esti \& DFS((\tau, c));$
- 9: end for
- 10: **procedure** *Esti&DFS*((τ, c));
- 11: **if** $(\tau, c) \neq (\tau_l, 0)$ **then**
- 12: $\widetilde{c}_l((\tau,c)) = \bigcup_{((\tau',c'),\sigma^{pm},(\tau,c))\in\widetilde{h}_{l,s}} \operatorname{UR}(\operatorname{R}_{\sigma^{pm}_{[0]}}(\widetilde{c}_l(\tau',c')));$
- 13: $\widetilde{C}_l = \widetilde{C}_l \cup \{\widetilde{c}_l((\tau, c))\};$
- 14: end if
- 15: *Release*((τ, c));
- 16: if $\exists (\tau, c_1) : \widetilde{c}_l((\tau, c_1)) = \emptyset$, such that $\nexists(\tau, c_2) : c_2 < c_1 \land \widetilde{c}_l((\tau, c_2)) = \emptyset$ then

17:
$$Esti \& DFS((\tau, c_1))$$

18: end if

- 19: **procedure** $Release((\tau, c))$
- 20: for $\sigma^{pm} \in \{\sigma^{pm} | \widetilde{h}_l((\tau, c), \sigma^{pm})! \land \mathbf{R}_{\sigma^{pm}_{[0]}}(\widetilde{c}_l((\tau, c))) \neq \emptyset\}$ do
- 21: add $\widetilde{h}_l((\tau, c), \sigma^{pm})$ and $((\tau, c), \sigma^{pm}, \widetilde{h}_l((\tau, c), \sigma^{pm}))$ to \widetilde{T}_l and $\widetilde{h}_{l,s}$, respectively, $RL = RL \cup \{N(\widetilde{h}_l((\tau, c), \sigma^{pm}))\};$

22: **end for**

$$\begin{split} \Sigma_{i=1}^{c_u+1} |Q| |Q| i(|\Sigma_{\mathcal{I}}|+1) &= \frac{1}{2} |Q|^2 (c_u+1) (c_u+2) (|\Sigma_{\mathcal{I}}|+1) \\ \text{transitions (we assume that unobservable events, i.e., } \Sigma \setminus \Sigma_{\mathcal{I}}, \\ \text{can be described as transition } \epsilon). Thus, the worst-case time \\ \text{complexity for the construction of the modified system is} \\ O(c_u^2 |Q|^2 |\Sigma_{\mathcal{I}}|). \text{ Similarly, the construction of } G_l \text{ can be done } \\ \text{in } O(c_u^2 |Q|^2 \prod_{i=1}^m (|\Sigma_i|+1)). \end{split}$$

In regard to the construction of the synchronizer, the complexity can be analyzed in two main components. 1) The first component involves the frequency of updating the state estimates, which corresponds to the transitions originating from a synchronizer state. 2) The second component pertains to set union operations, linked to the number of transitions that end at a synchronizer state. Consequently, the number of union operations within the construction of a synchronizer is bounded by the number of transitions. We use κ_i to denote the length of PO-sequences reported by O_i . Then, the number of states of the corresponding S-builder is bounded by $\mathcal{K} = \prod_{i=1}^{m} (\kappa_i + 1)$.

Complexity analyses of DO- E_gSE and DO- E_lSE of system modification (Method-A): The number of transitions of synchronizer S_g is bounded by $m\mathcal{K}$ (since an E_gSI -state can release at most m symbols). The complexity of updating the state estimates associated to a transition is $O(\frac{1}{2}|Q|^2(c_u +$

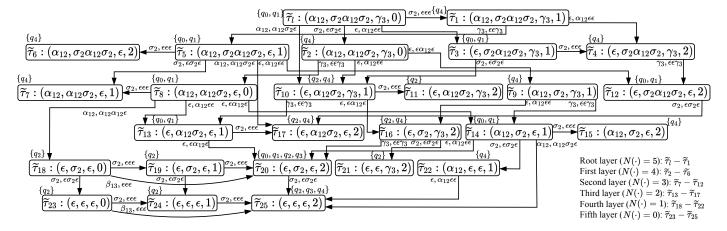


Fig. 6. The E_l T-synchronizer of the system G w.r.t. the given τ_l and $Q_0 = \{q_0\}$ where $UR(Q_0) = \{q_0, q_1\}$. The corresponding set of state estimates is displayed next to each E_l SI-state and the states in each layer are listed to the side.

1) $(c_u + 2)$) since, state (q, c) can only be updated to states (q', c') $(q' \in Q, c' \ge c)$, which can be simplified to $O(c_u^2 |Q|^2)$. The complexity of the union of sets of system states is $O(m\mathcal{K}|Q|(c_u + 1))$. Therefore, the entire complexity of constructing synchronizer \mathcal{S}_g is $O(m\mathcal{K}c_u^2 |Q|^2 + m\mathcal{K}|Q|(c_u + 1))$ which can be simplified to $O(m\mathcal{K}c_u^2 |Q|^2)$. In the scenario of local error, a state of the MS-builder has an upper bound of $(2^m - 1)$ transitions originating from it. Therefore, the computational complexity of constructing the E_l -synchronizer is $O((2^m - 1)\mathcal{K}\frac{1}{2}|Q|^2(c_u+1)(c_u+2)+(2^m-1)\mathcal{K}|Q|(c_u+1))$ which can be simplified to $O(2^m\mathcal{K}c_u^2 |Q|^2)$.

Complexity analyses of $DO-E_aSE$ and $DO-E_lSE$ of S-builder *modification (Method-B)*: The number of states in an E_aT synchronizer is bounded by $\mathcal{K}(c_u+1)$. For an \mathbf{E}_a SI-state with cost smaller than c_u , there are no more than $m(|\Sigma_{\mathcal{I}}|+1)+|\Sigma_{\mathcal{I}}|$ transitions originating from it, where $m(|\Sigma_{\mathcal{I}}| + 1)$ is the number of transitions when H2 holds, and $|\Sigma_{\mathcal{I}}|$ is the number of transitions when H1 holds. For an E_q SI-state with cost c_u , the maximum number of transitions originating from it is m, corresponding to the error-less actions. Therefore, an E_qTsynchronizer has at most $\mathcal{K}c_u(m(|\Sigma_{\mathcal{I}}|+1)+|\Sigma_{\mathcal{I}}|)+m\mathcal{K}$ transitions. However, each state only needs to compute state estimates at most $|\Sigma_{\mathcal{I}}|$ times (we also use this parameter to the case of E_q SI-state with cost c_u). Thus, the entire complexity of constructing an E_q T-synchronizer is $O((c_u |\Sigma_{\mathcal{I}}| +$ $|\Sigma_{\mathcal{I}}| \mathcal{K}|Q|^2 + (\mathcal{K}c_u(m(|\Sigma_{\mathcal{I}}|+1)+|\Sigma_{\mathcal{I}}|)+m\mathcal{K})|Q|)$ which is simplified to $O(c_u \mathcal{K} | \Sigma_{\mathcal{I}} | (|Q|^2 + m|Q|)).$

Similarly, in an E_l T-synchronizer, for any E_l SI-state with cost smaller than c_u , the number of transitions originating from it is bounded by $2^m(|\Sigma_{\mathcal{I}}| + 1)$. For any E_l SI-state with the cost c_u , the number of transitions originating from it is at most m. Then, the number of transitions is bounded by $\mathcal{K}c_u 2^m(|\Sigma_{\mathcal{I}}|+1)+m\mathcal{K}$. An E_l SI-state only needs to compute state estimates also at most $|\Sigma_{\mathcal{I}}|$ times. Hence, the worstcase time complexity of constructing an E_l T-synchronizer is $O(c_u|\Sigma_{\mathcal{I}}|+|\Sigma_{\mathcal{I}}|)\mathcal{K}|Q|^2 + (\mathcal{K}c_u 2^m(|\Sigma_{\mathcal{I}}|+1)+m\mathcal{K})|Q|)$, i.e., $O(c_u\mathcal{K}|\Sigma_{\mathcal{I}}|(|Q|^2+2^m|Q|))$.

In Table I, the complexities of the methods explored in this study are concisely summarized. Specifically, cases of global error have polynomial complexity in \mathcal{K} , while those of local

 TABLE I

 COMPUTATION COMPLEXITY COMPARISON OF APPROACHES

	Method-A (the mod- ified system is pre- computed)	Method-B
Global error	$O(m\mathcal{K}c_u^2 Q ^2)$	$O(c_u \mathcal{K} \Sigma_{\mathcal{I}} (Q ^2 + m Q))$
Local error	$O(2^m \mathcal{K} c_u^2 Q ^2)$	$O(c_u \mathcal{K} \Sigma_{\mathcal{I}} (Q ^2 + 2^m Q))$

error have the polynomial complexity in 2^m and \mathcal{K} due to the nature of distributed setting. In contrast to the error-free state estimation problem, whose complexity is of $O(m\mathcal{K}|Q|^2)$ [25], the complexities of the proposed two methods depend on additional parameters concerning ERMs complexity, reflected by c_u^2 in Method-A, and by c_u and $|\Sigma_{\mathcal{I}}|$ in Method-B, where $|\Sigma_{\mathcal{I}}|$ also reflects the scale of the system. Therefore, selecting an approach hinges on the intricacy of both the system at hand and the ERMs involved. It is noteworthy, however, that Method-A involves the establishment of system modification, thereby imposing a demand for supplementary computational resources. Imagine a scenario in which the ERM(s) or the bounded cost change between two consecutive synchronizations. In such instances, the modified systems must be repeatedly reconstructed, potentially leading to the consumption of computational resources. Conversely, Method-B is better equipped to navigate these challenges, offering a more resource-efficient solution. Due to the nature of synchronizer, the computational complexities previously mentioned can be significantly mitigated depending on the number of sharedobservable events and the time instants at which these events occur in the system evolution [25]. In addition, Method-B possesses the capability to infer potential system behavior, a feature that Method-A notably lacks.

VII. CONCLUSION

In this paper, we address current-state estimation in a DES modeled as an NFA, under global/local errors. The system is observed at different observation sites and a coordinator utilizes the sequences of observations provided by the OSs to perform state estimation. Global errors (local errors) occur if a system observation is tampered before (after) being projected into PO-sequences. Error relation matrices are used to describe the possible errors upon each specific event. For each type of error, two methods are proposed to perform state estimation. The first method concerns system modification that can represent all possibly erroneous sequences of observations; the system is modified based on the given ERM and the synchronizer is constructed based on the BFS strategy. The second method involves inferring the matching original system sequences of observations; a two-level hierarchical release strategy is used to construct the synchronizer due to the additional cost component in a synchronizer state compared to that in the first method. Thus, four different synchronizers are introduced to perform the tasks, each of which is constructed based on the *estimation-by-release* approach.

APPENDIX

Proof of Theorem 1

Proof. First, we prove that for any $\tau \in T$, $c_g(\tau) = \{(q,c) \in Q \times \mathbf{C}_{\mathbf{u}} | \exists t \in L(\mathcal{S}, T_0) : \tau = h_s(T_0, t) \land (\exists (q_0, 0) \in Q_0 \times \{0\}, \exists u \in L(G_g, (q_0, 0)) : t = P_{\mathcal{I}}(u) \land (q, c) \in \delta((q_0, 0), u))\}.$ The proof is made by induction on the length of $t \in L(\mathcal{S}, T_0)$.

Induction basis: |t| = 0. Based on the initial setup, for any $(q, c) \in c_g(T_0) = \text{UR}(Q_0 \times \{0\})$, there exist $(q_0, 0) \in Q_0 \times \{0\}$ and $u \in L(G_0, (q_0, 0))$, such that $t = \epsilon = P_{\mathcal{I}}(u)$ and $(q, c) \in \delta((q_0, 0), u)$. Then, the base case holds.

Induction step: Assume that the induction hypothesis is true when |t| = k, $k \in \mathbb{N}$. Based on the definitions of the S-builder and h_s , it is evident that $h_s(\tau, e)$ is defined solely if event ecan be released in SI-state τ and align with permissible system behavior.

We now consider the case |t| = k + 1. Let $\tau = h_s(T_0, t)$. According to Algorithm 1 in [25], we know that the assignment of state estimates to τ occurs only when the assignments of state estimates to τ 's all preceding states are conducted, which is implemented via breadth-first search. Since $c_g(\tau_g) = \bigcup_{(\tau',e,\tau)\in h_s} \mathrm{UR}(\mathrm{R}(c_g(\tau')))$ (function c_g collects all τ 's preceding states and transitions and takes the union of their state estimates) and the induction hypothesis is true, combined with the definitions of operators UR and R, the proof of " $c_g(\tau)$ " part is explicitly completed. By substituting T_e into $c_g(\tau_g, Q_0) = c_g(T_e)$, thereby completing the proof.

REFERENCES

- P. Ramadge and W. M. Wonham, "Supervisory control of a class of discrete event processes," *SIAM Journal on Control and Optimization*, vol. 25, no. 1, pp. 206–230, 1987.
- [2] F. Lin and W. M. Wonham, "On observability of discrete-event systems," *Information Sciences*, vol. 44, no. 3, pp. 173–198, 1988.
- [3] F. Lin, "Diagnosability of discrete event systems and its applications," *Discrete Event Dynamic Systems*, vol. 4, pp. 197–212, 1994.
- [4] M. Sampath, R. Sengupta, S. Lafortune, K. Sinnamohideen, and D. Teneketzis, "Diagnosability of discrete-event systems," *IEEE Transactions on Automatic Control*, vol. 40, no. 9, pp. 1555–1575, 1995.
- [5] R. Debouk, S. Lafortune, and D. Teneketzis, "On the effect of communication delays in failure diagnosis of decentralized discrete event systems," *Discrete Event Dynamic Systems*, vol. 13, no. 3, pp. 263–289, 2003.
- [6] A. Saboori and C. N. Hadjicostis, "Notions of security and opacity in discrete event systems," in *Proceedings of 46th IEEE Conference on Decision and Control (CDC)*, 2007, pp. 5056–5061.

- [7] L. Sweeney, "k-anonymity: A model for protecting privacy," *International Journal of Uncertainty, Fuzziness and Knowledge-Based Systems*, vol. 10, no. 5, pp. 557–570, 2002.
- [8] X. Yin and S. Lafortune, "Synthesis of maximally permissive supervisors for partially-observed discrete-event systems," *IEEE Transactions on Automatic Control*, vol. 61, no. 5, pp. 1239–1254, 2016.
- [9] X. Yin and S. Lafortune, "Synthesis of maximally-permissive supervisors for the range control problem," *IEEE Transactions on Automatic Control*,vol. 62, no. 8, pp. 3914–3929, 2016.
- [10] C. N. Hadjicostis, Estimation and Inference in Discrete Event Systems. Springer, 2020.
- [11] F. Lin, W. Wang, L. Han, and B. Shen, "State estimation of multichannel networked discrete event systems," *IEEE Transactions on Control of Network Systems*, vol. 7, no. 1, pp. 53–63, 2020.
- [12] A. W. Lai, S. Lahaye, and A. Giua, "State estimation of max-plus automata with unobservable events," *Automatica*, vol. 105, pp. 36–42, 2019.
- [13] D. Sears and K. Rudie, "On computing indistinguishable states of nondeterministic finite automata with partially observable transitions," in *Proceedings of 53rd Conference on Decision and Control (CDC)*, pp. 6731–6746, 2014.
- [14] Y. T. Li, C. N. Hadjicostis, and Z. W. Li, "Error-and tamper-tolerant state estimation for discrete event systems under cost constraints," *IEEE Transactions on Automatic Control*, vol. 68, no. 11, pp. 6743–6750, 2023.
- [15] X. Yin, "Initial-state detectability of stochastic discrete-event systems with probabilistic sensor failures," *Automatica*, vol. 80, pp. 127–134, 2017.
- [16] L. K. Carvalho, Y. C. Wu, R. Kwong, and S. Lafortune, "Detection and mitigation of classes of attacks in supervisory control systems," *Automatica*, vol. 97, pp. 121–133, 2018.
- [17] R. Su, "Supervisor synthesis to thwart cyber attack with bounded sensor reading alterations," *Automatica*, vol. 94, pp. 35–44, 2018.
- [18] R. Meira-Góes, H. Marchand, and S. Lafortune, "Towards resilient supervisors against sensor deception attacks," in *Proceedings of 58th Conference on Decision and Control (CDC)*, pp. 5144–5149, 2019.
- [19] M. Wakaiki, P. Tabuada, and J. P. Hespanha, "Supervisory control of discrete-event systems under attacks," *Dynamic Games and Applications*, vol. 9, pp. 965–983, 2019.
- [20] R. Ammour, S. Amari, L. Brenner, I. Demongodin, and D. Lefebvre, "Robust stealthy attacks based on uncertain costs and labeled finite automata with inputs," *IEEE Robotics and Automation Letters*, vol. 8, no. 5, pp. 2732–2739, 2023.
- [21] W. L. Duo, M. C. Zhou, and A. Abusorrah, "A survey of cyber attacks on cyber physical systems: recent advances and challenges," *IEEE/CAA Journal of Automatica Sinica*, vol. 9, no. 5, pp. 784–800, 2022.
- [22] K. Z. Zhang, "How attacks affect detectability in discrete-event systems?" in *Proceedings of American Control Conference (ACC)*, 2022, pp. 3728–3733.
- [23] R. Debouk, S. Lafortune, and D. Teneketzis, "Coordinated decentralized protocols for failure diagnosis of discrete event systems," *Discrete Event Dynamic Systems*, vol. 10, no. 1, pp. 33–86, 2000.
- [24] S. Tripakis, "Undecidable problems of decentralized observation and control on regular languages," *Information Processing Letters*, vol. 90, no, 1, pp. 21–28, 2004.
- [25] D. J. Sun, C. N. Hadjicostis, and Z. W. Li, "Decentralized state estimation via breadth-first search through partially ordered observation sequences," in *Proceedings of 62nd IEEE Conference on Decision and Control (CDC)*, 2023.
- [26] C. G. Cassandras and S. Lafortune, Introduction to Discrete Event Systems. Springer, 2008.