Distance-aware Attention Reshaping: Enhance Generalization of Neural Solver for Large-scale Vehicle Routing Problems

Yang Wang¹, Ya-Hui Jia^{1*}, Wei-Neng Chen¹ and Yi Mei²

¹South China University of Technology, China ²Victoria University of Wellington, New Zealand

ftwangyang@mail.scut.edu.cn, {jiayahui, cschenwn}scut.edu.cn, yi.mei@ecs.vuw.ac.nz

Abstract

Neural solvers based on attention mechanism have demonstrated remarkable effectiveness in solving vehicle routing problems. However, in the generalization process from small scale to large scale, we find a phenomenon of the dispersion of attention scores in existing neural solvers, which leads to poor performance. To address this issue, this paper proposes a distance-aware attention reshaping method, assisting neural solvers in solving largescale vehicle routing problems. Specifically, without the need for additional training, we utilize the Euclidean distance information between current nodes to adjust attention scores. This enables a neural solver trained on small-scale instances to make rational choices when solving a large-scale problem. Experimental results show that the proposed method significantly outperforms existing state-ofthe-art neural solvers on the large-scale CVRPLib dataset.

1 Introduction

Vehicle Routing Problems (VRPs) are combinatorial optimization problems aimed at assigning a fleet of vehicles to a set of customers under various constraints and planning the optimal route for each vehicle to minimize the total cost [Konstantakopoulos *et al.*, 2020]. VRP is highly applicable in fields like logistics distribution, public transportation, and garbage collection [Lyu *et al.*, 2023]. It is also a non-deterministic polynomial hard (NP-hard) problem, where the difficulty and time complexity of solving it increase dramatically with the scale of the problem [Mor and Speranza, 2022]. Consequently, traditional exact and heuristic algorithms often struggle to meet the demands for efficiency and quality in modern transportation and logistics [Accorsi and Vigo, 2021].

In recent years, Neural Solver (NS), also known as Neural Combinatorial Optimization (NCO) methods, have emerged as a novel solution method and demonstrated significant performance in combinatorial optimization problems [Barrett *et al.*, 2020]. This approach leverages the

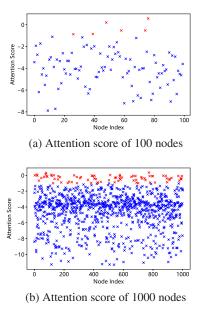


Figure 1: The distribution of attention scores when an NS trained on instances with 100 nodes tries to solve VRPs with 100 and 1000 nodes. Red points represents scores larger than -1.

powerful feature extraction capabilities of Neural Networks (NN) and the online decision-making ability of Reinforcement Learning (RL) [Vinyals *et al.*, 2015; Bello *et al.*, 2016]. Through an end-to-end learning method, it acquires optimization strategies directly from the raw problem inputs, generating high-quality solutions. NS has shown great flexibility in adapting to different problem scenarios and data distributions, without relying on manually designed heuristic rules and optimization algorithms [Hottung *et al.*, 2021; Choo *et al.*, 2022].

VRP is essentially a sequence decision problem, similar to text generation problems. Given the remarkable performance of Transformer [Vaswani *et al.*, 2017] in such problems, many scholars [Kool *et al.*, 2018; Chen and Tian, 2019] have also applied it to solve VRPs and achieved promising results. In the solution generation process, an NS based on Transformer utilizes a self-attention mechanism to compute attention scores, which represent the importance of

^{*}Corresponding Author

the currently visited customer to other unvisited customers [Ma *et al.*, 2021; Wu *et al.*, 2021]. NS selects the next customer to visit based on the attention scores, forming a visitation sequence.

Currently, NCO methods have achieved promising performance on small-scale VPRs with less than 100 customers, but their performance on large-scale problems is still unsatisfactory [Jiang et al., 2023a]. Because of the NPhard nature of VRP and the high complexity of the exploration mechanism of RL, directly training an NS on largescale instances is extremely expensive. Generalizing models trained on small-scale problems to large-scale ones becomes a natural idea [Fu et al., 2021; Drakulic et al., 2023]. Ideally, by doing so, we can discover learn the fundamental principles and strategies from the learned models for solving VRPs on small-scale instances and transfer this knowledge to solving larger-scale problems [Bengio et al., 2021]. Following this path, researchers have proposed various strategies, including decomposition, transfer, ensemble and enhancement strategies [Berto et al., 2023; Liu et al., 2023; Li et al., 2023; Gao et al., 2023]. The representative stateof-the-art NS, i.e. Ensemble of Local and Global policies (ELG) [Gao et al., 2023], enhances the generalization ability of global NS by utilizing locally transferable topological features. Although these strategies bring some generalization ability to their NSs, their effectiveness is far from expected.

Through our research, we have identified an interesting phenomenon in existing attention-based NS during the generalization process from small scale to large scale: the dispersion of attention scores. This dispersion implies that when solving large-scale VRPs by an NS trained on small-scale instances, the significantly increased number of customer nodes leads to a corresponding increase in high-attentionscore nodes. Such a phenomenon renders the model inefficient in differentiating the importance/priority of nodes, thereby limiting the generalization ability of NS. Figures 1(a) and 1(b) show the distribution of attention scores when an NS trained on instances with 100 nodes tries to solve VRPs with 100 and 1000 nodes, respectively. We can see that on the 1000-node VRP instance, there are many high-attention-score nodes (red points), indicating dispersed attention scores. Under the circumstances, NS struggles to accurately pinpoint the most important nodes for the current decision.

Although the aforementioned strategies can marginally affect the attention scores, they have not customized improvements to the attention scoring mechanism. Thus, they fail to effectively address the issue of attention dispersion. For example, some strategies like ELG [Gao *et al.*, 2023] take human expertise as an untrained model and train the model with NN collaboratively, in which the human expertise can affect the attention scores a little. However, such a mechanism may bring the risk of diminishing the value of human experience and causing overfitting, especially when the training data fails to adequately represent the complexity and diversity of realworld problems.

Different from previous methods, in this paper, we take human expertise as a trained model. Based on this thought and the analysis of the attention score dispersion phenomenon, we propose a method called Distance-aware Attention Reshaping (DAR). The core idea of DAR is to reshape the attention scores by incorporating the Euclidean distance information between nodes, without increasing the model's complexity. This strategy encourages NS to preferentially select closer nodes in large-scale decision spaces, thereby enhancing the precision and rationality of decision-making. Specifically, DAR incorporates heuristic information as prior knowledge within the structure of the model. This integration allows the model to directly utilize this knowledge, eliminating the necessity for further training of parameters. The contributions of this paper are summarized as follows:

- In exploring the generalization process from small-scale problems to large-scale problems, we discovered a phenomenon that limits the current performance of NS generalization: the dispersion of attention scores. We also analyzed two possible causes of this issue.
- We propose a simple yet effective DAR method that reshapes the existing NS attention scores to make the attention more focused, thereby distinguishing the important nodes from massive candidates when solving largescale VRPs.
- Our research verifies that directly integrating expert knowledge with NS is more effective than indirectly refining expert experience through NN when NS is generalized from small to large scales.

2 Background

In this section, we first introduce some basic concepts of VRP and how to use NS to solve a VRP. Then, we introduce the three categories of strategies for enhancing the generalization abilities of NS methods.

2.1 Vehicle Routing Problem and Neural Combinatorial Optimization

Vehicle Routing Problems. VRPs involve determining the most optimal set of vehicle routes to service a group of customers, using a fleet of vehicles with limited capacity. The objective is to ensure all customers are served while the total route length is minimized. Consider n customer nodes and L vehicles with identical capacity. Each customer node i is defined by a coordinate (x_i, y_i) and a demand c_i . Each vehicle has a capacity Q. The depot node is labeled as 0, with coordinates (x_0, y_0) . The goal of VRP is to find a set of vehicle routes $P = \{P_1, P_2, ..., P_L\}$ such that each customer node is visited exactly once, the load of each vehicle does not exceed its capacity, and the total cost is minimized. The mathematical formulation can be expressed as follows:

$$\min_{P} \sum_{j=1}^{L} \sum_{i \in P_j} d_{i,i+1},$$
(1)

where, $d_{i,i+1}$ is the distance between node *i* and node *i*+1, which can be calculated using Euclidean distance, i.e. :

$$d_{i,i+1} = \sqrt{\left(x_i - x_{i+1}\right)^2 + \left(y_i - y_{i+1}\right)^2}.$$
 (2)

NCO models. The fundamental principle of the NCO model is to create a policy network consisting of an encoder and a decoder. The encoder extracts feature vectors from the input problem, capturing the implicit relationships within the problem. The decoder makes the next decision based on the information from the encoder. Typical models include Pointer Network [Vinyals *et al.*, 2015], Graph Neural Network [Khalil *et al.*, 2017], and Transformer [Bresson and Laurent, 2021]. In this paper, we select the POMO model [Kwon *et al.*, 2020] as the base NS, which is currently one of the most frequently adopted NSs in VRP studies. Since the POMO model is implemented based on the Transformer architecture, we will briefly introduce the principles related to it.

In solving a VRP, the input sequence is typically a vector composed of features such as customer coordinates and demand quantities, which means:

$$\boldsymbol{h}_i = \text{Encoder}(x_i, y_i, c_i), \tag{3}$$

where, h_i represents the feature vector of node i, and x_i, y_i, c_i are the coordinates and demand of node i.

Finally, an output sequence is generated through the decoder, which typically consists of a sequence of customer numbers, representing the order in which customers are visited, which means:

$$\boldsymbol{a}_t = \text{Decoder}(\boldsymbol{h}_t, \boldsymbol{s}_t, \boldsymbol{h}, \boldsymbol{m}), \tag{4}$$

where a_t is probability distribution of selecting the other nodes. h_t represents the hidden state of the decoder. s_t is the output action from the previous time step. h denotes the output of the encoder, encompassing the feature vectors of all nodes. m is the number of trajectories of exploring nodes. Details about the POMO model can be found in [Kwon *et al.*, 2020].

2.2 Related Works

Decomposition Strategy. This strategy aims to break down complex, large-scale problems into smaller sub-problems, simplifying the problem space and enhancing the efficiency of solutions [Li et al., 2021; Zong et al., 2022; Hou et al., 2022; Pan et al., 2023]. In recent research, [Ye et al., 2023] proposed the Global and Local Optimization Policies (GLOP) framework, which employs the concept of divide-and-conquer to effectively solve a variety of large-scale VRPs. However, decomposition strategies might overlook the relationship between sub-problems. Solutions to sub-problems may not cooperate optimally with each other, hence affecting the quality of the overall problem solution.

Transfer Strategy. Researchers are dedicated to exploring how to utilize knowledge learned from the NCO model on one task (such as a small-scale problem) to improve its performance on another task (such as a large-scale problem) [Bi *et al.*, 2022; Zhang *et al.*, 2023]. Specifically, the methods proposed in [Jiang *et al.*, 2023b] and [Zhou *et al.*, 2023] demonstrated that by employing comparative learning and meta-learning frameworks, it is possible to effectively extract transferable

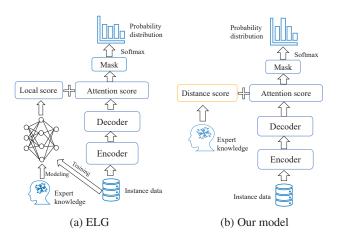


Figure 2: The schematic diagrams of ELG and our model.

information within VRP instances. This approach yields favorable results across VRP tasks of various sizes and distributions. However, this strategy may not always ensure a smooth transfer between different problem instances, especially in cases where there are significant differences in data distribution.

Ensemble and Enhancement Strategy. Researchers also considered enhancing the generalization performance of models for solving large-scale VRPs through combining multiple methods or enhancing existing algorithms [Kim et al., 2021; Kim et al., 2022; Luo et al., 2023; Jin et al., 2023; Gao et al., 2023]. Among these strategies, ELG, proposed in [Gao *et al.*, 2023], is currently the best one. To balance the exploration and exploitation, it was designed with two parts, i.e. the local topological strategies that originate from the expertise and the macro guidance of global construction strategies provided by NN, so that it can adapt to different scales of VRPs. Figure 2(a) shows the schematic diagram of ELG, in which the expertise is treated as an untrained model and is trained together with NN. Although ELG has achieved very good performance, this kind of combination increases the complexity of the NS, making it more computationally expensive to train. Meanwhile, it still heavily relies on the training data, which may fail to take advantage of the expert knowledge. Thus, the generalization ability brought by expertise is limited.

3 Proposed Method

Different from the aforementioned methods, DAR treats expertise as a trained model. The schematic diagram of DAR is shown in Figure 2(b). Before introducing DAR, the reasons behind the phenomenon of attention dispersion are analyzed in the first place. Then, the proposed method is introduced in detail.

3.1 Attention Dispersion Analysis

In the decoding phase, the NCO model uses an attention mechanism to assign a weight to each candidate node, indicating the probability of the node being selected. The advantage of the attention mechanism is that it can dynamically adjust the weights based on the current state and historical selections, thereby achieving adaptive decision-making. However, we have found that there is an attention dispersion phenomenon as depicted in Figure 1. We think that the attention dispersion in the generalization process of NS from small to large scales comes from two perspectives: the number of neighboring nodes and the randomness of attention scores, which is illustrated in Figure 3.

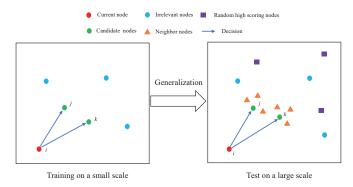


Figure 3: The emergence of attention dispersion when generalize an NS from small to large.

(1) Number of neighboring nodes. Assume that in smallscale instances, the current node i (red point) tends to choose nodes j and k (green points) in the next step based on attention scores, implying that these two nodes have higher attention scores than other irrelevant nodes (blue points). When this strategy is generalized to large-scale instances, around the original candidate nodes j and k, there might be some similar neighbors (orange triangles). Based on the semantic relationships learned by NS in small-scale instances, these neighbor nodes might also have high attention scores.

(2) Randomness of attention scores. During the training process, the model can learn the semantic relationships between nodes in small-scale instances. In the process of generalizing from small to large, there will be nodes whose position or capacity information has not been captured by the trained NS, as depicted by the purple squares in Figure 3. The attention scores assigned to these nodes by the model are unknown. With a certain probability, these unrelated nodes might also be given high attention scores.

3.2 DAR Method

To address the issue of attention dispersion, we propose a DAR method that can utilize the distance information between current nodes to adjust the weights of the attention mechanism without adding extra parameters. The basic idea of our method is that for each candidate node, we calculate its distance from the currently selected node. Then, based on the magnitude of this distance, we increase or decrease its attention weight, thereby achieving a reshaping of the attention scores. The pipeline of our model is shown in Figure 4.

Specifically, DAR comprises the following four steps:

(1) Compute the attention scores for nodes. We use the standard dot-product attention mechanism [Vaswani *et al.*, 2017], where for the current state q_i

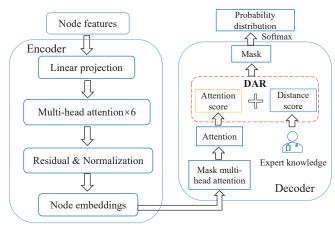


Figure 4: The pipeline of our model.

that is the query vector, we calculate its attention score as follows:

$$\boldsymbol{a}_i = \boldsymbol{q}_i^T \boldsymbol{h},\tag{5}$$

where, h is the feature vector output by the encoder.

(2) Calculate the distance between the current node and other nodes. We use Euclidean distance as the distance metric, meaning for the current node *i*, we calculate its Euclidean distance to other nodes as:

$$\boldsymbol{d}_i = (d_{i,0}, \dots, d_{i,n}). \tag{6}$$

(3) Calculate the distance score for nodes. Without loss of generality, we assume that all nodes are located on a square within $[0, 1] \times [0, 1]$. Thus, the maximum distance does not exceed $\sqrt{2}$. We utilize logarithmic functions to process distance values, thereby enhancing the distinction of neighboring distances. Given that optimal decisions in VRP often rely on a smaller neighborhood space around the current node [Zhou *et al.*, 2023], we introduce a hyperparameter K to limit the number of adjacent nodes. For nodes outside this neighborhood space, we assign negative distance scores, effectively reducing the influence of distant nodes and thus optimizing the decision-making process for selecting the next node. This can be expressed as follows:

$$b_{i,j} = \{ \begin{array}{c} -\log(d_{i,j}), & if \ j \ is \ the \ topK \ closest \ to \ i \\ -d_{i,j} & otherwise. \end{array}$$
(7)

(4) Compute the reshaped attention scores for current nodes. We add the attention scores and distance scores together to obtain the reshaped attention scores, which can be expressed as:

$$\tilde{\boldsymbol{a}}_i = \boldsymbol{a}_i + \boldsymbol{b}_i. \tag{8}$$

Then, we normalize these reshaped attention scores to obtain the final attention weights:

$$\alpha_{i,j} = \begin{cases} C \cdot \tanh(\tilde{a}_{i,j}), i \notin \pi_{1:t-1} \\ -\infty, otherwise \end{cases} , \qquad (9)$$

where, $\pi_{1:t-1}$ represents the visited nodes, and to effectively scale the results, C is set to 50 [Zhou *et al.*, 2023].

Finally, we use these reshaped attention weights to generate the probability distribution for the next node, thereby completing a decision-making process. According to the probability chain rule, the probability distribution of instance X can be calculated as follows:

$$P_{\theta}(\pi|X) = softmax(\alpha_i) = \prod_{t=1}^{n} P_{\theta}(\pi_t = i|\pi_{1:t-1}, X).$$
(10)

In summary, there are two reasons why the DAR method can alleviate attention dispersion.

(1) Reduction in the number of neighboring nodes. The DAR method amplifies the distance scores of the nearest neighbors to the current node using a logarithmic function, which guides the NS to prioritize nodes that are closer, even when the attention scores are similar.

(2) Identification of random high-score nodes. DAR assists NS in excluding distant and irrelevant high-score nodes by penalizing faraway nodes.

3.3 Reinforcement Learning Training

To ensure fairness in the experimental results, we also adopts the classic RL algorithm REINFORCE [Williams, 1992] to train our model. Specifically, rewards are given based on the quality of the solution (the negative of the total distance), and the parameters of the network are updated according to the policy gradient, which can be expressed as follows:

$$R(l) = -\sum_{i \in P} c_{i,i+1},$$
(11)

$$L(\theta) \approx -\frac{1}{M} \sum_{m=1}^{M} (R(l_m) - \bar{R}) \sum_{t=1}^{n+1} \log p_{a_t^m, t}, \qquad (12)$$

where, θ represents the parameters of the network, p_{θ} is the probability distribution output by the network, M is the number of paths, l_m is the *m*-th path, a_t^m is the *t*-th action on the *m*-th path, n+1 is the total number of actions, corresponding to visiting each of the *n* customer nodes and returning to the depot, and \overline{R} is the average of the rewards for the M paths.

4 Experiments

4.1 Datasets

In the training phase, this study replicates the approach of [Kool *et al.*, 2018] by randomly generating node coordinates and demands for training instances. In the testing phase, we use the well-known CVRPLib¹ dataset for case comparisons [Uchoa *et al.*, 2017; Arnold *et al.*, 2019]. Compared to synthetic data, the CVRPLib dataset offers a range of well-documented, real-world instances, providing a fairer test for the generalization performance of our method.

4.2 Training Setting

In our experiments, we adopted a varying-scale training method[Gao et al., 2023]. Initially, following the training approach of previous NCO models, we trained the strategy on smaller instances (N = 100). To prevent overfitting, we employed an early stopping mechanism at 200,000 steps. Subsequently, based on the small-scale training, additional training was conducted on varying-scale instances (N randomly selected from U(100, 500), totaling 25,000 steps. For the new parameters of DAR, we set the number of neighbor nodes (K)to 100. The batch size bs is adjusted based on N to prevent memory overload. It is calculated as $bs = 120 \times \left(\frac{100}{N}\right)^{1.6}$. All experiments were conducted on a single NVIDIA GeForce RTX 3090 GPU equipped with 24GB of memory, using the PyTorch 1.13.0 framework built on the PyCharm platform. Other hyperparameters following the default settings of POMO [Kwon et al., 2020].

4.3 Inference Setting

To ensure the fairness and effectiveness of the experimental results, all NCO methods only adopt a greedy strategy during the inference process and do not incorporate any additional search algorithms.

4.4 Baselines

We compare method with (1)clasour solvers: greedy, LKH3 [Helsgaun, 2017], sic HGS [Vidal, 2022], the results of which are derived from [Vidal, 2022]; (2) state-of-the-art NSs: baselines AM [Kool et al., 2018] and POMO [Kwon et al., 2020], transfer strategy Omni-VRP [Gao et al., 2023], decomposition strategies TAM [Hou et al., 2022] and GLOP [Ye et al., 2023], ensemble strategy ELG [Zhou et al., 2023]. For greedy, POMO, and ELG, since the source codes are provided, we adopted the same training method as in this paper and ran their source code directly on the test set using the default settings. The experimental results for the remaining methods are all derived from the original paper. If the results on a data set was not provided in their original papers, they are left blank.

4.5 Generalization Performance on CVRPLib

In this section, we initially selected 100 instances from the CVRPLib Set-X for testing, with each instance having a size between 100 and 1,000. Then, we evaluated the generalization performance of NS on 35 expanded Set-XML instances from [Gao *et al.*, 2023], with instance sizes N ranging from 100 to 5,000. Further, we extended our analysis to include 6 large-scale CVRPLib Set-XXL instances: *Antwarp1*, *Antwarp2*, *Leuven1*, *Leuven2*, *Ghent1* and *Ghent2*. These instances significantly vary in scale, with the number of nodes (N) ranging from 3,000 to 11,000, and feature complex node distributions, offering a comprehensive view of the models' performance across different scales and complexities.

Due to differences in strategies for enhancing generalization performance, training methods of NS and the sizes of problem instances it solves also differ. Table 1 shows the gap

¹http://vrp.atd-lab.inf.puc-rio.br/index.php/en/

comparison between the DAR method and the state-of-the-art transfer strategy and ensemble strategy with the Best Known Solutions (BKS) under the same training environment. Table 2 presents the gap comparison between the DAR method and state-of-the-art decomposition strategies with the BKS, across 32 Set-X instances and 6 Set-XXL instances.

Overall performance. The experimental results show that on 100 Set-X, 35 Set-XML, and 6 Set-XXL instances, DAR consistently achieved the lowest gap, at 5.27%, 5.20%, and 10.82%, respectively. This demonstrates the effectiveness of the DAR method in enhancing the generalization performance of NS from small scale to large scale. Traditional solvers struggle with large-scale instances due to prolonged computation times, especially with over 10,000 nodes. Therefore, no comparison was made with traditional algorithms such as LKH3 and HGS on instances ranging from 3,000 to 11,000 in scale. To our knowledge, our method currently represents state-of-the-art performance in solving large-scale VRPs.

Heuristics VS DAR. Compared to the basic greedy algorithm, on the Set-X instances, DAR reduced the gap from 21.03% to 5.66%, on the Set-XML instances from 19.64% to 5.20%, and on the Set-XXL instances from 13.08% to 10.82%. This demonstrates that besides the distance score based on our human expertise, the knowledge learned through NS learning still plays a key role in the generalization process, and these two parts cooperate well. Although the DAR method did not achieve the performance of LKH3 and HGS on Set-X and Set-XML instances, when facing new instances, the DAR method can effectively utilize GPU for parallel processing, which is particularly efficient for solving large-scale VRPs. In contrast, on Set-X instances, LKH-3 and HGS need to run for at least 16 minutes on an Intel Gold 6148 Skylake 2.4 GHz processor to achieve the aforementioned performance, while DAR only requires 0.39 seconds.

Baselines VS DAR. Compared to the baselines, DAR significantly outperforms AM and POMO. On Set-XXL instances, both AM and POMO exhibit noticeable performance degradation, with gaps exceeding 30%, while DAR remains stable at around 10%. This suggests that distance scores can effectively guide NS in large-scale generalization.

Transfer strategy VS DAR. Compared to the state-of-theart transfer strategy Omni-VRP, DAR shows improvements, indicating that the rational application of expert knowledge has more potential than knowledge transfer.

Ensemble strategy VS DAR. Compared to the state-ofthe-art integration strategy ELG, DAR outperforms ELG on Set-X instances (5.66% VS 5.92%), on Set-XML instances (5.20% VS 5.95%), and on Set-XXL instances (10.82% VS 16.08%). This indicates that directly using expert knowledge is more effective than learning expert knowledge in the process of generalizing from small to large scale.

Decomposition strategy VS DAR. On Set-XXL instances, compared to the latest decomposition strategies like TAM, TAM-AM, GLOP, and GLOP-LKH3, DAR's generalization performance does not show a significant decline and is advantageous among various strategies, demonstrating the robustness of the DAR method.

	Method	$\begin{array}{l} \text{Set-X(100 instances)} \\ 0.1k < N < \!\!1k \end{array}$	$\begin{array}{l} \text{Set-XML(35 instances)} \\ 0.1k < N < 5k \end{array}$	$\begin{array}{l} \text{Set-XXL(6 instances)} \\ 3k < N < \!\!11k \end{array}$
	BKS	0.00%	0.00%	0.00%
Heu	Greedy LKH3 HGS	21.03% 1.00% 0.11%	19.64% - 0.00%	13.08% -
NS	POMO Omni-VRP ELG DAR	8.31% 6.47% 5.92% 5.66 %	10.51% 10.60% 5.95% 5.20%	30.85% - 16.08% 10.82%

Table 1: Comparisons between DAR and greedy, LKH3, HGS, POMO, Omni-VRP, ELG on Set-X, Set-XML, and Set-XXL.

Method	Set-X(32 instances) 0.5k < N < 1k	$\begin{array}{l} \text{Set-XXL(6 instances)} \\ 3k < N < 11k \end{array}$
BKS	0.00%	0.00%
AM	24.65%	48.15%
TAM-AM	10.97%	30.07%
∽ TAM-LKH3	9.87%	22.50%
z _{GLOP}	-	19.75%
GLOP-LKH3	-	18.80%
DAR	5.27%	10.82%

Table 2: Comparisons between DAR and AM, TAM-AM, TAM-LKH3, GLOP, GLOP-LKH3 on Set-X and Set-XXL.

4.6 Generalized performance details of CVRPLib Set-XXL

To better understand the advantages of DAR and the limitations of existing NS, comparative experiments were set up against the greedy algorithm, baseline POMO, ensemble strategy ELG, and decomposition strategy GLOP. Table 3 displays the experimental details for different cases, including cost, gap, and time. The results show that DAR can effectively generalize to 6 different large-scale instances.

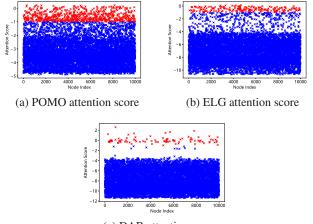
Greedy VS DAR. The DAR method outperforms the greedy algorithm (10.82% VS 13.08%), indicating that the knowledge learned by NS is effective, and the decision process is collaboratively accomplished by distance scores and attention scores. Apart from the DAR method, the existing NS does not surpass the traditional greedy algorithm in terms of performance on 6 large-scale Set-XXL instances, highlighting the significant limitations of the current NS. Notably, the ELG method, despite utilizing the concept of greediness, performs worse than the greedy algorithm (16.08% VS 13.08%), suggesting that the knowledge refined by NN might reduce the performance of the original expert knowledge.

POMO VS DAR. The POMO model exhibited a noticeable decline in generalization performance on instances like *Leuven2*, *Antwerp2*, and *Ghent1*, with gaps exceeding 30%. In contrast, our method showed stable performance across 6 large-scale Set-XXL instances. This suggests that the ability of NS to learn rules from small-scale instances and automatically generalize them to large-scale instances is limited, making the direct application of expert experience and prior knowledge crucial.

ELG VS DAR. In the cases of *Ghent1* and *Ghent2*, the gap for ELG was found to be 18.69% and 29.40%, respec-

Instance	Scale	BKS	Greedy		РОМО		ELG		GLOP			DAR					
			Cost	Gap	Time												
Leuven1	3k	192848	210855	9.34%	2s	227782	18.11%	7s	210672	9.24%	8s	225439	16.9%	2s	206866	7.27%	7s
Leuven2	4k	111395	133237	19.61%	3s	153489	37.79%	11s	130863	17.48%	13s	135679	21.8%	3s	129282	16.06%	12s
Antwerp1	6k	477277	522605	9.49%	7s	537165	12.55%	26s	513806	7.65%	31s	573924	20.3%	3s	509886	6.83%	28s
Antwerp2	7k	291350	336561	15.52%	9s	378942	30.06%	34s	333543	14.48%	40s	347871	19.4%	4s	327887	12.54%	36s
Ghent1	10k	469531	508384	8.27%	18s	720055	53.36%	79s	553702	18.69%	84s	564846	20.3%	5s	504399	7.43%	81s
Ghent2	11k	257748	299687	16.27%	22s	343374	33.22%	86s	333517	29.40%	99s	308782	19.8%	6s	295858	14.79%	90s
Average		299858	335221	13.08%	10s	393468	30.85%	41s	346184	16.08%	46s	359080	19.75%	4s	329029	10.82%	42s

Table 3: Detailed comparisons between DAR and greedy, POMO, ELG, GLOP on Set-XXL.



(c) DAR attention score

Figure 5: Case Ghent1 attention score.

tively, compared to DAR's 7.43% and 14.79%, indicating a significant performance degradation. This suggests that direct application of expert knowledge may more easily yield generalization from small to large scale compared to learning methods. Furthermore, as DAR does not add any additional network parameters, its average inference time on 6 large-scale Set-XXL instances is also faster than that of ELG.

GLOP VS DAR. GLOP, through its decomposition strategy, divides large-scale problems into smaller ones, each solved using NS. Although this reduces the solving time, it is prone to getting trapped in local optima. This results in an average gap of 19.75% on 6 large-scale Set-XXL instances, compared to only 10.82% for DAR.

4.7 DAR Visualization

To more intuitively demonstrate the impact of the DAR method on the attention scores of NS, we conducted a visual analysis on a specific VRP instance. Specifically, we chose the *Ghent1* instance from CVRPLib, which consists of 10,000 customer nodes and one depot node.

Figure 5 displays the distribution of attention scores during the first step decision-making of POMO, ELG, and DAR on the given instance. From Figure 5(a), it can be seen that the POMO model assigns a higher number of high scores to all candidate nodes at current time step, as indicated by the red points. This suggests that the POMO model struggles to distinguish the importance of different nodes, leading to the selection of incorrect or inefficient nodes. Figure 5(b) shows the ELG attention scores, which, although reduced in some high-scoring nodes compared to POMO, have a limited effect, and the phenomenon of dispersed attention still exists. In contrast, Figure 5(c) demonstrates that DAR allocates attention scores with clear differences to candidate nodes at each time step, alleviating the issue of dispersed attention, as indicated by the reduced number of red high-score nodes. This implies that DAR can utilize distance information to adjust attention scores, enabling NS to make more rational choices in large-scale decision spaces.

4.8 Ablation Study

Table 4 illustrates the impact of the hyperparameter K at various values (20, 50, 100) on the generalization of largescale problems. The results indicate that as the value of K increases, there is an improvement in generalization performance. By setting the number of neighbor nodes to 100, DAR can achieve an effective balance between local and global information during the generalization process from small scale to large scale in NS.

Instance	K = 20	K = 50	K = 100
Leuven1	7.99%	6.84%	7.27%
Leuven2	21.05%	16.17%	16.06%
Antwerp1	8.09%	6.92%	6.83%
Antwerp2	26.89%	13.41%	12.54%
Ghent 1	13.76%	7.73%	7.43%
Ghent2	41.04%	17.63%	14.79%
Set-X total avg.	6.60%	6.01%	5.66%
Set-XML avg.	7.85%	7.18%	5.20%
Set-XXL avg.	19.79%	11.62%	10.82%

Table 4: Empirical results of different neighbor node sizes.

5 Conclusion

In this paper, we investigate the generalization ability of NS in solving VRPs from small to large scales and identifies a key issue: the dispersion of attention scores. In light of this, we analyze two reasons leading to this issue and propose a DAR method to mitigate it. Experiments on the CVRPLib dataset show that the DAR method significantly outperforms existing NSs. Additionally, we find that despite the complex and advanced structures of NSs, their performance in largescale practical applications is not always superior to the basic greedy algorithm. This suggests that directly utilizing expert knowledge and prior information is a simple yet effective way to enhance the generalization performance of NSs, especially in facing large-scale and complex VRPs.

In future research, we aim to further enhance the generalization ability of NSs from two aspects. First, advanced training methods or encoding scheme should be studied to solve the dispersion of attention score in essence. Moreover, we will consider other effective ways to incorporate more expert knowledge or heuristics.

References

- [Accorsi and Vigo, 2021] Luca Accorsi and Daniele Vigo. A fast and scalable heuristic for the solution of large-scale capacitated vehicle routing problems. *Transportation Science*, 55(4):832–856, 2021.
- [Arnold et al., 2019] Florian Arnold, Michel Gendreau, and Kenneth Sörensen. Efficiently solving very large-scale routing problems. Computers & operations research, 107:32–42, 2019.
- [Barrett *et al.*, 2020] Thomas Barrett, William Clements, Jakob Foerster, and Alex Lvovsky. Exploratory combinatorial optimization with reinforcement learning. In *Proceedings of the AAAI conference on artificial intelligence*, volume 34, pages 3243–3250, 2020.
- [Bello *et al.*, 2016] Irwan Bello, Hieu Pham, Quoc V Le, Mohammad Norouzi, and Samy Bengio. Neural combinatorial optimization with reinforcement learning. *arXiv preprint arXiv:1611.09940*, 2016.
- [Bengio *et al.*, 2021] Yoshua Bengio, Andrea Lodi, and Antoine Prouvost. Machine learning for combinatorial optimization: a methodological tour d'horizon. *European Journal of Operational Research*, 290(2):405–421, 2021.
- [Berto *et al.*, 2023] Federico Berto, Chuanbo Hua, Junyoung Park, Minsu Kim, Hyeonah Kim, Jiwoo Son, Haeyeon Kim, Joungho Kim, and Jinkyoo Park. Rl4co: an extensive reinforcement learning for combinatorial optimization benchmark. *arXiv preprint arXiv:2306.17100*, 2023.
- [Bi et al., 2022] Jieyi Bi, Yining Ma, Jiahai Wang, Zhiguang Cao, Jinbiao Chen, Yuan Sun, and Yeow Meng Chee. Learning generalizable models for vehicle routing problems via knowledge distillation. Advances in Neural Information Processing Systems, 35:31226–31238, 2022.
- [Bresson and Laurent, 2021] Xavier Bresson and Thomas Laurent. The transformer network for the traveling salesman problem. *arXiv preprint arXiv:2103.03012*, 2021.
- [Chen and Tian, 2019] Xinyun Chen and Yuandong Tian. Learning to perform local rewriting for combinatorial optimization. *Advances in Neural Information Processing Systems*, 32:6281–6292, 2019.
- [Choo et al., 2022] Jinho Choo, Yeong-Dae Kwon, Jihoon Kim, Jeongwoo Jae, André Hottung, Kevin Tierney, and Youngjune Gwon. Simulation-guided beam search for neural combinatorial optimization. Advances in Neural Information Processing Systems, 35:8760–8772, 2022.

- [Drakulic *et al.*, 2023] Darko Drakulic, Sofia Michel, Florian Mai, Arnaud Sors, and Jean-Marc Andreoli. Bq-nco: Bisimulation quotienting for generalizable neural combinatorial optimization. *arXiv preprint arXiv:2301.03313*, 2023.
- [Fu *et al.*, 2021] Zhang-Hua Fu, Kai-Bin Qiu, and Hongyuan Zha. Generalize a small pre-trained model to arbitrarily large tsp instances. In *Proceedings of the AAAI conference on artificial intelligence*, volume 35, pages 7474–7482, 2021.
- [Gao *et al.*, 2023] Chengrui Gao, Haopu Shang, Ke Xue, Dong Li, and Chao Qian. Towards generalizable neural solvers for vehicle routing problems via ensemble with transferrable local policy. *arXiv preprint arXiv*:2308.14104, 2023.
- [Helsgaun, 2017] Keld Helsgaun. An extension of the lin-kernighan-helsgaun tsp solver for constrained traveling salesman and vehicle routing problems. *Roskilde: Roskilde University*, 12, 2017.
- [Hottung *et al.*, 2021] André Hottung, Yeong-Dae Kwon, and Kevin Tierney. Efficient active search for combinatorial optimization problems. *arXiv preprint arXiv*:2106.05126, 2021.
- [Hou *et al.*, 2022] Qingchun Hou, Jingwei Yang, Yiqiang Su, Xiaoqing Wang, and Yuming Deng. Generalize learned heuristics to solve large-scale vehicle routing problems in real-time. In *The Eleventh International Conference on Learning Representations*, 2022.
- [Jiang *et al.*, 2023a] Yuan Jiang, Zhiguang Cao, Yaoxin Wu, Wen Song, and Jie Zhang. Ensemble-based deep reinforcement learning for vehicle routing problems under distribution shift. In *Thirty-seventh Conference on Neural Information Processing Systems*, 2023.
- [Jiang et al., 2023b] Yuan Jiang, Zhiguang Cao, Yaoxin Wu, and Jie Zhang. Multi-view graph contrastive learning for solving vehicle routing problems. In *Proceedings of the Thirty-Ninth Conference on Uncertainty in Artificial Intelligence*, volume 216, pages 984–994, 2023.
- [Jin *et al.*, 2023] Yan Jin, Yuandong Ding, Xuanhao Pan, Kun He, Li Zhao, Tao Qin, Lei Song, and Jiang Bian. Pointerformer: deep reinforced multi-pointer transformer for the traveling salesman problem. *arXiv preprint arXiv*:2304.09407, 2023.
- [Khalil *et al.*, 2017] Elias Khalil, Hanjun Dai, Yuyu Zhang, Bistra Dilkina, and Le Song. Learning combinatorial optimization algorithms over graphs. *Advances in neural information processing systems*, 30:6351–6361, 2017.
- [Kim et al., 2021] Minsu Kim, Jinkyoo Park, et al. Learning collaborative policies to solve np-hard routing problems. Advances in Neural Information Processing Systems, 34:10418–10430, 2021.
- [Kim et al., 2022] Minsu Kim, Junyoung Park, and Jinkyoo Park. Sym-nco: Leveraging symmetricity for neural combinatorial optimization. Advances in Neural Information Processing Systems, 35:1936–1949, 2022.

- [Konstantakopoulos et al., 2020] Grigorios D Konstantakopoulos, Sotiris P Gayialis, and Evripidis P Kechagias. Vehicle routing problem and related algorithms for logistics distribution: A literature review and classification. Operational research, pages 1–30, 2020.
- [Kool *et al.*, 2018] Wouter Kool, Herke Van Hoof, and Max Welling. Attention, learn to solve routing problems! *arXiv* preprint arXiv:1803.08475, 2018.
- [Kwon et al., 2020] Yeong-Dae Kwon, Jinho Choo, Byoungjip Kim, Iljoo Yoon, Youngjune Gwon, and Seungjai Min. Pomo: Policy optimization with multiple optima for reinforcement learning. Advances in Neural Information Processing Systems, 33:21188–21198, 2020.
- [Li et al., 2021] Sirui Li, Zhongxia Yan, and Cathy Wu. Learning to delegate for large-scale vehicle routing. *Advances in Neural Information Processing Systems*, 34:26198–26211, 2021.
- [Li *et al.*, 2023] Yang Li, Jinpei Guo, Runzhong Wang, and Junchi Yan. From distribution learning in training to gradient search in testing for combinatorial optimization. In *Advances in Neural Information Processing Systems*, 2023.
- [Liu *et al.*, 2023] Shengcai Liu, Yu Zhang, Ke Tang, and Xin Yao. How good is neural combinatorial optimization? a systematic evaluation on the traveling salesman problem. *IEEE Computational Intelligence Magazine*, 18(3):14–28, 2023.
- [Luo *et al.*, 2023] Fu Luo, Xi Lin, Fei Liu, Qingfu Zhang, and Zhenkun Wang. Neural combinatorial optimization with heavy decoder: Toward large scale generalization. *arXiv preprint arXiv:2310.07985*, 2023.
- [Lyu *et al.*, 2023] Wenjun Lyu, Haotian Wang, Yiwei Song, Yunhuai Liu, Tian He, and Desheng Zhang. A predictionand-scheduling framework for efficient order transfer in logistics. In *Proceedings of the Thirty-Second International Joint Conference on Artificial Intelligence*, pages 6130–6137, 2023.
- [Ma et al., 2021] Yining Ma, Jingwen Li, Zhiguang Cao, Wen Song, Le Zhang, Zhenghua Chen, and Jing Tang. Learning to iteratively solve routing problems with dualaspect collaborative transformer. *Advances in Neural Information Processing Systems*, 34:11096–11107, 2021.
- [Mor and Speranza, 2022] Andrea Mor and Maria Grazia Speranza. Vehicle routing problems over time: a survey. *Annals of Operations Research*, 314(1):255–275, 2022.
- [Pan et al., 2023] Xuanhao Pan, Yan Jin, Yuandong Ding, Mingxiao Feng, Li Zhao, Lei Song, and Jiang Bian. H-tsp: Hierarchically solving the large-scale travelling salesman problem. arXiv preprint arXiv:2304.09395, 2023.
- [Uchoa *et al.*, 2017] Eduardo Uchoa, Diego Pecin, Artur Pessoa, Marcus Poggi, Thibaut Vidal, and Anand Subramanian. New benchmark instances for the capacitated vehicle routing problem. *European Journal of Operational Research*, 257(3):845–858, 2017.
- [Vaswani et al., 2017] Ashish Vaswani, Noam Shazeer, Niki Parmar, Jakob Uszkoreit, Llion Jones, Aidan N Gomez,

Łukasz Kaiser, and Illia Polosukhin. Attention is all you need. *Advances in neural information processing systems*, 30:6000–6010, 2017.

- [Vidal, 2022] Thibaut Vidal. Hybrid genetic search for the cvrp: Open-source implementation and swap* neighborhood. Computers & Operations Research, 140:105643, 2022.
- [Vinyals et al., 2015] Oriol Vinyals, Meire Fortunato, and Navdeep Jaitly. Pointer networks. Advances in neural information processing systems, 28:2692–2700, 2015.
- [Williams, 1992] Ronald J Williams. Simple statistical gradient-following algorithms for connectionist reinforcement learning. *Machine learning*, 8:229–256, 1992.
- [Wu et al., 2021] Yaoxin Wu, Wen Song, Zhiguang Cao, Jie Zhang, and Andrew Lim. Learning improvement heuristics for solving routing problems. *IEEE transactions on neural networks and learning systems*, 33(9):5057–5069, 2021.
- [Ye *et al.*, 2023] Haoran Ye, Jiarui Wang, Helan Liang, Zhiguang Cao, Yong Li, and Fanzhang Li. Glop: Learning global partition and local construction for solving large-scale routing problems in real-time. *arXiv preprint arXiv*:2312.08224, 2023.
- [Zhang et al., 2023] Dongxiang Zhang, Ziyang Xiao, Yuan Wang, Mingli Song, and Gang Chen. Neural tsp solver with progressive distillation. In Proceedings of the AAAI Conference on Artificial Intelligence, volume 37, pages 12147–12154, 2023.
- [Zhou *et al.*, 2023] Jianan Zhou, Yaoxin Wu, Wen Song, Zhiguang Cao, and Jie Zhang. Towards omnigeneralizable neural methods for vehicle routing problems. *arXiv preprint arXiv:2305.19587*, 2023.
- [Zong et al., 2022] Zefang Zong, Hansen Wang, Jingwei Wang, Meng Zheng, and Yong Li. Rbg: Hierarchically solving large-scale routing problems in logistic systems via reinforcement learning. In Proceedings of the 28th ACM SIGKDD Conference on Knowledge Discovery and Data Mining, pages 4648–4658, 2022.