Gravitational-wave imprints of non-convex dynamics in binary neutron star mergers

Giuseppe Rivieccio ^(a), ¹ Davide Guerra ^(a), ¹ Milton Ruiz ^(a), ¹ and José A. Font ^(a), ²

¹Departament d'Astronomia i Astrofísica, Universitat de València,

C/ Dr Moliner 50, 46100, Burjassot (València), Spain

²Observatori Astronòmic, Universitat de València, C/ Catedrático José Beltrán 2, 46980, Paterna (València), Spain

(Dated: today)

Explaining gravitational-wave (GW) observations of binary neutron star (BNS) mergers requires an understanding of matter beyond nuclear saturation density. Our current knowledge of the properties of high-density matter relies on electromagnetic and GW observations, nuclear physics experiments, and general relativistic numerical simulations. In this paper we perform numerical-relativity simulations of BNS mergers subject to non-convex dynamics, allowing for the appearance of expansive shock waves and compressive rarefactions. Using a phenomenological non-convex equation of state we identify observable imprints on the GW spectra of the remnant. In particular, we find that non-convexity induces a significant shift in the quasi-universal relation between the peak frequency of the dominant mode and the tidal deformability (of order $\Delta f_{\text{peak}} \gtrsim 380 \,\text{Hz}$) with respect to that of binaries with convex (regular) dynamics. Similar shifts have been reported in the literature, attributed however to first-order phase transitions from nuclear/hadronic matter to deconfined quark matter. We argue that the ultimate origin of the frequency shifts is to be found in the presence of anomalous, non-convex dynamics in the binary remnant.

I. INTRODUCTION

Gravitational waves (GWs) from binary neutron star (BNS) mergers encode key information about the nature of matter above nuclear saturation density $(n_0 = 0.15 \pm 0.01 \, \text{fm}^{-3})$. Following merger, the bulk of the GW energy is emitted and reaches values of $\sim 0.1 M_{\odot} c^2$ [1]. This energy is emitted at frequencies $\gtrsim 2\,\mathrm{kHz}$ and would be observable with the third-generation detectors Einstein Telescope and Cosmic Explorer [2–4]. The GW spectrum is directly linked to properties of NS [5] and can be used to impose tight constraints on the equation of state (EoS), complementary to those from electromagnetic (EM) observations and heavy-ion experiments [6– 8]. These constraints can in turn be used to infer a number of key properties of a NS, as e.g. the mass-radius relationship, the tidal deformability, or the moment of inertia. In particular, numerical work has shown that the GW spectra of the remnant is characterized by the presence of distinctive peaks associated with different oscillation modes (see e.g. [9, 10] and references therein). The frequencies of various such modes, e.g. the peak frequency at merger f_{peak} and the quadrupolar mode frequency f_2 , have been found to be related quasiuniversally with the tidal deformability parameter Λ characterising the quadrupolar deformability of an isolated NS.

Numerical relativity simulations of BNS mergers have also revealed that following merger the temperature inside the densest parts of the binary remnant remains below $T \lesssim$ 10 MeV, while hot patches of matter with $T \gtrsim 50$ MeV eventually appear, triggering the formation of a hot annulus (see e.g. [11–14]). Through angular momentum transport, matter in the outer region of the system gains enough rotational energy to be ejected, while the inner part contracts to form a central core, which may undergo a transition to quarkgluon plasma or other exotic states [15–17]. It has also been shown (see e.g. [18–20]) that particle production such as hyperons, a process that becomes relevant as the temperature increases, can trigger a substantial drop in the thermal pressure of the binary remnant. Although there have been considerable efforts into the theoretical understanding of the EoS beyond nuclear saturation density, systematic calculations of matter properties at densities larger than n_0 based on quantum chromodynamics (QCD) are still not possible. Therefore, many properties of phase transitions remain unclear, e.g. the threshold temperature or the densities at which the system undergoes a phase transition are unknown [21]. So far, QCD calculations assuming a vanishing baryonic chemical potential μ predict that a smooth crossover transition will take place at a temperature of $T = 154 \pm 9 \,\mathrm{MeV}$ [22–24]. Unfortunately, at $\mu \neq 0$ only perturbative calculation or phenomenological QCD models exist [25–27], and they are not, in particular, applicable in regions of first-order phase transitions.

The possible appearance of phase transitions from nuclear hadronic matter into quark-gluon plasma or into matter phases containing exotic particles (e.g. hyperons) in BNS mergers may modify the stability, dynamics and final fate of the remnant, and thus the associated GW signal. Numerical studies have sought to identify the imprints of the first-order hadronquark phase transition on the GWs (see e.g. [16, 21, 28–31]). In particular, the BNS merger simulations of [21, 29] showed that if the remnant undergoes a strong first-order phase transition to deconfined quarks, the dominant GW frequency at merger f_{peak} exhibits a significant deviation from a quasiuniversal (i.e. EoS-insensitive) relation with the tidal deformability Λ , an effect that could be observationally identified. We note that phase transitions soften¹ the EoS at merger, which potentially can modify the ejecta properties and, hence, any EM counterpart [16, 28, 29, 32].

Physical processes involving high-density matter where the system undergoes a phase transition to exotic states also affect

¹ In a NS modeled with a stiff (soft) EoS the pressure increases promptly with density. Hence, its core is relatively resistant (susceptible) to compression giving rise to stars with larger (smaller) radii.

the monotonic increase of the speed of sound with density. In particular, at densities above n_0 monotonicity is lost [22– 24, 33–39]. The non-monotonicity of the sound speed can also result from the behaviour of the adiabatic index at such densities [40]. The speed of sound is closely related to the so-called *convexity* of the EoS. Namely, the convexity of a thermodynamical system is determined by the sign of the socalled *fundamental derivative* \mathcal{G} on the p-V plane [41, 42], a quantity directly connected to the derivative of the speed of sound. Here p and $V = \rho_0^{-1}$ are the pressure and the specific volume, respectively, with ρ_0 the rest-mass density. When $\mathcal{G} > 0$ isentropes on the p - V plane are convex and the dynamics of the system involves compressive shocks and expansive rarefaction waves [43]. Such physical systems are said to be convex. By contrast, when $\mathcal{G} < 0$ the dynamics becomes "anomalous", involving expansive shocks and compressive rarefaction waves, and the system is said to be nonconvex.

In the presence of phase transitions to exotic components, the fundamental derivative can indeed be negative, implying that the EoS should be non-convex in that regime. This would lead to non-convex, atypical dynamics. In particular, at the phase transition the fundamental derivative is discontinuous, i.e. in the continuous limit there is a single point along an isentrope where $\mathcal{G} < 0$. However, state-of-the-art numerical simulations of BNS mergers employ microphysical, finitetemperature EoS tables constructed using data from observations and nuclear physics [44–46]. Because of the *discrete* nature of the tables, it is unlikely that tabulated points coincided with the locus of the discontinuity of the fundamental derivative which may cause non-convex behaviour to spread spuriously along neighboring points. Besides, finite difference derivatives of the thermodynamical variables may also induce spurious oscillations in \mathcal{G} , artificially triggering nonconvex dynamics in a finite region. An example of numerical loss of convexity associated with insufficient thermodynamic discretization of some tabulated EoS when the adiabatic index is non-constant was reported in [47].

Studies of non-convex, relativistic fluid dynamics and magnetohydrodynamics (MHD) have been presented in [48-54]. Particularly relevant for the topic discussed in this paper are the results reported in [50, 51, 53]. In particular [51] probed the effects of a non-convex EoS on the dynamics of both spherically-symmetric and uniformly-rotating NS undergoing gravitational collapse to black holes (BHs). The stars were evolved assuming a phenomenological Γ -law EoS first proposed in [50] for which the adiabatic index Γ depends on the rest-mass density in a way which leads to $\mathcal{G} < 0$ in some regions of the rest-mass density distribution. The results of [51] showed that a non-convex EoS has a major effect on the dynamics of gravitational collapse, accelerating the onset of the collapse and leaving distinctive imprints on the GW signal, as compared to the case of a convex dynamics. Moreover, [51] suggested that to properly capture the transition from nuclear matter to exotic matter states, EoS tables should be more densely populated with nodal points along regions where the fundamental derivative displays large variations, specially when these variations drive negative values of

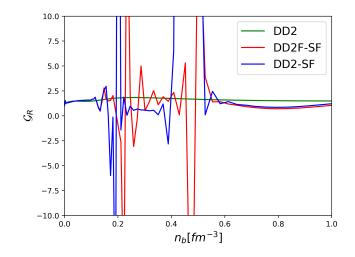


FIG. 1: Relativistic fundamental derivative \mathcal{G}_R as a function of baryon density n_b for a few selected EoS with (DD2F-SF and DD2-SF) and without (DD2) a first-order hadron-quark phase transition.

 \mathcal{G} . We also note that [51] pointed out that convexity across phase transitions may occasionally be recovered numerically if the singularities in the Gibbs or Helmholtz free energies are removable. Thermodynamic consistency requires the Gibbs free energy to be a jointly concave function. This requirement can be imposed by convolving the Gibbs free energy with a non-negative smoothing function, which smoothes out singularities along phase transitions [41]. Recently, an analytic model for tabulated EoS that focuses on the modelling of phase transitions through a thermodynamically adaptive piecewise-polytropic approximation has been reported [53]. This method is able to reproduce the non-convex behavior of several nuclear EoS.

In this work we analyze the possible repercussion the use of a non-convex EoS may have on the dynamics of BNS mergers, focusing in particular on the evolution of the postmerger remnant. These astrophysical systems offer a perfect framework to study the impact of non-convex thermodynamics on their (hydro) dynamics, as they are characterized by the presence of high-density regions (above nuclear saturation density) where the dynamics may become non-convex. Moreover, they also allow to investigate the potential influence of non-convex effects on multi-messenger observables such as GW and EM waves. Here, we perform a numericalrelativity survey of BNS mergers in quasi-circular orbit that merge and form a transient remnant. The stars are assumed to be irrotational and are modeled using piecewise-polytropic representations of different microphysical, nuclear EoSs. The effects of non-convex thermodynamics in the BNS mergers are incorporated using the same phenomenological EoS employed in [50, 51], i.e. a Γ -law EoS allowing for shock heating. Following [50] we assume that the adiabatic index Γ is not constant but depends on the rest-mass density (see below). This allows us to mimic some key features of tabulated, nuclear-matter EoS such as the non-monotonic dependence of the speed of sound (or the adiabatic index) with the rest-mass density [55] and, thus, the appearance of non-convex dynamics. We find that the use of a non-convex EoS does influence the post-merger dynamics in a significant way. In particular, non-convex dynamics can strongly impact the frequency of the peak first visible in the GW spectra right after merger, f_{peak} . Depending on the parameters of our EoS, deviations from a $\Lambda - f_{\rm peak}$ quasi-universal relation can be in magnitude as large as $\Delta f_{\text{peak}} \geq 380 \,\text{Hz}$ with respect to that of binaries with pure convex evolution. Such frequency shifts are reminiscent of the results reported by [21, 29], where they were attributed as due to a strong first-order phase transitions from nuclear/hadronic matter to deconfined quark matter. We argue that the explanation for the observed frequency shift is to be found in the presence of anomalous, non-convex dynamics in the binary remnant. Our explanation does not exclude the interpretation of the shifts as due to a first-order phase transition, as the dynamics is indeed non-convex there. The explanation based on the existence of a first-order phase transition can be regarded as a particular manifestation of a more general reason, namely the possible non-monotone behaviour of the EoS of NSs above nuclear saturation density.

The rest of the paper is organized as follows: Section II presents a brief summary of non-convex thermodynamics and of the phenomenological EoS used in this study. The description of the numerical methods employed in the simulations of BNS mergers, including also the initial data and the grid structure, are given in Sections III A and III B. We present our results in Section IV and summarize our findings and conclusions in Section V. Finally, Appendix A gathers further evidence from additional simulations to validate our main findings.

II. NON-CONVEX THERMODYNAMICS AND EOS

The study of the physical properties of BNS merger remnants requires of the understanding of the EoS at densities typically higher than nuclear saturation density. As discussed above, at such densities the system may develop non-convex dynamics. In the following, we summarize key properties of non-convex dynamics, referring the reader to [50, 51] for further details.

The convexity properties of Newtonian hydrodynamical flows is determined by the EoS through the concept of the fundamental derivative [43, 56, 57] defined as

$$\mathcal{G} \equiv -\frac{1}{2} V \frac{\frac{\partial^2 p}{\partial V^2} \Big|_s}{\frac{\partial p}{\partial V} \Big|_s}, \qquad (1)$$

with *s* being the specific entropy. A change in the sign of the fundamental derivative measures the convexity of the isentropes on the p - V plane. When $\mathcal{G} > 0$ the system is convex and its dynamics involves expansive rarefaction waves and compressive shocks. This is the usual regime in which many astrophysical scenarios develop. By contrast, when $\mathcal{G} < 0$ the system is non-convex and its (anomalous) dynamics involves compressive rarefaction waves and expansive shocks. This non-standard behavior has been experimentally observed in

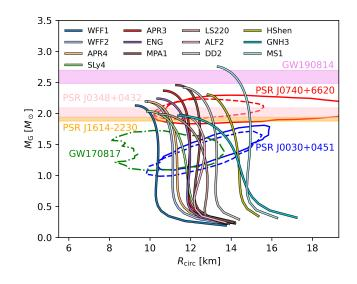


FIG. 2: Gravitational mass M_G vs circumferential radius $R_{\rm circ}$ for all the EoSs listed in Table I along with the observational NS mass constraints within 95% confidence levels from the measurements of pulsars from NICER/XMM-Newton [60–62], and the BNS observations from the LIGO/Virgo/KAGRA collaboration [63, 64].

transonic and mildly supersonic fluids [58, 59]. Fluids attaining negative values of the fundamental derivative are called Bethe-Zel'dovich-Thompson fluids, after [43, 56, 57].

Following [41, 50], the speed of sound c_s can be related to the fundamental derivative as

$$\mathcal{G} = 1 + \left. \frac{\partial \ln c_s}{\partial \ln \rho_0} \right|_s \,. \tag{2}$$

Therefore, the fundamental derivative becomes negative when $\partial \ln c_s / \partial \ln \rho_0 |_s < -1$. A generalized fundamental derivative for *relativistic* fluids was found in [48], given by

$$\mathcal{G}_R = \mathcal{G} - \frac{3}{2} c_{s(R)}^2 \,, \tag{3}$$

where $c_{s(R)}$ is the relativistic speed of sound that can be related to c_s through $c_s^2 = h c_{s(R)}^2$ where $h = 1 + \epsilon + p/\rho_0$ is the specific enthalpy and ϵ is the specific internal energy density.

Fig. 1 displays the relativistic fundamental derivative for a set of selected EoS from the CompOSE database [65] as a function of baryon density n_b . EoS DD2F-SF and DD2-SF include a phase transition to hadron-quark matter while EoS DD2 does not. The presence of the phase transition induces the loss of monotonicity of the speed of sound which, subsequently, triggers the loss of convexity. Indeed, at densities where the EoS suffers a phase transition, the relativistic fundamental derivative \mathcal{G}_R (as well as the Newtonian one) becomes negative. Notice that, as pointed out in [51], the oscillating behavior in \mathcal{G}_R is a numerical artifact due to the computation of the fundamental derivative using a discrete EoS table. This causes the non-convex behaviour to spread spuriously along neighboring points.

TABLE I: Summary of the initial properties of the BNS configurations. We list the EoS, the gravitational mass $M[M_{\odot}]$, the compactness $C \equiv M/R_{\rm eq}$ and the tidal deformability $\Lambda = (2/3)\kappa_2 C^{-5}$ for each individual star. Here $R_{\rm eq}$ is the equatorial coordinate radius, and κ_2 is the second Love number. The ADM mass $M_{\rm ADM}[M_{\odot}]$, the ADM angular momentum $J_{\rm ADM}[M_{\odot}^2]$, the angular velocity $\Omega[\rm krad/s]$, for an initial binary coordinate separation of $\sim 44.3 \,\rm km$, and the initial maximum value of the rest-mass of the system $\rho_{0,\rm max}[\rm g\,cm^{-3}]$. In all cases the NS has a rest-mass $M_0 = 1.4 M_{\odot}$.

EOS	M	\mathcal{C}	Λ	$M_{\rm ADM}$	$J_{\rm ADM}$	Ω	$ ho_{0,\max}$
WFF1	1.26	0.18	406.07	2.50	6.45	1.76	$10^{15.01}$
WFF2	1.27	0.17	1115.06	2.52	6.54	1.76	$10^{14.90}$
APR4	1.28	0.17	440.75	2.52	6.56	1.77	$10^{14.93}$
SLy4	1.28	0.16	511.70	2.54	6.62	1.77	$10^{14.93}$
APR3	1.28	0.16	620.00	2.53	6.61	1.77	$10^{14.86}$
ENG	1.28	0.16	636.35	2.53	6.60	1.77	$10^{14.87}$
MPA1	1.28	0.15	784.52	2.54	6.64	1.77	$10^{14.81}$
LS220	1.29	0.15	899.05	2.55	6.69	1.77	$10^{14.84}$
ALF2	1.29	0.15	941.42	2.54	6.66	1.77	$10^{14.79}$
DD2	1.29	0.13	1113.92	2.56	6.73	1.78	$10^{14.76}$
HShen	1.30	0.14	1633.24	2.58	6.82	1.78	$10^{14.69}$
GNH3	1.30	0.13	1371.15	2.58	6.81	1.78	$10^{14.77}$
MS1	1.30	0.13	2020.75	2.58	6.83	1.79	$10^{14.63}$

Using the above definitions, the effects of a non-convex EoS on the stability and dynamics of isolated NS were probed in [51] employing a phenomenological Gaussian Γ -law (GGL) EoS $p = (\Gamma - 1) \rho_0 \epsilon$. Here Γ is an effective thermal index that, to mimic its dependency on the nucleon effective mass for densities above half nuclear saturation [55], is given by [50]

$$\Gamma = \Gamma_{\rm th} + (\Gamma_1 - \Gamma_{\rm th}) \exp\left[-\frac{(\rho_0 - \rho_1)^2}{\Sigma^2}\right],\qquad(4)$$

where $\Gamma_{\rm th}$, Γ_1 , ρ_1 , and Σ are free constant parameters. The results reported by [51] indicate that a non-convex dynamics can accelerate the onset of the collapse of the NS to a BH with respect to that of a convex dynamics. Non-convexity also leaves an imprint on the GW signal, amplifying the amplitude of the GWs emitted by the collapsing star. The maximum amplitude is about twice as large as in the convex case. These imprints are large enough to be detectable by third-generation, ground-based detectors.

III. NUMERICAL SETUP FOR NON-CONVEX BNS MERGER SIMULATIONS

A. Initial data

We consider BNS configurations in quasi-equilibrium circular orbits that inspiral, merge and form dynamical stable remnants lasting more than $\gtrsim 15 \,\mathrm{ms}$. The binaries consist of

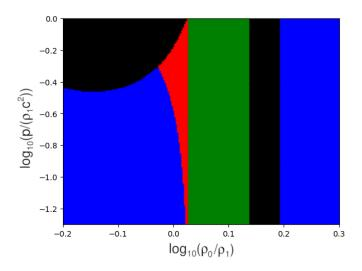


FIG. 3: Convexity behavior of the GGL EoS for the canonical values of the free parameters used in our simulations. We set $\Gamma_{\rm th} = 1.8$ (as in typical BNS simulations; see e.g. [14, 66, 67]), $\Gamma_1 = 3.0$, $\rho_1 =$ 9.1×10^{14} g cm⁻³, and $\Sigma = 0.35\rho_1$. The blue area corresponds to the region of the parameter space where the EoS is convex (i.e. $\mathcal{G} > 0$ and $\mathcal{G}_R > 0$). The green region corresponds to the region where $\mathcal{G} < 0$ (and thus $\mathcal{G}_R < 0$), i.e. the EoS is non-convex. The red area is the relativistic non-convex region (i.e. $\mathcal{G} > 0$ and $\mathcal{G}_R < 0$). Noncausal regions are displayed in black.

two identical irrotational NS modeled by a piecewise polytropic representation of (several) nuclear EoS using seven pieces as in [68]. The initial data are computed using the LORENE code [69-71]. The initial coordinate separation of the binary is $\sim 44.3\,\mathrm{km}$, and the rest-mass of each NS is $M_0 = 1.4 M_{\odot}$. The initial properties of our binaries are summarized in Table I. These representative EoSs broadly satisfy the current observational constraints on NS masses and radii (see Fig. 2). For instance, all EoSs predict that the maximum (gravitational) mass configuration of an isolated spherical star is larger than $2M_{\odot}$, consistent with: i) $M_{\rm sph}^{\rm max} > 2.072^{+0.067}_{-0.066} M_{\odot}$ from the NICER and XMM analysis of PSR J0740+6620 [61]; ii) $M_{\rm sph}^{\rm max} > 2.01^{+0.017}_{-0.017} M_{\odot}$ from the NANOGrav analysis of PSR J1614-2230 [60]; iii) $M_{\rm sph}^{\rm max}>2.01^{+0.14}_{-0.14}M_{\odot}$ from the pulsar timing analysis of PSR J0348+0432 [72]; and $M_{\rm sph}^{\rm max} > 2.14^{+0.20}_{-0.18} M_{\odot}$ from the NANOGrav and the Green Bank Telescope [73]. However, the LIGO/Virgo/KAGRA analysis of GW170817 predicts that the tidal deformability of a $1.4 M_{\odot}$ NS is $\Lambda_{1.4} = 190^{+390}_{-120}$ at the 90% credible level [74], and hence only a few EoSs in Table I satisfy this constraint. Also note that the constraints imposed by LIGOScientific:2020zkf are more uncertain as there is not complete confirmation that the secondary of this compact binary coalescence is actually a NS [64]. We stress that we consider these EoSs because, as shown in Fig. 2, they span a large range of NS central rest-mass densities, radii and maximum gravitational masses for irrotational NSs, allowing us to probe the impact of a non-convex dynamics on the GW spectrum of BNS mergers.

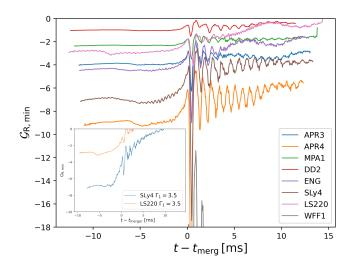


FIG. 4: Minimum value of the relativistic fundamental derivative \mathcal{G}_R vs coordinate time for some selected EoSs, evolved with the GGL EoS setting $\Gamma_1 = 3.0$ (see Table II). The inset displays the evolution of \mathcal{G}_R for two configurations evolved with $\Gamma_1 = 3.5$. Notice that the coordinate time has been shifted to the merger time.

B. Simulations

Much of the numerical approach employed here has been extensively discussed in previous work (see e.g. [75, 76]). Therefore, in the following we only summarize the basic aspects, referring the reader to those references for further details and code tests.

1. Evolution

We carry out the simulations employing the welltested, publicly available IllinoisGRMHD code [75, 76] embedded in the Einstein Toolkit infrastructure [77], employing the Carpet code [78] for the moving-box mesh capability. The code evolves the Baumgarte-Shapiro-Shibata-Nakamura (BSSN) equations for the spacetime fields [79, 80] coupled with puncture gauge conditions cast in first-order form. We use fourth-order spatial stencils. We set the damping coefficient appearing in the shift condition to $1/M_{ADM}$. Fifth-order Kreiss-Oliger dissipation [81] is also added in the BSSN evolution equations. The IllinoisGRMHD code evolves the matter fields using the equations of ideal, general-relativistic MHD, which are cast in a conservative scheme using the Valencia formulation [82-84], via a high-resolution shock-capturing (HRSC) technique [76] that employs the piecewise parabolic method (PPM) [85] coupled to the Harten, Lax, and van Leer (HLL) approximate Riemann solver [86]. The time integration is performed via the method of lines using a fourth-order accurate, Runge-Kutta integration scheme with a Courant-Friedrichs-Lewy factor of 0.45.

We notice that, if the approximate Riemann solver for the system of hydrodynamics equations closed with a non-convex EoS induces enough numerical viscosity to allow the formation of compound waves, then the resulting numerical scheme is stable (see e.g. [87–89]). In particular, the use of the HLL solver allows us to resolve compound waves [50].

2. Grid structure

In all simulations we use three sets of nested refinement boxes centered on each star and on the center of mass of the binary. Each of them contains six boxes that differ in size and in resolution by factors of two. When two boxes overlap they are replaced by a common box centered on the center of mass of the BNS. The finest box around the NS has a half-side length of $1.25 R_{\rm NS}$, where $R_{\rm NS}$ is the radius of the NS. The finest level has a resolution of $\sim 220 \,\mathrm{m}$ and resolves the star by $\sim 45 \,\mathrm{grid}$ point across its radius. We place the outer boundary at $\sim 1600 \,\mathrm{km}$.

3. EoS for the dynamical evolution

The cold EoS listed in Table I are adequate to model the NS prior to merger. However, during merger considerable shock heating increases the internal energy and temperature to values over 10 MeV. Such high temperatures provide additional pressure support that may alter the structure and evolution of the remnant. To account for this and following common practice, we adopt an EoS that has both a thermal and a cold contribution. The total pressure can be expressed as

$$p = p_{\rm th} + p_{\rm cold} \,, \tag{5}$$

where $p_{\text{cold}} = \kappa_i \rho_0^{\Gamma_i}$, with κ_i and Γ_i the corresponding polytropic constant and the polytropic exponent in the rest-mass density range $\rho_{0,i-1} \leq \rho_0 \leq \rho_{0,i}$, respectively (see e.g. [68]), and the thermal pressure is given by

$$p_{\rm th} = (\Gamma - 1) \,\rho_0 \left(\epsilon - \epsilon_{\rm cold}\right),\tag{6}$$

where

$$\epsilon_{\rm cold} = -\int p_{\rm cold} \, d(1/\rho_0) \,. \tag{7}$$

Following [50, 51], in order to incorporate non-convex thermodynamics in the evolution of the BNS initial data we employ the phenomenological GGL EoS. Therefore, the effective thermal index Γ given by Eq. (4) is used in the thermal part of the pressure, Eq. (6). For comparison purposes with our previous simulations in [67] we set $\Gamma_{\rm th} = 1.8$. The other three parameters of the GGL EoS are chosen such as the resulting EoS is causal, i.e. the speed of sound $c_{s(R)} < 1$. In particular, we set $\rho_1 = 9.1 \times 10^{14} \, {\rm g \, cm^{-3}}$, and $\Sigma = 0.35 \, \rho_1$. On the other hand, we consider different values of Γ_1 to study the impact of this parameter on the EoS and ultimately on the fate of the remnant. In our fiducial model we set $\Gamma_1 = 3.0$ and in some selected cases we set $\Gamma_1 = 3.5$.

TABLE II: Summary of key results. First three columns display the times and frequencies at merger reported in milliseconds, while the three last columns report the frequency in kiloHertz. Superindices denote the EoS used during the evolution: i)const Γ denotes $\Gamma = 1.8$; ii) GGL, 3.0 denotes GGL with $\Gamma_{\rm th} = 1.8$ and $\Gamma_1 = 3.0$; and iii) GGL, 3.5 denotes GGL with $\Gamma_{\rm th} = 1.8$ and $\Gamma_1 = 3.5$. We define the merger time as the peak GW amplitude. A dash symbol denotes "not applicable".

EOS	$t_{\rm mer}^{{\rm const}\Gamma}$	$t_{\rm mer}^{\rm GGL,3.0}$	$t_{\rm mer}^{\rm GGL,3.5}$	$f_{\rm peak}^{{\rm const}\Gamma}$	$f_{\rm peak}^{\rm GGL,3.0}$	$f_{\rm peak}^{\rm GGL,3.5}$
WFF1	19.70	9.00	-	3.56	3.44	-
WFF2	18.79	10.43	-	3.35	3.15	-
APR4	18.52	10.96	7.34	3.33	3.05	2.40
SLy4	17.67	11.33	7.91	3.17	2.78	2.41
APR3	17.33	11.50	-	2.99	2.77	-
ENG	17.14	11.43	-	2.95	2.77	-
MPA1	16.31	11.97	-	2.73	2.67	-
LS220	15.70	12.57	9.60	2.80	2.42	2.08
ALF2	15.73	11.76	-	2.70	2.52	-
DD2	14.66	12.39	9.67	2.57	2.29	2.09
HShen	12.47	12.06	-	2.20	2.14	-
GNH3	13.78	12.96	-	2.48	2.29	-
MS1	11.69	11.52	-	2.18	2.04	-

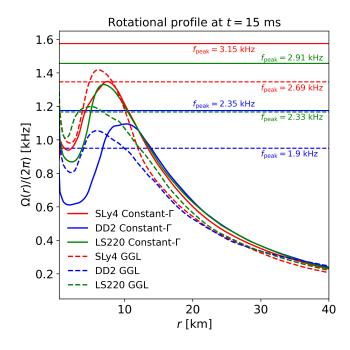


FIG. 5: Rotational profiles of the binary remnant along the coordinate radius r at $t \sim 15$ ms after merger for the EoS indicated in the legend. Binaries with non-convex (convex) dynamics are displayed with dashed (continuous) lines. Horizontal lines show the pattern speed frequencies of the main modes ($f_{\rm peak}/2$) for each model. The colors of the horizontal lines are the same as for the EoS labels. Similar profiles are observed for all other EoS in Table I.

Fig. 3 displays the convexity behavior of the GGL EoS on the $p - \rho_0$ plane. For typical values of the rest-mass density of a NS ($\rho_0 \leq 10^{15} \,\mathrm{g\,cm^{-3}}$) the GGL EoS is convex (blue regions), i.e. the fundamental derivatives \mathcal{G} and \mathcal{G}_R are both positive. By contrast, in the green region $\mathcal{G} \leq 0$ and so is the relativistic fundamental derivative. This is the non-convex region of the EoS. There is also a non-convex relativistic region displayed in red where $\mathcal{G}_R < 0$, although $\mathcal{G} > 0$. Regions where the speed of sound becomes superluminal are shown in black. Our BNS simulations are tuned in such a way that their evolution takes place in the red and/or green regions.

IV. RESULTS

We turn now to describe the results of our simulations. We first note that for every non-convex model we consider (evolved with the GGL EoS), we also simulate the corresponding convex one, which is simply evolved using a constant value of the thermal index Γ (simply achieved by setting $\Gamma_{\rm th} = \Gamma_1$ in Eq. (4)). The main quantitative results of this comparison, with regard to the time of merger and to the GW peak frequency at merger, are reported in Table II.

A. Morphology and dynamics

The binaries start from a coordinate separation of \sim 44.3 km, which roughly corresponds to \sim 6 orbits before merger. As GWs extract energy and angular momentum from the system, the coordinate orbital separation shrinks causing the stars to eventually merge forming a transient remnant with a lifetime $\gtrsim 15$ ms.

During inspiral the dynamics for convex and non-convex EoS is similar although some differences appear. In particular, we observe that a non-convex dynamics tends to reduce the NS compactness compared to those with a convex dynamics. This behavior is somehow anticipated because during inspiral, the binary companion induces tidal forces that stretch the star out along the line connecting the centroids of the two stars. This effect triggers expansive shock waves in the bulk of a non-convex NS pushing out its outer layers, which in turn accelerates the merger. We observe that this behavior depends on the EoS employed to build the initial data. The softer the EoS the shorter the merger time of the non-convex binary compared with that of binaries with convex dynamics. Binaries built with soft EoS, such as WFF1 or APR4, when evolved with the GGL EoS merge $\gtrsim 5 \,\mathrm{ms}$ earlier than their counterparts evolved with a constant $\Gamma = 1.8$ EoS. By contrast, binaries built with stiff EoS, such as DD2 or LS220, when evolved with the GGL EoS merge roughly at the same time ($\Delta t_{
m mer} \lesssim 1\,{
m ms}$) than their constant $\Gamma = 1.8$ EoS counterparts (see Table II). These different dynamics can also be deduced from Fig. 4 which displays the minimum value of the relativistic fundamental derivative \mathcal{G}_R for binaries evolved with the GGL EoS and $\Gamma_1 = 3.0$. Soft EoS binaries tend to have smaller values of \mathcal{G}_R , and so are susceptible quite generally to developing strong expansive shock waves, that in turn

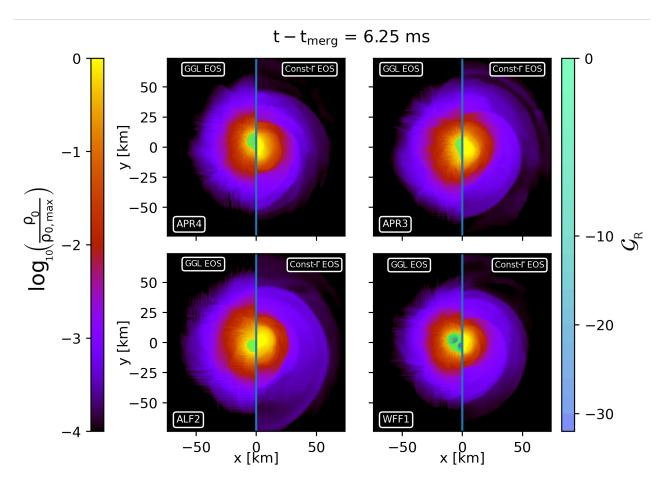


FIG. 6: Rest-mass density ρ_0 , normalized to its initial maximum value $\rho_{0,\max} \sim 10^{14.8} \text{ g cm}^{-3}$ (see Table I for all cases), in log scale of the BNS remnant at $t \sim 6 \text{ ms}$ following merger for some of the EoSs listed in Table II. Negative values of the relativistic fundamental derivative are displayed in greenish (cold) color. Each panel shows a side-by-side comparison between the quasisteady configuration of the remnant evolved using either the phenomenological GGL EoS (left) or the constant Γ -law EoSs (right).

puff the star out. By contrast, stiff EoS binaries tend to have larger values of \mathcal{G}_R , closer to zero, with expansive waves that only perturb the stars slightly. The dynamics of the latter mimics that of the convex binaries.

Following merger, a massive remnant forms with two dense cores rotating about each other. Depending on the compactness of the progenitors, and so on the value of the relativistic fundamental derivative (see Fig. 4), the two cores collide during the first $\leq 5 \,\mathrm{ms}$ after merger giving birth to a highly differentially rotating star wrapped in a Keplearian-like cloud of low density matter. These rotational profiles are displayed in Fig. 5 at $t \sim 15$ ms after merger for some selected cases, but the behavior is similar for all models we have evolved. At this stage of the evolution only the convex version of EoS SLy4 and LS220 are still in corotation with the pattern speed frequency of the dominant quadrupolar mode (shown by the horizontal lines). The remnant settles down shortly after that, i.e. the maximum value of the rest-mass density reaches a quasisteady state. In particular, we observe that the WFF1-GGL binary remnant settles down at $t_{\rm merg} \sim 5.5 \,{\rm ms}$, the WFF1 remnant with $\Gamma = 1.8$ at $t_{\rm merg} \sim 4.2 \,{\rm ms}$, while both the DD2-GGL and DD2 with $\Gamma = 1.8$ remnants settle down at about $t_{\rm merg} \sim 1.0 \, {\rm ms}$.

Fig. 6 displays the rest-mass density ρ_0 on the equatorial plane at $t \sim 6$ ms for some binary remnants in Table II (see legend at the bottom-left corner in each panel), normalized to its initial maximum value $ho_{0,\rm max} \sim 10^{14.8}\,{\rm g\,cm^{-3}}$ (see Table I for all cases). The left half of each panel in this figure shows the snapshot of the evolution with the GGL EoS while the right half corresponds to the Γ -law Eos with $\Gamma = 1.8$. Following [11, 94], we define the bulk of the remnant as the region enclosed by the rest-mass isodensity contour $\gtrsim 10^{12.5} \,\mathrm{g \, cm^{-3}}$. During the early post-merger evolution with the GGL EoS, the bulk of the remnant undergoes a transient period where non-convex relativistic regions ($\mathcal{G}_R < 0$), identified by the green shaded areas in Fig. 6, expand and contract continuously. We observe that depending on the softness of the EoS these regions, as expected, may spread covering a large part of the bulk of the remnant or be confined around its central core. For all cases, once the remnant settles down we observe that the non-convex regions remain bounded within $ho_0 \gtrsim 10^{13.7}\,{
m g\,cm^{-3}}$ (see Fig. 6). We note that, for all EoS listed in Table II, the remnants resulting from non-convex evolutions are in general more extended than those of the convex

8

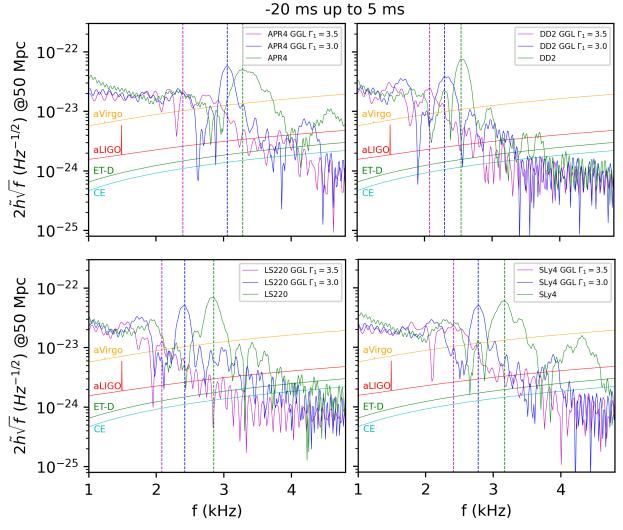


FIG. 7: GW spectra of both GGL and constant- Γ law binaries at 50 Mpc with optimal orientation and with a time window $t - t_{\text{mer}} = [-20, 5]$ ms which emphasizes the contribution of the dominant spectral mode f_{peak} following merger. The two spectra for the GGL EoS correspond to $\Gamma_1 = 3.0$ and $\Gamma_1 = 3.5$. Sensitivity curves of Advanced Virgo (aVirgo) [90], Advanced LIGO (aLIGO) [91], Einstein Telescope (ET-D) [92], and Cosmic Explorer (CE) [93] are also displayed. Vertical lines mark the location of the peak frequency f_{peak} .

ones, which implies that the presence of a non-convex dynamics tends to increase the pressure support in the remnant. Therefore, one may conclude that non-convex dynamics hardens the EoS of the remnant. Consistent with this, the angular velocity profiles shown in Fig. 5 for some of our models indicate that non-convex remnants tend to rotate more rapidly at the core than convex ones. This behaviour applies to our full set of models. Notice that this effect has also been observed in remnants undergoing quark-hadron phase transitions [16, 28].

B. Gravitational wave spectra

Fig. 7 displays the GW spectra of the binaries for four representative initial-data EoS (APR4, DD2, LS220, and SLy4). The spectra are computed assuming a distance to the source of 50 Mpc, optimal orientation and sky localization, and using a

fixed time window of 2 ms, from 20 ms before merger to 5 ms past merger. Following [14], we do not apply any windowing functions to obtain a cleaner separation of the contributions in the spectra. As a result, the FFT may include small artifacts due to the finite size of the time intervals. Each panel in the figure contains three spectra, one obtained with a convex EoS and the other two with the non-convex GGL EoS. To illustrate the impact of the free parameters of the GGL EoS, the last two spectra correspond to evolutions with $\Gamma_1 = 3.0$ and $\Gamma_1 = 3.5$. The frequencies of the dominant mode f_{peak} for each of these three evolutions are indicated with vertical dashed lines in each plot of the figure. The precise values are reported in the last three columns of Table II for all EoS.

During inspiral, the existence of $\mathcal{G}_R < 0$ regions slightly modifies the maximum GW frequency which reaches a maximum value below 2.2 kHz depending on the initial-data EoS. Following merger, the GW amplitude and frequency strongly

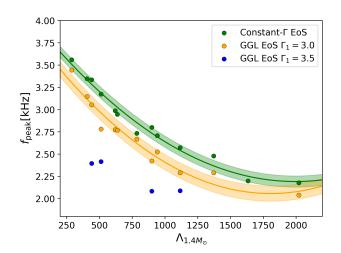


FIG. 8: GW peak frequency of the post-merger remnant f_{peak} as a function of the tidal deformability Λ for all simulations in Table II. Each circle corresponds to one initial-data EoS, the corresponding colors indicating the EoS used in the evolutions (see legend). Solid curves display the quasi-universal relations given by Eqs. (8) and (9). Colored regions represent the standard deviation of the corresponding fit.

depend on both the softness of the initial-data EoS and of the existence of non-convex regions. Our simulations reveal that the frequency f_{peak} of the dominant oscillation mode of the remnant for binaries with non-convex dynamics is always smaller than that of their convex dynamics counterparts (i.e. the peak frequency in non-convex evolutions shifts to the left in Fig. 7). In the most extreme cases analyzed, a frequency shift of $\Delta f_{\text{peak}} \sim 300 \text{ Hz}$ was found for the stiff DD2 EoS evolved with the GGL EoS with $\Gamma_1 = 3.0$ and a corresponding shift of $\Delta f_{\text{peak}} \sim 1 \text{ kHz}$ was found for the soft APR4 EoS with $\Gamma_1 = 3.5$. All peak frequency values are reported in Table II for all cases.

It is well known that the GW spectra of the post-merger remnant strongly depend on the EoS (see e.g. [66, 95, 96]) and, in particular, it has been shown that the radius of the NS remnant depends on the peak prequency as $R_{\rm NS}~\sim$ $f_{\rm peak}^{-2/3}$ [97]. As the tidal deformability Λ is basically a function of the chirp mass \mathcal{M} and $R_{\rm NS}$ [98, 99], it has been shown that future observations of the post-merger GW dominant mode could be used in combination with "quasi-universal" relations between Λ and f_{peak} (see e.g. [100, 101]) to constraint the EoS of the NS. Notice that third-generation GW observatories may measure $f_{\rm peak}$ within an accuracy $\lesssim 30 \, {\rm Hz}$ [102– 104]. Besides, it has also been suggested [21, 29] that significant deviations of f_{peak} from these quasi-universal relations with Λ may indicate the presence of a first-order phase transition in the EoS leading to the formation of merger remnants with a quark-matter core. In particular [21, 29] performed numerical studies of BNS mergers in which the stars were modeled with a hybrid DD2F-SF EoS that exhibits a strong firstorder phase transition to deconfine quarks within the standard Maxwell approach [65, 105]. Those simulations showed that there is a shift of up to $\Delta f_{\rm peak} \sim 700 \, {\rm Hz}$ with respect to

the value of the frequency attained in BNS simulations modeled with the purely hadronic EoS DD2F, an EoS equivalent to DD2F-SF but *without* phase transitions.

The frequency shifts and "outliers" in the $f_{\text{peak}} - \Lambda$ quasiuniversal relation found by [21, 29] may be attributed to the existence of non-convex dynamics in the post-merger remnant discussed here. Fig. 8 displays the dominant frequency as a function of the tidal deformability Λ for all evolutions listed in Table II. As expected, when the BNS merger is simulated using a convex EoS (green circles) f_{peak} is correlated with Λ in a quasi-universal (EoS-insensitive) manner according to

$$f_{\text{peak}}^{\text{const }\Gamma} = \left[(4.52 \pm 0.79) \times 10^{-7} \,\Lambda^2 - (1.80 \pm 0.18) \times 10^{-3} \,\Lambda + (3.99 \pm 0.08) \right] \,\text{kHz} \,.$$
(8)

However, when the system is subject to non-convex dynamics the peak frequency is more than $1 - \sigma$ away from the above quasi-universal relation (yellow and blue circles in Fig. 8). We notice that a $1 - \sigma$ deviation in our previous fit corresponds to ~ 64 Hz. This significant shift in frequency can solely be attributed in our study to the presence of a non-convex dynamics and not to the presence of a physical process such as a phase transition in the binary remnant, as our GGL EoS does not account for such an effect, and neither to spurious artifacts induced by the numerical access to a tabulated EoS.

Notice that, in contrast with the results reported in [29] where the effects of the first-order phase transition *increase* the peak frequency of the dominant mode, the appearance of a non-convex dynamics *decreases* this frequency. This discrepancy is simply due to the effective stiffening of the EoS remnant associated with our specific choice of the free parameters of our phenomenological GGL EoS, Eq. (4). However, the *magnitude* of the frequency shifts is, in both cases, comparable. We expect that a survey of parameters of the GGL EoS, in particular accounting for a softening of the EoS remnant, may not only reproduce the magnitude of the shifts but also reconcile the direction of the shift of the peak frequency with the values reported by [29].

Interestingly, we find that the outliers to the fitting formula (8) corresponding to binaries evolved with the GGL EoS setting $\Gamma_1 = 3.0$ satisfy their own quasi-universal relation according to

$$f_{\text{peak}}^{\text{GGL}} = \left[(5.4 \pm 1.1) \times 10^{-7} \,\Lambda^2 - (1.95 \pm 0.25) \times 10^{-3} \,\Lambda + (3.82 \pm 0.12) \right] \,\text{kHz} \,,$$
(9)

with a deviation of $\Delta f_{\rm peak} \lesssim 380\,{\rm Hz}$ with respect to binaries subject to convex dynamics. This finding suggests that the appearance of non-convex regions might induce a displacement of the quasi-universal relation on the $f_{\rm peak} - \Lambda$ plane for non-convex EoS.

The effects of a non-convex dynamics on the post-merger GWs can be enhanced by fine-tuning the free parameters of the thermal index in Eq. (4). In particular, by setting $\rho_1 = 9.1 \times 10^{14} \,\mathrm{g \, cm^{-3}}$, $\Sigma = 0.35 \,\rho_1$, and $\Gamma_1 = 3.5$ we obtain the

largest shift in f_{peak} , namely $\sim 1 \text{ kHz}$ (see Table II and the blue markers in Fig. 8).

To further corroborate that the frequency shifts observed in our non-convex evolutions are due to the "anomalous" dynamics and not to the specific parameters of the GGL EoS of our fiducial model, we also simulate BNS mergers for the initial-data EoS DD2 with values of the GGL EoS parameters so that the evolution remains *convex* throughout (see Appendix A for details). In all cases we find that $10 \text{ Hz} \lesssim \Delta f_{\text{peak}} \lesssim 50 \text{ Hz}$, i.e. less than $1 - \sigma$ away from the quasi-universal relation of Eq. (8) found for convex EoS. This suggests that the significant shifts in the peak frequency reported in this paper should be induced by the non-convex dynamics.

V. DISCUSSION

Understanding the properties of matter beyond nuclear saturation density is essential for explaining GW observations of BNS mergers. Knowledge has been collected through combined experimental and theoretical efforts including EM and GW observations, nuclear physics experiments, and numerical simulations. The latter are distinctly driven by the ongoing GW observations of compact binary coalescences reported by the LIGO-Virgo-KAGRA (LVK) Collaboration [106] and by the expected significant increase in the rate of detections once third-generation detectors come online. Moreover, BNS mergers are the prime sources for multimessenger astronomy. EM, GW, and neutrino observations of these systems, in combination with theoretical and numerical work, will help advance our understanding of the origin of short gamma-ray bursts, r-process nucleosynthesis, or the nature of matter beyond nuclear saturation density.

In the past few years numerical simulations of BNS mergers have advanced in the treatment of the thermodynamics of the system, encoded in the EoS of high-density matter. Current simulations incorporate microphysical, finite-temperature EoS tables constructed using "tabulated" data from observations and nuclear physics experiments [16, 29, 67, 75, 107-110]. Some of the EoS employed also allow for phase transitions from nuclear hadronic matter into quark-gluon plasma or into matter phases containing exotic particles, processes that may modify the dynamics of the merger remnant and the GW emission. Numerical studies have searched for a first-order hadron-quark phase transition on the GWs (see e.g. [16, 21, 28–31]). In particular [21, 29] reported a deviation of the quasi-universal relation between the tidal deformability Λ and the peak GW frequency at merger f_{peak} if the EoS allows for a strong first-order phase transition to deconfined quarks. The presence of a phase transition may also affect the monotonic increase of the speed of sound with density, turning a convex dynamics into a non-convex one.

In this paper we have performed numerical-relativity simulations of BNS mergers subject to non-convex dynamics, allowing for the appearance of expansive shock waves and compressive rarefactions. To this aim we have used a phenomenological non-convex EoS proposed in [50] and also used in [51]. The latter work showed that the appearance of non-convex dynamics during the gravitational collapse of uniformly rotating NS leaves a distinctive imprint on the GW signal, and served as a motivation for this study. Further motivation was gathered by our attempt to provide an explanation to the loss of the $\Lambda - f_{peak}$ quasi-universal relation found by [21, 29] for EoS admitting a strong first-order phase transition. We have surveyed a number of BNS initial configurations modeled with a piecewise-polytropic representation of different (cold) nuclear EoS. Those have been subsequently evolved with a Γ -law EoS to allow for shock heating, considering two different possibilities for the adiabatic index Γ , either a constant value, which induces a convex (regular) dynamics, or a variable index depending on the rest-mass density, which induces a non-convex (anomalous) dynamics.

By comparing the two types of dynamics – convex vs nonconvex – we have identified observable differences in the GW spectra of the remnant. In particular, we have found that nonconvexity induces a significant shift in the $\Lambda - f_{\text{peak}}$ quasiuniversal relation, of order $\Delta f_{\text{peak}} \gtrsim 380$ Hz, with respect to that of binaries with convex dynamics. These values are similar in magnitude to those reported by [21, 29], attributed however to a first-order phase transition from nuclear/hadronic matter to deconfined quark matter. We argue that the ultimate origin of the frequency shift is to be found in the presence of anomalous, non-convex dynamics in the binary remnant.

The BNS merger simulations of [29] comprise an extensive number of EoS. Their fiducial model is based on the temperature-dependent, microscopic, hadron-quark hybrid EoS DD2F-SF of [111] and its nucleonic counterpart DD2F (with no phase transition). They consider different choices of parameters for the description of the quark phase, resulting in seven hybrid DD2F-SF EoS, which cover models with different onset densities and density jumps. In addition they also consider a representative sample of 15 EoS describing purely hadronic models, three of which include a secondorder phase transition to hyperonic matter, as well as the EoS ALF2 and ALF4 from [68], which resemble models with a continuous transition to quark matter without a density jump. Out of all these EoS, the only ones departing from the tight quasi-universal scaling between $f_{\rm peak}$ and the tidal deformability are the seven hybrid DD2F-SF EoS. For this subset of hybrid EoS [29] observed that the larger the density jump the more prominent the departure from the quasi-universal relation. However, the three EoS from their sample including a second-order phase transition to hyperonic matter were found to follow closely the $f_{\rm peak} - \Lambda$ relation similarly to purely nucleonic EoS (in agreement with early results from [28]). The same scaling is found for EoS ALF2 and ALF4 in which the phase transition is continuous. In summary [29] conclude that only a sufficiently strong first-order phase transition can alter the postmerger GW signal in such a way that a measurable deviation from the $f_{\text{peak}} - \Lambda$ relation occurs.

The fact that the scaling is lost only when the density jump is large enough might be, perhaps, an indication of possible numerical inaccuracies. In particular, the evaluation (through discretization) of high-order derivatives in tabulated densematter EoS across coexistence boundaries in phase transitions may introduce small-scale oscillations of numerical origin. This is visible in Fig. 1 (showing the results for the DD2F-SF EoS employed by [21, 29]) and in Figs. 2 and 3 of [51]. We recall that those oscillations in the fundamental derivative are a numerical artifact due to the computation of the derivatives in \mathcal{G} using a discrete EoS table. (See also [47] for an additional example of the numerical loss of convexity associated with insufficient thermodynamic discretization in tabulated EoS.) The effect of these oscillations is to spread spuriously the nonconvex behaviour to points beyond the phase transition boundaries. In addition, as showed in [51], many of the microphysical EoS investigated in that work display a sensitive reduction of the relativistic fundamental derivative as the baryon number density grows above 1 fm^{-3} . In that regime, even spurious small-scale oscillations may drive the relativistic fundamental derivative towards negative values. This would artificially trigger non-convex thermodynamics of a numerical origin in those regions with number densities above 1 fm⁻³. As suggested by [51], this artificial behavior could be attenuated using a finer number of data points in those regions of the EoS tables where the fundamental derivative displays large variations (i.e. near the boundaries of first-order phase transitions), specially if these variations drive \mathcal{G} to negative values.

The phenomenological GGL EoS employed in the simulations reported in this work can only be regarded as a toy model. Nevertheless, it has served the purpose of highlighting the potential relevance the development of non-convex dynamics may have on important observables in BNS mergers such as the GW emission (as was also shown by [51] in the context of gravitational collapse). Notice that the free parameters of our EoS have been chosen such that the dynamics of the binary is always non-convex. In particular, for all our simulations $\Gamma_1 > \Gamma_{th}$ which induces a stiffer EoS compared to the constant Γ -law EoS (convex models). One might also consider a softer GGL EoS by choosing $\Gamma_1 < \Gamma_{th}$ and analyze the impact of the EoS stiffness on the non-convex dynamics. Such a study has not been attempted in this work. We hypothesize that our results are robust against changes in the stiffness of the phenomenological GGL EoS as long as the resulting dynamics is non-convex, since the latest is responsible for hardening the EoS of the binary remnant. We stress that our GGL EoS does not account for phase transitions and is not affected by potential spurious artifacts induced by the numerical access to a tabulated EoS as all derivatives can be computed analytically. A natural extension of this work will be to revisit these simulations using actual microphysical EoS allowing for such non-convex dynamics. Those could also be carried out in combination with the analytic model for modelling phase transitions in tabulated EoS recently reported by [54].

Acknowledgments

We thank José María Ibáñez for a careful reading of the manuscript and for providing insightful comments. Work supported by the Generalitat Valenciana (grants CIDEGENT/2021/046 and Prometeo CIPROM/2022/49), and by the Spanish Agencia Estatal de Investigación (grants PID2021-125485NB-C21 funded by

TABLE III: Summary of the parameters of the GGL EoS used to evolve a BNS built with the initial-data DD2 EoS. The choice of parameters guarantees a convex dynamics in all cases. The last column reports the shift on the peak frequency with respect to our fiducial $\Gamma_{\rm th} = 1.8$, $\Gamma_1 = 3.0$ case. Here ρ_0 denotes the initial value of the central density $\rho_0 = 5.70 \times 10^{14} \,{\rm g \, cm^{-3}}$. A dash symbol denotes "not applicable".

$\Gamma_{\rm th}$	Γ_1	Σ	$ ho_1/ ho_0$	$\Delta f_{\rm peak}[{\rm Hz}]$
1.36	1.36	-	-	13
1.8	1.36	$0.3\rho_1$	0.69	26
1.8	2.0	$0.35\rho_1$	0.91	53
2.0	2.0	-	-	40

MCIN/AEI/10.13039/501100011033, PRE2019-087617, and ERDF A way of making Europe). Further support has been provided by the EU's Horizon 2020 Research and Innovation (RISE) programme H2020-MSCA-RISE-2017 (FunFiCO-777740) and by the EU Staff Exchange (SE) programme HORIZON-MSCA-2021-SE-01 (NewFunFiCO-101086251). We acknowledge computational resources and technical support of the Spanish Supercomputing Network through the use of MareNostrum at the Barcelona Supercomputing Center (AECT-2023-1-0006). This work has used the following open-source packages: NUMPY [112], SCIPY [113], SCIKIT-LEARN [114], and MATPLOTLIB [115]. Finally, we thank the authors of [14] for making available the PYCACTUS python post-process package for analyzing output of EISTEINTOOLKIT.

Appendix A: Impact of Γ on f_{peak}

Thermal effects to account for shock heating during merger are modelled in our simulations using a hybrid approach, in which the EoS has a cold part and a thermal part (see Eq. (5)). The value of the thermal index Γ appearing in the ideal-gaslike part of the pressure can be chosen somewhat arbitrarily, as long as it lays in the range $1 \leq \Gamma \leq 2$ due to causality constraints (see e.g. [66]). However, the choice of Γ controls the thermal pressure produced during and after merger (see Eq. (6)). In this Appendix we address if the observed shift on f_{peak} could be triggered by changes in the value of Γ . To do so we evolve the BNS built with the initial-data DD2 EoS using both the constant Γ -law and the GGL EoS using the parameters in Table III. We tune these parameters such that the dynamics of the system remains convex during the whole evolution. In all cases we find that the shift in the frequency of the dominant mode is $\Delta f_{\rm peak} \lesssim 50 \, {\rm Hz}$ (see last column in Table III). These results imply that the changes on the GW spectra discussed in this work are triggered by the non-convex dynamics of the BNS mergers.

- F. Zappa, S. Bernuzzi, D. Radice, A. Perego, and T. Dietrich, Phys. Rev. Lett. **120**, 111101 (2018), arXiv:1712.04267 [grqc].
- [2] M. Maggiore *et al.*, JCAP **03**, 050 (2020), arXiv:1912.02622 [astro-ph.CO].
- [3] M. Branchesi *et al.*, JCAP **07**, 068 (2023), arXiv:2303.15923 [gr-qc].
- [4] M. Evans et al., (2021), arXiv:2109.09882 [astro-ph.IM].
- [5] A. Bauswein and N. Stergioulas, J. Phys. G 46, 113002 (2019), arXiv:1901.06969 [gr-qc].
- [6] N. K. Glendenning, Compact stars: Nuclear physics, particle physics, and general relativity (1997).
- [7] H. Heiselberg and M. Hjorth-Jensen, Phys. Rept. 328, 237 (2000), arXiv:nucl-th/9902033.
- [8] P. Haensel, A. Y. Potekhin, and D. G. Yakovlev, *Neutron stars* 1: Equation of state and structure, Vol. 326 (Springer, New York, USA, 2007).
- [9] T. Soultanis, A. Bauswein, and N. Stergioulas, Phys. Rev. D 105, 043020 (2022), arXiv:2111.08353 [astro-ph.HE].
- [10] K. Topolski, S. Tootle, and L. Rezzolla, arXiv e-prints, arXiv:2310.10728 (2023), arXiv:2310.10728 [gr-qc].
- [11] W. Kastaun, R. Ciolfi, and B. Giacomazzo, Phys. Rev. D 94, 044060 (2016), arXiv:1607.02186 [astro-ph.HE].
- [12] M. Hanauske, K. Takami, L. Bovard, L. Rezzolla, J. A. Font, F. Galeazzi, and H. Stöcker, Phys. Rev. D 96, 043004 (2017), arXiv:1611.07152 [gr-qc].
- [13] C. A. Raithel and V. Paschalidis, Phys. Rev. D 108, 083029 (2023), arXiv:2306.13144 [astro-ph.HE].
- [14] R. De Pietri, A. Feo, J. A. Font, F. Löffler, M. Pasquali, and N. Stergioulas, Phys. Rev. D 101, 064052 (2020), arXiv:1910.04036 [gr-qc].
- [15] M. G. Orsaria, G. Malfatti, M. Mariani, I. F. Ranea-Sandoval, F. García, W. M. Spinella, G. A. Contrera, G. Lugones, and F. Weber, J. Phys. G 46, 073002 (2019), arXiv:1907.04654 [astro-ph.HE].
- [16] E. R. Most, L. J. Papenfort, V. Dexheimer, M. Hanauske, S. Schramm, H. Stöcker, and L. Rezzolla, Phys. Rev. Lett. 122, 061101 (2019), arXiv:1807.03684 [astro-ph.HE].
- [17] N. Chamel, A. F. Fantina, J. M. Pearson, and S. Goriely, Astron. Astrophys. 553, A22 (2013), arXiv:1205.0983 [nucl-th]
- [18] H. Kochankovski, A. Ramos, and L. Tolos, Monthly Notices of the Royal Astronomical Society 517, 507–517 (2022).
- [19] A. R. Raduta, F. Nacu, and M. Oertel, The European Physical Journal A 57 (2021), 10.1140/epja/s10050-021-00628-z.
- [20] A. R. Raduta, The European Physical Journal A 58 (2022), 10.1140/epja/s10050-022-00772-0.
- [21] S. Blacker, N.-U. F. Bastian, A. Bauswein, D. B. Blaschke, T. Fischer, M. Oertel, T. Soultanis, and S. Typel, Phys. Rev. D 102, 123023 (2020), arXiv:2006.03789 [astro-ph.HE].
- [22] A. Bazavov *et al.*, Phys. Rev. Lett. **109**, 192302 (2012), arXiv:1208.1220 [hep-lat].
- [23] S. Borsanyi, Z. Fodor, C. Hoelbling, S. D. Katz, S. Krieg, and K. K. Szabo, Phys. Lett. B 730, 99 (2014), arXiv:1309.5258 [hep-lat].
- [24] A. Bazavov *et al.* (HotQCD), Phys. Rev. D 90, 094503 (2014), arXiv:1407.6387 [hep-lat].
- [25] T. Krüger, I. Tews, K. Hebeler, and A. Schwenk, Phys. Rev. C 88, 025802 (2013), arXiv:1304.2212 [nucl-th].
- [26] A. Kurkela, E. S. Fraga, J. Schaffner-Bielich, and A. Vuorinen, Astrophys. J. 789, 127 (2014), arXiv:1402.6618 [astro-

ph.HE].

- [27] A. Lovato et al., (2022), arXiv:2211.02224 [nucl-th].
- [28] D. Radice, S. Bernuzzi, W. Del Pozzo, L. F. Roberts, and C. D. Ott, Astrophys. J. Letters 842, L10 (2017), arXiv:1612.06429 [astro-ph.HE].
- [29] A. Bauswein, N.-U. F. Bastian, D. B. Blaschke, K. Chatziioannou, J. A. Clark, T. Fischer, and M. Oertel, Phys. Rev. Lett. 122, 061102 (2019), arXiv:1809.01116 [astro-ph.HE].
- [30] S. L. Liebling, C. Palenzuela, and L. Lehner, Class. Quant. Grav. 38, 115007 (2021), arXiv:2010.12567 [gr-qc].
- [31] M. Ujevic, H. Gieg, F. Schianchi, S. V. Chaurasia, I. Tews, and T. Dietrich, Phys. Rev. D 107, 024025 (2023), arXiv:2211.04662 [gr-qc].
- [32] S. Fujibayashi, Y. Sekiguchi, K. Kiuchi, and M. Shibata, (2017), arXiv:1703.10191 [astro-ph.HE].
- [33] P. Bedaque and A. W. Steiner, Phys. Rev. Lett. 114, 031103 (2015), arXiv:1408.5116 [nucl-th].
- [34] L. McLerran and S. Reddy, Physical Review Letters 122 (2019), 10.1103/physrevlett.122.122701.
- [35] H. Tan, T. Dore, V. Dexheimer, J. Noronha-Hostler, and N. Yunes, Physical Review D 105 (2022), 10.1103/physrevd.105.023018.
- [36] R. Somasundaram, I. Tews, and J. Margueron, Physical Review C 107 (2023), 10.1103/physrevc.107.025801.
- [37] N. Yao, A. Sorensen, V. Dexheimer, and J. Noronha-Hostler, arXiv e-prints, arXiv:2311.18819 (2023), arXiv:2311.18819 [nucl-th].
- [38] D. Mroczek, M. C. Miller, J. Noronha-Hostler, and N. Yunes, arXiv e-prints, arXiv:2309.02345 (2023), arXiv:2309.02345 [astro-ph.HE].
- [39] D. Dey, J. Amrit Pattnaik, H. C. Das, A. Kumar, R. N. Panda, and S. K. Patra, arXiv e-prints, arXiv:2401.02190 (2024), arXiv:2401.02190 [astro-ph.HE].
- [40] P. Haensel and A. Y. Potekhin, Astron. Astrophys. 428, 191 (2004), arXiv:astro-ph/0408324 [astro-ph].
- [41] R. Menikoff and B. J. Plohr, Rev. Mod. Phys. 61, 75 (1989).
- [42] E. F. Toro, *Riemann Solvers and Numerical Methods for Fluid Dynamics* (Springer Berlin, Heidelberg, 2009).
- [43] P. A. Thompson, Physics of Fluids 14, 1843 (1971).
- [44] S. Typel, M. Oertel, and T. Klähn, Phys. Part. Nucl. 46, 633 (2015), arXiv:1307.5715 [astro-ph.SR].
- [45] M. Oertel, M. Hempel, T. Klähn, and S. Typel, Rev. Mod. Phys. 89, 015007 (2017), arXiv:1610.03361 [astro-ph.HE].
- [46] https://stellarcollapse.org/SROEOS.
- [47] B. Vaidya, A. Mignone, G. Bodo, and S. Massaglia, Astron.Astrophys. 580, A110 (2015), arXiv:1506.01562 [astroph.IM].
- [48] J. M. Ibáñez, I. Cordero-Carrión, J. M. Martí, and J. A. Miralles, Classical and Quantum Gravity 30, 057002 (2013).
- [49] J.-M. Ibáñez, I. Cordero-Carrión, M.-Á. Aloy, J.-M. Martí, and J.-A. Miralles, Classical and Quantum Gravity 32, 095007 (2015), arXiv:1503.00978 [gr-qc].
- [50] J. M. Ibáñez, A. Marquina, S. Serna, and M. A. Aloy, Mon. Not. Roy. Astron. Soc. 476, 1100 (2018), arXiv:1712.03248 [astro-ph.HE].
- [51] M. A. Aloy, J. M. Ibáñez, N. Sanchis-Gual, M. Obergaulinger, J. A. Font, S. Serna, and A. Marquina, Monthly Notices of the Royal Astronomical Society 484, 4980 (2019).
- [52] A. Marquina, S. Serna, and J. M. Ibáñez, Journal of Scientific Computing 81, 2132 (2019).
- [53] M. Berbel and S. Serna, Phys. Rev. D 108, 083031 (2023).

- [54] M. Berbel, S. Serna, and A. Marquina, Journal of Fluid Mechanics 975, A48 (2023).
- [55] Y. Lim and J. W. Holt, (2019), arXiv:1909.09089 [nucl-th].
- [56] H. A. Bethe, "On the theory of shock waves for an arbitrary equation of state," in *Classic Papers in Shock Compression Science*, edited by J. N. Johnson and R. Chéret (Springer New York, New York, NY, 1998) pp. 421–495.
- [57] Y. B. Zel'Dovich, Zh. Eksp. Teor. Fiz 4, 337 (1946).
- [58] P. Cinnella and P. M. Congedo, Journal of Fluid Mechanics 580, 179–217 (2007).
- [59] P. Cinnella, P. M. Congedo, V. Pediroda, and L. Parussini, Physics of Fluids 23, 116101 (2011).
- [60] E. Fonseca *et al.*, Astrophys. J. **832**, 167 (2016), arXiv:1603.00545 [astro-ph.HE].
- [61] T. E. Riley *et al.*, Astrophys. J. Lett. **918**, L27 (2021), arXiv:2105.06980 [astro-ph.HE].
- [62] T. E. Riley *et al.*, Astrophys. J. Lett. **887**, L21 (2019), arXiv:1912.05702 [astro-ph.HE].
- [63] B. P. Abbott *et al.* (LIGO Scientific, Virgo), Phys. Rev. Lett. 119, 161101 (2017), arXiv:1710.05832 [gr-qc].
- [64] R. Abbott *et al.* (LIGO Scientific, Virgo), Astrophys. J. Lett. 896, L44 (2020), arXiv:2006.12611 [astro-ph.HE].
- [65] https://compose.obspm.fr/home.
- [66] K. Takami, L. Rezzolla, and L. Baiotti, Phys. Rev. D 91, 064001 (2015), arXiv:1412.3240 [gr-qc].
- [67] D. Guerra et al., in preparation (2024).
- [68] J. S. Read, B. D. Lackey, B. J. Owen, and J. L. Friedman, Phys. Rev. D79, 124032 (2009).
- [69] E. Gourgoulhon, P. Grandclement, K. Taniguchi, J.-A. Marck, and S. Bonazzola, Phys. Rev. D 63, 064029 (2001), arXiv:grqc/0007028.
- [70] K. Taniguchi and E. Gourgoulhon, Phys. Rev. D 66, 104019 (2002).
- [71] http://www.lorene.obspm.fr/.
- [72] J. Antoniadis *et al.*, Science **340**, 6131 (2013), arXiv:1304.6875 [astro-ph.HE].
- [73] H. T. Cromartie *et al.* (NANOGrav), Nature Astron. 4, 72 (2019), arXiv:1904.06759 [astro-ph.HE].
- [74] B. P. Abbott *et al.* (LIGO Scientific, Virgo), Phys. Rev. Lett.
 121, 161101 (2018), arXiv:1805.11581 [gr-qc].
- [75] L. R. Werneck *et al.*, Phys. Rev. D **107**, 044037 (2023), arXiv:2208.14487 [gr-qc].
- [76] Z. B. Etienne, V. Paschalidis, R. Haas, P. Mösta, and S. L. Shapiro, Class. Quant. Grav. 32, 175009 (2015), arXiv:1501.07276 [astro-ph.HE].
- [77] F. Loffler, J. Faber, E. Bentivegna, T. Bode, P. Diener, *et al.*, Class.Quant.Grav. **29**, 115001 (2012), arXiv:1111.3344 [gr-qc].
- [78] E. Schnetter, S. H. Hawley, and I. Hawke, Class. Quantum Grav. **21**, 1465 (2004), arXiv:gr-qc/0310042.
- [79] T. W. Baumgarte and S. L. Shapiro, Phys.Rev. D59, 024007 (1999), arXiv:gr-qc/9810065 [gr-qc].
- [80] M. Shibata and T. Nakamura, Phys.Rev. D52, 5428 (1995).
- [81] H. O. Kreiss and J. Lorenz, *Initial-boundary value problems* and the Navier-Stokes equations (Academic Press, San Diego, 1989).
- [82] L. Antón, O. Zanotti, J. A. Miralles, J. M. Martí, J. M. Ibáñez, J. A. Font, and J. A. Pons, Astrophys. J. 637, 296 (2006), arXiv:astro-ph/0506063 [astro-ph].
- [83] F. Banyuls, J. A. Font, J. M. Ibáñez, J. M. Martí, and J. A. Miralles, Astrophys. J. 476, 221 (1997).
- [84] J. A. Font, Living Reviews in Relativity 11, 7 (2008).
- [85] P. Colella and P. R. Woodward, Journal of Computational Physics 54, 174 (1984).

- [86] A. Harten, P. D. Lax, and B. v. Leer, SIAM Review 25, 35 (1983), https://doi.org/10.1137/1025002.
- [87] B. M. Argrow, Shock Waves 6, 241 (1996).
- [88] A. Guardone and L. Vigevano, Journal of Computational Physics **175**, 50 (2002).
- [89] S. Serna and A. Marquina, Physics of Fluids 26, 016101 (2014), https://pubs.aip.org/aip/pof/articlepdf/doi/10.1063/1.4851415/13893870/016101_1_online.pdf
- [90] F. e. a. Acernese (VIRGO), Class. Quant. Grav. 32, 024001 (2015), arXiv:1408.3978 [gr-qc].
- [91] L. S. Collaboration, free software (GPL) (2018), https://doi.org/10.7935/GT1W-FZ16.
- [92] S. e. a. Hild (ET), Classical and Quantum Gravity 28, 094013 (2011), arXiv:1012.0908 [gr-qc].
- [93] B. P. e. a. Abbott, Classical and Quantum Gravity 34, 044001 (2017), arXiv:1607.08697 [astro-ph.IM].
- [94] M. Ruiz, A. Tsokaros, and S. L. Shapiro, Phys. Rev. D 104, 124049 (2021), arXiv:2110.11968 [astro-ph.HE].
- [95] A. Bauswein and N. Stergioulas, Phys. Rev. D 91, 124056 (2015), arXiv:1502.03176 [astro-ph.SR].
- [96] S. Vretinaris, N. Stergioulas, and A. Bauswein, Phys. Rev. D 101, 084039 (2020), arXiv:1910.10856 [gr-qc].
- [97] A. Bauswein and H. T. Janka, Phys. Rev. Lett. 108, 011101 (2012), arXiv:1106.1616 [astro-ph.SR].
- [98] S. De, D. Finstad, J. M. Lattimer, D. A. Brown, E. Berger, and C. M. Biwer, Phys. Rev. Lett. **121**, 091102 (2018), [Erratum: Phys.Rev.Lett. 121, 259902 (2018)], arXiv:1804.08583 [astroph.HE].
- [99] S. Bose, K. Chakravarti, L. Rezzolla, B. S. Sathyaprakash, and K. Takami, Phys. Rev. Lett. **120**, 031102 (2018), arXiv:1705.10850 [gr-qc].
- [100] L. Rezzolla and K. Takami, Phys. Rev. D 93, 124051 (2016), arXiv:1604.00246 [gr-qc].
- [101] K. Topolski, S. Tootle, and L. Rezzolla, (2023), arXiv:2310.10728 [gr-qc].
- [102] J. Clark, A. Bauswein, L. Cadonati, H. T. Janka, C. Pankow, and N. Stergioulas, Phys. Rev. D 90, 062004 (2014), arXiv:1406.5444 [astro-ph.HE].
- [103] H. Yang, V. Paschalidis, K. Yagi, L. Lehner, F. Pretorius, and N. Yunes, Phys. Rev. D 97, 024049 (2018), arXiv:1707.00207 [gr-qc].
- [104] A. Torres-Rivas, K. Chatziioannou, A. Bauswein, and J. A. Clark, Phys. Rev. D 99, 044014 (2019), arXiv:1811.08931 [grqc].
- [105] S. Typel, G. Ropke, T. Klahn, D. Blaschke, and H. H. Wolter, Phys. Rev. C 81, 015803 (2010), arXiv:0908.2344 [nucl-th].
- [106] R. Abbott *et al.* (KAGRA, VIRGO, LIGO Scientific), Phys. Rev. X 13, 041039 (2023), arXiv:2111.03606 [gr-qc].
- [107] R. Oechslin, H. T. Janka, and A. Marek, Astron. Astrophys. 467, 395 (2007), arXiv:astro-ph/0611047.
- [108] A. Bauswein, H. T. Janka, and R. Oechslin, Phys. Rev. D 82, 084043 (2010), arXiv:1006.3315 [astro-ph.SR].
- [109] Y. Sekiguchi, K. Kiuchi, K. Kyutoku, and M. Shibata, Phys. Rev. Lett. 107, 051102 (2011), arXiv:1105.2125 [gr-qc].
- [110] P. L. Espino, G. Bozzola, and V. Paschalidis, Phys. Rev. D 107, 104059 (2023), arXiv:2210.13481 [gr-qc].
- [111] T. Fischer, N.-U. F. Bastian, M.-R. Wu, P. Baklanov, E. Sorokina, S. Blinnikov, S. Typel, T. Klähn, and D. B. Blaschke, Nature Astronomy 2, 980 (2018), arXiv:1712.08788 [astro-ph.HE].
- [112] C. R. Harris, K. J. Millman, S. J. van der Walt, R. Gommers, P. Virtanen, D. Cournapeau, E. Wieser, J. Taylor, S. Berg, N. J. Smith, R. Kern, M. Picus, S. Hoyer, M. H. van Kerkwijk,

M. Brett, A. Haldane, J. F. del Río, M. Wiebe, P. Peterson, P. Gérard-Marchant, K. Sheppard, T. Reddy, W. Weckesser, H. Abbasi, C. Gohlke, and T. E. Oliphant, Nature **585**, 357 (2020).

- [113] P. Virtanen, R. Gommers, T. E. Oliphant, M. Haberland, T. Reddy, D. Cournapeau, E. Burovski, P. Peterson, W. Weckesser, J. Bright, S. J. van der Walt, M. Brett, J. Wilson, K. J. Millman, N. Mayorov, A. R. J. Nelson, E. Jones, R. Kern, E. Larson, C. J. Carey, İ. Polat, Y. Feng, E. W. Moore, J. VanderPlas, D. Laxalde, J. Perktold, R. Cimrman, I. Henriksen, E. A. Quintero, C. R. Harris, A. M. Archibald, A. H. Ribeiro, F. Pedregosa, P. van Mulbregt, and SciPy 1.0 Contributors, Nature Methods 17, 261 (2020).
- [114] F. Pedregosa, G. Varoquaux, A. Gramfort, V. Michel, B. Thirion, O. Grisel, M. Blondel, P. Prettenhofer, R. Weiss, V. Dubourg, J. Vanderplas, A. Passos, D. Cournapeau, M. Brucher, M. Perrot, and E. Duchesnay, Journal of Machine Learning Research 12, 2825 (2011).
- [115] J. D. Hunter, Computing in Science & Engineering 9, 90 (2007).