EASYTOOL: Enhancing LLM-based Agents with Concise Tool Instruction

Siyu Yuan¹*, Kaitao Song²*[†], Jiangjie Chen¹, Xu Tan², Yongliang Shen³, Kan Ren², Dongsheng Li², Deqing Yang^{1†}

¹Fudan University, ²Microsoft Research Asia, ³Zhejiang University

syyuan21@m.fudan.edu.cn, {kaitaosong, xuta, dongsli}@microsoft.com

syl@zju.edu.cn, {jjchen19, yangdeqing}@fudan.edu.cn

Abstract

There has been a rising interest in utilizing tools in applications of autonomous agents based on large language models (LLMs) to address intricate real-world tasks. To develop LLM-based agents, it usually requires LLMs to understand many tool functions from different tool documentations. However, these documentations could be diverse, redundant, or incomplete, which immensely affects the capability of LLMs in using tools. To solve this, we introduce EASYTOOL, a framework transforming diverse and lengthy tool documentation into a unified and concise tool instruction for easier tool usage. EASYTOOL purifies essential information from extensive tool documentation of different sources, and elaborates a unified interface (i.e., tool instruction) to offer standardized tool descriptions and functionalities for LLM-based agents. Extensive experiments on multiple different tasks demonstrate that EASYTOOL can significantly reduce token consumption and improve the performance of LLM-based agents on tool utilization in real-world scenarios.Our code will be available at https://github.com/ microsoft/JARVIS/tree/main/easytool.

1 Introduction

Large language models (LLMs) (OpenAI, 2023; Touvron et al., 2023a,b; Team and Google, 2023) have recently ignited the spark of LLM-based autonomous agents (Shen et al., 2023a; Gravitas, 2023), which aim to interact with the real-world scenarios and address complex user requests. A rising trend in enhancing their effectiveness is to endow them with the capability of using external tools (Schick et al., 2023; Shen et al., 2023a; Qin et al., 2023). To bridge the gap between LLMs




Figure 1: An illustration of the proposed EASYTOOL, and some issues in tool documentation, e.g., Inconsistency, Redundancy, Incompleteness. The documentations can be polished and refined by EASYTOOL into more concise and effective tool instructions for better tool usage.

and tool usage, agents usually first analyze a user request, conduct planning or reasoning to decompose it into sub-tasks, and then select the most suitable tools for execution to obtain the final answer. Therefore, improving LLMs' capability to use tools precisely has been critical to developing an autonomous agent.

Previously, some researchers (Schick et al., 2023; Qin et al., 2023; Patil et al., 2023; Parisi et al., 2022; Hao et al., 2023) fine-tune open-source LLMs to generate calling functions to use tools. However, these methods usually require additional datasets with tool use for training, cannot be extended to widely deployed black-box LLMs (e.g., ChatGPT (OpenAI, 2022, 2023) and Gemini (Team and Google, 2023)), and lack flexibility in inte-

The first two authors have equal contributions. This work was done when the first author was an intern at Microsoft Research Asia.

Corresponding authors.

grating external tools in a plug-and-play way. Another line of work (Shen et al., 2023a; Song et al., 2023; Lu et al., 2023; Xu et al., 2023) retrieves and calls external tools by providing tool documentation and few-shot demonstrations of tool functionality. However, these methods struggle with limited context length and face difficulties when handling unusual tools, and thus hinder the development of an omnipotent LLM-based agent. Therefore, extensive effort is still required to efficiently and effectively improve the quality of tool utilization.

For tool utilization, tool documentation plays an indispensable component, which could include multiple meta information like tool descriptions, tool parameters, demonstrations and so on. However, as shown in Figure 1, we summarize the issues from existing documentation that could hinder the tool utilization of LLM-based agents:

- *Inconsistency*: Massive tools from different sources often have inconsistent and diverse documentation formats, posing new challenges for LLMs to understand;
- *Redundancy*: Tool documentation could encompass massive redundant and useless information, making it harder to grasp tool functionality and resulting in excessive token consumption in prompts;
- *Incompleteness*: We expect the tool documentation to provide useful information to describe its functions, parameters and demonstrations for instructions. However, the absence of critical information in some tool documentations impedes effective tool utilization.

Overall, we regard the information provided by tool documentation as a critical element in instructing LLMs to use tools. However, the above issues in tool documentation bring some challenges to LLM-based agents to understand, especially considering the increasing of massive and diverse tools from different domains. Therefore, how to parse the documentation, extract the most essential information and provide a unified format has become a necessary topic to effectively use tools.

In this paper, we introduce EASYTOOL, an easy and effective method to create clear, structured, and unified instructions from tool documentations for improving LLM-based agents in using tools. Highquality tool instructions should follow two criteria: easy to 1) understand its functionality for selection and 2) predict its parameters for usage. To this end, we first collect massive tool documentations from different sources (*e.g.*, RestBench (Song et al., 2023) and ToolBench (Qin et al., 2023)). Instead of directly using these various tool documentations with different complicated structures, we transform these documentations into a more concise and unified tool instruction, which includes standard *tool descriptions* and guidelines for *tool functionality*. The converted tool descriptions can eliminate irrelevant content and only keep the core functionality of each tool for LLMs to attend to. Moreover, EASY-TOOL provides detailed information for tool usage (*e.g.*, its parameters with demonstrations generated by ChatGPT (OpenAI, 2022)) in tool functionality guidelines to instruct LLMs with tool usage.

Extensive experiments on multiple datasets demonstrate these concise tool instructions generated by EASYTOOL can significantly reduce incorrect tool usage. Furthermore, we also prove that the capability of EASYTOOL can be generalized to open-source LLMs in a plug-and-play way and greatly improve their performance on tool utilization in different real-world scenarios. Our contributions can be summarized as:

- We analyze and explore the limitations of current tool utilization in LLM-based agents and first point out the deficiencies of tool documentation that hinder LLMs in using tools.
- To address these issues, we propose EASY-TOOL, which creates high-quality tool instructions from documentation to facilitate tool usage in LLM-based agents.
- Experimental results on three datasets from distinct domains show that our EASYTOOL effectively and efficiently improves the capability of LLMs in tool utilization.

2 Related Work

With the emergence of powerful LLMs (OpenAI, 2023; Touvron et al., 2023a,b), using tools has been considered a new trend to enhance the capabilities of LLMs A conventional strategy is to build synthetic data (Schick et al., 2023; Qin et al., 2023; Li et al., 2023; Patil et al., 2023; Shen et al., 2023b) involved tool use and then fine-tune LLMs to generate text with tool invocation. However, these methods cannot be extended to some powerful closed LLMs, and lack the capability to use new tools. Although some methods (Hao et al., 2023) attempted to fine-tune LLMs to obtain tool embeddings for plug-and-play usage, they still require additional data for training to get tool embeddings.

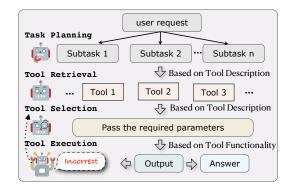


Figure 2: The four-stage framework of LLM-based agents in tool-usage applications.

Therefore, there has arisen another branch (Shen et al., 2023a; Song et al., 2023; Gravitas, 2023; Zhuang et al., 2024) that directly used LLMs as the controller and feed tool descriptions into prompts to instruct LLMs to understand and call tools. These methods do not need extra training and can use external tools in a plug-and-play paradigm, but they are limited to context sizes and the quality of tool documentation. As a result, these methods will lead to some failed or incorrect tool invocation (Zhang et al., 2023). Some work (Hsieh et al., 2023; Xu et al., 2023) attempts to revise tool documentation to support a zero-shot tool utilization, but some inherent issues of tool documentation in real-world scenarios still hinder the effective and efficient usage of many tools. Besides, different from naive prompt compression (Mu et al., 2023; Jiang et al., 2023b), which is only suitable to compress plain prompt, the streamlined information from tool documentation should satisfy specific format and need to confirm the accuracy of tool invocation when processing user requests.

3 Preliminary

In this section, we first present the formulation to define the tool utilization in LLM-based agents and the limitations.

3.1 Task Formulation

Motivated by previous works (Shen et al., 2023a; Song et al., 2023), just as shown in Figure 2, the pipeline of LLM-based agents for tool utilization can be summarized as a four-stage framework as:

• Task Planning: Agents analyze a user request \mathcal{T} and decompose it into subtasks $\mathcal{T} = \{t_1, t_2, ..., t_n\}$ with specific dependencies and execution orders, each optimized for execution with a single tool.

Dataset	$Token_{\tt Desc.}$	Token _{Doc} .	Exp.
RestBench (Song et al., 2023)	58	3,881	X
Gorilla (Patil et al., 2023)	88	284	X
ToolAlpaca (Tang et al., 2023)	567	7,661	X
ToolBench (Qin et al., 2023)	744	2,530	X
HFmodels (Shen et al., 2023a)	777	1,196	1

Table 1: The statistics of tool documentations in tool benchmarks. We report the average length of the tool description with parameters (**Token**_{Desc.}), the average length of the tool documentations (**Token**_{Doc.}) and whether the benchmarks have tool usage scenarios and example (**Exp.**).

- Tool Retrieval: Here, the focus is on matching these subtasks with suitable tools from the tool inventory based on the similarity between the subtasks and tools. The aim is to select the top-K tools $\{a_1, a_2, ..., a_K\}$, that have the highest similarity to each subtask, forming a set of candidate tools for each.
- Tool Selection: In this stage, the most appropriate tool for each subtask from the set $\{a_1, a_2, ..., a_K\}$ is chosen based on its description. This stage also includes preparing the parameters for tool execution, as specified in its document.
- Tool Execution: After tool selection and parameter setup, the tool is executed. If a tool fails during execution, the process reverts to the tool selection stage for an alternative choice. This retry mechanism continues until successful execution or until the maximum trial \mathcal{R} is reached.

After these stages, agents can orchestrate different tools and use their powers to generate the final answer for each user request.

3.2 Analysis

Previous studies typically adhere to the established paradigm, instructing LLMs with the tool documentation to use tools. However, relying on the tool documentation can hinder the performance of LLM-based agents due to its inherent limitations.

Inconsistency In the real world, a wide variety of tools from different sources results in substantial diversity in terms of format, style, and guidelines. As a result, this diversity contributes to a mess of tool documentations without a cohesive and standardized structure, posing a significant challenge for LLMs to effectively use these tools.

Redundancy Generally, the tool documents from different communities usually contain redundant information (e.g., URLs, IDs, etc.). In practical application, we just require LLMs to understand the core function of the tool and then decide whether to use and how to use this tool. As shown in Table 1, we analyze multiple tool-based benchmarks and the results reveal a high proportion of redundant information in many tool documentations. For example, the average length of tool documentations used in ToolBench is approximately 2,530 tokens in Table 1.¹ This useless information can severely hinder LLMs from retrieving and selecting tools, leading to an incorrect tool invocation. Moreover, LLMs are constrained by a maximum context length, yet tool documentation is typically lengthy. This excessive length can limit the range of tool options available for LLMs to consider, posing a challenge for efficient tool selection.

Incompleteness Previous work has demonstrated that LLMs may pass invalid parameters, leading to tool execution failure (Song et al., 2023; Qin et al., 2023; Zhang et al., 2023; Shen et al., 2023b). As shown in Table 1, unlike human-oriented instruction manuals that provide usage scenarios and examples, existing tool documentation typically lacks such context, only offering example codes for tool invocation or results. This leads to LLMs struggling to know when and how to refer to the examples to pass the correct parameters, resulting in invalid parameters.

4 Method

As aforementioned, polishing, streamlining, and enhancing the tool documentation is important to improve tool utilization in LLM-based agents. In this paper, we introduce EASYTOOL, a simple method to condense tool documentation into more concise and effective tool instructions. The overall workflow is illustrated in Figure 1. Our framework comprises two stages: the first stage is to re-organize the original tool documentation by eliminating the irrelevant information and only keeping the function description of each tool ($\S 4.1$). Afterwards, for each tool, we further design a functional-guideline instruction for LLMs and enable LLMs to further refine the tool documentation by providing parameters of each tool and simultaneously the examples to instruct LLMs for usage ($\S 4.2$).

I: Tool Description Generation

/* I: Task prompt */

Your task is to create a concise and effective tool usage description based on the tool documentation. You should ensure the description only contains the purposes of the tool without irrelevant information. Here is an example: */* Examples */*

{Tool Documentation}

Tool usage description:

{Tool_name} is a tool that can {General_Purposes}.

This tool has {Number} multiple built-in functions:

1. {Function_1} is to {Functionality_of_Function_1}

2. {Function_2} is to ...

/* Auto generation of tool description */

{Tool Documentation of 'Aviation Weather Center'} Tool usage description:

'Aviation Weather Center' is a tool which can provide official aviation weather data...

II: Tool Function Guidelines Construction

/* Task prompt */
Your task is to create the scenario that will use the tool.
You are given a tool with its purpose and its parameter

1. You are given a tool with its purpose and its parameters list. The scenario should adopt the parameters in the list. 2. If the parameters are null, you should set: {"Scenario": XX, "Parameters":{}}. Here is an example: /* Examples */ {Tool_name} is a tool that can {General_Purposes}. {Function_i} is to {Functionality_of_Function_i} {Parameter List of Function_i} One scenario for {Function_i} of {Tool_name} is: {"Scenario": XX, "Parameters":{XX:XX}} /* Auto-construction for Tool Function Guidelines */ 'Ebay' can get products from Ebay in a specific country. 'Product Details' in 'Ebay' can get the product details for a given product id and a specific country. {Parameter List of 'Product Details'}

One scenario for 'Product Details' of 'Ebay' is: {"Scenario": "if you want to know the details of the product with product ID 1954 in Germany from Ebay", "Parameters":{"product_id": 1954, "country": "Germany"}}.

Table 2: Examples of prompt for ChatGPT for tool description generation and tool function guidelines construction. *Green texts* are generated by ChatGPT.

4.1 Tool Description Generation

As described above, tool documentation usually includes plenty of irrelevant information that makes it difficult to understand practical usage for LLMs. Moreover, some tools that enable multiple builtin functions for different scenarios are not always comprehensively described. For instance, Google Maps offers both distance calculations and coordinate provision, but its description might not cover all functionalities. To address this, we expect to use LLMs to polish and streamline these tool documentations and decode them into more concise and effective tool descriptions. Here, just as shown in Table 2 (I), we design an instruction and require

¹We adopt cl100k_base encoding. The code is in https: //github.com/openai/tiktoken.

LLMs (*i.e.*, ChatGPT) to convert tool documentation to summarize its general purpose by following the designed instruction. We also add extra demonstrations into the instruction to enhance the instruction-following of LLMs in parsing tool documentation.

4.2 Tool Functionality Guidelines Construction

The tool descriptions generated in the previous step aid LLMs in tool retrieval and selection. However, we still need to predict the correct parameters of each tool for a successful execution. Previous work (Qin et al., 2023; Zhang et al., 2023; Xu et al., 2023) also confirms that many open-source LLMs are still inadequate in executing tools, resulting in parameter errors. Therefore, we further polish our tool descriptions in the first stage to supplement the parameters in the tool instructions. Here, we design another instruction that requires LLMs to extract parameters from tool documentation and then organize it into a structured output, thus facilitating LLMs to invoke tools. As shown in Table 2 (II), we use ChatGPT to create examples, including scenarios and parameter names with values to demonstrate how to input parameters for different scenarios and enhance LLMs to precisely use tools. To verify the quality of generated examples for the tool functionality guidelines, we input the parameters to execute the tools to confirm the correct input of parameters and the accuracy of results.

4.3 Evaluation

To assess the quality of tool descriptions, we select 100 examples from ToolBench and employ three annotators to evaluate their accuracy. The results confirm the high accuracy of all generated tool descriptions. To assess the plausibility of the scenarios, we also sample 100 tool functionality guidelines from ToolBench and employ three annotators to evaluate the plausibility of the scenarios. The results show that all of the scenarios are reasonable. The annotation details for quality evaluation of tool instruction are shown in Appendix A.²

5 Experiment

In this section, we adopt EASYTOOL to three distinct tool-use applications to show that EASYTOOL

Dataset	Token _{Doc} .	$Token_{\tt Ins.}$	Reduce (%)		
ToolBench	2,530	748	70.43%		
RestBench	3,881	103	97.35%		

Table 3: The average number of tokens in each tool documentation (**Token**_{Doc.}) and tool instruction generated by EASYTOOL (**Token**_{Ins.}). We also report the reduced ratio (*i.e.* **Reduce** (%)) for reference.

can help LLM-based agents better answer realworld user requests through tool usage (§ 5.1), find correct tool solution paths (§ 5.2), and improve their tool utilization capabilities on complex math problems (§ 5.3).

5.1 Real-World Question Answering

Since LLMs are still limited to their training data, it is essential for LLMs to use external tools to access up-to-date information in response to user requests.

Benchmark We choose ToolBench (Qin et al., 2023), a dataset containing diverse user requests with a massive set of publicly available REST APIs spanning 49 categories from RapidAPI Hub. We use the most difficult subsets of ToolBench to evaluate our method, *i.e.*, I2-Category (200 test data) and I3-Instruction (100 test data), which contain complex user requests that need multiple tools from different categories to solve. On average, an I2-Category request needs 6.76 tools, and an I3-Instruction request needs 8.24 tools. Each data sample of ToolBench consists of a user request with a ground truth toolset, and thus models only need to select and execute the tools from the toolset to complete the user request.

For evaluation, ToolBench designs two evaluation metrics based on ChatGPT: (1) **Pass Rate**, calculated by the proportion of instructions successfully completed within a limited budget; (2) **Win Rate**, measured by asking a ChatGPT evaluator to select its preference for two solution paths. Furthermore, we also measure **Success Rate**, which asks GPT-4 to check whether the responses can reasonably and accurately answer the user requests.³

Baselines Following Qin et al. (2023), we select ChatGPT (OpenAI, 2022), GPT-4 (OpenAI, 2023), Vicuna-7B (Chiang et al., 2023), and ToolLLaMA-7B as baselines and apply both ReACT (Yao et al., 2023) and DFSDT (Qin et al., 2023) to them. ToolLLaMA-7B is fine-tuned from a 7B LLaMA

²The evaluation on the robustness of the prompts in Table 2 is shown in Appendix C. We also compare with prompt compression methods in Appendix D.

³The prompt template for evaluating success rate is shown in Appendix B.1

Model Method		I2-Category		I3-Instruction			Average			
		Pass	Win	Success	Pass	Win	Success	Pass	Win	Success
	ReACT	39.0	-	18.0	23.0	-	1.0	31.0	-	9.5
ChatGPT	DFSDT	64.5	63.0	24.0	60.0	70.0	6.0	62.3	66.5	15.0
chutor r	DFSDT-EASYTOOL	74.5	76.5	<u>68.5</u>	65.0	88.0	37.0	69.8	<u>82.3</u>	52.8
	DFSDT-EASYTOOL-Retriever	69.0	71.0	60.5	66.0	<u>89.0</u>	<u>42.0</u>	67.5	80.0	51.3
	ReACT	30.0	45.5	9.5	22.0	49.0	3.0	26.0	47.3	6.3
ToolLLaMA-7B	DFSDT	66.0	55.0	24.0	56.0	56.0	6.0	61.0	55.5	15.0
IOUILLawiA-/D	DFSDT-Retriever	57.0	60.0	11.5	54.0	69.0	2.0	55.5	64.5	6.8
	ReACT	0.0	0.0	0.0	0.0	0.0	0.0	0.0	0.0	0.0
Vicuna-7B	DFSDT	0.0	0.0	0.0	0.0	0.0	0.0	0.0	0.0	0.0
viculia-7D	DFSDT-EASYTOOL	72.5	<u>77.0</u>	40.5	<u>68.0</u>	81.0	34.0	70.3	79.0	37.3
	DFSDT-EASYTOOL-Retriever	<u>75.0</u>	68.0	46.5	67.0	85.0	36.0	71.0	76.5	41.3
	ReACT	0.0	0.0	0.0	0.0	0.0	0.0	0.0	0.0	0.0
Mistral-Instruct-7B	DFSDT	0.0	0.0	0.0	0.0	0.0	0.0	0.0	0.0	0.0
Misual-Ilisuuci-/D	DFSDT-EASYTOOL	<u>75.0</u>	76.0	56.0	66.0	87.0	38.0	70.5	81.5	47.0
	DFSDT-EASYTOOL-Retriever	74.5	71.5	54.5	<u>68.0</u>	88.0	38.0	<u>71.3</u>	79.8	46.3
	ReACT	67.5	53.5	27.0	40.0	71.0	4.0	53.8	62.3	15.5
GPT-4	DFSDT	69.5	57.0	42.0	59.0	73.0	50.0	64.3	65.0	46.0
UP 1-4	DFSDT-EASYTOOL	76.5	78.5	76.0	69.0	<u>89.0</u>	64.0	72.8	83.8	70.0
	DFSDT-EASYTOOL-Retriever	72.5	72.0	73.5	69.0	90.0	53.0	70.8	81.0	<u>63.3</u>

Table 4: Results of LLMs on ToolBench. Win rate (denoted as **Win**) is calculated by comparing each model with ChatGPT-ReACT. The win rate higher than 50% means the model performs better than ChatGPT-ReACT. Apart from Retriever, all methods use the ground truth toolset to select tools. The best results are **bolded**, and the second best ones are <u>underlined</u>.

model (Touvron et al., 2023a) on ToolBench. We do not adopt ToolLLaMA-7B on EASYTOOL due to its poor instruction-following capability. Furthermore, we also adopt Mistral-Instruct-7B (Jiang et al., 2023a) for comparison, which is fine-tuned from Mistral-7B and exhibits great instructionfollowing capability.⁴ For the baselines, we follow the settings in Qin et al. (2023), which provides tool documentation for them to use tools.

Main Result We simplify the tool documentation from ToolBench into concise tool instructions with EASYTOOL.⁵ Each tool instruction consists of a tool description and functionality guidelines. As shown in Table 3, with EASYTOOL, replacing tool documentation with our tool instruction can greatly reduce the token cost of each tool. Especially in ToolBench, the token cost was reduced by 70.43%.

Furthermore, results in Table 4 show that: 1) With the EASYTOOL generated tool instructions, LLMs can achieve state-of-the-art performance. Notably, ChatGPT + DFSDT-EASYTOOL even surpasses GPT-4 + DFSDT in success rate, indicating the superiority of tool Instructions over

Method	I2-Category		I3-Ins	truction	Average		
	@1	@5	@1	@5	@1	@5	
BERT Retriever GPT Ada + EASYTOOL	36.8	77.9 30.7 82.7	81.7 54.6 <u>80.1</u>	87.1 46.8 88.5	75.0 45.7 76.7	00.0	

Table 5: The performance of different retrievers for two subsets in ToolBench. We report NDCG@1 and NDCG@5.

tool documentation in facilitating tool utilization for LLMs; 2) Vicuna and Mistral-Instruct-7B result in a failure when directly using tools. Based on previous experiences (Shen et al., 2023b), we attribute this phenomenon to the lack of training in formatted data (*e.g.*, function call). However, tool instructions generated by EASYTOOL can help these models to better understand the usage of tools, even making them outperform the fine-tuned method, *i.e.*, ToolLLaMA; 3) Mistral-Instruct-7B outperforms Vicuna-7B with EASYTOOL, indicating that models with better instruction-following capabilities can achieve greater improvements with high-quality tool instructions.

EASYTOOL helps retrieve high-quality tools. In real-world scenarios, asking users to manually recommend tools from a large pool for LLMs

⁴Detailed information of baselines is shown in Appendix B.2

⁵The data examples of ToolBench are provided in Appendix E.1.

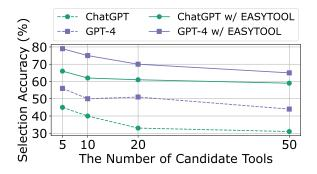


Figure 3: The selection accuracy of LLMs on I1-instruciton of ToolBench.

to select may not be practical. Therefore, Tool-Bench also provides a dense retriever based on BERT-base (Devlin et al., 2019) to retrieve relevant tools for solving user requests, and claims that it outperforms text-embedding-ada-002, i.e. GPT Ada (Ouyang et al., 2022), which retrieves tools based on the cosine embedding similarity between the subtasks decomposed by user requests and tool descriptions from original tool documentation in ToolBench. We argue that the poor performance of Ada may be due to low-quality tool descriptions, which often contain irrelevant details and lack clear functionality guidelines. Thus, we adopt the tool description generated by EASYTOOL to replace the original tool descriptions. Following Qin et al. (2023), we compare the performance of these retrieval methods using NDCG (Järvelin and Kekäläinen, 2002). Results in Table 5 show that providing tool descriptions generated by EASYTOOL can greatly improve the retrieval performance.

EASYTOOL helps LLMs with tool selection and execution. To answer this question, we utilize the I1-Instruction of ToolBench, which comprises 100 user requests solvable by a single tool. We first obtain the golden tool from I1-Instruction and then retrieve other different tools based on cosine embedding similarity between the user request and tool descriptions as candidate tools. Then, we evaluate the selection accuracy of LLMs with varying numbers of candidate tools, using either original ToolBench descriptions or those generated by EASYTOOL. Figure 3 illustrates that EASYTOOL-enhanced descriptions enable LLMs to select the correct tool more effectively from a larger pool.

For each subtask in I2-Category and I3-Instruction, we retrieve the top 10 most similar tools using our tool descriptions and ask models to select and execute them. As shown in Table 4,




Figure 4: Error rates of tool calls in different LLMs. The error rate is the number of two tool-related errors relative to the total number of tool calls. The results are evaluated by **human annotators**.

using these retrieved tools proves to be comparable, and sometimes even superior, to the ground truth tool set. The rationale is that EASYTOOL-Retriever can retrieve similar tools with better functionalities to replace some tools in the ground truth tool set.

Error Analysis We follow Zhang et al. (2023) and define two types of error, *i.e.*, Tool name error and parameter error. Tool name error means models call non-existent tool functions that are not in the tool inventory, and parameter error means models pass invalid parameters. Both errors lead to unsuccessful tool execution. We sample 100 data from I2-Category and I3-Instruction and employ three annotators to manually examine the output of LLMs with tool documentation and tool instruction generated by EASYTOOL. We present the error rates of each error type on ToolBench in Figure 4. The results show that LLMs may generate nonexistent tool names and pass invalid parameters to the right tool functions. However, our EASYTOOL, with concise and effective tool instruction, can significantly reduce these incorrect behaviors, leading to successful tool execution.

5.2 Real-World Web Services

Real-world web services often need to execute tools following a specific order. For example, a shopping cart Web Service requires users to add items to the cart before checkout. We aim to explore the capability of LLMs to find correct tool solution paths.

Benchmark We select RestBench (Song et al., 2023), which consists of tasks in real-world web service scenarios. We evaluate our method on a subset of RestBench, *i.e.*, TMDB. TMDB is a movie information website that offers 55 official RESTful APIs as tools, which cover information on movies,

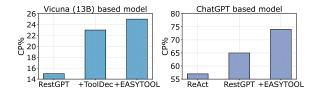


Figure 5: The correct path rate (CP%) on two versions of RestBench with different methods.

TVs, actors, and images. Following the evaluation metric in RestBench, we use the correct path rate (CP%) to measure accuracy, which is the proportion of the model-generated tool path containing the gold tool path as a subsequence.

Baselines We choose RestGPT (Song et al., 2023) as our base model. The RestGPT has two versions, *i.e.*, Vicuna-13B-based RestGPT and ChatGPT-based RestGPT. For Vicuna-13B-based RestGPT, we compare our method with ToolDec. For ChatGPT-based RestGPT, we compare our method with ReAct since ToolDec cannot apply in close-sourced models.

Result We simplify the long tool documentation from RestBench into concise tool instructions with EASYTOOL for LLMs to use.⁶ For comparison, we use the prompt from Song et al. (2023) containing original tool descriptions and four examples. Table 3 demonstrates that EASYTOOL significantly reduces the token cost. Additionally, Figure 5 highlights the considerable improvement in the correct path rate, signifying EASYTOOL's effectiveness in aiding LLMs to find the correct tool solution paths.

5.3 Numerical Reasoning

We also explore whether EASYTOOL can endow LLM-based agents with better tool-utilization ability in complex math problems with incomplete tool documentation.

Benchmark We adopt FuncQA (Hao et al., 2023), which tests the numerical reasoning ability of LLMs on complex math problems involving 13 arithmetic operations tools (*e.g.*, multiply, power and lcm). We use the two subsets of FuncQA. *i.e.* **one-hop** and **multi-hop** questions, to evaluate our method. The one-hop questions consist of 68 math problems solvable with one tool. The 60 multi-hop questions require some reasoning steps, averaging 2.78 tool uses per question. We measure accuracy

Model	$\textbf{One-hop}~(\uparrow)$	$\textbf{Multi-hop}~(\uparrow)$	Error (\downarrow)
Vicuna-30B	15.00	1.00	-
+ CoT	13.33	4.00	-
+ ReAct	45.00	7.35	20.31
+ EasyTool	65.00	11.76	10.15
ChatGPT	55.00	9.00	-
+ CoT	48.33	17.64	-
+ ReAct	85.00	41.17	9.38
+ EasyTool	91.66	48.53	2.34

Table 6: The accuracy of Vicuna-30B and ChatGPT on the FuncQA.

by calculating the percentage of correctly answered problems, with a 0.1% error tolerance. We also measure tool error rate (*i.e.*, **Error**), the proportion of tasks that have at least one tool-related error.

Baselines Following Hao et al. (2023), We select Vicuna-30B and ChatGPT and compare our method with 0-shot learning, Chain-of-thought (CoT) prompting and ReAct. For ReAct, we follow the settings in (Hao et al., 2023), which provide four examples, including five tool examples.

Result Unlike the other datasets, FuncQA only provides the name and calling function of a tool as documentation, without any other tool descriptions for further usage demonstration. Therefore, by only leveraging the provided tool name and calling function, we can also apply EASYTOOL to generate tool descriptions with usage scenarios to construct tool instruction for FuncQA.⁷ Results in Table 6 show that: 1) The tool instructions generated based on our method (+ EASYTOOL) significantly improve the tool utilization ability of LLMs on complex math problems; 2) Furthermore, a lower tool error rate of models with EASYTOOL indicates that compared to few-shot learning with demonstrations, concise and effective tool instructions can better guide models to select correct tools and pass valid parameters.

6 Conclusion

In this paper, we introduce EASYTOOL, an easy and effective method to enhance the tool utilization capabilities of LLM-based agents through the simplification and refinement of tool documentation into a clear, structured and practical tool instruction. Our comprehensive experiments demonstrate that EASYTOOL can effectively enhance perfor-

 $^{^{6}\}mbox{The}$ data examples of RestBench are provided in Appendix E.2.

 $^{^{7}}$ The data examples of FuncQA are provided in Appendix E.3.

mance in different real-world applications. We hope EASYTOOL can be a significant development in the field of LLM-based agents.

Limitations

First, this paper only focuses on tool documentation whose token length does not exceed the Chat-GPT input limit. Documentation with token counts surpassing this limit cannot be processed by EASY-TOOL without additional preprocessing. Second, our method is limited to single documentation, neglecting the dependencies among tools. Considering these dependencies in tool descriptions could significantly enhance the model's effectiveness in certain scenarios. Finally, EASYTOOL only works on models with instruction-following ability. Future work can focus on training specialized models using tool instructions generated by EASYTOOL, thereby improving their capability in tool utilization.

Ethics Statement

We acknowledge that all authors are informed about and adhere to the ACL Code of Ethics and the Code of Conduct.

Use of Human Annotations Our institution recruited annotators to implement the annotations of tool descriptions and functionality guidelines. We ensure the privacy rights of the annotators are respected during the annotation process. The annotators receive compensation exceeding the local minimum wage and have consented to the use of tool instructions generated by EASYTOOL for research purposes. Appendix A provides further details on the annotations.

Risks The tool benchmarks in our experiment are sourced from publicly available sources. However, we cannot guarantee that they are devoid of socially harmful or toxic language. Furthermore, evaluating the data quality of tool instructions is based on common sense, which can vary among individuals from diverse backgrounds. We use ChatGPT to correct grammatical errors in this paper.

References

Wei-Lin Chiang, Zhuohan Li, Zi Lin, Ying Sheng, Zhanghao Wu, Hao Zhang, Lianmin Zheng, Siyuan Zhuang, Yonghao Zhuang, Joseph E. Gonzalez, Ion Stoica, and Eric P. Xing. 2023. Vicuna: An opensource chatbot impressing gpt-4 with 90%* chatgpt quality.

- Jacob Devlin, Ming-Wei Chang, Kenton Lee, and Kristina Toutanova. 2019. BERT: Pre-training of deep bidirectional transformers for language understanding. In Proceedings of the 2019 Conference of the North American Chapter of the Association for Computational Linguistics: Human Language Technologies, Volume 1 (Long and Short Papers), pages 4171–4186, Minneapolis, Minnesota. Association for Computational Linguistics.
- Significant Gravitas. 2023. Auto-gpt: An autonomous gpt-4 experiment. https://github.com/ Significant-Gravitas/Auto-GPT.
- Shibo Hao, Tianyang Liu, Zhen Wang, and Zhiting Hu. 2023. ToolkenGPT: Augmenting frozen language models with massive tools via tool embeddings. In *Thirty-seventh Conference on Neural Information Processing Systems*.
- Cheng-Yu Hsieh, Si-An Chen, Chun-Liang Li, Yasuhisa Fujii, Alexander Ratner, Chen-Yu Lee, Ranjay Krishna, and Tomas Pfister. 2023. Tool documentation enables zero-shot tool-usage with large language models.
- Kalervo Järvelin and Jaana Kekäläinen. 2002. Cumulated gain-based evaluation of ir techniques. *ACM Trans. Inf. Syst.*, 20(4):422–446.
- Albert Q. Jiang, Alexandre Sablayrolles, Arthur Mensch, Chris Bamford, Devendra Singh Chaplot, Diego de las Casas, Florian Bressand, Gianna Lengyel, Guillaume Lample, Lucile Saulnier, Lélio Renard Lavaud, Marie-Anne Lachaux, Pierre Stock, Teven Le Scao, Thibaut Lavril, Thomas Wang, Timothée Lacroix, and William El Sayed. 2023a. Mistral 7b.
- Huiqiang Jiang, Qianhui Wu, Chin-Yew Lin, Yuqing Yang, and Lili Qiu. 2023b. LLMLingua: Compressing prompts for accelerated inference of large language models. In *Proceedings of the 2023 Conference on Empirical Methods in Natural Language Processing*, pages 13358–13376, Singapore. Association for Computational Linguistics.
- Minghao Li, Yingxiu Zhao, Bowen Yu, Feifan Song, Hangyu Li, Haiyang Yu, Zhoujun Li, Fei Huang, and Yongbin Li. 2023. Api-bank: A comprehensive benchmark for tool-augmented llms. In *Proceedings* of the 2023 Conference on Empirical Methods in Natural Language Processing, EMNLP 2023, Singapore, December 6-10, 2023, pages 3102–3116.
- Pan Lu, Baolin Peng, Hao Cheng, Michel Galley, Kai-Wei Chang, Ying Nian Wu, Song-Chun Zhu, and Jianfeng Gao. 2023. Chameleon: Plug-and-play compositional reasoning with large language models. volume abs/2304.09842.
- Jesse Mu, Xiang Lisa Li, and Noah D. Goodman. 2023. Learning to compress prompts with gist tokens. *CoRR*, abs/2304.08467.

OpenAI. 2022. Chatgpt.

OpenAI. 2023. GPT-4 technical report.

- Long Ouyang, Jeffrey Wu, Xu Jiang, Diogo Almeida, Carroll Wainwright, Pamela Mishkin, Chong Zhang, Sandhini Agarwal, Katarina Slama, Alex Gray, John Schulman, Jacob Hilton, Fraser Kelton, Luke Miller, Maddie Simens, Amanda Askell, Peter Welinder, Paul Christiano, Jan Leike, and Ryan Lowe. 2022. Training language models to follow instructions with human feedback. In Advances in Neural Information Processing Systems.
- Aaron Parisi, Yao Zhao, and Noah Fiedel. 2022. TALM: tool augmented language models. *CoRR*, abs/2205.12255.
- Shishir G. Patil, Tianjun Zhang, Xin Wang, and Joseph E. Gonzalez. 2023. Gorilla: Large language model connected with massive apis. *CoRR*, abs/2305.15334.
- Yujia Qin, Shihao Liang, Yining Ye, Kunlun Zhu, Lan Yan, Yaxi Lu, Yankai Lin, Xin Cong, Xiangru Tang, Bill Qian, Sihan Zhao, Runchu Tian, Ruobing Xie, Jie Zhou, Mark Gerstein, Dahai Li, Zhiyuan Liu, and Maosong Sun. 2023. Toolllm: Facilitating large language models to master 16000+ real-world apis. *CoRR*, abs/2307.16789.
- Timo Schick, Jane Dwivedi-Yu, Roberto Dessì, Roberta Raileanu, Maria Lomeli, Luke Zettlemoyer, Nicola Cancedda, and Thomas Scialom. 2023. Toolformer: Language models can teach themselves to use tools. *CoRR*, abs/2302.04761.
- Yongliang Shen, Kaitao Song, Xu Tan, Dongsheng Li, Weiming Lu, and Yueting Zhuang. 2023a. Hugging-GPT: Solving AI tasks with chatGPT and its friends in hugging face. In *Thirty-seventh Conference on Neural Information Processing Systems*.
- Yongliang Shen, Kaitao Song, Xu Tan, Wenqi Zhang, Kan Ren, Siyu Yuan, Weiming Lu, Dongsheng Li, and Yueting Zhuang. 2023b. Taskbench: Benchmarking large language models for task automation. *arXiv preprint arXiv:2311.18760.*
- Yifan Song, Weimin Xiong, Dawei Zhu, Wenhao Wu, Han Qian, Mingbo Song, Hailiang Huang, Cheng Li, Ke Wang, Rong Yao, Ye Tian, and Sujian Li. 2023. Restgpt: Connecting large language models with real-world restful apis.
- Qiaoyu Tang, Ziliang Deng, Hongyu Lin, Xianpei Han, Qiao Liang, and Le Sun. 2023. Toolalpaca: Generalized tool learning for language models with 3000 simulated cases.
- Gemini Team and Google. 2023. Gemini: A family of highly capable multimodal models.
- Hugo Touvron, Thibaut Lavril, Gautier Izacard, Xavier Martinet, Marie-Anne Lachaux, Timothée Lacroix, Baptiste Rozière, Naman Goyal, Eric Hambro, Faisal

Azhar, Aurélien Rodriguez, Armand Joulin, Edouard Grave, and Guillaume Lample. 2023a. Llama: Open and efficient foundation language models. *CoRR*, abs/2302.13971.

- Hugo Touvron, Louis Martin, Kevin Stone, Peter Albert, Amjad Almahairi, Yasmine Babaei, Nikolay Bashlykov, Soumya Batra, Prajjwal Bhargava, Shruti Bhosale, Dan Bikel, Lukas Blecher, Cristian Canton Ferrer, Moya Chen, Guillem Cucurull, David Esiobu, Jude Fernandes, Jeremy Fu, Wenyin Fu, Brian Fuller, Cynthia Gao, Vedanuj Goswami, Naman Goyal, Anthony Hartshorn, Saghar Hosseini, Rui Hou, Hakan Inan, Marcin Kardas, Viktor Kerkez, Madian Khabsa, Isabel Kloumann, Artem Korenev, Punit Singh Koura, Marie-Anne Lachaux, Thibaut Lavril, Jenya Lee, Diana Liskovich, Yinghai Lu, Yuning Mao, Xavier Martinet, Todor Mihaylov, Pushkar Mishra, Igor Molybog, Yixin Nie, Andrew Poulton, Jeremy Reizenstein, Rashi Rungta, Kalyan Saladi, Alan Schelten, Ruan Silva, Eric Michael Smith, Ranjan Subramanian, Xiaoqing Ellen Tan, Binh Tang, Ross Taylor, Adina Williams, Jian Xiang Kuan, Puxin Xu, Zheng Yan, Iliyan Zarov, Yuchen Zhang, Angela Fan, Melanie Kambadur, Sharan Narang, Aurelien Rodriguez, Robert Stojnic, Sergey Edunov, and Thomas Scialom. 2023b. Llama 2: Open foundation and fine-tuned chat models. CoRR, abs/2307.09288.
- Qiantong Xu, Fenglu Hong, Bo Li, Changran Hu, Zhengyu Chen, and Jian Zhang. 2023. On the tool manipulation capability of open-source large language models.
- Shunyu Yao, Jeffrey Zhao, Dian Yu, Nan Du, Izhak Shafran, Karthik R Narasimhan, and Yuan Cao. 2023. React: Synergizing reasoning and acting in language models. In *The Eleventh International Conference on Learning Representations*.
- Kexun Zhang, Hongqiao Chen, Lei Li, and William Wang. 2023. Syntax error-free and generalizable tool use for llms via finite-state decoding.
- Yuchen Zhuang, Xiang Chen, Tong Yu, Saayan Mitra, Victor Bursztyn, Ryan A. Rossi, Somdeb Sarkhel, and Chao Zhang. 2024. Toolchain*: Efficient action space navigation in large language models with a* search. In *The Twelfth International Conference on Learning Representations*.

A Crowd-sourcing Details for Tool Instruction Evaluation

We have recruited a team of three undergraduates. We pay each annotator \$8/h, exceeding the local minimum wage. The screenshots of the instructions and interface for tool description and functionality guideline annotation are shown in Figure 7 and Figure 8.

B Details of ToolBench

B.1 Success Rate Evaluation

The prompt of the success rate evaluation is given in List 1.

Listing 1: Instruction templates for GPT-4 to evaluate the success rate of the results on ToolBench

```
Please check whether the response can
reasonably and accurately answer the
question. If it can, please output 'YES
'; If not, please output 'NO'
```

You need to give reasons first and then decide whether the response can reasonably and accurately answer the question. You must only output in a parsible JSON format. Two example outputs look like:

```
Example 1: {"Reason": "The reason why
you think the response can reasonably
and accurately answer the question", "
Choice": "Yes"}
"Example 2: {"Reason": "The reason why
you think the response cannot reasonably
and accurately answer the question", "
Choice": "No"}
```

This is the user's question: {question} This is the response: {answer} Output:

B.2 The Details of Baselines on ToolBench

Vicuna-7B (Chiang et al., 2023) is the LLaMA variant fine-tuned on instructions and user-shared conversations. Mistral-Instruct-7B (Jiang et al., 2023a) is the Mistral-7B variant fine-tuned on instructions, which exhibits great instruction-following and reasoning capability. The ReAct in Qin et al. (2023) first decomposes the use request into subtasks and then plans the tool calls to complete the subtasks. The DFSDT in Qin et al. (2023) adopts a depthfirst search-based decision tree to enable LLMs to make deliberate decisions by assessing different reasoning paths.

Following the setting in Qin et al. (2023), for ChatGPT and GPT-4, we directly leverage the func-

tion call to use tools ⁸. For other models, we synthesize input in function call format to these models.

C Robustness Evaluation

In this section, we aim to evaluate the robustness of the task prompts in Table 2. We ask ChatGPT to rewrite these task prompts three times, and the new task prompts are shown in List 2. We sample 100 tool documentations from ToolBench and ask Chat-GPT to generate tool descriptions and tool functionality guidelines based on the new task prompts. Then, we ask two annotators to evaluate the quality of four results (one from our task prompts and three from ChatGPT-generated task prompts). The results in Figure 6 show that the changes to the task prompt, without altering the actual meaning, do not affect the quality of the tool description and tool functionality guidelines, thereby demonstrating the robustness of our prompts.

Listing 2: The ChatGPT generated task prompts for tool description generation and tool function guidelines construction.

```
Prompt -1:
- Tool Description:
Your assignment involves developing a
succinct and practical description on
using a specific tool, as outlined in
its documentation. This description
should focus solely on the tool's
functions, excluding any extraneous
details.
- Tool Function Guidelines:
Create a scenario that incorporates the
use of a specified tool, ensuring it
utilizes the provided parameters.
Receive a description of a tool,
including its purpose and a list of
parameters. Design a scenario that
effectively employs these parameters.
If both "required_parameters" and
optional_parameters" are absent, format
your response as:
{"Scenario": XX, "Parameters": {}}.
```

Prompt - 2:

```
Tool Description:
Your assignment involves crafting a succinct and practical description of a tool, using its documentation as a reference. Focus on outlining the tool's functions, excluding any extraneous details.
Tool Function Guidelines:
Your assignment involves developing a scenario that utilizes a specified tool. Here are the guidelines:
You will receive information about a tool, including its intended use and a
```

⁸https://openai.com/blog/ function-calling-and-other-api-updates

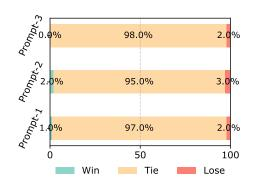


Figure 6: Comparison of our task prompts with Chat-GPT generated task prompts. Percentage of wins, ties and losses are calculated.

```
list of parameters. Your scenario should
incorporate these parameters.
In cases where both "required_parameters
" and "optional_parameters" are absent,
format your response as follows:
{"Scenario": XX, "Parameters": {}}.
```

Prompt - 3:

```
Tool Description:
Your assignment involves writing a
succinct and clear description of a tool
's usage, guided by its documentation.
This description should exclusively
focus on the tool's functions, omitting
any extraneous details.
 Tool Function Guidelines:
Your assignment involves crafting a
scenario that utilizes a specific tool.
Here's how to proceed:
First, familiarize yourself with the
tool's intended use and its available
parameters. Then, design a scenario that
effectively incorporates these
parameters.
In cases where both "required_parameters
 and "optional_parameters" are absent,
format your response as follows:
{"Scenario": XX, "Parameters": {}}.
```

D Prompt Compression Method

We also adopt LLMLingua (Jiang et al., 2023b), a prompt compression method, to identify and remove non-essential tokens in tool documentation. As shown in Table 7, this method can not be applied to our task since it may compress some tokens in parameters and functions, which are essential for successful tool execution.

E Examples of Tool Instruction

E.1 Data Examples of ToolBench

Table 8 presents some examples of tool instructions generated by EASYTOOL in ToolBench for a better understanding.

E.2 Data Examples of RestBench

Table 9 presents some examples of tool instructions generated by EASYTOOL in RestBench for a better understanding.

E.3 Data Examples of FuncQA

Table 10 presents some examples of tool instructions generated by EASYTOOL in FuncQA for a better understanding.

```
Tool Documentation:
{
    "product_id": "api_b04d269d-c7dd-4b84-8e17-6fba24d64d3d".
    "tool_description": "Get Products from Ebay (Unofficial)"
    "home_url": "https://rapidapi.com/felixeschmittfes/api/ebay32/",
    "name": "Ebay",
"title": "Ebay"
    "pricing": "FREEMIUM",
    "tool_name": "Ebay",
    "host": "ebay32.p.rapidapi.com",
    "api_list": [
        {
            "name": "Product Details",
            "url": "https://ebay32.p.rapidapi.com/product/195499451557",
            "description": "Get the product details for a given product id and a
            specific country.\nDefault country is `United States`.\nSpecify country
            with country name or country code.\n\nAllowed countries:\nDefault: `us`\
            n- Germany (de)\n- France (fr)\n- Australia (au)\n- Austria (at)\n-
            Canada (ca)\n- Hong Kong (hk)\n- Ireland (ie)\n- Italy (it)\n- Malaysia
            (my)\n- Netherlands (nl)\n- Singapore (sg)\n- Switzerland (ch)\n- United
             Kingdom (uk)"
            "method": "GET"
            "required_parameters": [
                {
                    "name": "product_id",
                    "type": "NUMBER"
                    "description": "ID of the product. Can be obtained from the url
                    of the product or by using the `/search` endpoint.",
                     "default": "195499451557"
                }
            ],
            "optional_parameters": [
                {
                    "name": "country",
                    "type": "STRING"
                    "description": "Valid country to return offers for.\nValid
                     values are in description of this endpoint.\nDefault: `united
                    states`."
                    "default": "germany"
                },
                {
                    "name": "country_code",
                    "type": "STRING"
                    "description": "Country code of the valid country to return
                    offers for.\nValid values are in description of this endpoint.\
                    nDefault: `us`.",
"default": "de"
                }
            ]
        }
    ]
}
Tool Instruction Compressed By LLMLingua:
{
 "product "_b04d269d-c7be-fba24d64d",
"__
   "Get fromay (Unofficial "://id./fixeschmittfes/ay/ " " " " "FREEM " " ".p. "_ [
  " "Product Details"
            "url": "https://ebay32.p.rapidapi.com/product/195499451557",
            "description": "Get the product details for a given product id and a
            specific country.
Default country is `United States`.
Specify country with country name or country code.
```

Table 7: The original tool documentation and tool instruction compressed by LLMLingua.

Thanks for participating in this HIT! Please spend some time reading this instruction to better understand our HIT! In this hit, you need to first read the tool document and then check whether the tool description for the tool is correct.

Tool documents are mostly sourced from the internet and authored by the service providers. As a result, the original tool descriptions often contain extraneous information such as URLs, product IDs, and recommendation terms, and do not clearly convey the tool's purpose. Moreover, many tools in the inventory have multiple built-in functions that serve various purposes in different scenarios. For example, Google Maps can calculate distances between locations and provide coordinates. However, not all tool functionalities are comprehensively covered in its description. Therefore, we focus on create a concise and effective tool description for the tool based on the tool document, which focuses on the purpose of tools as outlined in the tool documents. Next, you need to manually examine the tool description and check whether the tool description for the tool is correct or not.

Tool Document

Textbox

{ "product_id": "api_22b7f33d-d1fe-4062-b5bc-69bdd3d4e502",
"tool_description": "Unleash the Power of Tokopedia: Effortlessly Retrieve Shop and Product
Information with Our API!",
"home_url": "https://rapidapi.com/dytra/api/tokopedia-super-api/",
"name": "Tokopedia Super API",
"title": "Tokopedia Super API",
"pricing": "FREEMIUM",
"tool_name": "Tokopedia Super API",
"host": "tokopedia-super-api.p.rapidapi.com",
"api_list": [
{
"name": "sortProductsMaster",
"url": "https://tokopedia-super-api.p.rapidapi.com/sortProductsMaster",
"description": "the list of available sorting methods",
"method": "GET",
"required_parameters": [],
"optional_parameters": [],
"code": "import requests
url = "https://tokopedia-super-api.p.rapidapi.com/sortProductsMaster"

Tool Description

Textbox

'Tokopedia Super API' can effortlessly retrieve shop and product information. This tool has 1 API: 1. 'sortProductsMaster' can provide the list of available sorting methods.

Please check whether the tool description for the tool is correct or not.

Correct
Incorrect

Figure 7: The screenshots of the instructions and interface for tool description annotation.

Thanks for participating in this HIT! Please spend some time reading this instruction to better understand our HIT! In this hit, you need to first read the tool functionality guidelines and then check whether the scenarios in examples for the tool is reasonable.

The tool functionality guidelines not only contain the required and optional parameters from the tool documents, but also contain examples generated by large language models (LLMs) to demonstrate how to input parameters, including scenarios and parameter names with values. We have already executed the tool to verify that the parameters are correctly input and yield accurate results. Next, you need to manually assess the plausibility of the scenarios generated by LLMs.

The parameters in tool functionality guidelines

Textbox

```
{
  "name": "Product Details",
 "description": "Get the product details for a given product id and a specific country.",
 "required_parameters": [
    {
      "name": "product_id",
      "type": "NUMBER",
      "description": "ID of the product. Can be obtained from the url of the product or by using the
/search` endpoint.",
      "default": "195499451557"
    }
 1,
  "optional_parameters": [
    {
      "name": "country",
      "type": "STRING",
      "description": "Valid country to return offers for.",
      "default": "germany"
    },
      "name": "country_code",
```

Example

Textbox



Please check whether the scenario in the example is reasonable or not.

Yes
Νο

Figure 8: The screenshots of the instructions and interface for tool functionality guidelines annotation.

```
Tool Description:
/* Example 1 */
'TokopediaApi' can search and retrieve product details from Tokopedia. This tool has
2 APIs: 1. 'Search Product' can search for products on Tokopedia based on a query string and action type. 2. 'Get Product Detail' can retrieve detailed information
about a product on Tokopedia based on its slug.
/* Example 2 */
'Tokopedia Super API' can effortlessly retrieve shop and product information. This tool has 1 API: 1. 'sortProductsMaster' can provide the list of available sorting
methods.
Tool Function Guidelines:
/* Example 1 */
{
     "name": "Search Product",
"description": "Search The Product",
     "required_parameters": [
          {
               "name": "query",
"type": "STRING"
               "description": ""
               "default": "Celana Jeans"
          },
          {
               "name": "act",
"type": "STRING"
               "description": ""
               "default": "search"
          }
    ],
     "optional_parameters": [],
     "Example": {
          "Scenario": "if you want to search for a product with the query 'Celana
          Jeans' using the 'search' action",
          "Parameters": {
    "query": "Celana Jeans",
    "act": "search"
          }
    }
}
/* Example 2 */
{
     "name": "sortProductsMaster",
     "description": "the list of available sorting methods",
     "required_parameters": [],
     "optional_parameters": [],
     "Example": {
          "Scenario": "if you want to retrieve the list of available sorting methods
          for products using Tokopedia Super API",
          "Parameters": {}
    }
}
```

Table 8: The tool instruction of ToolBench generated by EASYTOOL.

```
Tool Description:
/* Example 1 */
'/tv/latest' can get the most newly created TV show.
/* Example 2 */
'/search/collection' can search for collections, which can obtain collection_id.
Tool Function Guidelines:
/* Example 1 */
{
    "tool_usage": "GET /person/{person_id}/tv_credits",
    "Example": {
         "Scenario": "If you want to get the TV show credits of a person with
         person_id 456.",
         "Parameters": {
             "input": "GET /person/456/tv_credits"
         }
    }
}
/* Example 2 */
{
    "tool_usage": "GET /tv/latest",
    "Example": {
        "Scenario": "If you want to get the most newly created TV show.",
"Parameters": {
"input": "GET /tv/latest"
        }
    }
}
```

Table 9: The tool instruction of RestBench generated by EASYTOOL.

```
Tool Description:
/* Example 1 */
'add_' returns the sum of all the arguments passed to it, normalized to 2 decimal
places.
/* Example 2 */
'subtract_' returns the difference of the arguments passed to it, starting with the
first argument and subtracting all subsequent arguments, normalized to 2 decimal
places.
```

```
Tool Function Guidelines:
```

```
/* Example 1 */
{
     "required_parameters":[
          {
               "name":"input",
"type":"List"
          }
    ],
"Example":{
"Scenar
          "Scenario": "if you want to add 2 to 1.",
          "Parameters":{
"input":[2,1]
          }
     }
}
/* Example 2 */
{
     "required_parameters": [
          {
               "name": "input",
"type": "List"
          }
     ],
"Example": {
          "Scenario": "if you want to subtract 2 from 1.",
"Parameters": {
               "input": [1,2]
          }
     }
}
```

Table 10: The tool instruction of FuncQA generated by EASYTOOL.