

LMaaS: Exploring Pricing Strategy of Large Model as a Service for Communication

Panlong Wu, Qi Liu, Yanjie Dong, *Member, IEEE* and Fangxin Wang, *Member, IEEE*

Abstract—The next generation of communication is envisioned to be intelligent communication, that can replace traditional symbolic communication, where highly condensed semantic information considering both source and channel will be extracted and transmitted with high efficiency. The recent popular large models such as GPT4 and the boosting learning techniques lay a solid foundation for the intelligent communication, and prompt the practical deployment of it in the near future. Given the characteristics of “training once and widely use” of those multimodal large language models, we argue that a pay-as-you-go service mode will be suitable in this context, referred to as Large Model as a Service (LMaaS). However, the trading and pricing problem is quite complex with heterogeneous and dynamic customer environments, making the pricing optimization problem challenging in seeking on-hand solutions. In this paper, we aim to fill this gap and formulate the LMaaS market trading as a Stackelberg game with two steps. In the first step, we optimize the seller’s pricing decision and propose an Iterative Model Pricing (IMP) algorithm that optimizes the prices of large models iteratively by reasoning customers’ future rental decisions, which is able to achieve a near-optimal pricing solution. In the second step, we optimize customers’ selection decisions by designing a robust selecting and renting (RSR) algorithm, which is guaranteed to be optimal with rigorous theoretical proof. Extensive experiments confirm the effectiveness and robustness of our algorithms.

Index Terms—Large Model, Stackelberg Game, Model Service Pricing

1 INTRODUCTION

According to Shannon’s theory [1], communication will experience three stages, i.e., symbolic transmission, semantic transmission and effectiveness of transmission. In the past few decades, symbolic communication has ushered an explosive development, from 1G to 5G/B5G, raising the transmission rate to even Gbps. But due to scarce spectrum resources, the room for further improvement is quite limited. As envisioned, the rise of semantic communication (SC) [2], [3], [4] sheds a light on the future of communication, pushing it to evolve to the second stage, where highly condensed semantic information will be extracted and transmitted, rather than the raw symbolic information. Semantic communication is able to empower many applications such as the industrial Internet, 3D video streaming, and the future Metaverse, with great market potential.

In semantic communication architecture, the key components are the semantic encoder and decoder [5], which are usually advanced neural network models, aiming to effectively extract semantic features. The encoder and decoder not only incorporate communication source and task information but also include the communication channel

features, towards feature fusion to better adapt to various conditions. Fig. 1 illustrates a typical semantic communication workflow, where multimodal data will be encoded, transmitted, and decoded in a semantic manner, with the received data ready to satisfy the task requirement. The recent popular large models such as GPT models are expected to be the best choice for semantic communication codecs considering their unprecedented ability in content understanding and generalization.

Training a semantic encoder and decoder represented by large model requires huge endeavor and cost, e.g., only the training of a GPT3 model requires millions of dollars, not to mention the infrastructure cost and the labor cost. Thus, training a semantic model is unlikely to be an individual activity. On the contrary, this kind of service is very suitable to be carried out by service providers since large models are quite in line with the principle of “training once and widely use”. In this context, the pricing strategy of the semantic model for both customers and the service provider to maximize their profit is particularly important.

In the market, the service provider will first release some foundation models with diverse capability and resource consumption, aiming to maximize the potential revenue. Every customer is expected to choose a foundation model according to their own demand and budget to maximize his/her profit. A series of customized supervised fine-tuning, reward modeling, and reinforcement learning are then applied to the selected models to generate the final personalized models, which are then delivered to customers to support high throughput applications such as VR/AR streaming, video analytics, etc.

Solving this pricing problem is difficult with unique challenges in the following two aspects: (1) **Heterogeneity in customer environment**. Different from traditional pricing

- Panlong Wu is with the Future Network of Intelligence Institute and the School of Science and Engineering, The Chinese University of Hong Kong, Shenzhen, Shenzhen 518172, China. E-mail: panlongwu@link.cuhk.edu.cn.
- Qi Liu is with the School of Science and Engineering, The Chinese University of Hong Kong, Shenzhen, Shenzhen 518172, China. E-mail: 120090027@link.cuhk.edu.cn.
- Yanjie Dong is with Shenzhen MSU-BIT University, Shenzhen, China. E-mail: ydong@smbu.edu.cn.
- Fangxin Wang is with the School of Science and Engineering and the Future Network of Intelligence Institute, The Chinese University of Hong Kong, Shenzhen and Guangdong Provincial Key Laboratory of Future Networks of Intelligence. Email: wangfangxin@cuhk.edu.cn.

Manuscript received xxx; revised xxx.

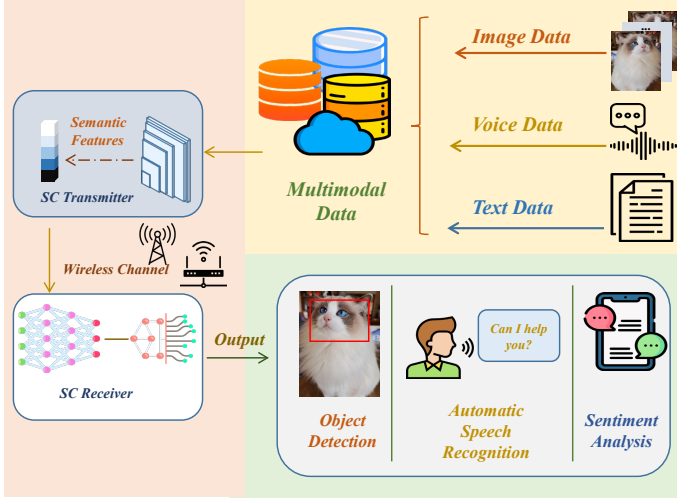


Fig. 1: The multimodal semantic communication workflow.

problems with homogeneous clients, the pricing strategy in the semantic communication context is affected by quite heterogeneous customer environments such as transmission distance, channel condition, and energy capacity, making this problem complex. (2) **Dynamics in customer environment.** Besides heterogeneity, the customer environment is also highly dynamic with strong uncertainty, making it hard to guarantee their profit in the worst case. Existing works [6], [7], [8], [9], [10] on pricing strategy failed to fully consider the dynamics in the environments, and thus cannot guarantee the performance in the worst case.

In this paper, we for the first time fully investigate the semantic model pricing problem between the service provider and multiple customers, and address the above challenges by modeling it as a two-step multi-follower Stackelberg game. In the first step, we optimize the seller's pricing decision, which is jointly determined by the renting revenue and the model training cost. We propose an Iterative Model Pricing (IMP) algorithm that optimizes the price of SC models iteratively by reasoning customers' future rental decisions, which is able to achieve near-optimal performance. In the second step, we optimize customers' selecting and renting decisions, which are affected by the communication cost, model rental cost, and application profit. We formulate the profit maximization problem as a two-stage robust optimization problem. We then design a novel robust selecting and renting (RSR) algorithm that decomposes the problem into a master problem and a subproblem, and solves them iteratively. RSR is able to achieve optimal selection with rigorous theoretical proof.

Extensive experiments are conducted to verify the effectiveness and robustness of our algorithms under various settings. Results show that the RSR algorithm outperforms other baselines by up to 43.96% and IMP algorithm reaches a performance level of 99.61% with 23.46% execution time compared to near-optimal baseline.

In general, our contribution can be summarized as follows:

- To our best knowledge, we are the first to propose the paradigm of Large Model as a Service (LMaaS) and comprehensively consider the pricing problem

TABLE 1: Notations

Notations	Descriptions
τ_n	SC model rent duration of customer n
$b1$	Price of unit energy
U	Number of SC models
N	Number of customers
A	Utility coefficient of customers
T_{\min}	Minimum SC model rent duration
T_{\max}	Maximum SC model rent duration
k_{ψ_n}	Semantic encoding speed of SC model ψ_n
β_{ψ_n}	Price of SC model ψ_n
d_n	Basic transmission distance of customer n
\hat{q}_n	Basic energy budget of customer n
\tilde{r}_n	Maximum deviation of distance
$\tilde{\theta}_n$	Maximum deviation of energy budget
H_{ψ_n}	Basic charge for SC model ψ_n
a_{ψ_n}	Semantic meaning compressibility of SC model ψ_n
d_n	Distance between the device of customer n and its associated base station
N_n	Power of noise at the corresponding base station of customer n

therein, identifying the unique challenges in environment heterogeneity, environment dynamics, and varying training cost.

- We formulate the SC models' trading process into a Stackelberg game including a leading game and a following game. In the leading game, to tackle the seller's profit maximization problem, we propose an IMP algorithm to optimize the seller's model price with near-optimal performance.
- In the following game, to tackle the customers' profit maximization problem, we formulate the following game into a two-stage robust optimization problem and propose a novel RSR algorithm to optimize customers' profit under the worst case. We prove the result will converge to global optimal solution.

2 SYSTEM MODEL

In this section, we first articulate the SC market as a one-leader-multi-follower Stackelberg game, where both the seller and customers aim to maximize their own profits. As depicted in Fig. 2, the SC market is composed of two main entities: the seller and customers. The first entity is the seller that is responsible for training and providing SC models with different expenditures and capabilities. The second entity is a set of customers that decide the SC models selection and duration of renting the selected SC models. More specifically, we have N customers and U SC models in the considered Stackelberg game. We denote the price for SC model renting by $[\beta_u]_{u=1}^U$, the model selection indicator by $[\psi_n]_{n=1}^N$, and the duration of customer n using SC model u by $[\tau_n]_{n=1}^N$.

Definition 1 (Stackelberg Equilibrium). The Stackelberg equilibrium (SE) denotes an action (i.e., a set of SC model prices $[\beta_u^*]_{u=1}^U$, SC model selection indicator $[\psi_n^*]_{n=1}^N$ and model renting duration $[\tau_n^*]_{n=1}^N$) that allows the seller and N customers to maximize their own profits. Moreover, the entity who deviates from such action results in its own profit loss. The SE action satisfies

$$\Upsilon([\beta_u^*, \psi_n^*, \tau_n^*]_{n=1, u=1}^{N, U}) \geq \Upsilon([\beta_u, \psi_n^*, \tau_n^*]_{n=1, u=1}^{N, U}) \quad (1a)$$

$$\Psi([\beta_u^*, \psi_n^*, \tau_n^*]_{n=1, u=1}^{N, U}) \geq \Psi([\beta_u^*, \psi_n, \tau_n]_{n=1, u=1}^{N, U}) \quad (1b)$$

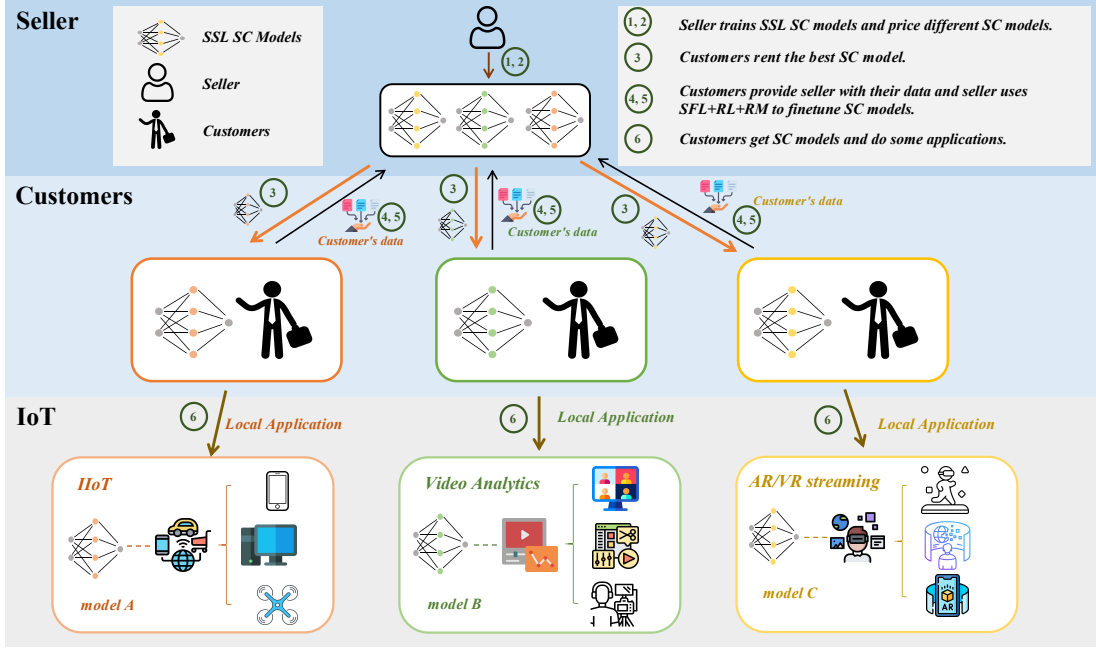


Fig. 2: The semantic communication market includes a seller and multiple customers. Seller prices different semantic communication models and customers decide model selection and rent duration.

where the profit of the seller is denoted by Υ , and the profit of customers is denoted by Ψ .

In the SC market, the procedures of the formulated Stackelberg game are as follows: 1) the seller uses self-supervised learning (SSL) to train several SSL SC models of different architectures and scales with different capabilities [11]; 2) the seller prices different SSL SC models according to their capabilities; 3) the customers choose from the SSL SC models within their budget to maximize their own income after obtaining the renting prices of SSL SC models; 4) the customers provide the seller with their data, such as the channel state information and some historical data samples; 5) the seller utilizes the data of customers to perform supervised fine-tuning, reward modeling, and reinforcement learning to customize the SC model based on the demands of customers¹; 6) the customers obtain the fine-tuned SC model for subsequent tasks².

By considering path loss and random noise in wireless channel [13], we can capture the energy consumption per bit due to data transmission of the semantic features by

$$q_{n,u}^{trans} = d_n^\epsilon N_n a_u \quad (2)$$

where ϵ is the path loss exponent; the term d_n denotes the distance between the device of customer n and its associated base station³; the term N_n denotes the power of additive white Gaussian noise at the base station [14]; and

1. For example, the data transmission for video analytics focuses more on improving the accuracy of machine learning tasks such as object detection and image classification while the data transmission for VR/AR video focuses more on improving users' quality of experience.

2. For example, companies like Apple and Meta can use SC models to enhance data transmission efficiency and support AR/VR streaming which requires high throughput and low latency [12].

3. In this paper, we assume that each customer owns a single device. This assumption can be easily extended to accommodate scenarios where a customer has multiple devices.

the term a_u denotes the semantic meaning compressibility of SC model u . For example, a more powerful SC model can compress the original data into semantic features with smaller size.

The unit energy expenditure of semantic features transmission by customer n with SC model u is

$$S_{n,u} = b_1 q_{n,u}^{trans} \quad (3)$$

where b_1 is the price of unit energy.

The total amount of original data encoded and transmitted by customer n using SC model u is

$$p_{n,u} = k_u \tau_n \quad (4)$$

where k_u represents the semantic encoding speed of SC model u , and τ_n is the renting duration of SC model by customer n .

Based on (3) and (4), the data transmission cost is obtained as

$$C_{n,u}^{trans} = p_{n,u} S_{n,u}. \quad (5)$$

2.1 Utility of Customers

The fluctuations of the deployment environment can lead to significant profit loss for customers when such fluctuations are omitted during problem formulation. Edge devices are often not fully charged when first used which will result in an uncertain energy budget [15]. Moreover, the devices of customers can have uncertain distances to the corresponding base station on moving scenes such as autonomous driving and UAV monitoring. To mitigate the profit loss, we reformulate the profit maximization problem into a two-stage robust optimization problem and propose a novel algorithm that has strong resistance to uncertainty and risk called RSR based on C&CG [16] to optimize the total profit of all customers.

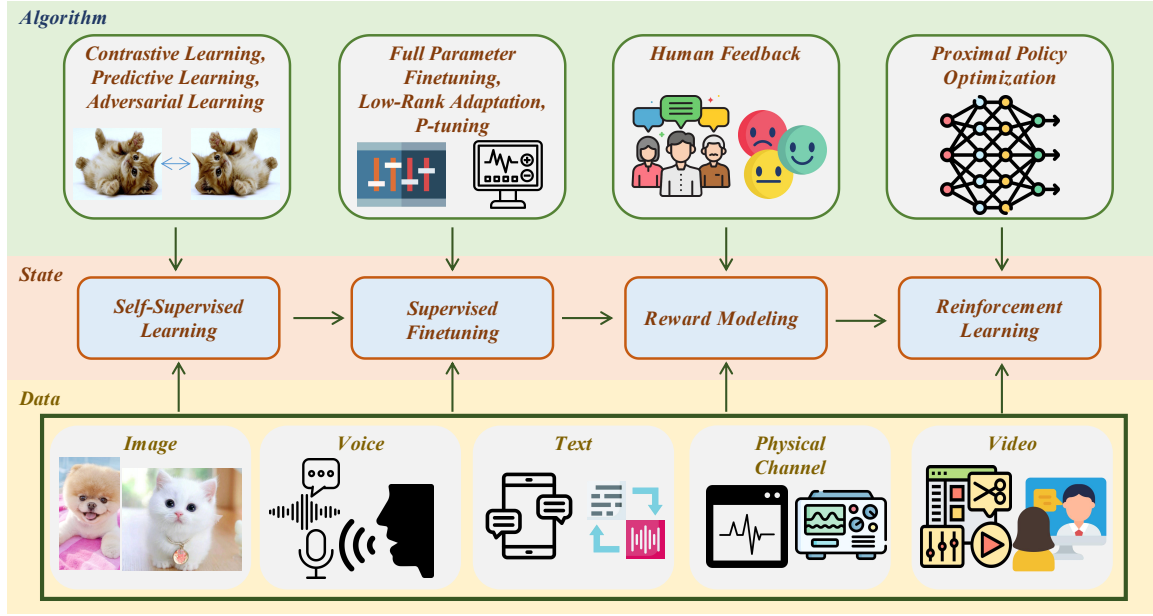


Fig. 3: The training description of multimodal large language models, consisting of four parts: self-supervised learning, supervised fine-tuning, reward modeling, and reinforcement learning.

More specifically, the uncertainties of transmission distance d_n and energy budget q_n are respectively denoted by

$$D = \{d_n = \hat{d}_n + g_n \tilde{r}_n, g_n \in [0, 1], \sum_{n=1}^N g_n \leq \gamma\} \quad (6)$$

and

$$Q = \{q_n = \hat{q}_n + h_n \tilde{\theta}_n, h_n \in [0, 1], \sum_{n=1}^N h_n \leq \eta\} \quad (7)$$

where \hat{d}_n and \hat{q}_n are basic transmission distance and energy budget for customer n ; the term \tilde{r}_n and $\tilde{\theta}_n$ are denoted as the maximum deviation of distance and energy budget; the term γ and η are constants that introduced to control the instability of the environment.

Due to the marginal impact of the economic market, we capture the income of each customer via a logarithmic function [9]. Based on the (2)–(5), We formulate a two-stage robust optimization problem as

$$\min_{[\psi_n, \tau_n]_{n=1}^N} \max_{[d_n, q_n]_{n=1}^N} \sum_{n=1}^N [H_{\psi_n} + R_n(\psi_n, \tau_n)] \quad (8a)$$

$$\text{s.t. } p_n, \psi_n q_n^{\text{trans}} \leq q_n, n \in [N] \quad (8b)$$

$$T_{\min} \leq \tau_n \leq T_{\max}, n \in [N] \quad (8c)$$

$$d_n \in D, q_n \in Q, n \in [N] \quad (8d)$$

where ψ_n denotes the indicator of SC model for customer n ; the term A denotes the utility coefficient; the term β_{ψ_n} denotes the price of SC model ψ_n ; the term H_{ψ_n} denotes the basic charge for SC model ψ_n ; T_{\max} and T_{\min} are the maximum and minimum rent duration of an SC model, $[N]$ denotes the set of indices of N customers, and $R_n(\psi_n, \tau_n)$ is introduced as

$$R_n(\psi_n, \tau_n) = C_{n, \psi_n}^{\text{trans}} + \tau_n \beta_{\psi_n} - A \log(1 + k_{\psi_n} \tau_n) \quad (9)$$

for notation simplification.

2.2 Utility of the seller

The training process of a multimodal large language model is illustrated in Fig. 3, which consists of four parts: self-supervised learning (SSL), supervised fine-tuning (SFT), reward modeling (RM), and reinforcement learning (RL). The functionalities of the four parts are described as

- The SSL phase incorporates techniques like contrast learning and predictive modeling. While the supervised learning relies on labeled data that demand for significant expenditure of human and financial resources, the SSL has the advantage of leveraging vast amounts of unlabeled data. For instance, GPT3 [17] is trained over 450 billion byte-pair-encoded tokens gathered from various sources, including Common Crawl and Wikipedia.
- In the SFT phase, the model is further trained on specific tasks or domains. SFT involves training the model with labels on a more specific dataset that is carefully generated or curated to learn task-specific behaviors. In this part, various algorithms can be used such as Low-Rank Adaptation (LoRA) [18], P-tuning [19] to do fine-tuning with low computation cost.
- RM phase can be employed to further enhance the behavior of the model. Instead of solely relying on supervised labels, reward signals are utilized to provide feedback on the quality of the generated outputs. These reward signals can stem from various sources, including human feedback such as user ratings or other objective metrics.
- In the RL phase, techniques such as Proximal Policy Optimization (PPO) [20] can be utilized to optimize the performance of the model. The model generates responses, and it adapts its parameters based on the reward signal to enhance the quality of its outputs.

During training a SC model, the SFT, RM, and RL phases are based on the output of the SSL phase. Moreover, different customers require different SFT, RM, and RL phases based on the same SSL phase. Thus, we define the cost per use of the SC model u at the seller as

$$\text{cost}_u^s = b_{2,u} N_u([\beta_u]_{u=1}^U) + b_3 \quad (10)$$

where the term $b_{2,u}$ is the cost of SC model u in SFT, RM, and RL phases; the term b_3 is the cost of SSL phase; and $N_u([\beta_u]_{u=1}^U)$ denotes the number of customers renting SC model u . More specifically, the value of $N_u([\beta_u]_{u=1}^U)$ is obtained as

$$\mathbf{1}_{n,u} = \begin{cases} 1, & \psi_n^* = u \\ 0, & \text{otherwise.} \end{cases} \quad (11)$$

Denote the optimal solution to (8) by $[\psi_n^*, \tau_n^*]_{n=1}^N$. We observe from (8) that the optimal renting duration $[\tau_n^*]_{n=1}^N$ is a function of renting prices $[\beta_u]_{u=1}^U$ of SC models. After observing the renting duration $[\tau_n^*]_{n=1}^N$ and SC model selection indicator $[\psi_n^*]_{n=1}^N$, the objective of the seller is to maximize its own profit by deciding the renting prices of SC models as

$$\max_{[\beta_u]_{u=1}^U} \sum_{n=1}^N \tau_n^*([\beta_u]_{u=1}^U) \beta_{\psi_n^*} - \sum_{u=1}^U \text{cost}_u^s \quad (12)$$

where the term $\tau_n^*([\beta_u]_{u=1}^U) \beta_{\psi_n^*}$ is the collected revenue from customer n .

3 ALGORITHM DESIGN

3.1 Customer Algorithm Design

The proposed two-stage robust optimization problem is decomposed into a master problem (\mathcal{MP}) and a subproblem (\mathcal{SP}). As shown in Algorithm 1, the RSR procedures obtain the optimal solution by iteratively solving the \mathcal{MP} and the \mathcal{SP} . The \mathcal{MP} is

$$\min_{[\psi_n]_{n=1}^N, \alpha} \sum_{n=1}^N H_{\psi_n} + \alpha \quad (13a)$$

$$\text{s.t.} \sum_{n=1}^N [C_{n,\psi_n}^{\text{trans},l} + \tau_n^l \beta_{\psi_n} - A \log(1 + k_{\psi_n} \tau_n^l)] \leq \alpha, l \in \mathbf{O} \quad (13b)$$

$$k_{\psi_n} \tau_n^l d_{n,K+1}^{*\epsilon} N_n a_{\psi_n} - q_{n,l}^* \leq 0, n \in [N], l \leq K \quad (13c)$$

$$T_{\min} \leq \tau_n^l \leq T_{\max}, n \in [N], l \leq K \quad (13d)$$

$$C_{n,\psi_n}^{\text{trans},l} = k_{\psi_n} \tau_n^l b_1 d_{n,l}^{*\epsilon} N_n a_{\psi_n}, n \in [N], l \leq K \quad (13e)$$

where the term α denotes the upper bound of the objective functions of all the K iterations; the term l denotes the iteration index; the term \mathbf{O} denotes the set that contains all the index of the iteration that the \mathcal{SP} is feasible and the term K denotes the total iteration number; and, the term $d_{n,l}^*$ and $q_{n,l}^*$ denote the optimal solution get from the \mathcal{SP} in the l -th iteration.

Given the SC model decision from the \mathcal{MP} , the \mathcal{SP} is to identify the worst case. The \mathcal{SP} is set to positive infinite when infeasible. The \mathcal{SP} can be expressed as

$$\mathcal{Q}(\psi_n^*) = \max_{[d_n, q_n]_{n=1}^N} \min_{[\tau_n]_{n=1}^N} \sum_{n=1}^N R_n(\psi_n^*, \tau_n) \quad (14a)$$

$$\text{s.t.} k_{\psi_n^*} \tau_n d_{n,K+1}^{*\epsilon} N_n a_{\psi_n^*} - q_n \leq 0, n \in [N] \quad (14b)$$

$$T_{\min} \leq \tau_n \leq T_{\max}, n \in [N]. \quad (14c)$$

Algorithm 1 Robust Selecting and Renting (RSR) Algorithm

Initiation: Set error tolerance ϵ , set $K = 0$, set $UB = +\infty$, $LB = -\infty$, $\mathbf{O} = \emptyset$.

- 1: **while** $UB - LB > \frac{\epsilon}{|LB|}$ **do**
- 2: Solve the \mathcal{MP} to obtain the optimal solution $([\beta_{u,K+1}^*]_{u=1}^U, \alpha_{K+1}^*, [\tau_n^{1*}]_{n=1}^N, \dots, [\tau_n^{K*}]_{n=1}^N)$.
- 3: Update $LB = \alpha_{K+1}^* + \sum_{n=1}^N H_{\psi_n^*, K+1}$.
- 4: Obtain the dual problem for the inner problem of \mathcal{SP} .
- 5: Update $UB = \min\{UB, \mathcal{Q}([\psi_n^*]_{n=1}^N) + \sum_{n=1}^N H_{\psi_n^*, K+1}\}$ by solving \mathcal{SP} .
- 6: **if** $\mathcal{Q}([\psi_n^*]_{n=1}^N) < +\infty$ **then**
- 7: create new variables $([\tau_n^{K+1}]_{n=1}^N)$ and add the following constraints to \mathcal{MP}

$$\sum_{n=1}^N [C_{n,\psi_n}^{\text{trans},K+1} + \tau_n^{K+1} \beta_{\psi_n} - A \log(1 + k_{\psi_n} \tau_n^{K+1})] \leq \alpha$$

$$k_{\psi_n} \tau_n^{K+1} d_{n,K+1}^{*\epsilon} N_n a_{\psi_n} - q_{n,K+1}^* \leq 0, n \in [N]$$

$$T_{\min} \leq \tau_n^{K+1} \leq T_{\max}, n \in [N]$$

- 8: Set $K \leftarrow K + 1$, $\mathbf{O} = \mathbf{O} \cup \{K + 1\}$.
- 9: **end if**
- 10: **if** $\mathcal{Q}([\psi_n^*]_{n=1}^N) = +\infty$ **then**
- 11: add the following constraints to \mathcal{MP}

$$k_{\psi_n} \tau_n^{K+1} d_{n,K+1}^{*\epsilon} N_n a_{\psi_n} - q_{n,K+1}^* \leq 0, n \in [N]$$

$$T_{\min} \leq \tau_n^{K+1} \leq T_{\max}, n \in [N]$$

- 12: Set $K \leftarrow K + 1$.
- 13: **end if**
- 14: **end while**

The subproblem is a bi-level optimization problem and we transform the inner problem of \mathcal{SP} into its dual problem and absorb it into the outer problem to form an equivalent single level optimization problem.

Proposition 1. For the inner problem of the \mathcal{SP} , the dual problem and the primal problem have the same optimal value.

Proof: The proposition is proven by demonstrating its convexity and satisfying the Slater's condition.

- Function $-\sum_{n=1}^N A \log(1 + k_{\psi_n^*} \tau_n)$ and $\sum_{n=1}^N (C_{n,\psi_n^*}^{\text{trans}} + \tau_n \beta_{\psi_n^*})$ are convex functions w.r.t τ_n ;
- All the constraints are linear constraints;
- According to the composition rule, the objective function in the inner problem of the subproblem is a convex function;
- Define $\mathcal{D} = \{\tau_n | T_{\min} \leq \tau_n \leq T_{\max} \cup \tau_n \leq \frac{q_n}{k_{\psi_n^*} d_{n,K+1}^{*\epsilon} N_n a_{\psi_n^*}}\}$.

There exists a feasible τ_n satisfying $\tau_n \in \text{relint} \mathcal{D}$ with $k_{\psi_n^*} \tau_n d_{n,K+1}^{*\epsilon} N_n a_{\psi_n^*} - q_n < 0, T_{\min} < \tau_n < T_{\max}, n \in [N]$. Therefore, the Slater's condition is satisfied [21];

- Strong duality holds for the inner problem of the subproblem, resulting in the same optimal value as its dual problem.

We complete the proof. \square

The Lagrangian of the inner problem of the \mathcal{SP} is

$$\begin{aligned} L([\tau_n, \lambda_n, \mu_n, \theta_n]_{n=1}^N) \\ = \sum_{n=1}^N R_n(\psi_n^*, \tau_n) + \sum_{n=1}^N \lambda_n (k_{\psi_n^*} \tau_n d_n^\epsilon N_n a_{\psi_n^*} - q_n) \\ + \sum_{n=1}^N \mu_n (\tau_n - T_{\max}) + \sum_{n=1}^N \theta_n (T_{\min} - \tau_n). \end{aligned} \quad (15)$$

Construct Lagrange dual function

$$g([\lambda_n, \mu_n, \theta_n]_{n=1}^N) = \inf_{[\tau_n]_{n=1}^N} L([\tau_n, \lambda_n, \mu_n, \theta_n]_{n=1}^N). \quad (16)$$

Based on the definition of $R_n(\psi_n, \tau_n)$, we obtain the expression of τ_n as

$$\tau_n = \frac{-A}{\theta_n - \mu_n - k_{\psi_n^*} d_n^\epsilon N_n a_{\psi_n^*} (b_1 + \lambda_n) - \beta_{\psi_n^*}} - \frac{1}{k_{\psi_n^*}}. \quad (17)$$

According to the Karush-Khun-Tucker condition, we can transform the \mathcal{SP} into the following single level optimization problem.

$$\max_{[d_n, q_n]_{n=1}^N} \sum_{n=1}^N R_n(\psi_n^*, \tau_n) \quad (18a)$$

$$\text{s.t. } k_{\psi_n^*} \tau_n d_n^\epsilon N_n a_{\psi_n^*} - q_n \leq 0, n \in [N] \quad (18b)$$

$$T_{\min} \leq \tau_n \leq T_{\max}, n \in [N] \quad (18c)$$

$$(k_{\psi_n^*} \tau_n d_n^\epsilon N_n a_{\psi_n^*} - q_n) \lambda_n = 0, n \in [N] \quad (18d)$$

$$(\tau_n - T_{\max}) \mu_n = 0, n \in [N] \quad (18e)$$

$$(T_{\min} - \tau_n) \theta_n = 0, n \in [N] \quad (18f)$$

$$\lambda_n, \mu_n, \theta_n \geq 0, n \in [N] \quad (18g)$$

$$(6), (7), \text{ and } (17) \quad (18h)$$

Proposition 2. The proposed RSR algorithm guarantees the existence of a small $\epsilon > 0$ such that $UB - LB < \frac{\epsilon}{|LB|}$. This implies that RSR algorithm is able to provide a tight approximation of the optimal solution within a small margin of error $\frac{\epsilon}{|LB|}$.

Proof: In RSR algorithm, $LB = \alpha_{K+1}^* + \sum_{n=1}^N H_{\psi_n^*, K+1}$ can be considered as a relaxation of the original optimization problem because of only considering part of the scenes. This lower bound will rise with more scenes incorporated in the subproblem. The procedure of getting $UB = \min\{UB, \mathcal{Q}([\psi_{n, K+1}^*]_{n=1}^N) + \sum_{n=1}^N H_{\psi_n^*, K+1}\}$ is equivalent to splitting the original problem into two independent problems and solving them separately and then take the min of the existing value and this value. In each iteration of RSR algorithm, the upper bound is non-increasing. With the increase of iteration number, $UB - LB < \frac{\epsilon}{|LB|}$ will be reached. \square

3.2 Seller Algorithm Design

The goal of the seller is to maximize its profit by adjusting the unit price per time of SC models that they lend to customers. As the leader in the Stackelberg game, the seller has the first-mover advantage and can set the SC model price first. Customers, upon receiving the prices of different SC models, then decide the best SC models and rent duration to maximize their profit.

Algorithm 2 Iterative Model Pricing (IMP) Algorithm

Input: max_num

Output: best price $[\beta_u^*]_{u=1}^U$

- 1: Initialize feasible prices for all models $[\beta_u^{(0)}]_{u=1}^U$. Get the original SC model selection and rent duration of customers $[\psi_n^{(0)}]_{n=1}^N, [\tau_n^{(0)}]_{n=1}^N$ and calculate the seller's initial profit $\Upsilon([\beta_u^{(0)}, \psi_n^{(0)}, \tau_n^{(0)}]_{n=1, u=1}^{N, U})$.
- 2: **while** $v < max_num$ **do**
- 3: Add prices of SC models by adding an δ to $\zeta^{(v)}$ and broadcast them to customers, then customers decide best SC models and rent duration given prices of SC models. Then the seller calculates its profit.
- 4: Reduce prices of SC models by reducing an δ to $\zeta^{(v)}$ and broadcast them to customers, then customers decide best SC models and rent duration given prices of SC models. Then the seller calculates its profit.
- 5: Update the price of SC models $[\beta_u^{(v)}]_{u=1}^U$ through equation (19) and (20).
- 6: Set $v \leftarrow v + 1$.
- 7: **end while**

To address the seller pricing challenge, we propose an IMP algorithm to iteratively improve the seller's strategy. We set $\beta_{\psi_n} = \zeta \psi_n + \eta$ and adjust SC model price by changing ζ . By adjusting the lending prices and using the profit as feedback, the seller can infer the direction of improvement of its profit and refine SC model prices. The pseudocode for IMP algorithm is presented in Algorithm 2. In each iteration, the seller increases the price of SC models by a small value and broadcasts to customers. Next, RSR algorithm is applied to obtain the best SC models selection and rent duration decision of customers given that prices. With this response, the seller can calculate its profit. Then seller decreases the prices of SC models by a small value and broadcasts to customers and calculates its profit. Finally, seller updates SC models prices through equation (19) and (20)

$$\zeta^{(v+1)} = \zeta^{(v)} + \chi \left(\frac{\partial \Upsilon}{\partial \zeta^{(v)}} \right) \quad (19)$$

where χ is the step size to control the speed of price changing; the term v denotes the iteration number. In practice, we use the numerical result to approximate the partial derivative.

$$\frac{\partial \Upsilon}{\partial \zeta^{(v)}} \approx \frac{\Upsilon(\zeta^{(v)} + \delta) - \Upsilon(\zeta^{(v)} - \delta)}{2\delta} \quad (20)$$

where δ is a small constant. We set multiple start prices to better reach near-optimal prices. IMP algorithm terminates when the number of iterations reaches the maximum iteration number.

4 PERFORMANCE EVALUATION

In this section, we conduct comprehensive experiments to verify the effectiveness of our proposed algorithm under different settings. We also discuss how different configurations can affect the results of our experiments.

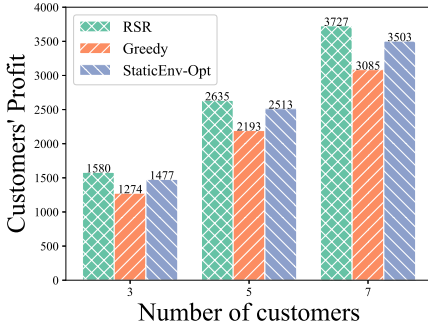


Fig. 4: Profit of customers with different # of customers

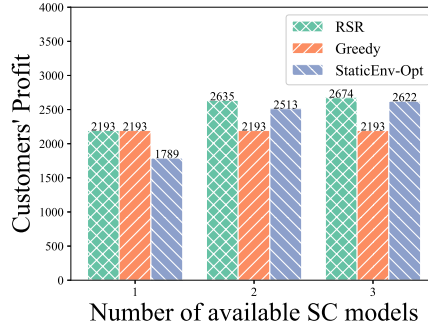


Fig. 5: Profit of customers with different # of SC models

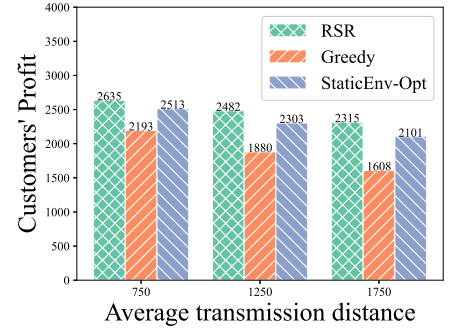
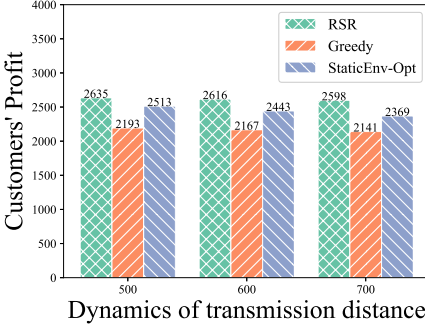
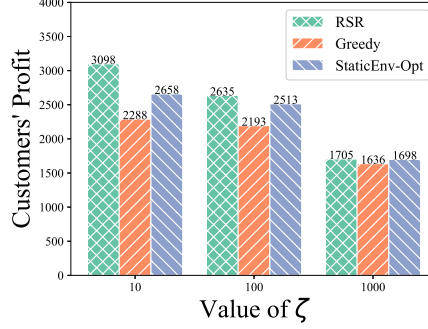
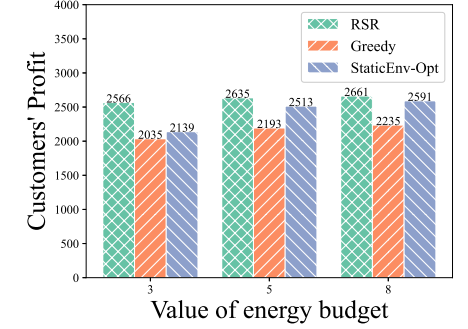
Fig. 6: Profit of customers with different transmission distance d_n Fig. 7: Profit of customers with different maximum transmission distance fluctuation \tilde{r}_n 

Fig. 8: Profit of customers with different SC models prices

Fig. 9: Profit of customers with different energy budget q_n

4.1 Experiments Setup

The noise power is -77 dBm [22]. The value of path loss exponent ϵ is 3. The value of the utility coefficient A is 100. The value of the price of unit energy b_1 is 100.⁴ The maximum deviation of the energy budget is set to 2W. The maximum deviation of the semantic features transmission distance is set to 500m. The minimum rent duration and maximum rent duration are set to 0 and 100 units of time. The default average semantic features transmission distance d is set to 750m. The default customer number is set to 5 in the customers' profit evaluation part and 3 in the seller's profit evaluation part. The default SC model number is set to 2. The default energy budget is set to 5W. We assume that SC models with larger model indexes have more powerful capabilities. Semantic encoding speed k_u decreases linearly with the model index u and semantic meaning compressibility a_u is inversely proportional to model index u .

4.2 Customers' Profit Evaluation.

To verify the effectiveness of the proposed RSR algorithm, we compare customers' total profit with the following base-lines.

- *Greedy*: Customers rent the cheapest SC model and optimize the rent duration according to the ability and consumption of the SC model.
- *Static Environment Optimal Algorithm (StaticEnv-Opt)* [9]: Customers select the SC model and decide the

rent duration according to the deterministic case by ignoring the fluctuation of the environment.

Impact of the number of customers. Fig. 4 illustrates customers' total profit under different number of customers. Customer numbers are set to 3, 5, and 7 respectively. Results show that RSR algorithm achieves the highest profit in all situations. It has a higher profit from 20.15% to 26.7% compared to Greedy algorithm in all three settings and it has a higher profit from 4.85% to 6.97% compared to StaticEnv-Opt algorithm in all three settings.

Impact of the number of available SC models. Fig. 5 indicates customers' total profit under different number of available SC models. Available SC models are set to be 1, 2, and 3 respectively. Customers have a maximum profit gain of 21.93% and 22.58% compared to Greedy and StaticEnv-Opt algorithms. When the available SC model number is one, the profit of RSR and Greedy algorithm are the same because of choosing the same SC model and doing optimal rent duration decision. The profits of RSR and StaticEnv-Opt algorithm show a non-decrease trend with the increase of available SC models while the results of Greedy algorithms stay the same. This is because customers can choose more cost-effective SC models in RSR and StaticEnv-Opt algorithms according to their own budgets when there are multiple SC models in the market.

Impact of semantic features transmission distances. We set the semantic features transmission distance to be 750, 1250, and 1750 meters to test the effectiveness of our algorithm in different transmission distances. Fig. 6 shows customers' total profit decreases with the increase

4. The parameter setting is just one example, the efficiency and superior performance of our algorithm holds for all settings.

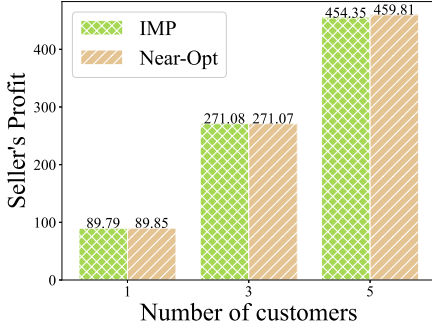


Fig. 10: Profit of seller with different # of customers

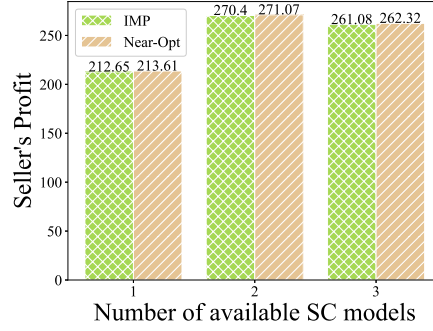
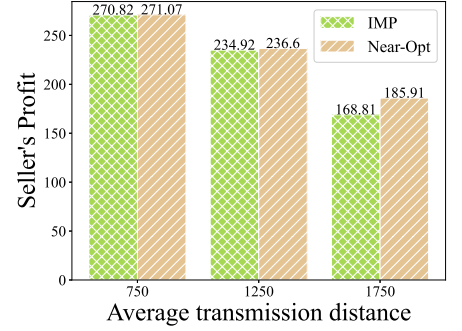


Fig. 11: Profit of seller with different # of SC models

Fig. 12: Profit of seller with different transmission distance d_n

of average semantic features transmission distances. This is due to longer distances will cause larger semantic features transmission energy costs thus will harm customers' profit. Our algorithm has a profit loss gain of 20.15%, 32.02%, and 43.96% compared to Greedy algorithm when the transmission distance is 750, 1250, and 1750 meters. Compared to StaticEnv-Opt algorithm, our algorithm has a profit gain of 4.85%, 7.77%, and 10.18% under all three transmission distance settings.

Impact of dynamics of semantic features transmission distances. We illustrate the profit of customers at different levels of dynamics in semantic features transmission distances. in Fig. 7. Results show that RSR algorithm achieves a higher profit from 20.15% to 21.34% compared to Greedy algorithm and achieves a higher profit from 4.85% to 9.66% compared to StaticEnv-Opt algorithm. It can be observed that with the increase of dynamics of the distance, RSR algorithm has more advantages than the two baseline methods. This is because considering the fluctuation of the environment enables RSR to be more robust in worse cases.

Impact of renting price of SC models. Fig. 8 shows the profit of customers given different renting prices for the same SC model. Results show that RSR algorithm achieves a maximum higher profit of 16.55% compared to StaticEnv-Opt algorithm and achieves a maximum higher profit of 35.40% compared to Greedy algorithm.

Impact of energy budgets. We indicate the profit of customers given different energy budgets in Fig. 9. Results show that RSR algorithm achieves a maximum higher profit of 19.96% compared to StaticEnv-Opt algorithm and achieves a maximum higher profit of 26.09% compared to Greedy algorithm.

4.3 Seller's Profit Evaluation.

We test IMP algorithm in various situations. We discuss the profit of the seller with different settings and compare it with the following near-optimal baseline. The allowable range for ζ is set to $\zeta \in [10, 1000]$. The total number of iterations of IMP algorithm is set to 150.

- *Near Optimal (Near-Opt) Algorithm:* Divide the allowable price range evenly into many small intervals and then exhaustively enumerate the values of the boundary points of each interval to calculate the income of the seller, and take the corresponding price

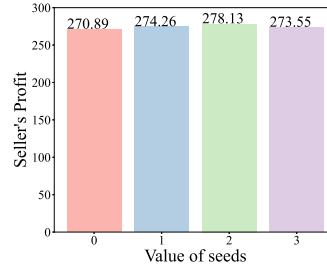


Fig. 13: Profit of seller with different random seed

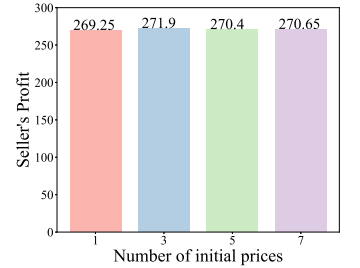


Fig. 14: Profit of seller with different # of initial prices

when the income is the largest as the final pricing. The default number of intervals is set to 1000.

Impact of number of customers. Fig. 10 illustrates the profit of seller when there are different number of customers. More specifically, we discuss cases when the number of customers is 1, 3, and 5. From the results we can find that the seller's profit increases with the increase in the number of customers. Compared to Near-Opt baseline, IMP algorithm has a profit loss of 0.67% with 1 customer, achieves nearly equal profit when with 3 customers, and a profit loss of 1.01% with 5 customers.

Impact of the number of available SC models. We show the profit of the seller in various number of available SC models in Fig. 11. Specifically, we discuss the case when number of SC models in the market are 1, 2, and 3. IMP algorithm has a performance loss of 0.45%, 0.25%, and 0.47% compared to Near-Opt baseline when available SC model numbers are 1, 2, and 3 respectively.

Impact of semantic features transmission distances. Fig. 12 indicates the profit of the seller under different semantic features transmission distances. We vary the average distance between the devices of customers and corresponding base stations to be 750, 1250, and 1750 meters and analyze the resulting profit of the seller. IMP algorithm has a profit loss of 0.09%-9.2% compared to Near-Opt algorithm. Our findings indicate that the profit of the seller decreases as the average distance increases. This is due to the fact that when the semantic features transmission distance is shorter, customers have lower transmission costs and are willing to rent SC models for longer periods of time under the same budget, resulting in increased collected revenue from customers. The SC models selection of customers can result in different costs to the seller in SFT, RM, and RL phases.

TABLE 2: Comparison of performance and computation overhead.

Algorithm	Increase Compared to IMP	
	Profit of seller	Execution time
Near-Opt (1000)	100.39%	426.22%
Near-Opt (4000)	100.54%	1440.45%

Longer semantic features transmission distance may lead to customers choosing inferior SC models thereby reducing the training cost of the seller. So, It is not always the case that the profit of the seller increases monotonically with the decrease of semantic features transmission distances of customers.

Impact of the value of random seed. Fig. 13 illustrates the profit of the seller under different random seeds. More specifically, we select 4 different seeds and calculate the profit of the seller. It can be observed that the profit has a maximum fluctuation of 1.43% compared to the mean value of all the profits which illustrates the robustness of IMP algorithm under various seeds.

Impact of the number of initial prices. Fig. 14 illustrates the profit of the seller under different number of initial prices which are set to 1, 3, 5, and 7. We set the total number of iterations to be the same to guarantee the fairness of the comparison. Results show that the IMP can achieve good performance in various number of initial prices. We can observe that the seller has the maximum profit when the initial prices number is 3 and has the minimum profit when it is 1. The maximum profit has a profit gain of 0.98% compared to the minimum profit, which indicates the robustness of IMP under different number of initial prices.

Comparison of performance and execution time. Table 2 compares the profit of the seller and execution time of IMP algorithm and Near-Opt algorithm. We use Near-Opt (1000) to represent the Near-Opt algorithm with 1000 intervals and Near-Opt (4000) to represent the Near-Opt algorithm with 4000 intervals. We can find that IMP algorithm can save 76.54% of execution time with only a performance loss of 0.39% compared to Near-Opt (1000). Also, IMP algorithm exhibits a maximum profit loss of 0.53% but achieves a maximum execution time saving of 93.05% compared to Near-Opt (4000).

5 RELATED WORK

5.1 Semantic Communication System Design

Farsad et al. [23] propose an LSTM-based encoder-decoder structure that jointly encodes the source and communication channel, leading to a significant performance gain compared to traditional coding methods that treat these components separately. Xie et al. [5] introduce a transformer-based semantic communication system that employs the large language model Bert to better calculate the semantic similarity between the received text and the original text. The authors also utilize transfer learning to adapt the system to dynamic environments. In [24], Weng et al. utilize a squeeze-and-excitation network design for the transmission of speech signals and verified its effectiveness in a real multimedia system. Xie et al. [25] design a special distributed lite semantic communication system with limited power consumption to meet the needs of IoT devices. Xie et al. [26] focus

on multi-model transmission and developed a semantic communication system based on Resnet-101 and Bi-LSTM to transmit both image and text information. The system is tested in a visual question answering situation. Yan et al. [27] propose the concept of semantic spectral efficiency (S-SE) and apply it to resource allocation in a circular network environment. Simulation results demonstrate the effectiveness of the proposed approach.

5.2 Semantic Communication Market Design

Ismail et al. [28] study the impact of semantic communication in Metaverse and propose an auction mechanism design based on VCG mechanism. Liew et al. [29] propose a deep learning based auction mechanism in a hierarchical trading system of semantic communication models to motivate different SC model providers to share semantic engines. They perform a text transmission case using semantic communication and the proposed incentive mechanisms design. Liew et al. [30] research on the economic issue of energy of semantic communication systems especially in the IoT environment. IoT devices act as bidders and use a proposed deep learning auction mechanism to bid for energy from Hybrid Access Point (H-AP) to achieve Optimal Profit, Individual Rationality, and Incentive Compatibility. Luong et al. [31] study the computation, storage, communication, and networking perspective of Metaverse as well as the role of semantic communication and design a deep learning based auction algorithm. They test it on a Metaverse semantic communication system and prove the outstanding performance compared to baselines.

5.3 Pricing in The Internet of Things

Ding et al. [9] use two-stage Stackelberg game and three-stage game to study the optimal pricing in IoT networks in three interaction structures: 1) Coordinated interaction structure; 2) Vertically-uncoordinated interaction structure; 3) Horizontally-uncoordinated interaction structure. Li et al. [32] study the optimal pricing for peer-to-peer sharing platforms. They define the concept of 'price of information' and show that a simple uniform price scheme can take the place of complicated pricing algorithms. Zhang et al. [33] study the optimal data and tethering pricing in Mobile Crowdsourced Internet Access networks. Jin et al. [34] model the requesters' competitive task pricing in Mobile Crowd Sensing into a Markov game and propose a computation efficient task pricing algorithm for requesters in the system to motivate more workers to work on their tasks. Mao et al. [35] propose MSimple and MGeneral algorithms to deal with one type of buyers and multiple types of buyers respectively in the IoT data market. They further propose an MPractical algorithm with a logarithmic approximation ratio to improve the speed of solving the profit maximization problem. Results show their superiority compared to baselines.

6 CONCLUSIONS

In this paper, we propose the concept of Large Model as a Service (LMaaS) and conduct a study to analyze the pricing and rental strategies of semantic communication

(SC) models, with a specific focus on the utilization of multimodal large language models. We model the interaction between the seller and the customers as a Stackelberg game. Specifically, we consider a scenario where there is uncertainty in the environment and further propose a robust selecting and renting (RSR) algorithm to optimize the profit of customers in the worst case. Additionally, we propose an Iterative Model Pricing (IMP) algorithm to optimize the seller's profits. Finally, we conduct extensive experiments under various settings and demonstrate the effectiveness and robustness of our proposed algorithms compared to baseline methods.

REFERENCES

- [1] A. Vaswani, N. Shazeer, N. Parmar, J. Uszkoreit, L. Jones, A. N. Gomez, Ł. Kaiser, and I. Polosukhin, "Attention is all you need," in *Proceedings of Advances in neural information processing systems (NIPS)*, vol. 30, 2017.
- [2] Z. Qin, X. Tao, J. Lu, W. Tong, and G. Y. Li, "Semantic communications: Principles and challenges," *arXiv preprint arXiv:2201.01389*, 2021.
- [3] J. Dai, S. Wang, K. Tan, Z. Si, X. Qin, K. Niu, and P. Zhang, "Nonlinear transform source-channel coding for semantic communications," *IEEE Journal on Selected Areas in Communications*, vol. 40, no. 8, pp. 2300–2316, 2022.
- [4] C. Dong, H. Liang, X. Xu, S. Han, B. Wang, and P. Zhang, "Semantic communication system based on semantic slice models propagation," *IEEE Journal on Selected Areas in Communications*, vol. 41, no. 1, pp. 202–213, 2022.
- [5] H. Xie, Z. Qin, G. Y. Li, and B.-H. Juang, "Deep learning enabled semantic communication systems," *IEEE Transactions on Signal Processing*, vol. 69, pp. 2663–2675, 2021.
- [6] G. S. Aujla, M. Singh, N. Kumar, and A. Y. Zomaya, "Stackelberg game for energy-aware resource allocation to sustain data centers using res," *IEEE Transactions on Cloud Computing*, vol. 7, no. 4, pp. 1109–1123, 2017.
- [7] Y. Su, W. Fan, Y. Liu, and F. Wu, "Game-based pricing and task offloading in mobile edge computing enabled edge-cloud systems," *arXiv preprint arXiv:2101.05628*, 2021.
- [8] F. Li, H. Yao, J. Du, C. Jiang, and Y. Qian, "Stackelberg game-based computation offloading in social and cognitive industrial internet of things," *IEEE Transactions on Industrial Informatics*, vol. 16, no. 8, pp. 5444–5455, 2019.
- [9] N. Ding, L. Gao, and J. Huang, "Optimal pricing design for coordinated and uncoordinated iot networks," *IEEE Transactions on Mobile Computing*, 2022.
- [10] J. He, Q. Ma, M. Zhang, and J. Huang, "Optimal fresh data sampling and trading," in *Proceedings of International Symposium on Modeling and Optimization in Mobile, Ad hoc, and Wireless Networks (WiOpt)*. IEEE, 2021, pp. 1–8.
- [11] J. Kaplan, S. McCandlish, T. Henighan, T. B. Brown, B. Chess, R. Child, S. Gray, A. Radford, J. Wu, and D. Amodei, "Scaling laws for neural language models," 2020.
- [12] M. Chen, W. Saad, and C. Yin, "Virtual reality over wireless networks: Quality-of-service model and learning-based resource management," *IEEE Transactions on Communications*, vol. 66, no. 11, pp. 5621–5635, 2018.
- [13] Y. Hao, M. Chen, L. Hu, M. S. Hossain, and A. Ghoneim, "Energy efficient task caching and offloading for mobile edge computing," *IEEE Access*, vol. 6, pp. 11 365–11 373, 2018.
- [14] S. Wang, Y.-C. Wu, M. Xia, R. Wang, and H. V. Poor, "Machine intelligence at the edge with learning centric power allocation," *IEEE Transactions on Wireless Communications*, vol. 19, no. 11, pp. 7293–7308, 2020.
- [15] P. Dhabai and N. Tiwari, "Analysis of variation in power flows due to uncertain solar farm power output and its location in network," in *2020 IEEE International Conference for Innovation in Technology (INOCON)*. IEEE, 2020, pp. 1–4.
- [16] B. Zeng and L. Zhao, "Solving two-stage robust optimization problems using a column-and-constraint generation method," *Operations Research Letters*, vol. 41, no. 5, pp. 457–461, 2013.
- [17] T. Brown, B. Mann, N. Ryder, M. Subbiah, J. D. Kaplan, P. Dhariwal, A. Neelakantan, P. Shyam, G. Sastry, A. Askell *et al.*, "Language models are few-shot learners," *Advances in neural information processing systems (NeurIPS)*, vol. 33, pp. 1877–1901, 2020.
- [18] E. J. Hu, P. Wallis, Z. Allen-Zhu, Y. Li, S. Wang, L. Wang, W. Chen *et al.*, "Lora: Low-rank adaptation of large language models," in *Proceedings of International Conference on Learning Representations (ICLR)*, 2021.
- [19] X. Liu, K. Ji, Y. Fu, W. Tam, Z. Du, Z. Yang, and J. Tang, "P-tuning: Prompt tuning can be comparable to fine-tuning across scales and tasks," in *Proceedings of the 60th Annual Meeting of the Association for Computational Linguistics (Volume 2: Short Papers)*, 2022, pp. 61–68.
- [20] J. Schulman, F. Wolski, P. Dhariwal, A. Radford, and O. Klimov, "Proximal policy optimization algorithms," *arXiv preprint arXiv:1707.06347*, 2017.
- [21] S. P. Boyd and L. Vandenberghe, *Convex optimization*. Cambridge university press, 2004.
- [22] S. Wang, R. Wang, Q. Hao, Y.-C. Wu, and H. V. Poor, "Learning centric power allocation for edge intelligence," in *ICC 2020-2020 IEEE International Conference on Communications (ICC)*. IEEE, 2020, pp. 1–6.
- [23] N. Farsad, M. Rao, and A. Goldsmith, "Deep learning for joint source-channel coding of text," in *Proceedings of IEEE international conference on acoustics, speech and signal processing (ICASSP)*. IEEE, 2018, pp. 2326–2330.
- [24] Z. Weng and Z. Qin, "Semantic communication systems for speech transmission," *IEEE Journal on Selected Areas in Communications*, vol. 39, no. 8, pp. 2434–2444, 2021.
- [25] H. Xie and Z. Qin, "A lite distributed semantic communication system for internet of things," *IEEE Journal on Selected Areas in Communications*, vol. 39, no. 1, pp. 142–153, 2020.
- [26] H. Xie, Z. Qin, and G. Y. Li, "Task-oriented multi-user semantic communications for vqa," *IEEE Wireless Communications Letters*, vol. 11, no. 3, pp. 553–557, 2021.
- [27] L. Yan, Z. Qin, R. Zhang, Y. Li, and G. Y. Li, "Resource allocation for text semantic communications," *IEEE Wireless Communications Letters*, vol. 11, no. 7, pp. 1394–1398, 2022.
- [28] L. Ismail, D. Niyato, S. Sun, D. I. Kim, M. Erol-Kantarci, and C. Miao, "Semantic information market for the metaverse: An auction based approach," *arXiv preprint arXiv:2204.04878*, 2022.
- [29] Z. Q. Liew, H. Du, W. Y. B. Lim, Z. Xiong, D. Niyato, C. Miao, and D. I. Kim, "Economics of semantic communication system: An auction approach," *IEEE Transactions on Vehicular Technology*, 2023.
- [30] Z. Q. Liew, Y. Cheng, W. Y. B. Lim, D. Niyato, C. Miao, and S. Sun, "Economics of semantic communication system in wireless powered internet of things," in *Proceedings IEEE International Conference on Acoustics, Speech and Signal Processing (ICASSP)*. IEEE, 2022, pp. 8637–8641.
- [31] N. C. Luong, Q.-V. Pham, T. Huynh-The, V.-D. Nguyen, D. W. K. Ng, and S. Chatzinotas, "Edge computing for semantic communication enabled metaverse: An incentive mechanism design," *arXiv preprint arXiv:2212.06463*, 2022.
- [32] Y. Li, C. A. Courcoubetis, L. Duan, and R. Weber, "Optimal pricing for peer-to-peer sharing with network externalities," *IEEE/ACM Transactions on Networking*, vol. 29, no. 1, pp. 148–161, 2021.
- [33] M. Zhang, L. Gao, J. Huang, and M. Honig, "Cooperative and competitive operator pricing for mobile crowdsourced internet access," in *Proceedings of IEEE International Conference on Computer Communications (INFOCOM)*. IEEE, 2017, pp. 1–9.
- [34] H. Jin, H. Guo, L. Su, K. Nahrstedt, and X. Wang, "Dynamic task pricing in multi-requester mobile crowd sensing with markov correlated equilibrium," in *Proceedings of IEEE International Conference on Computer Communications (INFOCOM)*. IEEE, 2019, pp. 1063–1071.
- [35] W. Mao, Z. Zheng, and F. Wu, "Pricing for revenue maximization in iot data markets: An information design perspective," in *Proceedings of IEEE International Conference on Computer Communications (INFOCOM)*. IEEE, 2019, pp. 1837–1845.