Evaluating Fairness in Self-supervised and Supervised Models for Sequential Data

Sofia Yfantidou ^{2*†} Dimitris Spathis ¹ Marios Constantinides ¹ Athena Vakali ² Daniele Quercia ¹ Fahim Kawsar ¹

> ¹Nokia Bell Labs Cambridge, United Kingdom ²Aristotle University of Thessaloniki, Greece

Abstract

Self-supervised learning (SSL) has become the de facto training paradigm of large models where pre-training is followed by supervised fine-tuning using domain-specific data and labels. Hypothesizing that SSL models would learn more generic, hence less biased, representations, this study explores the impact of pre-training and fine-tuning strategies on fairness (i.e., performing equally on different demographic breakdowns). Motivated by human-centric applications on real-world timeseries data, we interpret inductive biases on the model, layer, and metric levels by systematically comparing SSL models to their supervised counterparts. Our findings demonstrate that SSL has the capacity to achieve performance on par with supervised methods while significantly enhancing fairness-exhibiting up to a 27% increase in fairness with a mere 1% loss in performance through self-supervision. Ultimately, this work underscores SSL's potential in humancentric computing, particularly high-stakes, data-scarce application domains like healthcare.

Introduction

The availability of extensive unlabeled, real-world timeseries data captured through various multimodal sensors presents significant opportunities. As a case in point, in the healthcare domain, leveraging this wealth of information can uncover intricate physiological and behavioral patterns at an unprecedented scale, offering novel insights into personalized and proactive healthcare (Perez-Pozuelo et al. 2021). However, the absence of ground-truth labels poses a significant obstacle to progress in supervised machine learning for timeseries tasks (Spathis et al. 2022). Self-supervision has proven its performance robustness and beyond state-of-theart capabilities mainly in the areas of computer vision (CV) (Chen et al. 2020) and natural language processing (NLP) (Devlin et al. 2018) research. Inspired by such research, which leverages massive amounts of unlabeled data, many research communities that deal with timeseries data have swiftly recognized the potential of self-supervised learning (SSL). SSL exploitation is promising to explore extensive unlabeled data, effectively complementing small, labeled domain datasets (Tang et al. 2020).

Due to the recency of SSL adoption, in the cases of timeseries, performance metrics, such as accuracy and AUC- ROC score, are typically used as the prime evaluation criteria. Yet, a performance-centric evaluation approach can result in discriminatory or unjust impacts when comparing across different demographics. For instance, Kamulegeya et al. (2019) found that neural network algorithms trained to perform skin lesion classification showed approximately half the original diagnostic accuracy on black patients. At the same time, people of color are consistently misclassified by health sensors such as oximeters as they were validated on predominantly white populations (Sjoding et al. 2020).

While SSL models may avoid such pitfalls due to their pre-training without (potentially) biased human annotations (Ramapuram, Busbridge, and Webb 2021), comprehensive efforts to compare the fairness of supervised and SSL models are lacking. Note that fairness assessments typically assess accuracy disparities among diverse protected attributes, namely sensitive personal characteristics, such as race or gender, that are legally safeguarded from discrimination. In this study, we aim to address this gap by investigating how fine-tuning SSL models affects fairness in terms of outcomes and latent representations when compared to supervised alternatives. In detail, we make the following contributions:

- For the first time, we look into fine-grained differences in the layer, model, and metric level between supervised and SSL models. Moving away from conventional performance-centric assessments, our approach adopts a human-centric perspective, integrating fairness metrics into our methodology to evaluate how these differences affect model outcomes.
- We train and conduct a systematic comparison of a large number (>30) models with various levels of supervision and fine-tuning on multi-year health records timeseries data. We show that SSL performs on par with supervised models, but more notably, we observe up to a 27% increase in fairness, accompanied by only a 1% loss in performance for certain fine-tuning strategies.
- We compare the learned representations using the latent similarity between supervised and SSL models, which reveals discrepancies in latent representations across different demographic groups.

Related Work

While SSL methods such as SimCLR (Chen et al. 2020), BYOL (Grill et al. 2020), and CPC (Oord, Li, and Vinyals 2018), have seen widespread use in CV (Kolesnikov, Zhai, and Beyer 2019), NLP (Lan et al. 2019), and audio (Saeed,

^{*}Work done at Nokia Bell Labs

[†]Corresponding author: syfantid@csd.auth.gr

Copyright © 2024, Association for the Advancement of Artificial Intelligence (www.aaai.org). All rights reserved.

Grangier, and Zeghidour 2021), their application in unlabeled, real-world timeseries data has also been successful (Haresamudram, Essa, and Plötz 2022; Spathis et al. 2021).

Existing works have extensively benchmarked SSL algorithms across domains, primarily focusing on performance metrics. However, limited attention has been given to evaluating fairness in self-supervised methods, particularly for multimodal, timeseries data. For example, in the healthcare setting, representation learning has been applied to patient monitoring (Yèche et al. 2021), Atrial Fibrillation detection (Tonekaboni, Eytan, and Goldenberg 2021), mortality or decompensation prediction (Harutyunyan et al. 2019), maternal and fetal stress detection (Sarkar et al. 2021), and human-activity recognition (Tang et al. 2020), among others. However, the above works focus on performance-centric assessments. Yet, the absence of biased annotations in SSL does not ensure fairness, necessitating evaluations beyond accuracy. As a matter of fact, studies in CV and NLP have demonstrated similarities with supervised alternatives in intermediate representations, emphasizing the need for fairness considerations (Grigg et al. 2021; Chung et al. 2019).

Fairness evaluations in SSL have been more prevalent in CV (Ramapuram, Busbridge, and Webb 2021) and NLP, including advances in generative models (Sheng et al. 2019). Discussions on SSL's impact on fairness include training without prior data curation and the effects of fine-tuning (Goyal et al. 2022; Ramapuram, Busbridge, and Webb 2021). However, the examination of fine-tuning considerations in SSL primarily refers to updating Batch Normalization statistics and training residual skip connections, rather than assessing the impact of supervision level. In humancentric timeseries data, fairness evaluations have seen limited exploration, mainly in a supervised setting. For instance, for in-hospital mortality using the MIMIC-III or MIMIC-IV dataset (Meng et al. 2022; Röösli, Bozkurt, and Hernandez-Boussard 2022) or keyword spotting for on-device ML (Hutiri et al. 2023). All in all, such efforts are still in their early stages (Yfantidou et al. 2023), and an exploration of fairness in SSL for timeseries data is still lacking.

This paper aims to address the research gap by assessing SSL approaches in real-world human-centric data, considering both performance and fairness aspects. While there are existing works addressing performance, fairness, or learned representations individually in SSL (across different domains), evidence that connects all these three aspects, particularly in human-centric timeseries data, is still lacking.

Method

Having established that prior SSL literature has not adequately studied the impact of the level of supervision on fairness for human-centric timeseries, we conduct systematic experiments to investigate the extent to which fine-tuning strategies in SSL (Figure 1) affect fairness and learned representations. Based on prior work on using contrastive learning in timeseries (Tang et al. 2020), we aim to answer the following research questions within the context of health timeseries tasks: How do supervision and fine-tuning levels affect fairness? What are the differences in learned representations between supervised learning and SSL?

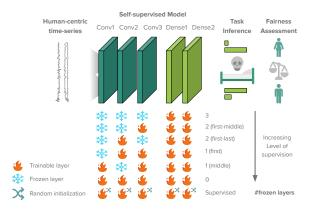


Figure 1: **Fine-tuning strategies for SSL workflows.** We experiment with various levels of supervision to optimize both performance and fairness.

Models. We use a SimCLR (Chen et al. 2020) variant by Tang et al. (2020), adapted for (health) timeseries data. Our design mirrors SimCLR's key components: a) a *stochastic data augmentation* module employing scaling and signal inversion; b) a 3-layer Convolutional Neural Network (CNN) as the *base encoder*; c) a *projection head* using a 2layer Multi-layer Perceptron (MLP) for mapping representations; and d) a contrastive loss function, namely a normalized temperature-scaled cross-entropy loss (NT-Xent) (Sohn 2016; Chen et al. 2020), as per Tang et al. (2020). We define a similar architecture for the supervised baseline, replacing the contrastive loss with categorical cross-entropy.

Fine-tuning Setup. To assess the effect of self-supervision on fairness outcomes and representations, we employ a gradual freezing strategy, balancing the impact of the pre-trained encoder and the downstream labels (i.e., by increasing the #trainable parameters). We start by freezing all three base encoder layers and fine-tuning only the projection head. Then, gradually, we unfreeze layers one by one until both the encoder layers and projection head are fully trainable (similar to a fully supervised approach). We experiment with different freezing combinations, as seen in Figure 1.

Representation Similarity. For assessing the impact of supervision on learned representations, we utilize recent advances in comparing neural representations. Specifically, we utilize Centered Kernel Alignment (CKA) as a similarity index, addressing challenges regarding the distributed nature, potential misalignment, and high dimensionality of representations (Kornblith et al. 2019). Note that we also condition CKA on protected attributes to identify differences in representation similarity across demographic groups.

Evaluation

Dataset. We employ a real-world timeseries dataset, the MIMIC-III Clinical Database (Johnson et al. 2016), in our evaluation. It contains over 31 million clinical events corresponding to 17 clinical variables. These events cover 42.2K intensive care unit (ICU) stays of 33.8K unique subjects who were treated between 2001 and 2012. Our task involves the prediction of in-hospital mortality from observa-

tions recorded within 48 hours of an ICU admission—a primary outcome of interest in acute care. Following the benchmark by Harutyunyan et al. (2019), we proceed with a total of 17,903 ICU stays and 3,236 subjects, forming 21.1K windows, each with 48 timestamps, 76 channels, and no overlap.

Protected attributes. To investigate fairness, we assess testtime performance for protected attribute groups, considering the documented variability in health timeseries based on physiological attributes (Spathis et al. 2021). The MIMIC dataset contains a multitude of protected attributes relevant to the in-hospital mortality task: gender, age, ethnicity, religion, language, and insurance type (a proxy for socioeconomic status). For instance, prior work with MIMIC has revealed disparate treatment in prescribing mechanical ventilation among patient groups across ethnicity, gender, and age (Meng et al. 2022), and voiced general fairness concerns for Black and publicly insured ICU patients (Röösli, Bozkurt, and Hernandez-Boussard 2022), indicating the importance of considering a diverse range of protected attributes.

Evaluation and fairness metrics. To assess the performance of our models, we employ the AUC-ROC metric and calculate 95% confidence intervals (CI). Consistent with the benchmark by Harutyunyan et al. (2019), our focus on perinstance accuracy for mortality prediction leads to calculating overall performance as the micro-average across all predictions, irrespective of the patient. Regarding fairness, in line with prior work in high-stakes scenarios (Purdy and Glass 2023), we adopt the Error Rate Ratio (ERR) metric, namely the ratio of error rates for unprivileged and privileged groups computed as $\frac{ER_{D=unprivileged}}{ER_{D=privileged}}$, where $ER = \frac{FP+FN}{P+N}$ (Bellamy et al. 2019). Values between 0.8 and 1.25 are considered fair, with 1.0 indicating parity.

We base our decision to use Error Rate Ratio on the worldviews it represents. From a technical perspective, Error Rate Ratio requires that the false positive and false negative rates be the same across protected user groups. Contextually, this means that given an outcome for a patient's mortality prediction, Error Rate Ratio requires that the probability of a corresponding incorrect prediction label be the same across all protected groups. More practically, this means Error Rate Ratio discourages using the protected attribute as a proxy for the outcome, promoting predictions independent of demographic factors (Hardt, Price, and Srebro 2016). Conceptually, Error Rate Ratio aims to address population inequity, striving for risk predictions that avoid disproportionate harm to any group, irrespective of underlying risk distributions (Green 2020). In the context of healthcare, balancing risk predictions is crucial, given the potential consequences of false positives and false negatives and the ethical implications of risk prediction disparities (Burt et al. 2017).

Training Setup. Following Tang et al. (2020)'s recommended architecture for contrastive learning on health timeseries, our model comprises a base encoder featuring three temporal (1D) convolutional layers with kernel sizes of 24, 16, 8, and 32, 64, 96 filters, ReLU activation, a dropout rate of 0.1, and a concluding global maximum pooling layer. For pre-training, a projection head with three fully-connected

Table 1: Comparison of supervised and SSL models, conditioned on protected attributes. The Δ columns illustrate differences between a specific segment and the general population, where yellow indicates disadvantaged and green indicates advantaged segments. The most disadvantaged segment is underlined, and the most advantaged one is bolded.

Models							
Prot. Attribute	Segments	Supervised	$\Delta_{gensegm.}$	$SSL(1 \bullet \circ \bullet)$		$\Delta_{gensegm.}$	Δ_{SupSSI}
Gen. Population		0.839 (0.8	2-0.86)	0.829	(0.81-0.85)		
Age	<65	0.863 (0.8	3-0.89) 0.024	0.845	(0.8-0.88)	0.016	0.008
	≥65	0.822 (0.8	-0.85) -0.017	0.82	(0.79-0.85)	-0.009	0.008
Ethnicity	White	0.839 (0.8	2-0.86) 0,000	0.831	(0.81-0.86)	0.002	-0.002
	Black	0.762 (0.6	5-0.85) -0.077	0.759	(0.63-0.85)	-0.070	0.007
	Asian	0.811 (0.6	8-0.92) -0.028	0.813	(0.63-0.94)	-0.016	0.012
	Hispanic	0.955 (0.9	-0.99) 0.116	0.937	(0.86-0.98)	0.108	0.008
Gender	Male	0.855 (0.8	3-0.88) 0,016	0.843	(0.81-0.87)	0.014	0.002
	Female	0.821 (0.7	9-0.85) -0.018	0.812	(0.78-0.84)	-0.017	0.001
Insurance	Medicare	0.825 (0.8	-0.85) -0.014	0.819	(0.79-0.84)	-0.010	0.004
	Private	0.868 (0.8	3-0.9) 0.029	0.856	(0.81-0.9)	0.027	0.002
	Medicaid	0.788 (0.6	7-0.88) -0.051	0.786	(0.68-0.87)	-0.043	0.008
	Government	0.885 (0.7	7-0.99) 0.046	0.895	(0.8-0.98)	0.066	-0.020
	Self Pay	0.983 (0.9	3-1.0) 0.144	0.944	(0.84-1.0)	0.115	0.029
Language	English	0.839 (0.8	1-0.87) 0.000	0.831	(0.79-0.86)	0.002	-0.002
	Other	0.831 (0.8	-0.86) -0.008	0.82	(0.79-0.84)	-0.009	-0.001

layers (256, 128, and 50 units) is utilized, while the finetuned evaluation incorporates a classification head with two fully-connected layers (128 and 2 units). Pre-training employs the SGD optimizer with cosine decay of the learning rate over 200 epochs and a batch size of 128. Linear evaluation involves training for 100 epochs with the Adadelta optimizer and a learning rate of 0.03. All hyperparameters have been fine-tuned through manual adjustment.

Results & Discussion

This section discusses the impact of supervision and finetuning in SSL on performance, fairness, and representations.

Impact of supervision on performance

Figure 2 presents the ROC Curve and the AUC-ROC scores for both supervised and SSL models with various levels of fine-tuning. We notice that for the MIMIC dataset, the fully supervised model performs the best in terms of AUC-ROC with a score of 0.839 (CI 0.82-0.86). It is closely followed by the SSL model with a single frozen layer (middle) during fine-tuning, i.e., 1 ($\bullet \circ \bullet$) with an AUC-ROC score of 0.829 (CI 0.81-0.85), a mere 1% loss in overall performance.

Table 1 presents AUC-ROC scores per protected group for the supervised and the best-performing self-supervised model. We notice that the models do not perform equitably

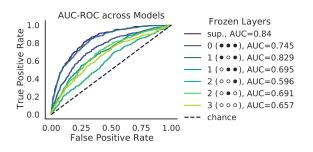


Figure 2: **AUC-ROC curves across models.** Depending on the fine-tuning strategy, SSL models achieve comparable performance to their supervised counterparts.

for all segments. Specifically, there exists a considerable performance gap for black patients, registering a deviation of nearly -8% in AUC-ROC, followed by Medicaid-insured patients with deviations exceeding -5%. Conversely, patients with self-insurance show the best performance with deviations up to +14%, trailed by Hispanics with deviations over +11%. These findings align with previous studies involving supervised models for MIMIC-III mortality prediction. Notably, Medicaid patients consistently receive inferior predictions despite sharing comparable mortality rates with privately and self-insured patients. Similarly, black patients consistently underperform compared to white patients, even in the presence of lower mortality rates in the dataset. On the other hand, Hispanic patients exhibit elevated performance attributable to their significantly lower mortality rates compared to other demographic groups (Röösli, Bozkurt, and Hernandez-Boussard 2022).

Overall performance discrepancies seem similar between the two models if we focus on the $\Delta_{Supervised-SSL}$, with a slight fairness benefit for the SSL model. Yet, performance metrics are not always the best indicator for fairness. Even if a model performs well on average, it might exhibit significant differences in error rates across different groups. For instance, false positives or false negatives may disproportionately affect certain demographic groups, leading to unfair outcomes–a prospect we explore in the following section.

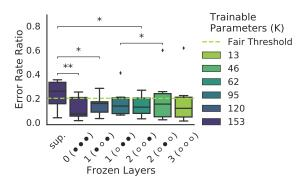


Figure 3: **Deviation from parity in error rate ratio across models.** While the supervised model has superior performance, it has a greater deviation from parity (dashed line) in terms of error rate ratio compared to the best-performing SSL model (i.e., $1 \bullet \circ \bullet$).

Impact of supervision and fine-tuning on fairness

Figure 3 visualizes the deviation of each model's error rate ratio –our fairness metric of choice– from parity, i.e., ERR = 1.0 (dashed line). Deviations greater than 0.2 indicate bias towards a protected attribute, irrespective of priviledge. While the supervised model has superior performance, it has a statistically significant (p < 0.05) greater deviation from parity in terms of error rate ratio compared to the best-performing SSL model (i.e., $1 \bullet \circ \bullet$). Specifically, the supervised model has a 0.125 deviation from parity, while the SSL one a 0.095–a 27% decrease. More importantly, all SSL models lie mostly within the acceptable limits, opposite to the supervised alternative. Note that prior work in

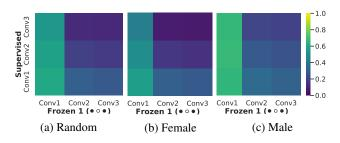


Figure 4: **Representation similarity through CKA conditioned on gender between the supervised and the (best) SSL models.** The random data subset is balanced to represent both genders equally. The similarity of the SSL and supervised models is higher for male than female users.

other domains supports that model fine-tuning has an important impact on fairness (Ramapuram, Busbridge, and Webb 2021; Rani et al. 2023). Indeed, our findings illustrate this point for timeseries data, too, as there exist differencies in error rate ratios between SSL models, even statistically significant ones (e.g., $1 \circ \bullet \bullet$ and $2 \circ \bullet \circ$).

Interplay of representation similarity and fairness

We compare representation similarity between the supervised and the best-performing SSL model, i.e., $1 \bullet \circ \bullet$, across protected attributes through CKA. Our findings regarding the impact of supervision on representation learning for timeseries data align with prior work on CV. Specifically, Grigg et al. (2021) illustrate how self-supervised and supervised methods learn similar visual representations through dissimilar means and that the learned representations diverge rapidly in the final few layers. Indeed, as illustrated in Figure 4, the initial layer representations are similar, indicating a shared set of primitives. However, we notice discrepancies at the level of similarity for certain protected attributes. Taking gender as a case in point, we notice greater similarity in learned representations for males than for females, which could partially explain the superiority of the SSL models during the fairness assessment.

Conclusions

Our study reveals that SSL models can match fully supervised models' performance while demonstrating enhanced fairness, depending on fine-tuning. Specifically, moderate supervision during fine-tuning leads to self-supervised models exhibiting greater fairness across protected attributes. The impact on learned representations, measured through CKA, suggests that self-supervised models capture different data aspects, contributing to observed fairness variations. While our evaluation focuses on the large multi-year MIMIC dataset, future work should replicate these findings in other tasks beyond critical care. Nevertheless, our study underscores SSL's potential benefits in harnessing scarce labeled data in real-world, timeseries-rich application domains, such as healthcare. Ultimately, it stresses the need for assessing fairness alongside performance metrics when considering machine learning models for real-world applications.

Acknowledgments

The authors affiliated with Aristotle University would like to acknowledge funding from the European Union's Horizon 2020 research and innovation programme under the Marie Skłodowska-Curie grant agreement No 813162. The content of this paper reflects only the authors' view and the Agency and the Commission are not responsible for any use that may be made of the information it contains. Results presented in this work have been produced using the Nokia Bell Labs and the Aristotle University of Thessaloniki Compute Infrastructure and Resources.

References

Bellamy, R. K.; Dey, K.; Hind, M.; Hoffman, S. C.; Houde, S.; Kannan, K.; Lohia, P.; Martino, J.; Mehta, S.; Mojsilović, A.; et al. 2019. AI Fairness 360: An extensible toolkit for detecting and mitigating algorithmic bias. *IBM Journal of Research and Development*, 63(4/5): 4–1.

Burt, T.; Button, K.; Thom, H.; Noveck, R.; and Munafò, M. R. 2017. The Burden of the "False-Negatives" in Clinical Development: Analyses of Current and Alternative Scenarios and Corrective Measures. *Clinical and translational science*, 10(6): 470–479.

Chen, T.; Kornblith, S.; Norouzi, M.; and Hinton, G. 2020. A simple framework for contrastive learning of visual representations. In *International conference on machine learning*, 1597–1607. PMLR.

Chung, Y.-A.; Hsu, W.-N.; Tang, H.; and Glass, J. 2019. An unsupervised autoregressive model for speech representation learning. *arXiv preprint arXiv:1904.03240*.

Devlin, J.; Chang, M.-W.; Lee, K.; and Toutanova, K. 2018. Bert: Pre-training of deep bidirectional transformers for language understanding. *arXiv preprint arXiv:1810.04805*.

Goyal, P.; Duval, Q.; Seessel, I.; Caron, M.; Misra, I.; Sagun, L.; Joulin, A.; and Bojanowski, P. 2022. Vision models are more robust and fair when pretrained on uncurated images without supervision. *arXiv preprint arXiv:2202.08360*.

Green, B. 2020. The false promise of risk assessments: epistemic reform and the limits of fairness. In *Proceedings of the 2020 conference on fairness, accountability, and transparency*, 594–606.

Grigg, T. G.; Busbridge, D.; Ramapuram, J.; and Webb, R. 2021. Do Self-Supervised and Supervised Methods Learn Similar Visual Representations? *arXiv preprint arXiv:2110.00528*.

Grill, J.-B.; Strub, F.; Altché, F.; Tallec, C.; Richemond, P.; Buchatskaya, E.; Doersch, C.; Avila Pires, B.; Guo, Z.; Gheshlaghi Azar, M.; et al. 2020. Bootstrap your own latenta new approach to self-supervised learning. *Advances in neural information processing systems*, 33: 21271–21284.

Hardt, M.; Price, E.; and Srebro, N. 2016. Equality of opportunity in supervised learning. *Advances in neural information processing systems*, 29.

Haresamudram, H.; Essa, I.; and Plötz, T. 2022. Assessing the state of self-supervised human activity recognition using wearables. *Proceedings of the ACM on Interactive, Mobile, Wearable and Ubiquitous Technologies*, 6(3): 1–47.

Harutyunyan, H.; Khachatrian, H.; Kale, D. C.; Ver Steeg, G.; and Galstyan, A. 2019. Multitask learning and benchmarking with clinical time series data. *Scientific data*, 6(1): 96.

Hutiri, W. T.; Ding, A. Y.; Kawsar, F.; and Mathur, A. 2023. Tiny, Always-on, and Fragile: Bias Propagation through Design Choices in On-Device Machine Learning Workflows. *ACM Trans. Softw. Eng. Methodol.*, 32(6).

Johnson, A. E.; Pollard, T. J.; Shen, L.; Lehman, L.-w. H.; Feng, M.; Ghassemi, M.; Moody, B.; Szolovits, P.; An-thony Celi, L.; and Mark, R. G. 2016. MIMIC-III, a freely accessible critical care database. *Scientific data*, 3(1): 1–9.

Kamulegeya, L. H.; Okello, M.; Bwanika, J. M.; Musinguzi, D.; Lubega, W.; Rusoke, D.; Nassiwa, F.; and Börve, A. 2019. Using artificial intelligence on dermatology conditions in Uganda: A case for diversity in training data sets for machine learning. *BioRxiv*, 826057.

Kolesnikov, A.; Zhai, X.; and Beyer, L. 2019. Revisiting self-supervised visual representation learning. In *Proceedings of the IEEE/CVF conference on computer vision and pattern recognition*, 1920–1929.

Kornblith, S.; Norouzi, M.; Lee, H.; and Hinton, G. 2019. Similarity of neural network representations revisited. In *International conference on machine learning*, 3519–3529. PMLR.

Lan, Z.; Chen, M.; Goodman, S.; Gimpel, K.; Sharma, P.; and Soricut, R. 2019. Albert: A lite bert for self-supervised learning of language representations. *arXiv* preprint arXiv:1909.11942.

Meng, C.; Trinh, L.; Xu, N.; Enouen, J.; and Liu, Y. 2022. Interpretability and fairness evaluation of deep learning models on MIMIC-IV dataset. *Scientific Reports*, 12(1): 7166.

Oord, A. v. d.; Li, Y.; and Vinyals, O. 2018. Representation learning with contrastive predictive coding. *arXiv preprint arXiv:1807.03748*.

Perez-Pozuelo, I.; Spathis, D.; Clifton, E. A.; and Mascolo, C. 2021. Wearables, smartphones, and artificial intelligence for digital phenotyping and health. In *Digital Health*, 33–54. Elsevier.

Purdy, J.; and Glass, B. 2023. The pursuit of algorithmic fairness: On "correcting" algorithmic unfairness in a child welfare reunification success classifier. *Children and Youth Services Review*, 145: 106777.

Ramapuram, J.; Busbridge, D.; and Webb, R. 2021. Evaluating the fairness of fine-tuning strategies in self-supervised learning. *arXiv preprint arXiv:2110.00538*.

Rani, V.; Nabi, S. T.; Kumar, M.; Mittal, A.; and Kumar, K. 2023. Self-supervised learning: A succinct review. *Archives of Computational Methods in Engineering*, 30(4): 2761–2775.

Röösli, E.; Bozkurt, S.; and Hernandez-Boussard, T. 2022. Peeking into a black box, the fairness and generalizability of a MIMIC-III benchmarking model. *Scientific Data*, 9(1): 24. Saeed, A.; Grangier, D.; and Zeghidour, N. 2021. Contrastive learning of general-purpose audio representations. In *ICASSP 2021-2021 IEEE International Conference on Acoustics, Speech and Signal Processing (ICASSP)*, 3875– 3879. IEEE.

Sarkar, P.; Lobmaier, S.; Fabre, B.; González, D.; Mueller, A.; Frasch, M. G.; Antonelli, M. C.; and Etemad, A. 2021. Detection of maternal and fetal stress from the electrocardiogram with self-supervised representation learning. *Scientific reports*, 11(1): 24146.

Sheng, E.; Chang, K.-W.; Natarajan, P.; and Peng, N. 2019. The woman worked as a babysitter: On biases in language generation. *arXiv preprint arXiv:1909.01326*.

Sjoding, M. W.; Dickson, R. P.; Iwashyna, T. J.; Gay, S. E.; and Valley, T. S. 2020. Racial bias in pulse oximetry measurement. *New England Journal of Medicine*, 383(25): 2477–2478.

Sohn, K. 2016. Improved deep metric learning with multiclass n-pair loss objective. *Advances in neural information processing systems*, 29.

Spathis, D.; Perez-Pozuelo, I.; Brage, S.; Wareham, N. J.; and Mascolo, C. 2021. Self-supervised transfer learning of physiological representations from free-living wearable data. In *Proceedings of the Conference on Health, Inference, and Learning*, 69–78.

Spathis, D.; Perez-Pozuelo, I.; Marques-Fernandez, L.; and Mascolo, C. 2022. Breaking away from labels: The promise of self-supervised machine learning in intelligent health. *Patterns*, 3(2).

Tang, C. I.; Perez-Pozuelo, I.; Spathis, D.; and Mascolo, C. 2020. Exploring contrastive learning in human activity recognition for healthcare. *arXiv preprint arXiv:2011.11542*.

Tonekaboni, S.; Eytan, D.; and Goldenberg, A. 2021. Unsupervised representation learning for time series with temporal neighborhood coding. *arXiv preprint arXiv:2106.00750*.

Yèche, H.; Dresdner, G.; Locatello, F.; Hüser, M.; and Rätsch, G. 2021. Neighborhood contrastive learning applied to online patient monitoring. In *International Conference on Machine Learning*, 11964–11974. PMLR.

Yfantidou, S.; Constantinides, M.; Spathis, D.; Vakali, A.; Quercia, D.; and Kawsar, F. 2023. Beyond Accuracy: A Critical Review of Fairness in Machine Learning for Mobile and Wearable Computing. *arXiv preprint arXiv:2303.15585*.