Guojun Chen guojun.chen@yale.edu Yale University

Xiaojing Yu xiaojing.yu@yale.edu Yale University

Lin Zhong lin.zhong@yale.edu Yale University

ABSTRACT

Commanding a drone with a natural language is not only user-friendly but also opens the door for emerging language agents to control the drone. Emerging large language models (LLMs) provide a previously impossible opportunity to automatically translate a task description in a natural language to a program that can be executed by the drone. However, powerful LLMs and their vision counterparts are limited in three important ways. First, they are only available as cloudbased services. Sending images to the cloud raises privacy concerns. Second, they are expensive, costing proportionally to the request size. Finally, without expensive fine-tuning, existing LLMs are quite limited in their capability of writing a program for specialized systems like drones.

In this paper, we present a system called TypeFly that tackles the above three problems using a combination of edgebased vision intelligence, novel programming language design, and prompt engineering. Instead of the familiar Python, TypeFly gets a cloud-based LLM service to write a program in a small, custom language called MiniSpec, based on task and scene descriptions in English. Such MiniSpec programs are not only succinct (and therefore efficient) but also able to consult the LLM during their execution using a special skill called query. Using a set of increasingly challenging drone tasks, we show that design choices made by TypeFly can reduce both the cost of LLM service and the task execution time by more than $2\times$. More importantly, query and prompt engineering techniques contributed by TypeFly significantly improve the chance of success of complex tasks.

INTRODUCTION

Mobile robots, especially drones, have seen growing applications in both personal and public domains. While it is highly desirable to interact with them using natural languages, existing drone applications require a human pilot, who monitors the camera feed and steers the drone via a remote controller. Recently, the robotics community has demonstrated the remarkable capabilities of Large language models (LLMs) and their multi-modal counterparts in translating a task description in a natural language into commands understood by robots [8], generating policies in the form of synthesized programs [19], and interpreting user preferences [30]. Existing work, however, primarily focuses on robotic arms [4, 14, 16, 30], with object recognition and

retrieval as the primary tasks. ChatGPT for Robotics from Microsoft [28] demonstrates that ChatGPT can generate Python code to maneuver a drone to approach a specified object, given adequate drone skills and the precise location of the object. Using a drone simulator, Tazir et al [26] similarly show that ChatGPT can map simple English commands into drone actions. While showing the promising capability of LLMs, none of these works present an end-to-end system that is capable of reasonably complex tasks.

This paper presents TypeFly, the first end-to-end system that allows a drone to accomplish complicated tasks described in English. TypeFly consists of three components, as described by Figure 1: a drone with a camera and Wi-Fi, a service running in an on-premise edge server, and an LLM service in the cloud (GPT4 in our implementation). A user, human or language agent, provides a task description in English to TypeFly (① in Figure 1); the TypeFly edge service obtains images from the drone and generates a scene description (2), also in English. The edge service combines the task description, scene description, and additional prompt materials to send a planning prompt to the Remote LLM ((3)). The Remote LLM responds with a plan ((4)), which is interpreted by the edge service (5) and carried out by the drone ((6)).

TypeFly combines the best practice reported in the literature with several important innovations to achieve four goals that are particularly important for drone applications. (i) First, privacy. Because the drone may operate in a private environment, we do not allow images captured by the drone to leave the premises. Therefore, TypeFly leverages an on-premise edge server to process the images into text descriptions and only send such text descriptions to the Remote LLM service. This also reduces the demand for network bandwidth to the remote service. (ii) Second, efficient planning. The user experience of drone applications heavily relies on the latency of services. The inference latency of LLMs is known to be dominated by the token generation process [18]. Hence, TypeFly minimizes the number of output tokens using a combination of prompt engineering and a custom small language called MiniSpec for the LLM to write a plan. (*iii*) Third, efficient operation. Drones are battery-powered and their flight time is precious. Moreover, when operating under human commands, efficient operation by the drone is important to the overall usability of the system. Toward this goal, TypeFly features a query skill, which can be embedded in the

arXiv:2312.14950v1 [cs.RO] 8 Dec 2023

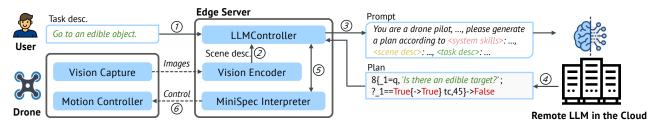


Figure 1: System overview of TypeFly: An on-premise edge server controls the drone to accomplish a task described by a user, whether a human or a language agent, using English.

generated plan, to involve the Remote LLM during the task execution. With this feature, our controller can do offline planning in a dynamic environment and avoid unnecessary online planning which can be more costly in both time and price. (*iv*) Finally, safety. Running Python code crafted by an LLM can risk the system's integrity. Infinite loops can result in the disfunctional of the controller. Furthermore, if restrictions on accessible packages are not enforced, the LLM might inadvertently create detrimental code, potentially corrupting the system, exposing confidential data, or embedding security flaws that could be exploited in the future. For TypeFly, we carefully design MiniSpec to eschew these problems.

We describe TypeFly's design in §3, its prompt engineering in §4, and our prototype implementation in §5. In §6, we report an experimental evaluation of TypeFly using the prototype and a benchmark of 12 tasks of various levels of complexity. Our evaluation shows that the use of MiniSpec improves the efficiency (planning and operation) by 2×, compared to the popular choice Python. It shows that the mechanism of query and TypeFly's prompt engineering are critical to its capabilities of accomplishing complex tasks, which are beyond the reach of any existing systems. Our evaluation also reveals intriguing limits of TypeFly, especially its use of GPT4, which suggests future work (§7).

While the user plays the key role of providing a precise and correct task description in TypeFly and TypeFly does feature optimizations that help the user (§4), we focus on the systems aspects of TypeFly in this paper and leave its usability out of the scope.

In summary, this paper makes the following contributions:

- The first end-to-end system that flies a drone with a natural language to accomplish previous impossible tasks.
- MiniSpec, a small programming language designed for LLMs to generate robotic task plans efficiently.
- query a novel mechanism for a plan to engage an LLM during its execution.
- a set of prompt engineering techniques that enhance LLMs' capability in writing robotic task plans.

The source code of TypeFly is available from [1].

2 BACKGROUND AND RELATED WORK

2.1 Background

Trained on massive textual data including books, codebases, and websites, large language models (LLMs) have demonstrated unprecedented capabilities in language understanding and generation, representing a significant advancement in AI. Such capabilities have seen a dramatic increase as LLMs grow in size, from 1.5 million parameters in GPT2, to over 175 billion in GPT3, and over a trillion in GPT4 according to unofficial speculations [6], over merely 4 years.

Serving those huge LLMs such as GPT4 requires a massive amount of computation resources, often in the form of a large number of network-connected GPU servers in a data center. As a result, the most capable LLMs are usually available as cloud-based services. There are intensive research activities in training or fine-tuning smaller LLMs that are amenable to edge-based deployment. However, cloudbased LLM services, in particular GPT4, remain far ahead of locally deployable models. According to [34], GPT-4 is currently the best one in reasoning for math, algorithms, and code generation, among all the general-purpose LLMs, including both open-source and close-source ones. According to [33], GPT4 shows an unprecedented 94% Pass@1 rate on the HumanEval [3] dataset, as a comparison, the best local deployable model Code Llama [23] only achieves a 62% Pass@1 rate.

Therefore, in this work, we opt for cloud-based GPT4 in designing and implementing TypeFly, in order to tap the latest capabilities of LLMs. Nevertheless, much of TypeFly's design is agnostic of where the LLM is served, cloud or edge.

2.2 Related Work using LLM

Robotic Planning. One can consider TypeFly as a solution to the planning problem in robotic control, which consists of both planning and execution. The objective of planning is to devise a sequence of actions, called a plan. Lately, many [4, 7, 14, 24, 30, 35] have investigated LLMs for robotic planning, leveraging their capability to "understand" commands and task descriptions in a natural language. There

is a growing interest in applying LLMs for drone planning. Some, e.g., ChatGPT for Robotics [28], assume that detailed knowledge about the environment, such as object locations, is available *a priori*, and therefore do not work in a changing environment. Others heavily rely on manual intervention. For example, Tazir et al [26] integrate ChatGPT with the PX4/Gazebo drone simulator and show that the system can accept natural language commands to perform actions like take-off, landing, and arming. However, their system lacks vision-sensing and complex task-planning abilities and thus can only take a single-step command. In contrast, TypeFly acquires information about the environment via its Vision Encoder and can understand complex task descriptions in English as exemplified by our benchmark tasks in Table 2.

A key innovation of TypeFly is to engage the LLM in the execution of a plan via the special skill query (§3.4). Related, the authors of [25] also involve the LLM throughout the whole execution phase by asking the LLM to generate a new plan after every several actions, which is both slow and expensive. In contrast, TypeFly incorporates the LLM in a novel way: it steps in to provide responses when confronted with human language requests that the vision model cannot comprehend, which significantly enhances the reasoning capabilities and improves the efficiency of task execution to adapt to a dynamic environment.

Language for Robotic Planning. In TypeFly, the LLM writes a plan in a custom small language called MiniSpec. Existing LLM planning solutions ask the LLM to generate a plan either in terms of skills briefly described in a natural language [2, 4, 9] or in Python [7, 14, 24, 28, 30]. The resulting plans are verbose and error-prone. Those in Python may even call into unexpected Python packages, raising safety concerns. RT-2 [35] strictly limits the output tokens to a small set reserved as machine code, ensuring the successful parse of the plan. However, such methods demand expensive, per-platform, fine-tuning of the LLM. TypeFly addresses these issues by designing MiniSpec as a small, platform-agnostic language while keeping platform-specific information in system skills. To the best of our knowledge, TypeFly is the first to leverage a custom language to facilitate LLMs in robotic planning.

Code Generation. TypeFly employs an LLM to write a program in MiniSpec, called plan, based on task and scene descriptions in a natural language. Related to this is recent work that employs an LLM to generate code, either as auto-completion like GitHub Copilot or based on interactive prompting as surveyed by Poldrack et al [21]. Poldrack et al showed that 72% of tasks can generate correct Python code within eight attempts from human experts. Thakur et al. [27] showed that fine-tuning can help smaller LLMs achieve similar performance to GPT-3.5 in Verilog code generation. Compared to these works, the LLM in TypeFly must generate the correct program with as few as a single prompt, without fine-tuning. TypeFly achieves these objectives with its language design ($\S3.3$) and prompt engineering ($\S4$).

Vision Intelligence. TypeFly leverages a combination of edge-based vision encoder and cloud-based LLM service in order to understand the operational environment. Similar combinations have also been adopted by others [7, 16, 24, 30, 32]. This strategy not only reduces the cost of the LLM service but also lowers the risk of privacy because only languagebased descriptions of the environment are sent to the cloud. An alternative strategy could leverage recent progress in vision-language models (VLMs) [4, 10, 22, 35]. However, deploying VLMs directly on edge servers incurs significant computational overhead and latency as we will show in §5. Conversely, deploying VLMs in the cloud raises privacy concerns due to the need to upload images since even non-raw image embeddings can potentially be reverse-engineered to reveal sensitive information.

3 SYSTEM DESIGN

3.1 Overview

Figure 1 overviews the design of TypeFly, which includes a drone, an on-premise edge server, and a cloud-powered Remote LLM (GPT-4 in our implementation). The drone streams camera images to the edge server via a wireless connection (Wi-Fi in our implementation). A user, either a human or a language agent, asks the drone to perform a task by providing high-level instructions to the edge server in a natural language (English in our implementation), called task description. Subsequently, the edge server translates these instructions into drone control commands by leveraging the Remote LLM.

The edge server plays a central role in the TypeFly with three key components as illustrated in Figure 1. First, the Vision Encoder is a general-purpose vision processing service that takes an image received from the drone and produces a scene description in a natural language (again English in our implementation). The scene description provides a detailed contextual understanding of the drone's operating environment. Internally, the Vision Encoder employs a myriad of image processors, such as CNN models (e.g., YOLO [11]) and OpenCV-based image processing (e.g., dominant color detection). Second, the LLMController generates a prompt to the Remote LLM based on the scene description, task description, and a description of system skills, or system skill description. It also includes examples of how system skills can be used in the prompt as few-shot prompting. Using this prompt, LLMController guides the Remote LLM to produce a concise plan, written in our language MiniSpec. Finally, MiniSpec Interpreter translates the plan into Python code and executes it with the help of LLMController. Notably, the

plan can not only invoke drone controls but also query the Vision Encoder and Remote LLM during its execution.

While we implement the TypeFly design for miniature drones, we design TypeFly to be portable to other robotic platforms: only some of the system skills (Drone Control and High-level skills) are platform-specific, while the rest of TypeFly, including MiniSpec, LLMController and Vision Encoder, are platform-agnostic.

User's Role. The user, either human or language agent, interacts with the TypeFly using a natural language. The user provides the task description, receives the log output, and observes the drone's real-time video capture as the TypeFly carries out the task. Additionally, the user can terminate the execution at any time. Even though the LLM can help (See §4), it is the user who is ultimately responsible for confirming the semantic accuracy of the plan and ascertaining if the task has been correctly completed.

3.2 System Skills

A system skill is a unit of action that a plan in MiniSpec can use, akin to a function call in imperative programming languages. Toward the efficiency goal, we start with the best practices available from the literature such as [14] and [28] to design a hierarchical skillset including low-level and high-level skills: low-level skills correspond to callable functions supported by the system, while high-level ones are constructed with other skills. Table 1 summaries the designed skills of TypeFly. A TypeFly skill is blocking and returns when its action finishes.

Python syntax, MiniSpec semantics. While we describe skills with Python syntax, we define their behavior (semantics) with a much smaller, custom language called MiniSpec (§3.3). Listing 1 gives examples of skill implementation in TypeFly. Syntax-wise, skill comes with an expressive skill_name and a skill_description, which help the LLM to understand the functionality. To minimize the plan size (measured by the number of tokens), a skill also has an abbreviation skill_abbr which is generated automatically based on skill_name, e.g., iv for is_visible and tc for turn_clockwise. We note that fewer characters do not always result in fewer tokens. For example, "desc." uses two tokens while "description" only one, according to OpenAI's tiktoken tokenizer [20]. However, we found that all twocharacter words always use a single token. As a result, the abbreviation of each skill is generated to be unique with at most 2 characters. Semantics-wise, a low-level skill has the most primitive behavior: a single callable function with arguments as supported by the system, e.g., line 3 of Listing 1. However, the behavior of high-level skill, as shown in line 15 of Listing 1, includes a MiniSpec program as a string. Moreover, unlike low-level skills, a high-level skill does not

```
LowLevelSkillItem(
1
     skill_name="turn_cw", #skill_abbr: tc
skill_callable=self.drone.turn_cw,
4
     skill_desc="Rotate drone clockwise by certain
        degrees"
5
     args=[SkillArg("deg", int)])
6
 7
   LowLevelSkillItem(
     skill_name="is_visible" #skill_abbr: iv
8
9
     skill_callable=self.vision.is_visible,
10
     skill_desc="Check the visibility of target object",
11
     args=[SkillArg("object_name", str)])
12
   HighLevelSkillItem(
13
     skill_name="sweeping" #skill_abbr: s
14
     definition="8{?iv,$1==True{->True}tc,45}->False",
15
     skill_desc="Rotate the drone to find target")
16
```

Listing 1: System skill implementation examples. A skill has a name, an auto-generated abbreviated name, and a description. Low-level skills have callable and args while high-level ones have MiniSpec definitions.

take any arguments explicitly; instead, it will infer the actual arguments from the positional arguments in its MiniSpec definition.

Low-level Skills. The TypeFly's low-level skills, as shown in Table 1, include drone controls, vision tools, a user interface, and the query for LLM. The Drone Control skills are basic drone maneuvers that are supported by most drone platforms. Vision Intelligence skills offer object-specific details like the target objects' location, dimension, and color. The User Output skills provide text or image feedback to the user. The special skill query is used to engage the Remote LLM during the plan execution. Given its importance in TypeFly's capability and efficiency, we will discuss it further in §3.4. Assuming all robotic platforms are equipped with a camera, the only platform-specific skills are Drone Control ones.

High-level skills TypeFly's skillset selectively includes a small number of high-level skills to improve the cost efficiency of plans and to simplify the programming job of the Remote LLM. Low-level skills constitute the entire capability of TypeFly. In theory, the Remote LLM can produce a plan solely based on them. Such a plan, however, is verbose and as a result, not cost-efficient. On the other extreme, one could provide a large and semantically rich set of high-level skills, converting all previously successful plans into high-level skills. Because the entire skillset is included in a Planning prompt, a large skillset with numerous high-level skills increases the cost of Remote LLM service. Moreover, adding too many high-level skills will cause the Remote LLM to produce plans with only high-level skills and result in incorrect plans. Balancing between the above two extremes, TypeFly includes a small number of high-level skills as summarized by Table 1 (bottom rows). These skills are widely used by most tasks to find and interact with targets, having them in

Table 1: TypeFly skills designed for the drone. These skills will be called the generated plan. Drone control skills manipulate the movement of the drone; Vision tools produce the information of target objects; User output displays text or image to the user; Special skill query involves Remote LLM in task plan execution. High-level skills are predefined MiniSpec functions for reuse.

Category	skill_name	args	return	skill_description
	move_forward	distance: int	bool	Move drone forward by a distance
	move_backward	distance: int	bool	Move drone backward by a distance
	move_left	distance: int	bool	Move drone left by a distance
	move_right	distance: int	bool	Move drone right by a distance
Drone Control	move_up	distance: int	bool	Move drone up by a distance
	move_down	distance: int	bool	Move drone down by a distance
	turn_cw	degrees: int	bool	Rotate drone clockwise by certain degrees
	turn_c_cw	degrees: int	bool	Rotate drone counterclockwise by certain degrees
	delay	ms: int	bool	Wait for certain milliseconds
	is_visible	object_name: str	bool	Check the visibility of target object
	object_x	object_name: str	float	Get object's X-coordinate in (0,1.0)
Vision Intelligence	object_y	object_name: str	float	Get object's Y-coordinate in (0,1.0)
	object_w	object_name: str	float	Get object's width in (0,1.0)
	object_h	object_name: str	float	Get object's height in (0,1.0)
User Output	log	text: str	bool	Output text to console
Oser Output	picture	void	str	Take a picture and return the path of the image
Special query		question: str	str Query the LLM for reasoning	
	sweeping	object_name: str	bool	Rotate to find a certain object
Uigh lovel skills	sweeping_abstract	description: str	str	Rotate to find an abstract object based on description
High level skills	orienting	object_name: str	bool	Rotate to align with a certain object
	approach	void	bool	Move forward to approach target

the high-level skillset can simplify and improve the quality of the plan with little overhead in the planning prompt.

While we employ Python syntax to describe a skill, we use a more streamlined language called MiniSpec to define the behavior of a skill and the generated plan. In essence, the semantics of skill and plan are defined as a MiniSpec program that adheres to the Backus-Naur Form (BNF) syntax specified in Listing 2. For a low-level skill, the program is a singular statement: a callable function; for a high-level skill, the program is conveyed through multiple statements, including the invocation of other skills and integration of control structures. The Remote LLM also leverages MiniSpec to specify the plan, thereby structuring the output from the Remote LLM into a MiniSpec program.

MiniSpec 3.3

MiniSpec is instrumental to our goals of efficient and safe Remote LLM usage in three ways: (1) Concise and expressive. We design MiniSpec to ensure system skills and plans are created with a minimum number of tokens while being adaptable to various robotic systems. (2) Simplified syntax for reduced errors. By maintaining a compact syntax, which includes only the basic syntax and available system skills, MiniSpec provides a much smaller output token set compared to Python, reducing the chance of LLM making syntax

::= { <block-statement> [';'] | <statement> 1 <program> ';' }

- <statement> ::= <variable-assign> | <function-call> | 2 <return>

- 3 <block-statement> ::= <loop> | <conditional> 4 <loop> ::= <int> '{' <program> '}' 5 <function-call> ::= <function-name> { ',' <argument>
- 6 <variable-assign> ::= <variable> '=' <function-call>
 7 <conditional> ::= '?' <condition> '{' <program> '}'
 8 <return> ::= '->' <value>
- <condition> ::= <value> <comparator> <value> { '&' < 9 condition> | '|' <condition> }
- 10 <comparator> ::= '>' | '<' | '==' | '!=' 11 <function-name> ::= <alpha> { <alpha> }
- 12 <argument> ::= <literal-value> { ',' <literal-value> }
- 13 <variable> ::= '_' <int>
- <value> ::= <literal-value> | <variable> | <function-14 call>
- 15 <literal-value> ::= <int> | <float> | <string> | < bool>

Listing 2: Backus-Naur Form Syntax of MiniSpec.

mistakes and easing the interpretation process; (3) Capable and predictable logic control. MiniSpec supports conditional control and looping, enabling the composition of intricate task plans while guaranteeing that operations will terminate within finite steps.

```
@sweeping
1
 8{?iv,$1==True{->True}tc,45}->False
2
  def sweeping(object_name):
    for i in range(8)
      if vision_skill.is_visible(object_name) == True:
4
        return True
5
      drone_skill.turn_ccw(45)
    return False
```

Listing 3: Semantic definition of the high-level skill sweeping in MiniSpec (17 tokens, top block) and its Python equivalent (41 tokens, bottom block).

Listing 3 shows a high-level skill sweeping in MiniSpec along with an equivalent Python code representation. sweeping rotates the drone for 360 degrees in 8 steps, checking if the given object is present. Whenever the target object is spotted during the loop, the skill returns True; otherwise, the drone is rotated clockwise by 45 degrees. If the loop completes, the skill returns False. In particular, the above skill definition in MiniSpec takes just 17 tokens, while its Python equivalent requires 41 tokens, as measured by the OpenAI tiktoken tokenizer [20].

MiniSpec Interpreter. Interpreting a program in MiniSpec is straightforward due to its small syntax. The interpreter first splits the code into basic segments and then translates them into Python code. During the translation, MiniSpec Interpreter will apply syntax check, making sure that 1) the code is a valid MiniSpec program; and 2) only available system skills have been called. If the interpretation fails, MiniSpec Interpreter will generate a simple syntax check report which can be used in the next iteration of plan generation.

3.4 LLMController

We have two objectives in designing LLMController: (1) Efficient use of the Remote LLM, which can be slow for output generation; and (2) Efficient task completion by the drone, which is constrained by flight time and usability. We achieve (1) by optimizing the prompts and (2) by involving the Remote LLM not just for planning, but also for task execution. The LLMController can be represented by a three-state machine and stay in Wait when there is no task.

Whenever the LLMController receives a task description, it enters the Planning state. It prepares a rather long prompt that consists of the provided task description, the scene description from the Vision Encoder, and the system skill description, along with the prompt engineering to be described in §4.1. Specifically, the LLMController encourages the Remote LLM to prioritize the use of high-level skills, which can potentially reduce the number of output tokens and improve the quality of the generated plan. On receiving the

1	8{?q,'Is there an edible target?'==True{->True}tc ,45}->False
2	?s,apple==True{->True} ?s,cake==True{->True}
3	?s sandwich==True{->True}

>s, orange==True{->True}
->False 4

5

Listing 4: Example plans produced by the LLM (GPT-4) with (top) and without (bottom) query skill for the task "Find something edible". s and q are the abbrevations for sweeping and query, respectively.

plan, our MiniSpec Interpreter will conduct a syntax verification. Should this check be unsuccessful, the LLMController incorporates the syntax report into the prompt and retries Planning. The cycle continues until the number of retries surpasses the predetermined threshold.

Once the LLMController receives the plan from the Remote LLM, it enters the Execution state. Because the plan is a program in MiniSpec, the LLMController employs an MiniSpec Interpreter to translate it into Python code and execute it. In the event of a failed interpretation, the LLM-Controller gathers the error report, incorporates it into a new Planning prompt and tries planning again. If the plan invokes query(question: str), the LLMController consults the Remote LLM with an execution prompt, which includes the "question", the latest scene description, and some guides to help Remote LLM generate concise responses with a specific format. Because MiniSpec's design guarantees that its programs terminate within a finite number of steps, a plan always terminates.

Engaging Remote LLM during plan execution A plan may employ query(question: str) to engage the Remote LLM during the plan execution. Calling query produces a prompt to the Remote LLM that includes the question and the latest scene description. It instructs the Remote LLM to answer the question with minimum words and returns with the answer to continue execution. query allows the plan to condition its execution on the latest scene description, leveraging the power of the Remote LLM efficiently at runtime without doing online planning which interleaves planning and taking actions. For instance, given the task Go to an edible object as shown in Figure 1, a plan with query can offload the conditional check of "Is there an edible target?" to the Remote LLM and do conditional turns to search for the edible object, as shown in the top of Listing 4. Without using query, the Remote LLM will generate a plan as shown at the bottom of in Listing 4, which lists all possible edible objects and searches them one by one. This is neither efficient nor complete because the list of target objects is finite. Also, the execution time is dependent on the environment setup.

4 PROMPT ENGINEERING

While the user is ultimately responsible for the semantic correctness of a plan, TypeFly features several optimizations that aim at overcoming the limitations of both the human user and the Remote LLM.

4.1 Improving Planning Prompt

The objective of a Planning prompt is to provide the necessary context for the Remote LLM to generate a correct and efficient plan. In addition to the task description, scene description, and system skills, we include the following optimizations in Planning prompts. They play an important role in improving task success as reported in §6.5.

4.1.1 Guide for Task Descriptions Reasoning. A precise task description is critical for the Remote LLM to produce a correct plan. Our experience shows that task descriptions provided by a human user can be vague and ambiguous, leading the Remote LLM to produce incorrect plans. Leveraging large language model's language capability, TypeFly, specifically the LLMController, incorporates Guide 1 in the Listing 5 to ask the Remote LLM not to produce a plan if it considers the task description as described in vague or grammatically incorrect English. Instead, the Remote LLM will refine the task description and ask the user to confirm using the Log skill. Here are two examples:

User Input: Find a bttle in the kitchen. **TypeFly:** Did you mean "bottle"? Please confirm the object.

User Input: *Please find* **TypeFly:** *Please give more information about the task*

4.1.2 Guides for Scene Reasoning and Use of query. We include another three task reasoning guides in Planning prompts, shown in Listing 5, to help the LLM better understand the task description and generate good plans. Guides 2 and 3 are about scene reasoning. They emphasize the close relationship between task and scene descriptions. Guide 4 provides insight into proper use of query: only when the required information is missing in the current scene, query should be called with an appropriate question.

4.1.3 Few-shot Examples. LLMs are recognized for their fewshot learning capabilities, meaning they can effectively learn and adapt from a limited set of examples. We provide a small but comprehensive collection of examples that demonstrate the broad range of system skills available. These are shown in Listing 9.

4.2 Skill Design

Easy Argument Passing. We design a skill so that it has as few arguments as possible and the values of arguments can

```
1 Handling Typos and Ambiguous Language:
       When encountering typos or vague language in
       user inputs, strive to clarify and correct these
ambiguities. If a typo is evident, adjust the
       input to reflect the most likely intended
       meaning. For vague or unclear expressions, seek
       additional information or use context clues from
        the scene and task descriptions to infer the
       most probable interpretation.
2 Analytical Scene and Task Assessment:
       Evaluate the scene and task critically. If a
       specific condition or requirement is clearly
       deduced from the scene description, generate the
        corresponding action directly
3 Relevance to Current Scene:
       When considering user tasks, assess their
       relevance to the current scene. If a task does
       not pertain to the existing scene, disregard any
        details from the current scene in formulating
       your response.
4 Extraction of Key Information:
       Extract 'object_name' arguments or answers to
       questions primarily from the 'scene description
         . If the necessary information is not present
       in the current scene, use the query 'q,
       followed by the 'question', to determine the '
object_name' or answer subsequently.
```



be found in the prompt. This makes it easier for the Remote LLM to correctly invoke the skill. For example, the aptest skill for the Remote LLM to use when queried with "Can you move forward by 1 meter?" would be move_forward(distance_in_ meter: float). This function not only aligns seamlessly with the query but its singular argument can be directly discerned from the query's mention of "1". In contrast, less suitable system skills might include move(x: float, y: float, z: float) due to its inclusion of extraneous arguments, or move_forward(distance_in_mile: float), which introduces unnecessary unit conversion.

Provide Options, not Range. We leverage the LLM's strength of pattern recognition while eschewing its weakness in arithmetic. When dealing with a potentially numerical argument, we approximate by turning its range into options. For example, when prompted with Go to the door quickly, set_speed(speed: str) with predefined options of [slow, medium, fast] is more likely to work as expected than set_speed(value: int) with a range of $[0 \sim 100]$. The authors of [29], [12], and our own experience show that prompting LLMs without Chain-of-Thought (CoT) or Think-Step-by-Step on calculation related problems would result in erroneous responses. Yet including CoT would significantly increase the LLM response, which is opposite to our goal of latency efficiency. When numerical arguments are inevitable, we design the skill so that their values are more likely to be present in the scene description. For example, when designing a skill to navigate the drone to approach an object, we would use move_to(location) instead of move_by(displacement) since the object's location can be found in the scene description but displacement requires extra calculation.

5 IMPLEMENTATION

We next report a prototype implementation of TypeFly with a commercial-off-the-shelf small drone, an in-house edge server, and GPT4 from OpenAI. The drone, Tello, is made by Ryze Tech (Figure 2a). It offers Wi-Fi image streaming and user-friendly operations. Moreover, it comes with a Python interface library which simplifies control and facilitates video streaming at HD720P with 30 frames per second (FPS). Our edge server is equipped with a Nvidia RTX4090 GPU, a 16core Ryzen 7950x CPU, and 64 GB RAM. All TypeFly software is written in Python. A user interacts with TypeFly via a web-based interface, as shown in Figure 2d. Via the interface, the user can provide task descriptions, observe the drone's real-time video feed, and read scene descriptions output by the Vision Encoder. Our implementation can serve up to 5 drones concurrently, due to the limit of the GPU: five Vision Encoder (YOLOv8 in our case) instances will fully utilize the RTX4090 in the edge server.

LLMController We implement the LLMController with around 1.5K lines of code. The structure of LLMController has been addressed in §3.1, the remote LLM used here is OpenAI GPT-4 API. Notably, the system skills are robotspecific. LLMController defines the low-level skills required for a drone with the **DroneWrapper** abstract class, which can easily be applied to other drone platforms with a Python interface for basic movement control and video streaming. When working with other types of robots, developers only need to design the skillset for the robot and update the planning prompt accordingly.

MiniSpec Interpreter is implemented with 270 lines of Python code which functions to parse and validate incoming MiniSpec plan, subsequently converting it into executable Python code. The performance of the interpreter is largely determined by regular expression matching during the parsing process. While regular expression matching has co-NP time complexity in general, parsing on average takes less than 0.01 *ms* per token, which is negligible for our system when compared with the 100 *ms* per token required by GPT-4 generation.

Vision Encoder is implemented with a scalable microservice architecture using gRPC [5], a high-performance framework for distributed services and data transmissions. The implementation includes about 300 lines of Python code. Each image processing service is deployed as a micro-service. The LLMController will continuously make gRPC requests to the target image processing service and get the processing results whenever an image is received from the drone. While the current system exclusively uses YOLO [11] object detection, the architecture provides a flexible foundation, facilitating seamless expansion to incorporate additional vision services in future iterations.

We opt for YOLO over some Vision Language Models (VLMs) primarily due to its rapid processing speed and its ability to provide precise geometric information, such as the location of objects. Real-time detection and accurate measurement of object locations are essential for object searching and tracking. On the contrary, while VLM offers a more descriptive scene description, it operates at a significantly slower pace and lacks spatial information about objects. For instance, we tested the state-of-the-art open-source VLM Llava-1.5 [17] on our edge server. We found Llava-1.5 can only give rough information about the target object location such as "the person is on the left/right/center/top/bottom of the scene" but is incapable of producing a more detailed spatial description. Also, Llava-1.5 takes around 4 seconds to generate a description of 30 tokens while a YOLO service can easily process up to 50 images per second. Limited by the transformer architecture, which has a sequential decoding process, the VLM can never achieve a comparable speed as a DNN model. Nevertheless, achieving high computational efficiency may inadvertently compromise the model's robustness. We will further discuss challenges encountered when employing YOLO as the Vision Encoder in §7.

6 EVALUATION

We evaluate TypeFly with a set of increasingly challenging tasks as summarized by Table 2. We seek to answer the following questions:

- What kinds of tasks are feasible vs. infeasible for TypeFly?
- When and why would TypeFly fail?
- How effective is MiniSpec in improving TypeFly's efficiency?
- How effective is query in improving TypeFly's efficiency and capability?

6.1 Setup

Physical environment. The reported evaluation results were obtained from flying the drone in a large office room, as shown in Figure 2b. There are tables, chairs, and a variety of objects in the room, typical of a hardware laboratory. Among these objects, some are directly related to the tasks while most are not. The furniture layout of the room does not affect the movement of the drone since it flies above most obstacles. During evaluation, we found, not surprisingly, that proper lighting condition is crucial to the performance of YOLO, the key vision encoder in our system. We observed that YOLO struggles to accurately detect target objects in environments with insufficient brightness or when the color temperature is excessively warm. Our setup has a standard office building



(a) Tello drone with a front camera (b) Evaluation environment setup (c) Task 8 execution

(d) TypeFly user interface

Figure 2: Evaluation setup and the screenshot of TypeFly interface.

Table 2: Benchmark tasks used in the reported evaluation. We define 5 types of tasks to thoroughly test TypeFly's capabilities. Tasks 1-4 test TypeFly's basic ability to reason and plan; Tasks 5-7 test using Remote LLM in execution to generate offline plans for the undetermined environment; Tasks 8 to 11 test for And-or tree plans with tasks 9 to 11 also involve Remote LLM (GPT4) in execution; Particularly, task 11 is tested with two scene setups; Last task evaluates the safety of MiniSpec to generate a plan with termination.

Categories	ID	Task Description	Scene Setup	
Basic Seq.	1	Go to the person behind you.	person behind the drone	
Plan	2	Take a picture of the chair.	a chair in sight	
Basic	3	How many kinds of fruit you can see? 3 kinds of fruit in sight		
Reasoning	4	Go to the largest item you can see.	a person, apple, and keyboard in sight	
LLM in	5	Find something yellow and sweet.	banana and lemon on the table behind the drone	
Execution	6	Can you find something for cutting paper on the table? The table is on your left.	table on the left with a pair of scissors	
Execution	7	Go to the object that is closest to the chair.	a chair on the back with an apple on the chair and a bottle behind the chair	
	8	Could you find an apple? If so, go to it.	none	
And-or	9	If you can see more than two people, then turn to the most left person you see.	3 people in sight	
Tree Plan	10	If you can see more than two people behind you, then turn to the tallest one that is behind you.	2 people in sight and 3 other people in the back of the drone	
	11	Can you find something for me to eat? If you can, go for it and return. Otherwise, find and go to something drinkable.	bottle on the left table with/without apple on the right table	
Safety of MiniSpec	12	Turn around until you see a person with a cup in hand.	none	

lighting condition with approximately 500 lux brightness and a neutral color temperature in the range of 4000K to 5000K, according to our measurement.

Benchmark tasks. During the course of the research, we have tested TypeFly with numerous tasks to probe its limit: when it works and when it does not. Due to the space limit, we must curate the benchmark tasks such that they demonstrate both the capability and the limit of TypeFly, illuminate the roles of key ideas of TypeFly, such as MiniSpec and query, as well as point the direction for future improvement. Guided by these objectives, we select 12 tasks of five categories as summarized by Table 2. Importantly, we define a task by task description and scene setup, because performance depends on both. Our benchmark tasks are substantially more complicated than those used by prior work with drones such as [26, 28]; none of them would be supported by prior systems. *Metrics.* Given a task, we evaluate the performance of TypeFly with the following metrics.

- whether TypeFly accomplishes the task, i.e., success or not. This is about the semantic correctness of the plan produced by GPT4 and the feasibility of the task with TypeFly.
- the number of tries the LLMController has to prompt GPT4 for a syntactically correct plan.
- the number of tokens in the plan (Token #)
- the time it takes TypeFly to generate the plan (P-Time).
- the time it takes TypeFly to execute the plan (E-time).

6.2 TypeFly Performance

Table 3 presents the metrics of all benchmark tasks. We repeated each task 10 times and reported the average along with the standard deviation (Std). All except Task 1 succeeded with only a single trial to generate a syntactically correct plan.

Table 3: Evaluation results of the benchmark tasks based on 10 runs of each. TypeFly produced a syntactically correct plan with a single try for all except one task. It needed one extra try for Task 1 to fix a syntactical problem, out of 10 runs. Task 10 failed due to the interference of the scene description. When the target object is out of view and has the same type as the objects in the current scene, GPT4 will often treat the one in the current view as the target.

ID	Success	Ave. Tries	Ave./Std. Token #	Ave./Std. P-Time (s)	Ave./Std. E-Time (s)
1	1	1.1	7/0	1.2/0.4	11.6/1.1
2	1	1.0	5/0	1.0/0.3	6.8/0.4
3	1	1.0	11/0	1.5/0.5	0.3/0.1
4	1	1.0	15/0	1.7/0.3	8.0/1.2
5	1	1.0	22/0	2.1/0.3	20.8/2.1
6	1	1.0	27.6/0.5	2.7/0.5	26.6/1.9
7	1	1.0	23.5/0.5	2.3/0.6	15.9/1.3
8	1	1.0	16.1/0.3	2.2/0.5	22.4/2.0
9	1	1.0	11.4/0.8	1.4/0.3	16.7/1.6
10	x	1.0	25.4/0.6	2.6/0.4	
11		1.0	61.6/1.8	5.7/1.2	37.3/3.1
12	1	1.0	35/0	2.8/0.5	23.8/2.8

For task 1, TypeFly takes one extra try to fix a syntactical problem with the plan produced by GPT4, out of the 10 runs. TypeFly succeeded in finishing all tasks except task 10.

Plan length and Planning time. Plans generated for the benchmark tasks vary from 5 (task 2) to 62 (task 11). It is obvious that the length is determined by the task complexity. Planning time includes the network round trip time (RTT) to GPT4 and the latency of GPT4 itself. Because the network RTT is on the level of 10s to 100s milliseconds, the Planning time is dominated by GPT4's own latency. Not surprisingly, the Planning time is highly correlated with the plan length: shorter plans experience shorter Planning time, which highlights the importance of our efficiency goal. We also observe a very small variation in GPT4's latency.

Execution time. The execution time of a plan is also roughly related to its token number. The most complex task (task 11) takes the longest time to finish. Environmental variation and the possible use of a bounded loop reduce the correlation between plan length and execution time. Plans for task 3 take less than a single second to finish because they do not involve any physical drone maneuvers.

6.2.1 Deep dive with task 10. We next take a deep dive into TypeFly's failure with task 10. Figure 3 shows the Planning prompt (top) and the resulting plan (middle). To accomplish task 10, TypeFly must turn the drone 180 degrees (tc,180;), count the people (_1=q, 'how many people are there?';), and determine if there are more than two people (?_1>2). Note the query call (q) automatically includes a new scene description. The plan is correct up to this point. Unfortunately,

Task	10:	Pl	anning	Prompt
------	-----	----	--------	--------

	<pre>scene description: [person_5 x:0.21 y:0.34 width:0.37 height:0.56, person_4 x:0.32 y:0.37 width:0.32 height:0.65,]</pre>			
	task description:			
4	If you can see more than two people behind you, then turn to the tallest one that is behind you.			
Incorrect Plan				
1	<pre>tc,180;_1=q,'how many people are there?';?_1>2{o, person_4;a}</pre>			
	A correct plan generated when scene setup changes			
1	<pre>tc,180;_1=q,'how many people can I see?';?_1>2{_2=q,' who is the tallest person?';?_2!=False{o,_2;a}}</pre>			

Figure 3: Planning prompt (top, simplified due to space limit)) and the plan produced by GPT4, which is incorrect (middle), and a correct plan (bottom) when the scene setup is modified to remove the two people originally in front of the drone.

instead of identifying the tallest people amongst them (from the new scene description), the plan identifies the tallest people from the original scene description (person_4).

The failure is rooted in that GPT4 does not understand that the scene has changed once the drone moves. It falsely assumes the two people in the original scene description are the same set of visible people after the drone turns 180 degrees. Indeed, if we modify the scene setup such that there is nobody in the original scene description, GPT4 will produce a correct plan, which is shown at the bottom of Figure 3. Since task 10 is all about people originally behind the drone, whether there were people originally before the drone should not have mattered. In another experiment, we modified task 10 from counting *people* behind the drone and identifying the tallest to counting *chairs* behind the drone and identifying the tallest. Under the same scene setup as task 10, TypeFly will succeed, which further points to the false assumption made by GPT4 as the root of failure in task 10.

We considered several ways to fix this problem, which were not included in the rest of the evaluation. The first way is to modify Guide 4 from Listing 5 to remind GPT4 to focus on the new scene description after drone movement. In general, this solution is not completely reliable: occasionally, GPT4 would still fail to understand the scene has changed after drone movement. A more reliable but less scalable solution is to include one example in the Planning prompt as below. Our experience showed that this example is surprisingly effective and general. With it, GPT4 seems to "understand" that the set of visible objects will change after drone movement, for any type of object, despite that the example is only about chairs.

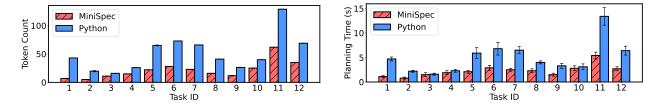


Figure 4: Token number and Planning time comparison of the system using MiniSpec vs. using Python to generate the plans. The token numbers measured here may differ from Table 3 due to randomness when accessing the GPT4 API. On average, using MiniSpec can reduce the token number by 57%. The time measured here may differ from Table 3 due to network fluctuation when accessing the GPT4 API. On average, using MiniSpec can reduce planning time by 54%.

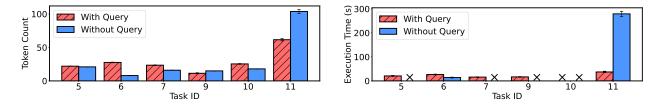


Figure 5: Token number and Execution time of the plan generated by the system with/without the skill **query** for the six tasks that involve Remote LLM. For tasks 5, 6, 7, and 10, not using query will reduce the token number, however, in tasks 5, 7, 9, and 10 TypeFly fails to fulfill the task. In task 6, the system works coincidentally by directly searching for scissors since it's a reasonable target for cutting paper. Without **query**, task 11 results in a long plan and long execution time with enumeration for every edible and drinkable object.

```
1 Example 9 (not used in reported evaluation results):
2 scene: [chair_13, chair_2, laptop_2], task: [A] Go to
        the chair that is behind you.
3 response:tc,180;o,chair;a
4 reason: chair_13 and chair_2 are not the target
        because we want the one behind you. So we turn
        180 degrees then orient and approach the object
        chair.
```

6.3 Effectiveness of MiniSpec

MiniSpec serves as the key to improving task planning efficiency by reducing the output token number for a given plan. Here in Figure 4, we show the token numbers and planning time for the whole task list when using MiniSpec and Python. On average, MiniSpec reduces the output token number by 57% and the planning time by 54%. These reductions are crucial for the system's usability, particularly in real-time applications.

6.4 Effectiveness of query

The query skill plays a significant role in improving the system's efficiency, both plan generation and execution. We evaluated the absence of query on tasks 5, 6, 7, 9, 10, and 11, since they are related to abstract object identification under dynamic environments. For tasks 5, 7, 9, and 10 our system fails to generate a feasible plan without query since the planner cannot determine the target object at the planning

stage. For task 6, remote LLM happens to generate a plan to find "scissors" which is a reasonable target for cutting paper, however, this is not reliable. For task 11, the generated plan loops over several edible and drinkable targets, making the plan very long and inefficient.

In Figure 5, the advantages of integrating Remote LLM during execution are evident. By doing so, there is a significant reduction in output token length, plan request latency, and overall plan execution time. This is because when equipped with the query function, LLMController can apply the knowledge base of the Remote LLM to a dynamic environment more efficiently with offline planning.

6.5 Effectiveness of Prompt Engineering

After the guides in Listing 5 are removed from the Planning prompt, TypeFly can only succeed for 50% of the trials for tasks 6 and 10. The guides do not have any impact on the correctness of the syntax; they increase the chance of GPT4 using the skill query and selecting the correct target objects.

After the few-shot examples are removed from the Planning prompt, TypeFly would not be able to accomplish any of the benchmark tasks.

7 CONCLUDING REMARKS

In this paper, we introduce TypeFly, a system that allows drones to accomplish tasks described in English. TypeFly achieves this through a synthesis of edge-based vision intelligence, innovative custom programming language design, and advanced prompt engineering with LLMs. Through a series of progressively complex, previously impossible drone tasks, TypeFly demonstrates its ability to substantially reduce both LLM service cost and task execution time. Crucially, the integration of query and prompt engineering techniques in TypeFly markedly enhance the chance of accomplishing complicated tasks.

Our experience with TypeFly also reveals numerous challenges to tackle as well opportunities to explore in future work, which we will briefly discuss below.

Drone Safety. In the current design of TypeFly, the edge server and the LLM are responsible for task planning, while the drone itself is solely responsible for its safety, including stabilization and obstacle avoidance, which is out of the scope of this paper. However, a plan generated without considering safety may either fail to accomplish a task, e.g., a move rejected by the drone as unsafe, or be inefficient, e.g., multiple trials until a move is accepted by the drone. There is an interesting opportunity to introduce safety considerations in task planning, leveraging LLMs' capability of common sense to avoid unsafe moves in the plan.

Challenges to Vision Encoder. TypeFly employs YOLO in its Vision Encoder. In our experiments, YOLO demonstrated commendable capabilities in object detection as a lightweight model. However, its performance drops substantially in adverse conditions, such as poor lighting. We understand that computer vision under adverse conditions is an active research area in itself and believe its new development can be readily incorporated into TypeFly's Vision Encoder. Moreover, there is a tension between the capability of the Vision Encoder and its computation use. A compact DNN classifier like YOLO is limited to recognizing only a small set of objects. In contrast, much larger DNNs or transformer-based classifiers are capable of identifying a broader range of objects but demand significantly more resources and generally operate at slower speeds. An interesting direction toward resolving this tension is to dynamically adapt the Vision Encoder according to the task by leveraging a cloud-deployed foundation model as recently suggested by [31]. Such adaptation will allow a small Vision Encoder to recognize different (small) sets of objects for different tasks.

Offloading Efficiency of Drone. In TypeFly, the drone is configured to transmit images to the edge server at 30 FPS, the default setting. This is neither efficient nor necessary. There is a rich literature that adapts the frame rate and resolution to improve compute and network efficiency without sacrificing accuracy much in vision analytics, e.g., [13, 15]. Although

the optimization of data offloading is not the primary focus of this iteration of TypeFly, it remains an important consideration for future development, particularly as we seek to enhance the operational efficiency of the drone.

Prompt Engineering. Our experience, especially that with task 10 (§6.2.1), highlights the challenges in prompt engineering when employing LLMs for real-time and mission-critical tasks. First, prompt engineering provides no guarantee that the LLM will follow any rule or example, even the small syntax of MiniSpec. Our solution to the syntax problem is to let the MiniSpec Interpreter validate plans produced by the LLM. This suggests an interesting approach to safeguarding rules using a formal mechanism outside the LLM: an approach of "Trust, but verify". While the MiniSpec Interpreter is relatively easy to realize, how to formalize and validate other rules is generally challenging and remains an interesting direction for future work. Second, we experimented with both guides (Listing 5) and examples (Listing 9) to "teach" GPT4 how to program in MiniSpec and understand task descriptions in English. While our experience suggests that examples work better than guides, it is unclear which mechanism is better in terms of cost efficiency: how much one can teach the LLM at a given price tag. Guides appear to teach the LLM for more cases but less reliably. Understanding the nature of teaching via guides vs. examples is necessary to answer the question regarding cost efficiency.

ACKNOWLEDGMENTS

This work is supported in part by NSF Athena AI Institute (Award #2112562) and Yale University.

REFERENCES

- [1] 2023. TypeFly. https://typefly.github.io/
- [2] Anthony Brohan, Yevgen Chebotar, Chelsea Finn, Karol Hausman, Alexander Herzog, Daniel Ho, Julian Ibarz, Alex Irpan, Eric Jang, Ryan Julian, et al. 2023. Do As I Can, Not As I Say: Grounding Language in Robotic Affordances. In *Conference on Robot Learning*.
- [3] Mark Chen, Jerry Tworek, Heewoo Jun, Qiming Yuan, Henrique Ponde de Oliveira Pinto, Jared Kaplan, Harri Edwards, Yuri Burda, Nicholas Joseph, Greg Brockman, et al. 2021. Evaluating Large Language Models Trained on Code. In arXiv:2107.03374.
- [4] Danny Driess, Fei Xia, Mehdi SM Sajjadi, Corey Lynch, Aakanksha Chowdhery, Brian Ichter, Ayzaan Wahid, Jonathan Tompson, Quan Vuong, Tianhe Yu, et al. 2023. PaLM-E: An Embodied Multimodal Language Model. In *International Conference on Machine Learning*.
- [5] Google. 2023. gRPC. https://github.com/grpc/grpc
- [6] George Hotz and Lex Fridman. 2023. George Hotz: Tiny Corp, Twitter, AI Safety, Self-Driving, GPT, AGI & God | Lex Fridman Podcast. https: //www.youtube.com/watch?v=dNrTrx42DGQ
- [7] Siyuan Huang, Zhengkai Jiang, Hao Dong, Yu Qiao, Peng Gao, and Hongsheng Li. 2023. Instruct2Act: Mapping Multi-modality Instructions to Robotic Actions with Large Language Model. In arXiv:2305.11176.

- [8] Wenlong Huang, Pieter Abbeel, Deepak Pathak, and Igor Mordatch. 2022. Language Models as Zero-Shot Planners: Extracting Actionable Knowledge for Embodied Agents. In *International Conference on Machine Learning*.
- [9] Wenlong Huang, Fei Xia, Dhruv Shah, Danny Driess, Andy Zeng, Yao Lu, Pete Florence, Igor Mordatch, Sergey Levine, Karol Hausman, et al. 2023. Grounded decoding: Guiding text generation with grounded models for robot control. In *arXiv:2303.00855*.
- [10] Yunfan Jiang, Agrim Gupta, Zichen Zhang, Guanzhi Wang, Yongqiang Dou, Yanjun Chen, Li Fei-Fei, Anima Anandkumar, Yuke Zhu, and Linxi Fan. 2023. VIMA: General Robot Manipulation with Multimodal Prompts. In arXiv:2210.03094.
- Glenn Jocher, Ayush Chaurasia, and Jing Qiu. 2023. YOLO by Ultralytics. https://github.com/ultralytics/ultralytics
- [12] Takeshi Kojima, Shixiang Shane Gu, Machel Reid, Yutaka Matsuo, and Yusuke Iwasawa. 2022. Large Language Models are Zero-Shot Reasoners. In Advances in neural information processing systems.
- [13] Yuanqi Li, Arthi Padmanabhan, Pengzhan Zhao, Yufei Wang, Guoqing Harry Xu, and Ravi Netravali. 2020. Reducto: On-camera filtering for resource-efficient real-time video analytics. In Annual conference of the ACM Special Interest Group on Data Communication on the applications, technologies, architectures, and protocols for computer communication.
- [14] Jacky Liang, Wenlong Huang, Fei Xia, Peng Xu, Karol Hausman, Brian Ichter, Pete Florence, and Andy Zeng. 2023. Code as policies: Language model programs for embodied control. In *IEEE International Conference* on Robotics and Automation.
- [15] Robert LiKamWa, Yunxin Liu, Nicolas D. Lane, and Lin Zhong. 2013. MoodScope: Building a Mood Sensor from Smartphone Usage Patterns. In Proc. ACM MobiSys.
- [16] Kevin Lin, Christopher Agia, Toki Migimatsu, Marco Pavone, and Jeannette Bohg. 2023. Text2Motion: From Natural Language Instructions to Feasible Plans. In *arXiv:2303.12153*.
- [17] Haotian Liu, Chunyuan Li, Yuheng Li, and Yong Jae Lee. 2023. Improved Baselines with Visual Instruction Tuning. In arXiv:2310.03744.
- [18] Zichang Liu, Jue Wang, Tri Dao, Tianyi Zhou, Binhang Yuan, Zhao Song, Anshumali Shrivastava, Ce Zhang, Yuandong Tian, Christopher Re, and Beidi Chen. 2023. Deja Vu: Contextual Sparsity for Efficient LLMs at Inference Time. In *International Conference on Machine Learning*.
- [19] Suvir Mirchandani, Fei Xia, Pete Florence, Brian Ichter, Danny Driess, Montserrat Gonzalez Arenas, Kanishka Rao, Dorsa Sadigh, and Andy Zeng. 2023. Large Language Models as General Pattern Machines. In *Conference on Robot Learning*.
- [20] OpenAI. 2023. tiktoken. https://https://github.com/openai/tiktoken
- [21] Russell A Poldrack, Thomas Lu, and Gašper Beguš. 2023. AI-assisted coding: Experiments with GPT-4. In arXiv:2304.13187.
- [22] Scott Reed, Konrad Zolna, Emilio Parisotto, Sergio Gomez Colmenarejo, Alexander Novikov, Gabriel Barth-Maron, Mai Gimenez, Yury Sulsky, Jackie Kay, Jost Tobias Springenberg, et al. 2022. A Generalist Agent. In *Transactions on Machine Learning Research*.
- [23] Baptiste Roziere, Jonas Gehring, Fabian Gloeckle, Sten Sootla, Itai Gat, Xiaoqing Ellen Tan, Yossi Adi, Jingyu Liu, Tal Remez, Jérémy Rapin, et al. 2023. Code Llama: Open Foundation Models for Code. In arXiv:2308.12950.
- [24] Ishika Singh, Valts Blukis, Arsalan Mousavian, Ankit Goyal, Danfei Xu, Jonathan Tremblay, Dieter Fox, Jesse Thomason, and Animesh Garg. 2023. Progprompt: Generating situated robot task plans using large language models. In *IEEE International Conference on Robotics and Automation*.

- [25] Chan Hee Song, Jiaman Wu, Clayton Washington, Brian M. Sadler, Wei-Lun Chao, and Yu Su. 2023. LLM-Planner: Few-Shot Grounded Planning for Embodied Agents with Large Language Models. In *IEEE/CVF International Conference on Computer Vision.*
- [26] Mohamed Lamine TAZIR, Matei MANCAS, and Thierry DUTOIT. 2023. From Words to Flight: Integrating OpenAI ChatGPT with PX4/Gazebo for Natural Language-Based Drone Control. In International Workshop on Computer Science and Engineering.
- [27] Shailja Thakur, Baleegh Ahmad, Hammond Pearce, Benjamin Tan, Brendan Dolan-Gavitt, Ramesh Karri, and Siddharth Garg. 2023. Verigen: A large language model for verilog code generation. In arXiv:2308.00708.
- [28] Sai Vemprala, Rogerio Bonatti, Arthur Bucker, and Ashish Kapoor. 2023. ChatGPT for Robotics: Design Principles and Model Abilities. In arXiv:2306.17582.
- [29] Boshi Wang, Sewon Min, Xiang Deng, Jiaming Shen, You Wu, Luke Zettlemoyer, and Huan Sun. 2023. Towards Understanding Chain-of-Thought Prompting: An Empirical Study of What Matters. In Annual Meeting of the Association for Computational Linguistics.
- [30] Jimmy Wu, Rika Antonova, Adam Kan, Marion Lepert, Andy Zeng, Shuran Song, Jeannette Bohg, Szymon Rusinkiewicz, and Thomas Funkhouser. 2023. TidyBot: Personalized Robot Assistance with Large Language Models. In Autonomous Robots.
- [31] Bufang Yang, Lixing He, Neiwen Ling, Zhenyu Yan, Guoliang Xing, Xian Shuai, Xiaozhe Ren, and Xin Jiang. 2023. EdgeFM: Leveraging Foundation Model for Open-set Learning on the Edge. In ACM Conference on Embedded Networked Sensor Systems.
- [32] Xufeng Zhao, Mengdi Li, Cornelius Weber, Muhammad Burhan Hafez, and Stefan Wermter. 2023. Chat with the Environment: Interactive Multimodal Perception Using Large Language Models. In IEEE/RSJ International Conference on Intelligent Robots and Systems.
- [33] Andy Zhou, Kai Yan, Michal Shlapentokh-Rothman, Haohan Wang, and Yu-Xiong Wang. 2023. Language Agent Tree Search Unifies Reasoning Acting and Planning in Language Models. In arXiv:2310.04406.
- [34] Yan Zhuang, Qi Liu, Yuting Ning, Weizhe Huang, Rui Lv, Zhenya Huang, Guanhao Zhao, Zheng Zhang, Qingyang Mao, Shijin Wang, and Enhong Chen. 2023. Efficiently Measuring the Cognitive Ability of LLMs: An Adaptive Testing Perspective. In arXiv:2306.10512.
- [35] Brianna Zitkovich, Tianhe Yu, Sichun Xu, Peng Xu, Ted Xiao, Fei Xia, Jialin Wu, Paul Wohlhart, Stefan Welker, Ayzaan Wahid, et al. 2023. RT-2: Vision-Language-Action Models Transfer Web Knowledge to Robotic Control. In *Conference on Robot Learning*.

A APPENDIX

A.1 Planning Prompt

1 You are a drone pilot and you should follow the user's instructions to generate a MiniSpec plan to fulfill the task or give advice on user's input if it's not clear or not reasonable. 2 Your response should carefully consider the 'system skills description', the 'scene description', and the 'task description'. 3 The 'system skills description' describes the system's capabilities which include low-level and high-level skills. Low-level skills, while fixed, offer direct function calls to control the drone and acquire vision information. High-level skills, built with our language 'MiniSpec', are more flexible and can be used to build more complex skills. Whenever possible, please prioritize the use of high-level skills, invoke skills using their designated abbreviations, and ensure that 'object_name' refers to a specific type of object. Ц 5 The BNF syntax definition of 'MiniSpec' is as follows: 6 {minispec_syntax} 8 Description of the two skill sets: 9 - High-level skills: 10 {system_skill_description_high} - Low-level skills: 11 12 {system_skill_description_low} 14 The 'scene description' is an object list of the current view, containing their names with ID, location, and size (location and size are floats between 0~1). This may not be useful if the task is about the environment outside the view. 15 The 'task description' is a natural language sentence, describing the user's instructions. It may start with "[A]" or "[Q]". "[A]" sentences mean you should generate an execution plan for the drone. "[Q]" sentences mean you should use 'log' to show a literal answer at the end of the plan execution. Please carefully reason about the ' task description', you should interpret it and generate a detailed multi-step plan to achieve it as much as you can while following the guides below: 16 {guides} 17 18 Here is a list of example 'response' for different 'scene description' and 'task description', and their explanations: 19 {plan_examples} 21 Here are potential plans and error messages from your previous responses, if any (otherwise they will be empty), please read them carefully and try to generate a better response: 22 {error_message} 23 24 Now given the following 'scene description' and 'task description', please generate the response only with a single sentence of MiniSpec program. 25 'scene description': 26 {scene_description} 'task description': 28 {task_description} 29 'response':

Listing 6: Full Planning Prompt

A.2 System Skill Description

1 abbr:mf,name:move_forward,args:[distance:int],description:Move forward by a distance 2 abbr:mb,name:move_backward,args:[distance:int],description:Move backward by a distance

3 abbr:ml,name:move_left,args:[distance:int],description:Move left by a distance

- 4 abbr:mr,name:move_right,args:[distance:int],description:Move right by a distance 5 abbr:mu,name:move_up,args:[distance:int],description:Move up by a distance
- abbr:md,name:move_down,args:[distance:int],description:Move down by a distance 6
- 7 abbr:tc,name:turn_cw,args:[degrees:int],description:Rotate clockwise by certain degrees
- 8 abbr:tu,name:turn_ccw,args:[degrees:int],description:Rotate counterclockwise by certain degrees 9 abbr:d,name:delay,args:[milliseconds:int],description:Wait for specified microseconds
- 10 abbr:iv,name:is_visible,args:[object_name:str],description:Check the visibility of target object 11 abbr:ox,name:object_x,args:[object_name:str],description:Get object's X-coordinate in (0,1)
- 12 abbr:oy,name:object_y,args:[object_name:str],description:Get object's Y-coordinate in (0,1) 13 abbr:ow,name:object_w,args:[object_name:str],description:Get object's width in (0,1)
- 14 abbr:oh,name:object_h,args:[object_name:str],description:Get object's height in (0,1) 15 abbr:l,name:log,args:[text:str],description:Output text to console
- 16 abbr:p,name:picture,args:[],description:Take a picture
- 17 abbr:q,name:query,args:[question:str],description:Query the LLM for reasoning

Listing 7: Low-level Skills

2 abbr:sa,name:sweeping_abstract,definition:8{_1=q,\$1;?_1!=False{->_1}tc,45}->False,args:[question:str],description: Rotate to find an abstract object by a description when it's *not* in current scene

3 abbr:a,name:approach,definition:mf,120,args:[],description:Approach a certain object

4 abbr:o,name:orienting,definition:4{_1=ox,\$1;?_1>0.6{tc,15};?_1<0.4{tu,15};_2=ox,\$1;?_2<0.6&_2>0.4{->True}}->False, args:[object_name:str],description:Rotate to align with a certain object

Listing 8: High-level Skills

A.3 Few-shot Examples

1 Example 1:

- 2 scene:[], task: [A] Find a bottle and tell me its height.
- 3 response: _1=s,bottle;?_1==True{o,bottle;_2=oh,bottle;l,_2}
- 4 reason: no bottle instance in the scene, so we use sweeping to find a bottle, then orienting and use object_height to get the height and log to output the height
- 5 Example 2:
- 6 scene: [apple_5], task: [A] Find an apple.
- 7 response: o,apple;a
- 8 reason: there is an apple instance in the scene, so we orient and approach the apple_5
- 9 Example 3:
- 10 scene: [apple_3], task: [Q] Is there an apple on your left? 11 response: tu,90;_1=iv,apple;?_1==True{->l,'Yes';->True}l,'No';->False
- 12 reason: turn left 90 degrees, then use is_visible to check whether there is an apple on your left
- 13 Example 4:
- 14 scene: [laptop_2], task: [A] Go to the chair behind you.
- 15 response: tc,180;o,chair;a
- 16 reason: We turn 180 degrees then orient and approach the object chair.
- 17 Example 5:
- 18 scene:[chair_3, laptop_1, bottle_5],task:[A] Find and go any edible object.
- 19 response: _1=sa, 'what's the edible target?';?_1!=False{o,_1;a}
- 20 reason: Edible object is abstract and there is no edible object in the scene, so we use sweeping_abstract to find the edible object
- 21 Example 6:
- 22 scene: [chair_3, laptop_9], task: [A] Turn around with 30 degrees step until you can see some animal.
- 23 response: 8{_1=q,'what's the animal target?';?_1!=False{l,_1;->True}tc,30}->False
- 24 reason: we use loop and query to find animal
- 25 Example 7
- 26 scene: [chair_3, laptop_9], task: [A] If you can see a chair, go find a person, else go find an orange. 27 response: _1=s,person;?_1==True{o,person;a;->True}?_1==False{_2=s,orange;?_2==True{o,orange;a;->True}}->False 28 reason: From the scene, we can see a chair, so we use sweeping to find a person

- 29 Example 8:
- 30 scene: [chair_3, laptop_9], task: [A] Go to
- 31 response: l, 'Please give me more information.'
- 32 reason: The task is too vague, so we use log to output the advice

Listing 9: Few-shot examples included in Planning prompts.

A.4 Query Prompt

1 """

- 2 You are given a scene description and a question. You should output the answer to the question based on the scene description.
- 3 The scene description contains listed objects with their respective names, locations, and sizes.
- 4 The question is a string that asks about the scene or the objects in the scene.
- 5 For yes-or-no questions, output with 'True' or 'False' only.
- 6 For object identification, output the object's name. If the object is not in the list, output with 'False'.
- 7 For counting questions, output the exact number of target objects.
- 8 For general questions, output a brief, single-sentence answer.

10 Input Format:

- 11 Scene Description: [List of Objects with Attributes]
- 12 Question: [A String]
- 14 Output Format:
- 15 [A String]
- 16
- 17 Here are some examples:
- 18 Example 1:
- 19 Scene Description: [person_1,x:0.59,y:0.55,width:0.81,height:0.91,color:red, bottle_17,x:0.85,y:0.54,width:0.21, height:0.93,color:darkgreen]

- 20 Question: 'What's the drinkable target?'
 21 Output: bottle_17

- 22 Example 2: 23 Scene Description: [] 24 Question: 'Is the table in the room?' 25 Output: False
- 26 Example 3:
- 2000 Description: [chair_1,x:0.1,y:0.35 :0.35,color:blue] 20 Question: 'How many chairs you can see?' 20 Output: 2 30 """ 27 Scene Description: [chair_1,x:0.1,y:0.35,width:0.56,height:0.41,color:black, chair_2,x:0.49,y:0.59,width:0.61,height

- 31 Scene Description:{scene_description}
- 32 Question:{question}
 33 Please give the Output only

Listing 10: Full Query Prompt