ProvFL: Client-Driven Interpretability of Global Model Predictions in Federated Learning

Waris Gill Computer Science Department Virginia Tech Blacksburg, USA waris@vt.edu Ali Anwar Computer Science and Engineering Department University of Minnesota Twin Cities Minneapolis, USA aanwar@umn.edu

Muhammad Ali Gulzar Computer Science Department Virginia Tech Blacksburg, USA gulzar@cs.vt.edu

Abstract

Federated Learning (FL) trains a collaborative machine learning model by aggregating multiple privately trained clients' models over several training rounds. Such a long, continuous action of model aggregations poses significant challenges in reasoning about the origin and composition of such a global model. Regardless of the quality of the global model or if it has a fault, understanding the model's origin is equally important for debugging, interpretability, and explainability in federated learning. FL application developers often question: (1) *what* clients contributed towards a global model and (2) if a global model predicts a label, *which* clients are responsible for it?

We introduce, *neuron provenance*, a fine-grained lineage capturing mechanism that tracks the flow of information between the individual participating clients in FL and the final global model. We operationalize this concept in ProvFL that functions on two key principles. First, recognizing that monitoring every neuron of every client's model statically is ineffective and noisy due to the uninterpretable nature of individual neurons, ProvFL dynamically isolates *influential* and *sensitive* neurons in the global model, significantly reducing the search space. Second, as multiple clients' models are fused in each round to form a global model, tracking each client's contribution becomes challenging. ProvFL leverages the invertible nature of fusion algorithms to precisely isolate each client's contribution derived from selected neurons. When asked to localize the clients responsible for the given behavior (*i.e.*, prediction) of the global model, ProvFL successfully localizes them with an average provenance accuracy of 97%. Additionally, ProvFL outperforms the state-of-the-art FL fault localization approach by an average margin of 50%.

1 Introduction

Increasing ML/AI use cases are transitioning to Federated Learning (FL) McMahan et al. [2017], which enables privacy-preserving, collaborative training across many clients such as cellphones and hospitals. FL frameworks enable individual clients (*e.g.*, user participants or organizations) to train an ML model on their local data in a secure environment, and then share the trained model to build a global model collaboratively. FL has gained extreme popularity as it trains accurate models without accessing user data, keeping data privacy intact Kairouz et al. [2021]. With the advent of

frameworks like Tensorflow Federated Alex Ingerman, Flower Beutel et al. [2020], PaddleFL Ma et al. [2019], PySyft Ryffel et al. [2018], and IBMFL Ludwig et al. [2020], FL is actively solving real-world problems Jiang et al. [2020], Rieke et al. [2020], Long et al. [2020], Zheng et al. [2021]. Reasoning about the global model's prediction, whether incorrect or not, is crucial for interpretability and debugging in FL.

Successful deployment of FL demands a deep understanding of clients' influence on a global FL model. For instance, identifying a client that contributes to a successful classification can help reward deserving clients to encourage their participation in future FL rounds. There is mature evidence that such practice significantly improves the FL model's quality Zhan et al. [2021]. Similar knowledge is essential in localizing *faulty clients* that may transfer an inaccurate model for aggregation, which can result in a dangerously low-quality global model. Such instances may arise due to noisy features Mnih and Hinton [2012] or labels Natarajan et al. [2013] in the client's training data or malicious behaviors to purposely infuse wrong predictions Biggio et al. [2012], Chen et al. [2017], Bagdasaryan et al. [2020], Bhagoji et al. [2019], Liu et al. [2017]. In either case, identifying and acting on such a client(s) is essential but challenging due to the unique characteristics of FL, which are not seen in traditional ML/AI. Existing efforts in FL focus on privacy and collaborative model accuracy, leaving debugging and interpretability understudied Kairouz et al. [2021], Gill et al. [2023].

Prior Work. Reasoning about the source of an FL's model behavior has a similar undertone as ML debugging and interpretability. However, the two domains, single model-based ML and FL, are fundamentally orthogonal. Existing influence-based debugging and interpretability approaches in ML Stokes et al. [2021], Baracaldo et al. [2018, 2017], Rupprecht et al. [2020] and regular software Amsterdamer et al. [2011], Park et al. [2020], Akoush et al. [2013], require transparent access to data including all data manipulation operations applied on the input data. When applied to FL, these approaches will require end-to-end monitoring of clients' training (*i.e.*, require access to clients' data), which will violate the fundamental privacy principle of FL. More broadly, many ML influence and interpretability-based debugging approaches target a single model, in which the debugging is restricted to identifying the training data. In contrast, debugging and interpretability in FL entails isolating a client's model among many. This paper addresses the following interpretability problem in FL: *Given an FL's model inference on an input, how can we identify the client(s) most likely and primarily responsible for the observed behavior*? Addressing it will have significant implications on faulty client identification, client incentivization, and the transparency and interpretability of FL.

Determining a client's influence on the global model is challenging. First, the FL models are developed incrementally across several rounds. Since clients' participation varies in every round, it is challenging to associate an inference to a specific client in any of the previous rounds. Second, within an FL round, numerous clients' models are aggregated using a fusion algorithm (*e.g.*, FedAvg McMahan et al. [2017] and FedProx Li et al. [2020a]), into a global model. A global model's prediction on an input is hard to trace back to a client since all clients collectively built that global model. Third, FL protocol restricts access to training on the client-side, turning FL configuration into a nearly black box setting. Lastly, clients' models are a collection of neuron weights that are nearly uninterpretable. Static analysis of models' weights to measure clients' influence is ineffective because clients' models are intrinsically different in terms of weights, and thus, using the models' weights as a comparison metric is futile. Furthermore, the aggregated global model from a previous round is used as a pre-trained model on the client-side for local training in the current round. This results in a complex flow of information across rounds and clients.

Our Contribution. We present the idea of *neuron provenance*, a fine-grained lineage-capturing mechanism that models the flow of information through neurons of multiple clients' models into a global FL model, ultimately influencing the predictions of the global model. Using neuron provenance, we determine the precise magnitude of contributions of participating clients towards the global model's prediction. We materialize the idea of neuron provenance in ProvFL that traces neurons' weights across aggregation functions, mapping the global model's most influential neuron to the client's neurons. It takes inspiration from traditional data provenance tracking methods and combines them with FL-specific neuron manipulation techniques to devise an end-to-end neuron lineage solution. Notably, ProvFL only runs at the aggregator (*i.e.*, central server) and requires no instrumentation on clients, preserving the clients' privacy.

We leverage several insights to make neuron provenance feasible and effective for influence debugging in FL. First, a typical provenance technique involves capturing a mapping between inputs and outputs

across an arbitrary operation, which is used to find the lineage of an output. Since a neural network consists of millions of neurons, it is infeasible to trace the lineage of every neuron. We observe that only a dynamic subset of neurons activate in response to a given input, and not all neurons contribute equally to a prediction Olah et al. [2018]. Thus, we restrict neuron provenance to activated neurons only to emphasize the *participating* neurons. Second, among the participating neurons, some neurons have more impact than others on the model prediction. Thus, we further restrict neuron provenance to only neurons that the output is most sensitive towards. Slicing neurons in this way enables ProvFL to precisely quantify an individual client's impact on the global model's prediction. Third, we observe that the most popular fusion algorithms are invertible. Thus, we find their inverse and separate each client's neuron contribution. Finally, ProvFL aggregates the contribution of each client, determined in previous steps. The client with the highest contribution is deemed the most influential for the given prediction.

Evaluations. We evaluate ProvFL on three standardized neural networks: LeNet, ResNet-18 and DenseNet-121, and commonly used datasets in FL experimental settings, namely CIFAR-10, MNIST, and FashionMNIST. We select the Non-IID (non-independent and identically distributed) data distribution to simulate real-world settings in which the data distribution among clients is imbalanced and not uniform (*i.e.*, each client has different data distribution in both in terms of quantity and quality) Li et al. [2022]. These experiments meet, if not exceed, prior research evaluation, both in academia and industry Konečný et al. [2018], Avdiukhin and Kasiviswanathan [2021], Bonawitz et al. [2019], Li et al. [2022], Wang et al. [2020b]. In total, we test ProvFL on 3400 training rounds involving 34K trained models. The experimental results demonstrate that ProvFL's neuron provenance successfully localizes the most influential client with an average accuracy of 97% in 40 different experimental settings. This accuracy indicates that ProvFL can accurately identify the primary client responsible for the given behavior of the global model. When compared to the state-of-the-art FL faulty client localization approach, FedDebug Gill et al. [2023], ProvFL achieves an impressive average provenance accuracy of 98%, while FedDebug falls significantly behind at 45.6% across 12 experimental configurations (*i.e.*, ProvFL outperforms the FedDebug approximately by 50%). Note that the terms 'interpretability' and 'debugging' are used interchangeably to refer to the same concept

ProvFL advances the state of FL interpretability and debugging with the following core contributions:

- ProvFL localizes the influential clients for a given prediction without modifying the underlying fusion algorithm. Moreover, it does not require access to clients' training and can solely determine clients' contributions at the central aggregator.
- ProvFL introduces the concept of *neuron-level provenance* for FL applications to capture the dynamic contribution of each client.
- ProvFL achieves 97% provenance accuracy in 40 different experimental settings on stateof-the-art models with standardized datasets in challenging Non-IID settings. On average, ProvFL outperforms existing baselines by 50% when localizing faulty clients.
- ProvFL is not limited to a single fusion algorithm but can work with various algorithms, making it a versatile interpretability and debugging technique for FL applications.

2 Background and Motivation

2.1 Federated Learning

It enables multiple clients (*e.g.*, mobile devices, organizations) to train a shared model without sharing their data. This allows the model to be trained using distributed data, which can be useful in cases where data is distributed across multiple devices or organizations and cannot be easily collected and centralized. One algorithm of FL is Federated Averaging (FedAvg) McMahan et al. [2017], which uses the following equation to update the global model at each round of the training process:

$$W_{global}^{t+1} = \sum_{k=1}^{K} \frac{n_k}{n} W_k^{(t)}$$
(1)

where $W_k^{(t)}$ and n_k represent received weights and size of training data of client k in each round t, respectively. The variable n represents the total number of data points from all clients, and it is

calculated as $n = \sum_{k=1}^{K} n_k$. The equation states that the global model W^{t+1} at the next round is the average of the local models from all participating clients at the current round. In each round, the clients first train their local models using their own data, then send the parameters (*e.g.*, $W_k^{(t)}$, n_k) to the central server. The central server averages the model parameters to produce a global model, which is then sent back to the participating devices. This process is repeated for multiple rounds (*e.g.*, *t* from 1 to 100), with each client updating its local model using the global model from the previous round. The final global model is the result of the federated averaging process. Federated Learning (FL) has additional forms, including Vertical FL Liu et al. [2019], FL with Differential Privacy Wei et al. [2020], and Personalized FL T Dinh et al. [2020]. Like prior work on FL fault localization Gill et al. [2023], ProvFL primarily focuses on standard Federated Learning (FL) McMahan et al. [2017] in trustworthy settings.

2.2 Motivation

We present two debugging use cases highlighting ProvFL's effectiveness.

Interpretability and Accountability. Consider that ProvFL is integrated with an FL healthcare system used for diagnosing diseases based on medical images. Hospitals collaborate to train a global machine learning model. Each hospital trains its local model, which is aggregated to form a global model. This step goes on for multiple rounds to form a robust global model. Suppose that the global model makes a wrong prediction (*e.g.*, predicts a malignant tumor as benign). The FL developers seek to find the root cause of this issue. Since the existing techniques (*e.g.*, Integrated Gradients Sundararajan et al. [2017], Gradient SHAP Lundberg and Lee [2017], DeepLIFT Shrikumar et al. [2017], Saliency Simonyan et al. [2014], Guided GradCAM Selvaraju et al. [2017], Occlusion Zeiler and Fergus [2014], and LIME Ribeiro et al. [2016]) are designed only to interpret a single model and cannot be applied to complex global models of FL, which is the amalgam of many clients' models. Applying existing techniques cannot provide the precise contributions of participating hospitals in training.

By utilizing ProvFL, FL developers gain valuable insights into the origin and composition of the global model. ProvFL tracks the flow of information between hospitals and the global model at a fine-grained level. ProvFL has the capability to identify the most influential neurons of the global model for the given prediction and finally trace their origin to find the potential hospital(s) primarily responsible for the incorrect predictions.

The developers can utilize this information to investigate and potentially improve the training process or data collection process of such hospitals. Overall, ProvFL enhances the accountability and explainability of an FL system.

Incentivization. In addition to interpretability and accountability use cases, ProvFL can be effectively utilized for designing incentivization approaches in FL. ProvFL, integrated within the FL healthcare system, facilitates this incentivization process by meticulously tracking and quantifying the contributions of individual hospitals to the performance of the global model (W_{global}^{t+1}). To illustrate, let us consider a scenario where five hospitals (H1, H2, H3, H4, H5) collaborate to detect Covid-19 from chest X-rays. Following the local training of each hospital, the global model is formed. Subsequently, the global model successfully diagnoses Covid-19 on a new chest X-ray. At this point, the developer desires to ascertain the extent of each hospital's contribution to this prediction and the appropriate reward that should be assigned based on their respective contributions.

ProvFL can effectively address this problem by quantifying the contribution of each hospital to the prediction. For instance, it can reveal that H1 contributed 0.5, H2 contributed 0.1, H3 contributed 0.3, H4 contributed 0.05, and H5 contributed 0.05. Section **3** explains in detail how these contributions are calculated. This information serves as a basis for designing an incentivization approach. Hospitals that consistently demonstrate improvements in the model's performance can receive recognition, financial incentives, or research collaborations. Note that designing an incentivization approach is beyond the scope of this paper.

3 **ProvFL's Design**

Federated Learning poses several challenges in designing a debugging technique that reasons about a global model's prediction on an input. Unlike traditional ML training, where training data can be easily analyzed, the FL global model (W_{global}^{t+1}) is not directly trained on the data. Instead, the global model is generated by fusing clients' models together across many rounds using popular

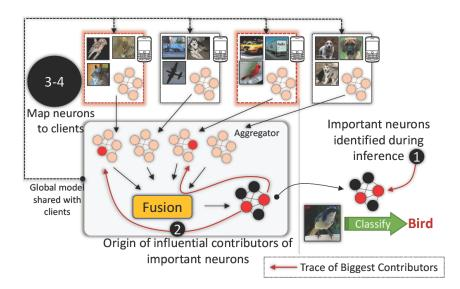


Figure 1: An overview of ProvFL's neuron provenance technique. In Step-1, the participating neurons of the global model are determined. Next, in Step-2, the activated neurons are examined to identify the most influential neurons. Finally, in Step-3 and Step-4, the global model neurons are mapped to the clients to determine the most influential client in the given prediction of the global model (W_{alobal}^{t+1}) . For instance, ProvFL will trace the clients that contain images related to "Bird".

fusion algorithms. With no insight into the training, it is difficult to identify how different clients influence the global model's behavior. Moreover, the data distribution across FL training rounds is non-identical; clients rarely share the same data point. Not all clients participate in every round, and some clients may contain only a few data points to train their local model. The class label distribution also varies among clients. Such variability causes more hurdles in precisely reasoning about a global model's behavior. Simply tracking the static weights of the global model is inadequate, as different sets of neurons are activated on different inputs. Inspecting individual clients' models does not help understand the client's contribution to the global model prediction, as it will not capture the cumulative behavior of the global model. Furthermore, due to inherent privacy restrictions, accessing clients' data to analyze their involvement in the prediction is not feasible. An effective debugging approach must efficiently analyze millions of neurons in a neural network and should not be limited to any specific aggregation technique.

ProvFL addresses the aforementioned challenges using *neuron provenance*. An overview of the ProvFL is shown in Figure 1. At a high level, ProvFL dynamically tracks the lineage of the global model at the neuron level and identifies the most influential clients against a given prediction by the global model (W_{global}^{t+1}) on an input. ProvFL only utilizes the information already available at the aggregator. It does not require any additional modifications on the client's side *i.e.*, it does not require any changes in the FL underlying training algorithm. It comprises four steps: (1) isolating activated neurons of the global model ((3)) tracing the contribution of each client in all the activated neurons, (4) and finally computing the total contribution of each client in the global model. These four steps collectively contribute to constructing a comprehensive end-to-end provenance graph, which is utilized to debug the contributions of clients in the global model. Algorithm 1 outlines the design of ProvFL, and the subsequent sections provide detailed explanations of each step.

3.1 Identifying Activated Neurons

ProvFL first aims to identify neurons that actively participate in an FL global model's prediction. Traditional data provenance approaches must trace the participation of all input data records in the operation for completeness, eventually mapping them to individual outputs of the operation. However, tracking the provenance of all neurons is expensive and, more importantly, wasteful because not all neurons participate equally in a model's prediction. Therefore, tracking the behavior of all neurons in

Algorithm 1: Decoding Client Contributions through Provenance in Federated Learning

Input: Let *clients* be the list of clients' models participating in the FL training round. Input: Let global_model be the aggregated global model of clients models after the end of a training round Input: Let *test_input* be an input **Output:** client2norm contribution contains the contribution of each client in the prediction of test_input // Section 3.1 (Equation 2) 1 activated_neurons = []; 2 for neuron in global_model do **if** *neuron.activation*(*test_input*) > t **then** 3 activated_neurons.append(neuron); 4 // Section 3.2 (Equation 3) 5 $y = global_model(test_input);$ 6 neuron2grad = y.backward(); // Section 3.3 7 neuron2prov = $\{\};$ 8 for neuron in activated_neurons do $neuron2prov[neuron] = \{\};$ 9 for client in clients do 10 11 cont = 0: 12 for feature in neuron.input_features do $cont+ = client.weight(neuron, feature) \times feature.value;$ 13 neuron2prov[neuron][client] = cont × neuron2grad[neuron]; 14 // Section 3.4 15 client2cont = $\{\};$ 16 for client in clients do // Equation 7 contribution = 0;17 for neuron in neuron2prov do 18 contribution += neuron2prov[neuron][client]; 19 client2cont[client] = contribution; 20 21 client2norm_contribution = $\{\};$ 22 total = sum(client2cont.values()); 23 for client in client2cont do // Equation 8 $client2norm_contribution[client] = exp(client2cont[client])/total;$ 24 **25 return** *client2norm_contribution*;

a model may lead to over-approximation (*i.e.*, more than expected clients are classified as contributors) when provenance is used to identify the contributing clients.

The behavior of a neural network on a given input is determined by the set of activated neurons in the network, and different sets of neurons are activated on different inputs. A neuron is considered to be activated if its output is greater than the activation threshold t (*e.g.*, greater than zero). We leverage this insight and apply ProvFL's neuron provenance only on the activated neurons in a global model on an input. The benefits of this approach are twofold. First, it reduces the number of neurons that need tracking to capture end-to-end neuron provenance. Second, it reduces the likelihood of over-approximation by excluding the neurons that may distort the outcome when the lineage of a specific neuron is used to localize the influential client.

Mathematically, the output of a neuron is $z = \sigma(\mathbf{w} \cdot \overline{z})$, where \mathbf{w} is the set of weights of the neuron, \overline{z} is the input to a neuron, and σ is the activation function. One of the commonly used activation functions (σ) is ReLU (Rectified Linear Unit) Nair and Hinton [2010]. The output of σ is called the activation or output of the neuron. We consider the neuron to be activated if z > t. The threshold t is a hyperparameter that can be tuned to control the number of activated neurons in the network. Note that the output of a neuron (z) is part of the input to the neurons of the next layer.

To get the activated neurons in a neural network, ProvFL computes the activation of each neuron in the network. Suppose that n_j represents the *j*-th neuron in a neural network and the set of all the outputs (*i.e.*, activations) of all the neurons in a neural network can be represented as $\{z_{n_1}, z_{n_2}, ..., z_{n_j}\}$. We define the set of activated neurons on the given input to W_{alobal}^{t+1} , as follows:

$$A = \{ z_{n_j} | z_{n_j} > t \land 0 < j < N \}$$
(2)

The set A represents the neurons in the network that are activated, *i.e.*, have an activation value greater than the activation threshold t (default value of t is zero). N is the total number of neurons in a neural network. The set A captures the complete dynamic behavior of the network on a given input \mathbf{x} . Note that for the first layer, the input $\mathbf{\bar{z}}$ to neurons will be the \mathbf{x} *i.e.*, $\mathbf{\bar{z}} = \mathbf{x}$ for the first layer of the neural network.

3.2 Determining Influential Neurons

After identifying activated neurons in a model, ProvFL's goal is to find their measurable contribution towards the model's prediction (y) on an input. In the output (y) of a neural network, not all the activated neurons carry equal importance. For instance, neurons in the last layers learn better and more rigorous features than neurons in the initial layers of the network Olah et al. [2018]. Since ProvFL aims to localize the client that contributed the most towards a prediction, assigning equal importance to all activated neurons will suffer more over-approximation or even wrong localization. To enable precise and accurate provenance, we must measure the individual influence of a neuron on the final prediction.

ProvFL quantifies the impact of an activated neuron on the global model's prediction by computing the gradient w.r.t. every activated neuron on a given input to W_{global}^{t+1} . The intuition behind this is that the neurons with a higher gradient will likely cause a bigger change in prediction. Thus, such neurons are likely to be more influential to a model prediction. We use the aforementioned insight to find the influence of a neuron in the prediction (y) of the global model. The influence, denoted by c_{n_j} , of a neuron n_j in the output (y) is the partial derivative of y with respect to z_{n_j} , which measures how much y changes when z_{n_j} changes slightly. Mathematically, we write it as:

$$c_{n_j} = \frac{\partial y}{\partial z_{n_j}} \tag{3}$$

ProvFL computes the gradients by using the automatic differentiation engine of PyTorch Paszke et al. [2019]. It starts from the output layer and goes back to the input layer, using the chain rule of differentiation at each step. By the end of this phase, ProvFL determines the gradient (influence) of each activated neuron. These gradients play a crucial role in Section 3.3, where we map clients' models' neurons to the most influential ones in the global model.

3.3 Neuron Provenance Across Fusion

Until this step, ProvFL operates on the neurons of the global model. In this step, ProvFL aims to determine the provenance of the global model's neurons. ProvFL accurately determines the individual contribution of each corresponding neuron from every participating client to the neurons of the global model. In essence, ProvFL maps the outputs of the global model neurons to clients' neurons during prediction. Finding such a mapping and its magnitude has two challenges. First, FL uses fusion algorithms to merge clients' neurons statically. Instrumenting the fusion algorithms to trace the flow of weights across fusion is prohibitively expensive, as numerous clients participate in a round where each model may have millions of neurons. Second, clients' neurons influence on the neurons of the global model, *i.e.*, the output of a global model's previous layer neurons is the combined output of the corresponding neurons of each client in that layer. Consequently, attempting to determine clients' neurons' contributions by feeding input to the clients' model in isolation will lead to incorrect neuron provenance, as it cannot capture the overall impact of other clients.

ProvFL leverages the insight that most existing fusion algorithms are invertible and uses the inverse of a fusion algorithm to separate a client's contribution at a specific neuron position in the global model. It performs the following operations. The set of weights of a single neuron in the global model is determined by the corresponding weights of the neurons in the clients' models. Mathematically, the

weights of a single neuron in the global model, represented as $\mathbf{w}_{\mathbf{g}} = [w_g^1, w_g^2, \cdots, w_g^i]$, are given by the following equation:

$$w_g^i = \sum_{k=1}^{K} p_k * w_k^i$$

$$= p_1 * w_1^i + p_2 * w_2^i + \dots + p_k * w_k^i$$
(4)

Here, w_k^i is the *i*-th weight of the neuron in the *k*-th client model. The variable p_k is n_k/n , where n_k represents the size of training data of client *k*, and *n* represents the total number of data points from all clients, and it is calculated as $n = \sum_{k=1}^{K} n_k$ (Equation 1). Given an input $\bar{\mathbf{z}}$ to the neuron $\mathbf{w_g}$ of W_{alobal}^{t+1} , a client's contribution can be calculated as follows:

$$z_{out} = \mathbf{w}_{\mathbf{g}} * \bar{\mathbf{z}}$$

$$= [w_g^1, w_g^2, \cdots, w_g^i] * [z^1, z^2, \cdots, z^i]$$

$$= w_g^1 * z^1 + w_g^2 * z^2 + \cdots + w_g^i * z^i$$

$$= [p_1 * w_1^1 + p_2 * w_2^1 + \cdots + p_k * w_k^1] * z^1$$

$$+ [p_1 * w_1^2 + p_2 * w_2^2 + \cdots + p_k * w_k^2] * z^2$$

$$+ \cdots$$

$$+ [p_1 * w_k^i + p_2 * w_2^i + \cdots + p_k * w_k^i] * z^i$$
(5)

Here, z^i is the *i*-th input feature to the neuron and z_{out} is the output of the neuron. Thus, the contribution of a client k, denoted by $cont_k$, in a neuron n_j of the global model (W_{global}^{t+1}) is given by the following equation:

$$[cont_k]_{n_j} = (p_k * w_k^1 * z^1 + p_k * w_k^2 * z^2 + \dots + p_k * w_k^i * z^i) * c_{n_j}$$

= $(p_k * [w_k^1 * z^1 + w_k^2 * z^2 + \dots + w_k^i * z^i]) * c_{n_j}$
= $c_{n_j} * p_k * \sum_{i=1} w_k^i * z^i$ (6)

In the above equation, $p_k * \sum_{i=1} w_k^i * z^i$ is the exact contribution of a client k in a neuron n_j of the global model. The global gradient of neuron n_j is c_{n_j} which is multiplied with client contribution to find its actual contribution (*i.e.*, influence) towards the prediction of the global model. For instance, if the contribution of a client k is high in a neuron n_j but globally the neuron n_j has minimal influence on the global model prediction then c_{n_j} will scale down the contribution of the client in the given neuron n_j . Note that z^i represents the *i*-th output of the previous layer in the global model during prediction. At the end of this stage, ProvFL constructs a neuron provenance graph that traces a global model's prediction to influential neurons in the global model (W_{global}^{t+1}), which are further traced back to individual neurons in the clients' models.

3.4 Measuring Client's Contribution

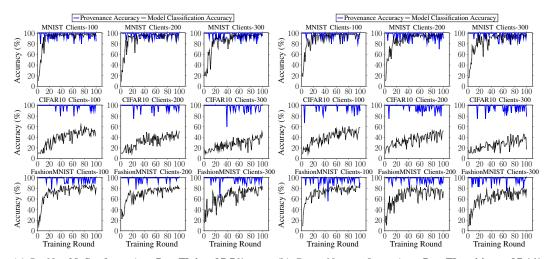
To find the end-to-end contribution, we must accumulate neuron-level provenance, $c_{n_j} * p_k * \sum_{i=1} w_k^i * z^i$, of a given client's model to derive its complete contributions toward the global model's prediction. A client's overall contribution to the global model prediction is determined by the sum of the client's contribution to the activated neurons of the global model. Specifically, if the set of activated neurons of the global model is denoted by n_1, n_2, \dots, n_j , then the total contribution of the client k can be calculated using Equation 6 as follows:

$$Cont_{k} = [cont_{k}]_{n_{1}} + [cont_{k}]_{n_{2}} + \dots + [cont_{k}]_{n_{j}}$$

$$= ([c_{n_{1}} * \sum_{i=1}^{m} w_{k_{n_{1}}}^{i} * z_{n_{1}}^{i}]_{n_{1}} + [c_{n_{2}} * \sum_{i=1}^{m} w_{k_{n_{2}}}^{i} * z_{n_{2}}^{i}]_{n_{2}}$$

$$+ \dots + [c_{n_{j}} * \sum_{i=1}^{m} w_{k_{n_{j}}}^{i} * z_{n_{j}}^{i}]_{n_{j}}) * p_{k}$$

$$(7)$$



(a) *ResNet-18 Configuration:* ProvFL has 97.7% prove(b) *DenseNet configuration:* ProvFL achieves 97.1% nance accuracy across nine settings with ResNet. provenance accuracy across nine configurations.

Figure 2: FedAvg Fusion: ProvFL achieves an average provenance accuracy of 97.4% across 18 different configurations with FedAvg, over a total of 1800 rounds. Furthermore, our findings suggest that ProvFL maintains its performance despite variations in datasets, neural network architecture, and the number of clients.

 $[cont_k]_{n_j}$ is the contribution of the client k in neuron n_j , $z_{n_j}^i$ is the *i*-th input feature to neuron n_j , $w_{k_n}^i$ is the *i*-th weight of neuron n_j in the client k model. Using Equation 7 we can compute, for each client k, the total contribution towards the global model prediction. Thus, the client with max contribution is the client that has the most influence on the global model prediction. To make the client contribution more interpretable, we normalize the client contribution by using the softmax function as follows:

$$Cont_{k} = \frac{e^{Cont_{k}}}{\sum_{k=1}^{K} e^{Cont_{k}}}$$

$$= \frac{e^{[cont_{k}]_{n_{1}} + [cont_{k}]_{n_{2}} + \dots + [cont_{k}]_{n_{j}}}}{\sum_{k=1}^{K} e^{[cont_{k}]_{n_{1}} + [cont_{k}]_{n_{2}} + \dots + [cont_{k}]_{n_{j}}}}$$
(8)

ProvFL concludes its neuron provenance capturing technique by listing the total contribution of each participating client in an FL round towards a global model's prediction on a given input. The magnitude of the contributions can be interpreted as a confidence level of ProvFL in identifying the source of the global model's prediction. Given that the total confidence scores of all clients cannot exceed 1, if a client has a contribution score of 0.6, it implies that no other client can surpass a score of 0.4. This makes the client most influential in determining the global model prediction and most likely responsible for the prediction.

4 Experimental Evaluations

We design experiments to measure ProvFL's accuracy in isolating the client that makes the largest contribution towards a prediction of the global model. We address the following research questions in our evaluations.

- How accurate is ProvFL in identifying the client(s) with the most contribution towards a global model's prediction?
- Conversely, how accurate is ProvFL in finding the clients responsible for an incorrect behavior by the global model? How much improvement does it provide over state-of-the-art?
- How generalizable ProvFL's approach is to other fusion algorithms?
- Can ProvFL determine the contribution of clients across rounds who are continuously participating in each round?

Models and Datasets. We evaluate ProvFL on the state-of-the-art convolutional neural networks, including ResNet-18 He et al. [2016] and DenseNet-121 Huang et al. [2017], and LeNet Lecun et al. [1998]. We train these neural networks on three datasets: CIFAR-10 Krizhevsky et al., FashionMNIST Xiao et al. [2017], and MNIST LeCun and Cortes [2010]. These network-dataset combinations are actively used in practice and have been used as standardized benchmarks in related work McMahan et al. [2017], Li et al. [2022].

Data Distribution Among Clients. To simulate a real FL environment, we must divide a dataset across participating clients in each round. Adapting from prior work Wang et al. [2020a,b], Lin et al. [2020], Li et al. [2022], we divide non-overlapping data points among participating clients using a Dirichlet distribution. The parameter (α) in Dirichlet ranges from $[0, \infty)$. The value of α determines the level of Non-IID in experiments. For instance, when α equals 100, it replicates uniform local data distributions, while smaller α increase the probability that clients possess samples only from a single class Lin et al. [2020]. Prior work Wang et al. [2020a], Li et al. [2022] uses a value of 0.5. We use an even stricter parameter value of 0.1, also used in Wang et al. [2020b], to determine ProvFL's usability in challenging cases.

Experimental Environment. We use the Flower FL framework Beutel et al. [2020] for the experimental evaluations. The evaluation is performed on a machine with an NVIDIA GRID P40-12Q GPU, 8-processor, and 37-GB RAM. We perform FL on 100 training rounds with the number of clients ranging from 100 to 300, similar to related work Lin et al. [2020], Liu et al. [2021]. Ten randomly selected clients participate in each training round, reflecting a real-world scenario where not all the clients participate in the given round Li et al. [2020b]. We evaluate ProvFL with FedAvg McMahan et al. [2017] and FedProx Li et al. [2020a] fusion techniques, the two most popular fusion algorithms. During the experiment, we set the number of local epochs to 4, and the batch size is 16. We excluded clients whose data points count is less than the batch size. Overall, we design a total of 40 experiments by varying the number of clients, datasets, fusion algorithms, and data distributions. In total, we extensively assess the performance of ProvFL on 3400 FL training rounds and training 34K neural networks.

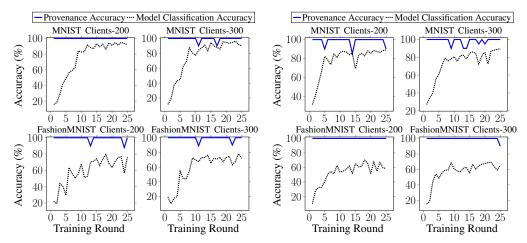
Provenance Accuracy. To measure the performance of ProvFL, we evaluate it on provenance accuracy, which is defined as follows: Given the z number of test inputs to the global model (W_{global}^{t+1}) , if ProvFL accurately locates m times the clients responsible for the z predictions, then the provenance accuracy is $\frac{m*100}{z}$. Suppose there are ten clients, where each client has data related to a unique single class label only from the CIFAR-10 datasets. Given the ten test input images of a cat, if ProvFL accurately identifies the client(s) responsible for prediction "cat" (*i.e.*, the client(s) with data related to the label "cat") 7 times, the provenance accuracy will be $\frac{7*100}{10}$.

Baseline. We compare ProvFL with FedDebug Gill et al. [2023] when localizing faulty clients in an FL training round. FedDebug pinpoints faulty clients during FL training rounds by generating synthetic inputs and feeding them to all client models. It compares the internal behaviors of all participating clients and identifies the client with the most distinct behavior as a faulty client. FedDebug assumes that clients have similar training data but in practice, several types of Non-IID data distributions exist Li et al. [2022] such as label distribution skew, which is mostly observed in practical FL settings. In such situations, FedDebug fails to differentiate the behavior of clients, making it ineffective at localizing faulty clients. Another notable limitation of FedDebug is its inability to precisely quantify the contributions of clients to the observed prediction of the global model.

4.1 Provenance Accuracy on Correct Predictions

To evaluate the ProvFL accuracy, we use *neuron provenance* to isolate the source of a correct prediction made by the global model. We use Non-IID settings to distribute training data across clients, where each participating client has fewer than the total number of labels in the dataset (CIFAR-10, MNIST, and FashionMNIST). During training, only a subset of clients will have training data related to a specific label. ProvFL's neuron provenance helps trace a prediction of such a label back to a client trained on such a label. Note that ProvFL returns a list of clients in descending order of contributions, and in this experiment, we verify the first client on that list.

Figure 2 and Figure 3 show the performance of ProvFL with FedAvg and FedProx fusion techniques, respectively. The number of clients ranges from 100 to 300. Evaluations for ResNet-18 and DenseNet-121 are shown in Figure 2a and Figure 2b, respectively. The evaluations for LeNet are shown in



(a) ResNet-18 Configuration: On average, ProvFL (b) LeNet Configuration: ProvFL achieves on averachieves a 99.3% provenance accuracy.

age 99.1% provenance accuracy.

Figure 3: FedProx Fusion: ProvFL achieves a provenance accuracy of 99.2% across 200 rounds of FL training, utilizing the FedProx fusion technique with 200 and 300 clients.

Figure 3b. The X-axis represents the number of training rounds, while the Y-axis represents the classification accuracy of the global model (W_{global}^{t+1}) and the provenance accuracy of ProvFL. We include the global model's classification accuracy on test data to demonstrate the overall performance of the global model (W_{global}^{t+1}) in each round. Global model accuracy helps calibrate the provenance results because lower model accuracy leads to low confidence in prediction, which transitively reduces the confidence of neuron provenance, causing additional challenges for ProvFL. We observe that as the number of rounds increases, the model's classification accuracy improves. As training progresses, clients with unique class labels participate, which leads to an increase in the global model's accuracy.

Our results show that regardless of the global model's performance, architecture, number of training rounds, dataset, or fusion technique, ProvFL successfully localizes the influential clients for the given correct prediction in each FL training round. Since in each round a random set of clients participate, ProvFL successfully finds their contribution even if they are participating for the first time in training. Figure 2a shows that ProvFL average provenance accuracy is 97.7% with FedAvg fusion technique and when clients have ResNet-18 architecture. Similarly, ProvFL achieves 99.1% accuracy in four evaluation settings with FedProx and LeNet as shown in Figure 3b.

ProvFL is highly effective in performing the task of inverting the fusion algorithm, accurately tracing, and dissecting the individual contribution of each client in the activated neurons of the global model when predicting an input. Overall, Figure 2 shows that ProvFL achieves 97% average provenance accuracy with FedAvg and 99% with FedProx as shown in Figure 3. Note that we have explained the reason behind the drop in ProvFL performance in certain rounds in Section 4.3.

Takeaway. ProvFL utilizes the provenance of thousands of neurons in the neural network to successfully trace back to the source of a prediction and accurately determine the most influential client. It achieves an average provenance accuracy of 98% in 26 experimental settings across two thousand training rounds with FedAvg and FedProx fusion techniques.

4.2 ProvFL Fault Localization Baseline Comparison

We evaluate ProvFL's performance in comparison to FedDebug Gill et al. [2023] for localizing faulty clients. Originally, FedDebug employs synthetic inputs, referred to as *FedDebug-Synthetic*. Since ProvFL operates with real inputs, to ensure a fair comparison, we also utilize real inputs for FedDebug to localize faulty clients, denoted as FedDebug-Real.

To maintain equity in our experiments, we adopt the same methodology as used in the FedDebug evaluation to introduce faults. We distribute training data among clients in a Non-IID setting and partition the participating clients into two clusters: 20% of the clients possess training data with modified labels (*i.e.*, faulty clients), while the remaining 80% have unmodified training data. For instance, in an experimental scenario with 200 clients, 40 clients have modified labels, and 160

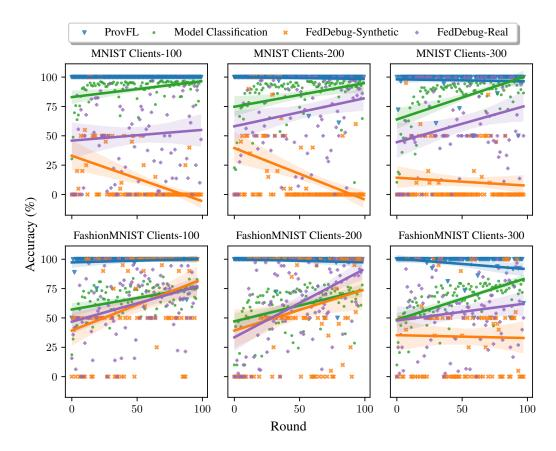


Figure 4: FedAvg Fusion: The average provenance accuracy (*i.e.*, fault-localization accuracy) of ProvFL, FedDebug-Synthetic, and FedDebug-Real is 98.3%, 32.3%, and 59.8%, respectively.

clients have original data. As an example from our experiments in Figure 4 with 300 clients and the FashionMNIST dataset, clients 21 and 37 are randomly selected from the modified cluster in round 42, with their labels changed (*e.g.*, "Coat" to "T-shirt"). In each round, we randomly choose two faulty clients from the modified label cluster and the rest from the unmodified cluster. We perform these experiments using the MNIST and FashionMNIST datasets with the LeNet architecture. Each combination is evaluated with both FedAvg and FedProx, resulting in 12 different experimental settings. The number of clients varies from 100 to 300, and each setting is trained for 100 rounds.

Figures 4 and 5 depict scatter plots for localizing faulty clients using ProvFL and FedDebug. The X-axis represents the training round, while the Y-axis shows the provenance accuracy (*i.e.*, fault-localization accuracy) of ProvFL and FedDebug and the classification accuracy of the global model. We have also included regression lines to visualize the data trends. The results demonstrate that ProvFL consistently outperforms FedDebug across all experimental settings. For example, in Figure 4 with the FashionMNIST dataset and 300 clients, ProvFL achieves an average provenance accuracy of 96.1% across 100 rounds. In contrast, FedDebug achieves an average accuracy of only 55% with real test inputs and a mere 34% with synthetic inputs. ProvFL's performance may exhibit occasional declines, which we investigate in Section 4.3. Figures 4 and 5 demonstrate that FedDebug's performance varies with the fusion algorithm (*i.e.*, FedDebug's performance is poor with FedProx). In contrast, ProvFL consistently achieves optimal performance (98%) with both fusion techniques.

Takeaway. In summary, as indicated by Figures 4 and 5, ProvFL consistently outperforms FedDebug. On average, our ProvFL achieves 98% accuracy, while FedDebug (with real input) lags behind at 45.6% across all settings. This is attributed to ProvFL's ability to eliminate inactive neurons that do not contribute to the global model's predictions (W_{global}^{t+1}) . Furthermore, ProvFL maps only the influential neurons of the global model to the clients' neurons, eliminating redundancy. Additionally, considering the gradient of the global model neurons concerning the W_{global}^{t+1} 's predictions aids in

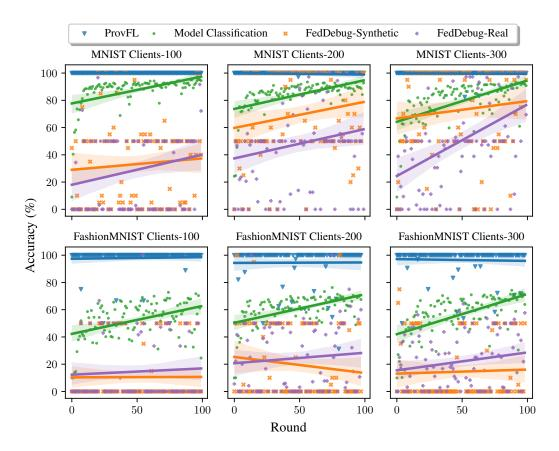


Figure 5: <u>FedProx Fusion</u>: The average provenance accuracy (*i.e.*, fault-localization accuracy) of ProvFL, FedDebug-Synthetic, and FedDebug-Real is 98%, 36.7%, and 31.4%, respectively, in six experimental settings.

assessing each client's contribution to the global model's predictions. Thus, ProvFL accurately identifies faulty clients during FL training rounds.

4.3 Investigating ProvFL's Provenance Accuracy Declines in Certain Training Rounds

When determining an influential client for a correct prediction, we observe an approximate 20% sudden drop in ProvFL's provenance accuracy in certain rounds, which is promptly recovered in the subsequent round. A similar trend is also noticed in the accuracy of localizing faulty clients. Such incidents occur less frequently in settings with correct predictions (see Figures 2 and 3) compared to localizing faulty clients (see Figures 4 and 5). This is primarily attributed to the fact that only two of the participating clients are faulty, making it a highly challenging scenario. We further investigate this phenomenon by closely examining the provenance of a prediction, i.e., all contributing clients and the magnitude of their contributions. We visualize our findings in the heatmaps of some representative rounds from Figure 4 and Figure 5 to illustrate ProvFL's confidence in tracing clients on each input.

Figure 6 displays heatmaps from four different rounds where ProvFL's performance decreases in FashionMNIST configurations. The X-axis represents the clients participating in the given round, while the Y-axis represents the input with its label. The first two columns represent the faulty clients. For instance, in Figure 6a, C0 and C16 are faulty clients with modified labels, i.e., "Trouser" modified to "T-shirt". In Figures 6(a-d), ProvFL is unable to localize the responsible clients (*i.e.*, faulty clients) for some inputs, yet it exhibits high confidence in the faulty clients; the first two columns in each heatmap show darker colors, indicating high confidence.

Figure 6c illustrates the heatmap for round 40 of Figure 5 with 200 clients, where provenance accuracy decreases to 76%. Even when ProvFL fails to track the most influential (*i.e.*, faulty) clients of an incorrect prediction, it still demonstrates high confidence in such clients. For example, as shown in

ර	Ð	C16	cht	C ^{K9}	ෆී	C125	c136	C146	053	cin		01	Ś	Ć [%]	co	C ^{0/4}	C120	0152	0157	0.92	CDA	
Trouser - 0.2	.34	0.12	0.015	0.11	0.055	0.13	0.073	0.032	0.022	0.091	1.0	Trouser - 0.15	0.25	0.05	0.02	0.13	0.1	0.16	0.009	0.086	0.05	- 1.0
Trouser - 0.2	.36	0.12	0.016	0.089	0.05	0.14	0.066	0.028	0.02	0.11		Trouser - 0.14	0.21	0.067	0.036	0.11	0.11	0.14	0.017	0.093	0.07	
Pullover - 0.1				0.051		0.12			0.0076	0.1		Pullover - 0.14	0.19	0.069	0.041	0.13	0.11	0.14	0.024	0.095	0.072	
					0.061	0.13	0.07	0.035		0.12	- 0.8	Pullover - 0.14	0.21	0.061	0.034	0.13	0.11	0.15	0.017	0.09	0.062	- 0.8
				0.098	0.053	0.14		0.031	0.023	0.11		Dress - 0.14	0.25	0.047	0.021	0.15	0.1	0.16	0.0095	0.084	0.048	
Dress - 0. Coat - 0.			0.022	0.1	0.057	0.14			0.027	0.12		Dress - 0.17	0.36	0.03	0.0081	0.082	0.1	0.15	0.0014	0.069	0.033	
Coat - 0.			0.0045		0.058	0.12		0.012		0.12	- 0.6	Coat - 0.16	0.27	0.048	0.018	0.1	0.11	0.15	0.0055	0.083	0.051	- 0.
Sandal - 0.1		0.12			0.073	0.11	0.089	0.053	0.043	0.099		Coat - 0.15	0.26	0.053	0.021	0.11	0.11	0.15	0.0086	0.085	0.053	
Sandal - 0.1	.26	0.13	0.032	0.12	0.073	0.11	0.085	0.049	0.042	0.096		Sandal - 0.15	0.23	0.068	0.037	0.089	0.12	0.13	0.018	0.093	0.072	
Shirt - 0.2	.29	0.13	0.025	0.084	0.064	0.14	0.076	0.04	0.031	0.12	- 0.4	Sandal - 0.17	0.33	0.044	0.018	0.075	0.11	0.13	0.0058	0.072	0.052	- 0.
Shirt - 0.	.33	0.14	0.018	0.076	0.059	0.13	0.067	0.033	0.025	0.12		Shirt - 0.14	0.2	0.064	0.033	0.13	0.11	0.15	0.017	0.094	0.067	
		0.12	0.03		0.068	0.11				0.085		Shirt - 0.15	0.25		0.02	0.14			0.0092			
			0.018	0.14	0.059	0.11	0.07	0.035	0.028	0.061	0.2	Bag - 0.16	0.35		0.0098	0.099	0.11		0.0026			- 0.
-			0.019	0.11	0.061	0.11	0.07	0.035	0.027	0.1	- 0.2	Bag - 0.15	0.22	0.059	0.029	0.12	0.11	0.14	0.013	0.088	0.062	- 0.
Ankle Boot - 0.		0.12	0.014		0.047 0.058	0.12		0.025	0.019	0.11 0.071		Ankle Boot - 0.17	0.43	0.026	0.0067	0.06	0.079	0.13	0.0013	0.056	0.031	
			0.018			0.098			0.03	0.071		Ankle Boot - 0.17	0.36	0.035	0.013	0.07	0.097	0.13	0.0031	0.071	0.04	
Ankle Boot - 0.3	0				, Ro	und	34,					(b) FedAvg				, Ro	ound	42,				
Ankle Boot - 0.3 a) FedAvg ProvFL A	.ccı							138	140	185		(b) FedAvg, ProvFL Acc			1%				24th		269	
ماہ اللہ Ankle Boot - 0.1 a) FedAvg ProvFL Ac	.cci	urac op	y 72 مى	2% ఈ	ලෝ	Qî	cho	C138	Clab	0185	- 1.0	ProvFL Acc	cura ®	cy 8 ಲ್	1% %	છો	C118	030	O.A.A.	057	0189 '	- 1
Ankle Boot - 0.3 a) FedAvg ProvFL A	.cci	urac op	y 72 مى	2% ఈ		Qî	cho	ට ³⁹ 0.19	C146		- 1.0		cura ®		1% %		C118	030	ැ ^{kk} 0.014	ා ^න 0.061	ටා ^{තිව} 0.096	- ¹
ماہ اللہ Ankle Boot - 0.1 a) FedAvg ProvFL Ac	.18	urac op	cy 72 کری 0.075	2% ඌ 0.0095	ලෝ	ලි [^] 0.083	C11 ³ 0.059				- 1.0	ProvFL Acc	cura ®	cy 8 ಲ್	1% جھ 0.031	છો	C11 ⁸ 0.017	ැා ^ව 0.022	O.A.A.			- 1
Ankle Boot - 0.2 a) FedAv ProvFL Ac Trouser - 0.	.18	urac 0.33	cy 72 سی 0.075 0.068	2% ඌ 0.0095 0.0081	ල ⁵ 0.027	ල්^ 0.083 0.081	C11 ³ 0.059	0.19	0.022	0.022		ProvFL Acc	curae معنی 0.33	cy 8 రో 0.0094	1% % 0.031 0.032	ල ¹ 0.2	C11 ⁸ 0.017 0.017	ථා ³ 0.022 0.023	දා ^{AA} 0.014	0.063		
Ankle Boot - 0.2 a) FedAvy ProvFL Ac Trouser - 0. Trouser - 0.	.18 .18 .19	0.33 0.34	cy 72 م ^ي 0.075 0.068 0.059	2% ¢° 0.0095 0.0081 0.0073	ල ⁵ 0.027 0.024	ල් 0.083 0.081 0.083	cl ¹³ 0.059 0.056 0.05	0.19 0.21	0.022 0.02	0.022 0.02 0.018	- 0.8	ProvFL Acc Trouser - 0.22 Trouser - 0.22	0.33 0.32	cy 8 ک ⁰ 0.0094 0.0097	1% © [®] 0.031 0.032 0.037	ල ⁵ 0.2 0.2	c11 ⁸ 0.017 0.017 0.02	ථා ²⁰ 0.022 0.023 0.026	0.014 0.014	0.063 0.063	0.096	- 1 - 0
Ankle Boot - 0 a) FedAv ProvFL A Trouser - 0. Trouser - 0. Pullover - 0.	.18 .18 .19 .18	0.33 0.34 0.36	2y 7 2 مرجع 0.075 0.068 0.059 0.081	2% ¢° 0.0095 0.0081 0.0073	c ⁵⁵ 0.027 0.024 0.023 0.038	(A) 0.083 0.081 0.083 0.095	cl ¹³ 0.059 0.056 0.05	0.19 0.21 0.19	0.022 0.02 0.021	0.022 0.02 0.018 0.032		ProvFL Acc v Trouser - 0.22 Trouser - 0.22 Pullover - 0.21 Pullover - 0.21	0.33 0.32 0.3 0.26	0.0094 0.0097 0.011 0.023	1% c% 0.031 0.032 0.037 0.053	C ^A 0.2 0.2 0.21 0.18	0.017 0.017 0.02 0.033	0.022 0.023 0.026 0.041	0.014 0.014 0.018 0.031	0.063 0.063 0.074	0.096 0.099 0.11	
Ankle Boot - 0 a) FedAvg ProvFL A Trouser - 0. Trouser - 0. Pullover - 0. Pullover - 0. Dress - 0.	.18 .18 .19 .18	0.33 0.34 0.36 0.28	2y 7 2 0.075 0.068 0.059 0.081 0.07	2% 5 [°] 0.0095 0.0081 0.0073 0.016 0.0089	c ⁵⁵ 0.027 0.024 0.023 0.038	(3000) 0.083 0.083 0.095 0.08	0.059 0.056 0.05 0.067 0.057	0.19 0.21 0.19 0.17	0.022 0.02 0.021 0.034 0.021	0.022 0.02 0.018 0.032	- 0.8	ProvFL Acc 7 rouser - 0.22 Trouser - 0.22 Pullover - 0.21 Pullover - 0.2 Dress - 0.22	0.33 0.32 0.3 0.26 0.3	0.0094 0.0097 0.011 0.023 0.018	1% c% 0.031 0.032 0.037 0.053 0.043	0.2 0.2 0.21 0.18 0.16	c11 ⁸ 0.017 0.017 0.02 0.033 0.026	ැ ^{3®} 0.022 0.023 0.026 0.041 0.034	0.014 0.014 0.018 0.031 0.023	0.063 0.063 0.074 0.07	0.096 0.099 0.11 0.11	- 0
Ankle Boot - 0 a) FedAvg ProvFL A Trouser - 0. Trouser - 0. Pullover - 0. Pullover - 0. Dress - 0.	.18 .18 .19 .18 .18 .18	0.33 0.34 0.36 0.28 0.35 0.36	2y 7 2 0.075 0.068 0.059 0.081 0.07	2% 5 ⁸ 0.0095 0.0081 0.0073 0.016 0.0089 0.0081	ی 0.027 0.024 0.023 0.038 0.025 0.024	(3000) 0.083 0.083 0.095 0.08	0.059 0.056 0.05 0.067 0.057 0.055	0.19 0.21 0.19 0.17 0.19	0.022 0.02 0.021 0.034 0.021	0.022 0.02 0.018 0.032 0.02 0.019		ProvFL Acc 7 rouser - 0.22 Trouser - 0.22 Pullover - 0.21 Pullover - 0.21 Dress - 0.22 Dress - 0.23	0.33 0.32 0.3 0.26 0.3 0.35	0.0094 0.0097 0.011 0.023 0.018 0.0042	1% 0.031 0.032 0.037 0.053 0.043 0.021	0.2 0.2 0.21 0.18 0.16 0.24	0.017 0.017 0.02 0.033 0.026 0.0093	0.022 0.023 0.026 0.041 0.034 0.013	0.014 0.014 0.018 0.031 0.023 0.0076	0.063 0.063 0.074 0.07 0.049	0.096 0.099 0.11 0.11 0.081	- 0
Ankle Boot - 0. a) FedAv ProvFL A Trouser - 0. Trouser - 0. Pullover - 0. Dress - 0. Dress - 0. Coat - 0.	.18 .18 .19 .18 .18 .18 .18	0.33 0.34 0.36 0.28 0.35 0.36 0.35	0.075 0.068 0.059 0.081 0.07 0.07 0.071	2% 5% 0.0095 0.0081 0.0073 0.016 0.0089 0.0081 0.01	දුරු 0.027 0.024 0.023 0.038 0.025 0.024 0.029	(0.083) 0.081 0.083 0.095 0.08 0.077 0.084	CN ³ 0.059 0.056 0.055 0.057 0.055 0.053	0.19 0.21 0.19 0.17 0.19 0.19 0.19	0.022 0.02 0.021 0.034 0.021 0.02 0.026	0.022 0.02 0.018 0.032 0.02 0.019 0.022	- 0.8	ProvFL Acc 7 rouser - 0.22 Trouser - 0.22 Pullover - 0.21 Pullover - 0.2 Dress - 0.22	0.33 0.32 0.3 0.26 0.3	0.0094 0.0097 0.011 0.023 0.018	1% 0.031 0.032 0.037 0.053 0.043 0.021	0.2 0.2 0.21 0.18 0.16 0.24	c11 ⁸ 0.017 0.017 0.02 0.033 0.026	0.022 0.023 0.026 0.041 0.034 0.013	0.014 0.014 0.018 0.031 0.023 0.0076	0.063 0.063 0.074 0.07	0.096 0.099 0.11 0.11	
Ankle Boot - 0. a) FedAvy ProvFL Ad Trouser - 0. Trouser - 0. Pullover - 0. Pullover - 0. Dress - 0. Dress - 0. Coat - 0. Coat - 0.	CCU .118 .118 .118 .118 .118 .118 .118 .118 .120 .02	0.33 0.34 0.36 0.35 0.35 0.35 0.35	0.075 0.068 0.059 0.081 0.07 0.07 0.071 0.069	2% 0.0095 0.0081 0.0073 0.016 0.0089 0.0081 0.01 0.011	ල් ⁵ 0.027 0.024 0.023 0.038 0.025 0.024 0.029 0.03	(0.083) 0.081 0.083 0.095 0.08 0.077 0.084 0.082	C ¹ ¹² 0.059 0.056 0.055 0.067 0.055 0.055 0.053 0.056	0.19 0.21 0.19 0.17 0.19 0.19 0.15 0.16	0.022 0.02 0.021 0.034 0.021 0.02 0.026 0.027	0.022 0.02 0.018 0.032 0.02 0.019 0.022 0.024	- 0.8	ProvFL Acc 7 rouser - 0.22 Trouser - 0.22 Pullover - 0.21 Pullover - 0.21 Dress - 0.22 Dress - 0.23	0.33 0.32 0.3 0.26 0.3 0.35	0.0094 0.0097 0.011 0.023 0.018 0.0042	1% 0.031 0.032 0.037 0.053 0.043 0.021 0.062	0.2 0.2 0.21 0.18 0.16 0.24 0.15	0.017 0.017 0.02 0.033 0.026 0.0093	0.022 0.023 0.026 0.041 0.034 0.013 0.053	0.014 0.014 0.018 0.031 0.023 0.0076 0.041	0.063 0.063 0.074 0.07 0.049	0.096 0.099 0.11 0.11 0.081	- 0
Ankle Boot - 0. a) FedAvy ProvFL Ad Trouser - 0. Trouser - 0. Pullover - 0. Pullover - 0. Dress - 0. Dress - 0. Coat - 0. Sandal - 0.	S .18 .18 .18 .19 .18 .18 .18 .18 .18 .18 .18 .18	0.33 0.34 0.36 0.28 0.35 0.35 0.35 0.35	0.075 0.068 0.059 0.081 0.07 0.07 0.07 0.071 0.069 0.087	2% c * 0.0095 0.0081 0.0073 0.016 0.0089 0.0081 0.01 0.011 0.019	(10.027) 0.024 0.023 0.023 0.025 0.024 0.029 0.03 0.039	 0.083 0.081 0.083 0.095 0.08 0.077 0.084 0.082 0.074 	0.059 0.056 0.05 0.057 0.057 0.055 0.053 0.056 0.06	0.19 0.21 0.19 0.17 0.19 0.19 0.19 0.15 0.16 0.1	0.022 0.02 0.021 0.034 0.021 0.02 0.026 0.027 0.035	0.022 0.02 0.018 0.032 0.02 0.019 0.022 0.024 0.029	- 0.8	ProvFL Acc 7 0.22 Trouser - 0.22 Trouser - 0.22 Pullover - 0.21 Pullover - 0.21 Dress - 0.22 Dress - 0.23 Coat - 0.19	0.33 0.32 0.3 0.26 0.3 0.35 0.24	cy 8 0.0094 0.0097 0.011 0.023 0.018 0.0042 0.034 0.016	1% 0.031 0.032 0.037 0.053 0.043 0.021 0.062	0.2 0.2 0.21 0.18 0.16 0.24 0.15 0.14	0.017 0.017 0.02 0.033 0.026 0.0093 0.043 0.023	(2)2 ⁸ 0.022 0.023 0.026 0.041 0.034 0.013 0.053 0.03	0.014 0.014 0.018 0.031 0.023 0.0076 0.041	0.063 0.063 0.074 0.07 0.049 0.08 0.062	0.096 0.099 0.11 0.11 0.081 0.11	- (- (
Ankle Boot - 0. a) FedAvy ProvFL Ad Trouser - 0. Trouser - 0. Pullover - 0. Pullover - 0. Dress - 0. Coat - 0. Coat - 0. Sandal - 0. Sandal - 0.	CCU 	0.33 0.34 0.36 0.35 0.35 0.35 0.35 0.34 0.37	0.075 0.068 0.059 0.081 0.07 0.07 0.071 0.071 0.069 0.087 0.072	2% 5% 0.0095 0.0081 0.0073 0.016 0.0089 0.0081 0.01 0.011 0.011 0.019 0.015	ح 0.027 0.024 0.023 0.038 0.025 0.024 0.029 0.03 0.039 0.036	(0.083) 0.081 0.083 0.095 0.08 0.077 0.084 0.082 0.074 0.074	0.059 0.056 0.05 0.067 0.055 0.055 0.053 0.056 0.06 0.048	0.19 0.21 0.19 0.17 0.19 0.19 0.15 0.16 0.1 0.082	0.022 0.02 0.021 0.034 0.021 0.022 0.026 0.027 0.035 0.035	0.022 0.02 0.018 0.032 0.02 0.019 0.022 0.024 0.024 0.029	- 0.8 - 0.6	ProvFL Acc 7 Trouser - 0.22 Trouser - 0.22 Pullover - 0.21 Pullover - 0.21 Dress - 0.22 Dress - 0.23 Coat - 0.19 Sandal - 0.23	0.33 0.32 0.3 0.26 0.3 0.26 0.3 0.24 0.34 0.34	cy 8 0.0094 0.0097 0.011 0.023 0.018 0.0042 0.034 0.016	1% c% 0.031 0.032 0.037 0.053 0.043 0.021 0.062 0.036 0.044	0.2 0.2 0.21 0.18 0.16 0.24 0.15 0.14	c11% 0.017 0.017 0.02 0.033 0.026 0.0093 0.043 0.023 0.029	 O³ 0.022 0.023 0.026 0.041 0.034 0.053 0.03 0.036 	0.014 0.014 0.018 0.031 0.023 0.0076 0.041 0.02	0.063 0.074 0.07 0.049 0.08 0.062 0.073	0.096 0.099 0.11 0.11 0.081 0.11 0.1 0.1	- (- (
Ankle Boot - 0. a) FedAvy ProvFL Ad Trouser - 0. Trouser - 0. Pullover - 0. Pullover - 0. Pullover - 0. Dress - 0. Coat - 0. Coat - 0. Sandal - 0. Sandal - 0. Shirt - 0.	CCU	0.33 0.34 0.36 0.35 0.35 0.35 0.35 0.35 0.35 0.35	0.075 0.068 0.059 0.081 0.07 0.071 0.071 0.071 0.072 0.087 0.087	2% c ^{sb} 0.0095 0.0081 0.0073 0.016 0.0081 0.011 0.011 0.019 0.015 0.019	ی 0.027 0.024 0.023 0.038 0.025 0.024 0.029 0.03 0.039 0.036 0.041	0.083 0.081 0.083 0.095 0.08 0.095 0.08 0.077 0.084 0.082 0.074 0.072 0.076	2 ¹⁵ 0.059 0.056 0.057 0.057 0.055 0.053 0.053 0.056 0.048 0.069	0.19 0.21 0.19 0.17 0.19 0.19 0.19 0.15 0.16 0.1 0.082 0.17	0.022 0.02 0.021 0.034 0.021 0.02 0.026 0.027 0.035 0.035	0.022 0.02 0.018 0.032 0.02 0.02 0.029 0.024 0.029 0.025 0.035	- 0.8 - 0.6	ProvFL Acc 7 rouser - 0.22 Trouser - 0.22 Pullover - 0.21 Pullover - 0.21 Pullover - 0.21 Dress - 0.22 Dress - 0.23 Coat - 0.19 Sandal - 0.23 Sandal - 0.22 Shirt - 0.22	0.33 0.32 0.3 0.26 0.3 0.26 0.3 0.35 0.24 0.34 0.33	cy 8 0.0094 0.0097 0.011 0.023 0.018 0.0042 0.034 0.016 0.02 0.0064	1% 0.031 0.032 0.037 0.053 0.043 0.021 0.062 0.036 0.044 0.027	0.2 0.2 0.21 0.18 0.16 0.24 0.15 0.14 0.15 0.23	c1 ¹⁰ 0.017 0.02 0.033 0.026 0.0093 0.043 0.023 0.029 0.013	25 0.022 0.023 0.026 0.041 0.034 0.033 0.053 0.03 0.036 0.018	0.014 0.014 0.013 0.023 0.0076 0.041 0.02 0.025 0.011	0.063 0.074 0.07 0.049 0.08 0.062 0.073 0.054	0.096 0.099 0.11 0.11 0.081 0.11 0.1 0.11 0.088	- (- (
Ankle Boot - 0.: a) FedAvy ProvFL A Trouser - 0. Trouser - 0. Pullover - 0. Pullover - 0. Pullover - 0. Dress - 0. Coat - 0. Coat - 0. Sandal - 0.: Sandal - 0.: Shirt - 0. Shirt - 0.	CCU .118 .118 .118 .118 .12 .12 .21 .24 .18 .18	27 0.33 0.34 0.36 0.28 0.35 0.35 0.35 0.35 0.35 0.35 0.35 0.35	xy 72 0.075 0.068 0.059 0.081 0.07 0.071 0.069 0.087 0.072 0.081 0.072 0.081 0.072	2% در به المراجع 0.0095 0.0081 0.0081 0.0081 0.016 0.0081 0.011 0.011 0.019 0.015 0.019 0.0095	دی 0.027 0.024 0.023 0.038 0.025 0.024 0.029 0.03 0.039 0.036 0.041 0.028	 S 0.083 0.081 0.083 0.095 0.08 0.077 0.084 0.072 0.074 0.072 0.096 0.083 	0.059 0.056 0.05 0.05 0.055 0.055 0.053 0.056 0.06 0.068 0.069 0.06	0.19 0.21 0.19 0.17 0.19 0.15 0.16 0.1 0.082 0.17 0.19	0.022 0.02 0.021 0.034 0.021 0.026 0.027 0.035 0.035 0.037 0.024	0.022 0.02 0.018 0.032 0.02 0.019 0.022 0.024 0.024 0.025 0.025 0.035 0.023	- 0.8 - 0.6	ProvFL Acc 7 022 Trouser - 0.22 Trouser - 0.22 Pullover - 0.21 Pullover - 0.22 Dress - 0.22 Dress - 0.22 Dress - 0.23 Sandal - 0.23 Sandal - 0.23 Shirt - 0.22 Shirt - 0.21	0.33 0.22 0.3 0.26 0.3 0.26 0.3 0.26 0.3 0.24 0.34 0.3 0.33 0.29	cy 8 cv 0.0094 0.0097 0.011 0.023 0.018 0.0042 0.034 0.016 0.02 0.0064 0.012	1% .0.031 0.032 0.037 0.053 0.053 0.053 0.043 0.062 0.062 0.062 0.062 0.062 0.062	O.2 0.2 0.21 0.18 0.16 0.24 0.15 0.14 0.15 0.23 0.21	0.017 0.017 0.02 0.033 0.026 0.0093 0.043 0.043 0.023 0.023 0.029 0.013	0.022 0.023 0.026 0.041 0.013 0.034 0.033 0.03 0.03 0.036 0.018 0.027	C/M ^k 0.014 0.014 0.031 0.031 0.031 0.031 0.031 0.041 0.041 0.025 0.011 0.018	0.063 0.074 0.07 0.049 0.08 0.062 0.073 0.054 0.069	0.096 0.099 0.11 0.11 0.081 0.11 0.11 0.11 0.088 0.1	- (- (- (
Ankle Boot = 0.2 a) FedAv ProvFL A Trouser = 0. Trouser = 0. Pullover = 0. Pullover = 0. Pullover = 0. Pullover = 0. Dress = 0. Coat = 0. Sandal = 0.2 Sandal = 0.2 Shirt = 0. Bag = 0.2	CCU .1.18 .1.18 .1.18 .1.19 .1.18 .1.18 .1.18 .1.2 .2.2 .2.1 .2.4 .1.18 .1.8 .1.2 .2.2 .2.1 .1.8 .1.8 .1.9 .2.2 .2.1 .1.8 .1.8 .1.9 .2.2 .2.1 .1.8 .1.8 .1.9 .2.2 2	0.33 0.34 0.36 0.35 0.35 0.35 0.35 0.34 0.35 0.34 0.37 0.28 0.33 0.36	cy 72 c× 0.075 0.068 0.059 0.081 0.07 0.071 0.071 0.072 0.081 0.072 0.081 0.072	2% c [*] 0.0095 0.0081 0.0073 0.0081 0.0073 0.016 0.011 0.011 0.019 0.0095 0.0095 0.012	ج 0.027 0.024 0.023 0.038 0.025 0.024 0.029 0.03 0.039 0.036 0.041 0.028 0.022	 S 0.083 0.081 0.083 0.095 0.08 0.077 0.084 0.082 0.074 0.072 0.086 0.083 0.083 0.08 	2 ¹⁵ 0.059 0.056 0.057 0.057 0.055 0.053 0.053 0.056 0.048 0.069	0.19 0.21 0.19 0.17 0.19 0.19 0.19 0.15 0.16 0.16 0.16 0.17 0.082 0.17 0.19	0.022 0.02 0.021 0.034 0.021 0.026 0.027 0.035 0.035 0.035 0.037 0.024 0.029	0.022 0.02 0.018 0.032 0.02 0.019 0.022 0.024 0.024 0.025 0.035 0.035 0.023	- 0.8 - 0.6 - 0.4	ProvFL Acc 7 022 7 025 7 027 7 0	CUTAC 28 0.33 0.32 0.3 0.32 0.3 0.32 0.3 0.35 0.24 0.34 0.34 0.33 0.29 0.39	cy 8 .0094 0.0097 0.011 0.023 0.014 0.034 0.016 0.02 0.0064 0.012 0.0064	1% 0.031 0.032 0.037 0.033 0.043 0.062 0.044 0.027 0.038 0.028	 C^N 0.2 0.2 0.21 0.18 0.16 0.24 0.15 0.14 	211 0.017 0.017 0.022 0.033 0.026 0.0093 0.043 0.023 0.021 0.021 0.021	0.022 0.023 0.026 0.041 0.013 0.034 0.013 0.03 0.036 0.038 0.036 0.018	0.014 0.014 0.018 0.031 0.023 0.041 0.02 0.025 0.011 0.018 0.013	0.063 0.074 0.07 0.049 0.08 0.062 0.073 0.054 0.069 0.046	0.096 0.099 0.11 0.11 0.081 0.11 0.11 0.11 0.088 0.1 0.099	- 0
Ankle Boot - 0.: a) FedAvy ProvFL A Trouser - 0. Trouser - 0. Pullover - 0. Pullover - 0. Pullover - 0. Dress - 0. Coat - 0. Coat - 0. Sandal - 0.: Sandal - 0.: Shirt - 0. Shirt - 0.	CCU .1.18 .1.18 .1.18 .1.19 .1.18 .1.18 .1.18 .1.2 .2.2 .2.1 .2.4 .1.18 .1.8 .1.2 .2.2 .2.1 .1.8 .1.8 .1.9 .2.2 .2.1 .1.8 .1.8 .1.9 .2.2 .2.1 .1.8 .1.8 .1.9 .2.2 2	0.33 0.34 0.36 0.35 0.35 0.35 0.35 0.34 0.35 0.34 0.37 0.28 0.33 0.33	cy 72 c× 0.075 0.068 0.059 0.081 0.07 0.071 0.071 0.072 0.081 0.072 0.081 0.072	2% c [*] 0.0095 0.0081 0.0073 0.0081 0.0073 0.016 0.011 0.011 0.019 0.0095 0.0095 0.012	دی 0.027 0.024 0.023 0.038 0.025 0.024 0.029 0.03 0.039 0.036 0.041 0.028	 S 0.083 0.081 0.083 0.095 0.08 0.077 0.084 0.082 0.074 0.072 0.086 0.083 0.083 0.08 	0.059 0.056 0.05 0.05 0.055 0.055 0.053 0.056 0.06 0.068 0.069 0.06	0.19 0.21 0.19 0.17 0.19 0.15 0.16 0.1 0.082 0.17 0.19	0.022 0.02 0.021 0.034 0.021 0.026 0.027 0.035 0.035 0.037 0.024	0.022 0.02 0.018 0.032 0.02 0.019 0.022 0.024 0.024 0.025 0.035 0.035 0.023	- 0.8 - 0.6 - 0.4	ProvFL Acc 7 022 Trouser - 0.22 Trouser - 0.22 Pullover - 0.21 Pullover - 0.22 Dress - 0.22 Dress - 0.22 Dress - 0.23 Sandal - 0.23 Sandal - 0.23 Shirt - 0.22 Shirt - 0.21	Curao 2 0.33 0.32 0.3 0.26 0.3 0.26 0.3 0.24 0.34 0.33 0.33 0.29	cy 8 cv 0.0094 0.0097 0.011 0.023 0.018 0.0042 0.034 0.016 0.02 0.0064 0.012	1% 0.031 0.032 0.037 0.033 0.043 0.062 0.044 0.027 0.038 0.028	O.2 0.2 0.21 0.18 0.16 0.24 0.15 0.14 0.15 0.23 0.21	211 0.017 0.017 0.022 0.033 0.026 0.0093 0.043 0.023 0.021 0.021 0.014	0.022 0.023 0.026 0.041 0.013 0.034 0.013 0.03 0.036 0.038 0.036 0.018	C/M ^k 0.014 0.014 0.031 0.031 0.031 0.031 0.031 0.041 0.041 0.025 0.011 0.018	0.063 0.074 0.07 0.049 0.08 0.062 0.073 0.054 0.069 0.046	0.096 0.099 0.11 0.11 0.081 0.11 0.11 0.11 0.088 0.1 0.099	- 0 - 0 - 0

(c) FedProx, Clients 200, Round 40, ProvFL Accuracy 76%

(d) FedProx, Clients 300, Round 49, ProvFL Accuracy 89%

Figure 6: Representative heatmaps of four diverse rounds from Figure 4 and Figure 5, where ProvFL performance decreases in FashionMNIST settings. These results reveal that ProvFL marginally misses the actual client responsible for incorrect predictions.

Figure 6c, ProvFL misses the responsible client (C17) by a negligible margin of 0.01 and 0.03 on two inputs with the label "Trouser".

Takeaway. In conclusion, ProvFL can still provide a high level of confidence in tracing the most influential client behind a prediction even in challenging cases. Although ProvFL's provenance accuracy decreases in a few rounds, it continues to offer highly valuable indicators that point to the actual client responsible for the given prediction of the global model.

4.4 Tracking Client(s) Contribution in Across Rounds

There are two ways in which clients may participate in an FL training round, cross-device and cross-silo settings. In cross-device FL, a random subset of clients participates in a given round, whereas in cross-silo FL, all clients participate in FL in every round. In FL, the current round's global model is used as a pre-trained model in clients' model training in the next round. This creates a pathway for clients from prior rounds to impact the global model's prediction in the current round, even when they have not participated. Such a scenario demands neuron provenance to span across multiple rounds.

On the contrary, in Section 4.4.1, we provide concrete evidence that if a client participates in round t and does not participate in round t + 1, its contributions are overridden by the clients participating in t + 1. Consequently, this eliminates the need to capture provenance across the rounds.

4.4.1 Catastrophic Forgetting in FL

Catastrophic forgetting remains a common limitation in neural networks. When a neural network learns a new task, previous knowledge may be lost McCloskey and Cohen [1989], Ratcliff [1990], Goodfellow et al. [2014]. This is because the network adjusts its weights for the newly learned task, resulting in forgetting the previous knowledge Kirkpatrick et al. [2017]. Recent studies Hong et al. [2022] show that FL exacerbates this problem. This is mainly due to Non-IID data distribution, client sampling, and information loss during aggregation.

To further illustrate this issue, we conduct four experiments similar to prior work Hong et al. [2022]. We divide the labels into two non-overlapping clusters. Ten clients participate in each round. The data with labels in the first cluster is divided among clients 1 to 5, and the rest of the data among clients 6 to 10. We train a standard FL model for 20 rounds and stop the contribution of clients from the first cluster to participate from rounds 11 to 20. We aggregate these models using FedAvg McMahan et al. [2017].

Figure 7 presents the results of the four configurations, with the X-axis indicating the round and the Y-axis representing the accuracy of the global model. The red line represents the classification accuracy of the global model (W_{global}^{t+1}) on all labels. The green dashed line represents the accuracy of the global model only on the labels from the first cluster. The results show that when clients from cluster-1 stop contributing to the global model (at round 10), the overall accuracy of the global model decreases, and it f

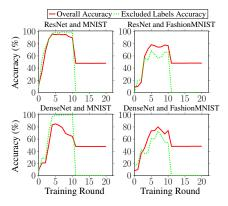


Figure 7: FL is prone to the catastrophic forgetting problem. When the clients with excluded labels stop participating, the *overall classification accuracy* and classification accuracy of W_{global}^{t+1} on excluded labels (*i.e., excluded labels accuracy*) immediately drops in the next round. Thus, it is only essential to ascertain the contribution of clients during their respective participant rounds

ing to the global model (at round 10), the overall during their respective participant rounds. accuracy of the global model decreases, and it forgets the knowledge learned from the first cluster. The accuracy of the global model on the labels from the first cluster immediately drops, illustrating the phenomenon of *catastrophic forgetting* in Federated Learning. We conclude that it is unnecessary to capture neuron provenance across rounds, passing through individual clients' training which is private.

4.4.2 Cross-Round Provenance in Cross-Silo Setting

In FL with continuously participating clients, we evaluate ProvFL performance to track the lineage of such clients. We pick two extreme Non-IID configurations and use MNIST and Fashion-MNIST datasets with LeNet. We use FedAvg and FedProx as the aggregation algorithms. The dataset is divided among clients such that each client contains training with only two labels, with no overlap of labels among clients. This is an extreme case of Non-IID settings where the clients have unique labels. For instance, in the case of FashionMNIST, client-1 only contains "T-shirt" and "Trouser" labels, and client-2 contains only labels "Pullover" and "Dress". We train each configuration for 100 rounds using LeNet.

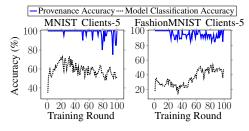
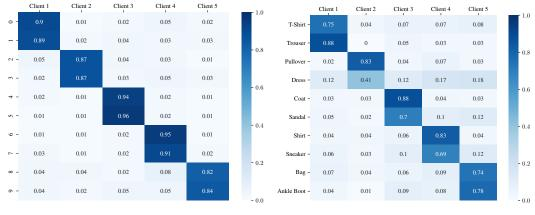


Figure 8: ProvFL's provenance accuracy in FL settings, where each client only has two labels and continuously participates in each training round. ProvFL achieves 98.4% average provenance accuracy with MNIST and 95.2% with FashionMNIST.

Figure 8 shows the results from this experiment. ProvFL traces the lineage of client's contributions across rounds with 98.4% accuracy on MNIST dataset and 95.2% accuracy on FashionMNIST dataset. Figure 9 shows the average confidence of ProvFL's provenance in clients' contributions across 100 rounds. The X-axis shows the client ID, and the Y-axis shows the input image label to



(a) MNIST and LeNet

(b) FashionMNIST and LeNet

Figure 9: ProvFL confidence in finding the most contributing client towards the global model prediction.

ProvFL. Each entry in this heatmap shows how confident ProvFL is in matching the global model's prediction to the corresponding client using cross-round neuron provenance. The darker cells on the diagonal of the heatmap show ProvFL's confidence, identifying the corresponding clients to be the biggest contributor to that label's prediction. For instance, in Figure 9b, it is evident that client-5 is responsible for classifying "Bag" and "Ankle Boot" labels. ProvFL consistently exhibits high average confidence levels on the respective cells, scoring 0.74 and 0.78 across 100 rounds. This remarkable performance highlights ProvFL's robustness in challenging FL settings. Due to the extreme Non-IID setting, we can observe that the global model classification is low (Figure 8). Still, it is interesting to note that overall ProvFL's provenance accuracy is consistently high.

Takeaway. In a challenging Non-IID setting, where the global model itself struggles to achieve high classification accuracy, ProvFL can successfully track the responsible clients for the given behavior of the global model with an average provenance accuracy of 96.8%.

5 Related Work

Debugging in Machine Learning. As the complexity of neural network models continues to increase, the need for interpretability techniques becomes more crucial and important. Interpretability techniques are used to understand the inner workings of a neural network. These techniques try to explain the decisions made by the model, and how the model makes these decisions. This is important for many reasons, including the ability to explain which input features are important to a model's output, to understand the model's behavior, and to identify potential biases and errors in a trained model. Several approaches, such as Integrated Gradients Sundararajan et al. [2017], Gradient SHAP Lundberg and Lee [2017], DeepLIFT Shrikumar et al. [2017], Saliency Simonyan et al. [2014], Guided GradCAM Selvaraju et al. [2017], Occlusion (also called sliding window method) Zeiler and Fergus [2014], and LIME Ribeiro et al. [2016], exist which evaluate the contribution of each input feature to model's output. For instance, Integrated Gradients Sundararajan et al. [2017] evaluates the contribution of each input feature by calculating the integral of gradients w.r.t. input. This is done along the path from a selected baseline to the given input. Occlusion involves replacing each contiguous rectangular region with a predetermined baseline or reference point and measuring the difference in the model's output. This approach is based on perturbations and provides a way to evaluate the importance of input features by measuring the change in the model's output.

Almost all existing provenance and interpretability approaches are inapplicable in FL, as by design, they solve an orthogonal problem — identifying the important feature in the input responsible for a prediction instead of clients. This distinction is critical because the training data or the training process are completely inaccessible in FL. Existing approaches require access to the client's data. Furthermore, they are only designed for a single neural network but FL global model is a mixture of clients' models participating in the given round. Operating these techniques on FL would require us to first identify a suspicious client's mode–a problem that ProvFL solves. Even if such techniques are applied to a client's model, the resulting feedback is not immediately actionable and constructive.

ProvFL is designed to address the limitations of the existing debugging approaches and added challenges of FL such as distributed training, inaccessibility to clients, and the mixture of models.

There has been recent work on ensuring accountability in FL systems. A vast majority of solutions leverage the blockchain to ensure accountability Bao et al. [2019], Zhang et al. [2020], Kang et al. [2020], Mugunthan et al. [2020], Desai et al. [2021]. Some of these works (BlockFLow Mugunthan et al. [2020], BlockFLA Desai et al. [2021]) design an FL system that uses the Ethereum blockchain to provide accountability and monetary rewards for good client behavior. However, all these systems require utilizing the blockchain and entail significant modifications to the existing FL system, presenting a barrier to adoption. ProvFL in contrast can work with any existing system without modifications.

Provenance Approaches in ML. Provenance refers to the information on the flow of data across operations. Provenance has been extensively studied for both ML and dataflow programs Amsterdamer et al. [2011], Park et al. [2020], Akoush et al. [2013], Logothetis et al. [2013], Interlandi et al. [2015]. They address various issues such as reproducibility Paganini and Forde [2020], Souza et al. [2019], Samuel et al. [2021], Xin et al. [2021], Rupprecht et al. [2020], provide debugging and testing granularities Interlandi et al. [2015], explainability Akoush et al. [2013], and mitigating data poisoning attacks Stokes et al. [2021], Baracaldo et al. [2018, 2017]. In the context of machine learning, provenance tracks the history of datasets, models, and experiments. This information is used to select the interpretability of neural network predictions and reproducibility. Provenance-based approaches are important to create ML systems that generate reproducible results Paganini and Forde [2020], Souza et al. [2019], Samuel et al. [2021], Xin et al. [2021], Rupprecht et al. [2020]. For instance, Ursprung Rupprecht et al. [2020] captures provenance and lineage by integrating with the execution environment and records information from both system and application sources of an ML pipeline. Ursprung doesn't require changes to the code and only adds a small overhead of up to 4%. Xin et al. Xin et al. [2021] analyzes the provenance graphs of 3000 ML pipelines at Google to study the challenges and complexity of ML production pipelines. By leveraging provenance logs, unnecessary computations that do not influence model deployment can be eliminated and eventually reduce the wasted computation cost by 50%.

Provenance-based systems have also been proposed to defend against data poisoning attacks in ML Stokes et al. [2021], Baracaldo et al. [2018, 2017]. For instance, Stokes et al. proposes VAMP Stokes et al. [2021] that utilizes provenance and cryptographic hashing to prevent data, software, and model poising attacks against the dataset, ML software, and the trained model. Similar provenance approaches are also proposed to combat deep fake images and videos Con, Pro, England et al. [2021].

6 Conclusion

In this paper, we introduced the concept of *neuron provenance* and developed an interpretability tool, ProvFL, for Federated Learning (FL). ProvFL accurately identifies the primary contributors to a global FL model's behavior. Our evaluations show that ProvFL achieves an impressive average provenance accuracy of 97% and also outperforms the existing fault localization technique by an average accuracy of 50%. In conclusion, our work represents a significant step forward in addressing the challenges of debugging and interpretability in FL.

References

Content authenticity initiative. https://contentauthenticity.org/. (Accessed on 02/04/2023).

- Project origin. https://www.originproject.info/. (Accessed on 02/04/2023).
- Sherif Akoush, Ripduman Sohan, and Andy Hopper. Hadoopprov: Towards provenance as a first class citizen in mapreduce. In *TaPP*, 2013.

Krzys Ostrowski Alex Ingerman. Introducing tensorflow federated. https://blog.tensorflow. org/2019/03/introducing-tensorflow-federated.html. (Accessed on 01/04/2022).

Yael Amsterdamer, Susan B. Davidson, Daniel Deutch, Tova Milo, Julia Stoyanovich, and Val Tannen. Putting lipstick on pig: Enabling database-style workflow provenance. *Proc. VLDB* *Endow.*, 5(4):346–357, dec 2011. ISSN 2150-8097. doi: 10.14778/2095686.2095693. URL https://doi.org/10.14778/2095686.2095693.

- Dmitrii Avdiukhin and Shiva Prasad Kasiviswanathan. Federated learning under arbitrary communication patterns. In *International Conference on Machine Learning*, 2021. URL https: //api.semanticscholar.org/CorpusID:235825373.
- Eugene Bagdasaryan, Andreas Veit, Yiqing Hua, Deborah Estrin, and Vitaly Shmatikov. How to backdoor federated learning. In *International Conference on Artificial Intelligence and Statistics*, pages 2938–2948. PMLR, 2020.
- Xianglin Bao, Cheng Su, Yan Xiong, Wenchao Huang, and Yifei Hu. Flchain: A blockchain for auditable federated learning with trust and incentive. In 2019 5th International Conference on Big Data Computing and Communications (BIGCOM), pages 151–159, 2019. doi: 10.1109/BIGCOM. 2019.00030.
- Nathalie Baracaldo, Bryant Chen, Heiko Ludwig, and Jaehoon Amir Safavi. Mitigating poisoning attacks on machine learning models: A data provenance based approach. In *Proceedings of the 10th ACM workshop on artificial intelligence and security*, pages 103–110, 2017.
- Nathalie Baracaldo, Bryant Chen, Heiko Ludwig, Amir Safavi, and Rui Zhang. Detecting poisoning attacks on machine learning in iot environments. In 2018 IEEE International Congress on Internet of Things (ICIOT), pages 57–64, 2018. doi: 10.1109/ICIOT.2018.00015.
- Daniel J Beutel, Taner Topal, Akhil Mathur, Xinchi Qiu, Titouan Parcollet, Pedro PB de Gusmão, and Nicholas D Lane. Flower: A friendly federated learning research framework. *arXiv preprint arXiv:2007.14390*, 2020.
- Arjun Nitin Bhagoji, Supriyo Chakraborty, Prateek Mittal, and Seraphin Calo. Analyzing federated learning through an adversarial lens. In *International Conference on Machine Learning*, pages 634–643. PMLR, 2019.
- Battista Biggio, Blaine Nelson, and Pavel Laskov. Poisoning attacks against support vector machines. In Proceedings of the 29th International Coference on International Conference on Machine Learning, pages 1467–1474, 2012.
- Keith Bonawitz, Hubert Eichner, Wolfgang Grieskamp, Dzmitry Huba, Alex Ingerman, Vladimir Ivanov, Chloe Kiddon, Jakub Konečný, Stefano Mazzocchi, Brendan McMahan, et al. Towards federated learning at scale: System design. *Proceedings of machine learning and systems*, 1: 374–388, 2019.
- Xinyun Chen, Chang Liu, Bo Li, Kimberly Lu, and Dawn Song. Targeted backdoor attacks on deep learning systems using data poisoning. *arXiv preprint arXiv:1712.05526*, 2017.
- Harsh Bimal Desai, Mustafa Safa Ozdayi, and Murat Kantarcioglu. Blockfla: Accountable federated learning via hybrid blockchain architecture. In *Proceedings of the eleventh ACM conference on data and application security and privacy*, pages 101–112, 2021.
- Paul England, Henrique S Malvar, Eric Horvitz, Jack W Stokes, Cédric Fournet, Rebecca Burke-Aguero, Amaury Chamayou, Sylvan Clebsch, Manuel Costa, John Deutscher, et al. Amp: authentication of media via provenance. In *Proceedings of the 12th ACM Multimedia Systems Conference*, pages 108–121, 2021.
- Waris Gill, Ali Anwar, and Muhammad Ali Gulzar. Feddebug: Systematic debugging for federated learning applications. In 2023 IEEE/ACM 45th International Conference on Software Engineering (ICSE), pages 512–523, 2023. doi: 10.1109/ICSE48619.2023.00053.
- Ian J. Goodfellow, Mehdi Mirza, Xia Da, Aaron C. Courville, and Yoshua Bengio. An empirical investigation of catastrophic forgeting in gradient-based neural networks. In Yoshua Bengio and Yann LeCun, editors, 2nd International Conference on Learning Representations, ICLR 2014, Banff, AB, Canada, April 14-16, 2014, Conference Track Proceedings, 2014. URL http: //arxiv.org/abs/1312.6211.

- Kaiming He, Xiangyu Zhang, Shaoqing Ren, and Jian Sun. Deep residual learning for image recognition. In *Proceedings of the IEEE conference on computer vision and pattern recognition*, pages 770–778, 2016.
- Mannsoo Hong, Seok-Kyu Kang, and Jee-Hyong Lee. Weighted averaging federated learning based on example forgetting events in label imbalanced non-iid. *Applied Sciences*, 12(12):5806, 2022.
- Gao Huang, Zhuang Liu, Laurens Van Der Maaten, and Kilian Q Weinberger. Densely connected convolutional networks. In *Proceedings of the IEEE conference on computer vision and pattern recognition*, pages 4700–4708, 2017.
- Matteo Interlandi, Kshitij Shah, Sai Deep Tetali, Muhammad Ali Gulzar, Seunghyun Yoo, Miryung Kim, Todd Millstein, and Tyson Condie. Titian: Data provenance support in spark. In *Proceedings of the VLDB Endowment International Conference on Very Large Data Bases*, volume 9, page 216. NIH Public Access, 2015.
- Ji Chu Jiang, Burak Kantarci, Sema Oktug, and Tolga Soyata. Federated learning in smart city sensing: Challenges and opportunities. *Sensors*, 20(21):6230, 2020.
- Peter Kairouz, H Brendan McMahan, Brendan Avent, Aurélien Bellet, Mehdi Bennis, Arjun Nitin Bhagoji, Kallista Bonawitz, Zachary Charles, Graham Cormode, Rachel Cummings, et al. Advances and open problems in federated learning. *Foundations and Trends® in Machine Learning*, 14(1-2):1–210, 2021.
- Jiawen Kang, Zehui Xiong, Dusit Niyato, Yuze Zou, Yang Zhang, and Mohsen Guizani. Reliable federated learning for mobile networks. *IEEE Wireless Communications*, 27(2):72–80, 2020.
- James Kirkpatrick, Razvan Pascanu, Neil Rabinowitz, Joel Veness, Guillaume Desjardins, Andrei A Rusu, Kieran Milan, John Quan, Tiago Ramalho, Agnieszka Grabska-Barwinska, et al. Overcoming catastrophic forgetting in neural networks. *Proceedings of the national academy of sciences*, 114 (13):3521–3526, 2017.
- Jakub Konečný, H. Brendan McMahan, Felix X. Yu, Ananda Theertha Suresh, Dave Bacon, and Peter Richtárik. Federated learning: Strategies for improving communication efficiency, 2018. URL https://openreview.net/forum?id=B1EPYJ-C-.
- Alex Krizhevsky, Vinod Nair, and Geoffrey Hinton. Cifar-10 (canadian institute for advanced research). URL http://www.cs.toronto.edu/~kriz/cifar.html.
- Y. Lecun, L. Bottou, Y. Bengio, and P. Haffner. Gradient-based learning applied to document recognition. *Proceedings of the IEEE*, 86(11):2278–2324, 1998. doi: 10.1109/5.726791.
- Yann LeCun and Corinna Cortes. MNIST handwritten digit database. 2010. URL http://yann.lecun.com/exdb/mnist/.
- Qinbin Li, Yiqun Diao, Quan Chen, and Bingsheng He. Federated learning on non-iid data silos: An experimental study. In *IEEE International Conference on Data Engineering*, 2022.
- Tian Li, Anit Kumar Sahu, Manzil Zaheer, Maziar Sanjabi, Ameet Talwalkar, and Virginia Smith. Federated optimization in heterogeneous networks. *Proceedings of Machine learning and systems*, 2:429–450, 2020a.
- Tian Li, Maziar Sanjabi, Ahmad Beirami, and Virginia Smith. Fair resource allocation in federated learning. In *International Conference on Learning Representations*, 2020b. URL https://openreview.net/forum?id=ByexElSYDr.
- Tao Lin, Lingjing Kong, Sebastian U Stich, and Martin Jaggi. Ensemble distillation for robust model fusion in federated learning. Advances in Neural Information Processing Systems, 33:2351–2363, 2020.
- Junxu Liu, Jian Lou, Li Xiong, Jinfei Liu, and Xiaofeng Meng. Projected federated averaging with heterogeneous differential privacy. *Proceedings of the VLDB Endowment*, 15(4):828–840, 2021.

- Yang Liu, Yan Kang, Liping Li, Xinwei Zhang, Yong Cheng, Tianjian Chen, Mingyi Hong, and Qiang Yang. A communication efficient vertical federated learning framework. *Scanning Electron Microsc Meet at*, 2019.
- Yingqi Liu, Shiqing Ma, Yousra Aafer, Wen-Chuan Lee, Juan Zhai, Weihang Wang, and Xiangyu Zhang. Trojaning attack on neural networks. 2017.
- Dionysios Logothetis, Soumyarupa De, and Kenneth Yocum. Scalable lineage capture for debugging disc analytics. In *Proceedings of the 4th Annual Symposium on Cloud Computing*, SOCC '13, New York, NY, USA, 2013. Association for Computing Machinery. ISBN 9781450324281. doi: 10.1145/2523616.2523619. URL https://doi.org/10.1145/2523616.2523619.
- Guodong Long, Yue Tan, Jing Jiang, and Chengqi Zhang. Federated learning for open banking. In *Federated learning*, pages 240–254. Springer, 2020.
- Heiko Ludwig, Nathalie Baracaldo, Gegi Thomas, Yi Zhou, Ali Anwar, Shashank Rajamoni, Yuya Ong, Jayaram Radhakrishnan, Ashish Verma, Mathieu Sinn, et al. IBM federated learning: an enterprise framework white paper v0. 1. *arXiv preprint arXiv:2007.10987*, 2020.
- Scott M Lundberg and Su-In Lee. A unified approach to interpreting model predictions. Advances in neural information processing systems, 30, 2017.
- Yanjun Ma, Dianhai Yu, Tian Wu, and Haifeng Wang. Paddlepaddle: An open-source deep learning platform from industrial practice. *Frontiers of Data and Domputing*, 1(1):105–115, 2019.
- Michael McCloskey and Neal J Cohen. Catastrophic interference in connectionist networks: The sequential learning problem. In *Psychology of learning and motivation*, volume 24, pages 109–165. Elsevier, 1989.
- Brendan McMahan, Eider Moore, Daniel Ramage, Seth Hampson, and Blaise Aguera y Arcas. Communication-efficient learning of deep networks from decentralized data. In *Artificial intelligence and statistics*, pages 1273–1282. PMLR, 2017.
- Volodymyr Mnih and Geoffrey E Hinton. Learning to label aerial images from noisy data. In *Proceedings of the 29th International conference on machine learning (ICML-12)*, pages 567–574, 2012.
- Vaikkunth Mugunthan, Ravi Rahman, and Lalana Kagal. Blockflow: An accountable and privacypreserving solution for federated learning. *arXiv preprint arXiv:2007.03856*, 2020.
- Vinod Nair and Geoffrey E. Hinton. Rectified linear units improve restricted boltzmann machines. In Proceedings of the 27th International Conference on International Conference on Machine Learning, ICML'10, page 807–814, Madison, WI, USA, 2010. Omnipress. ISBN 9781605589077.
- Nagarajan Natarajan, Inderjit S Dhillon, Pradeep K Ravikumar, and Ambuj Tewari. Learning with noisy labels. *Advances in neural information processing systems*, 26:1196–1204, 2013.
- Chris Olah, Arvind Satyanarayan, Ian Johnson, Shan Carter, Ludwig Schubert, Katherine Ye, and Alexander Mordvintsev. The building blocks of interpretability. *Distill*, 3(3):e10, 2018.
- Michela Paganini and Jessica Zosa Forde. dagger: A python framework for reproducible machine learning experiment orchestration. *CoRR*, abs/2006.07484, 2020. URL https://arxiv.org/abs/2006.07484.
- Hyunjung Park, Robert Ikeda, and Jennifer Widom. Ramp: A system for capturing and tracing provenance in mapreduce workflows. *Proc. VLDB Endow.*, 4(12):1351–1354, jun 2020. ISSN 2150-8097. doi: 10.14778/3402755.3402768. URL https://doi.org/10.14778/3402755. 3402768.
- Adam Paszke, Sam Gross, Francisco Massa, Adam Lerer, James Bradbury, Gregory Chanan, Trevor Killeen, Zeming Lin, Natalia Gimelshein, Luca Antiga, Alban Desmaison, Andreas Kopf, Edward Yang, Zachary DeVito, Martin Raison, Alykhan Tejani, Sasank Chilamkurthy, Benoit Steiner, Lu Fang, Junjie Bai, and Soumith Chintala. Pytorch: An imperative style, high-performance deep learning library. In *Advances in Neural Information Processing Systems 32*,

pages 8024-8035. Curran Associates, Inc., 2019. URL http://papers.neurips.cc/paper/ 9015-pytorch-an-imperative-style-high-performance-deep-learning-library. pdf.

- Roger Ratcliff. Connectionist models of recognition memory: constraints imposed by learning and forgetting functions. *Psychological review*, 97(2):285, 1990.
- Marco Tulio Ribeiro, Sameer Singh, and Carlos Guestrin. " why should i trust you?" explaining the predictions of any classifier. In *Proceedings of the 22nd ACM SIGKDD international conference on knowledge discovery and data mining*, pages 1135–1144, 2016.
- Nicola Rieke, Jonny Hancox, Wenqi Li, Fausto Milletari, Holger R Roth, Shadi Albarqouni, Spyridon Bakas, Mathieu N Galtier, Bennett A Landman, Klaus Maier-Hein, et al. The future of digital health with federated learning. *NPJ digital medicine*, 3(1):1–7, 2020.
- Lukas Rupprecht, James C Davis, Constantine Arnold, Yaniv Gur, and Deepavali Bhagwat. Improving reproducibility of data science pipelines through transparent provenance capture. *Proceedings of the VLDB Endowment*, 13(12):3354–3368, 2020.
- Theo Ryffel, Andrew Trask, Morten Dahl, Bobby Wagner, Jason Mancuso, Daniel Rueckert, and Jonathan Passerat-Palmbach. A generic framework for privacy preserving deep learning. *arXiv* preprint arXiv:1811.04017, 2018.
- Sheeba Samuel, Frank Löffler, and Birgitta König-Ries. Machine learning pipelines: Provenance, reproducibility and fair data principles. In *Provenance and Annotation of Data and Processes: 8th* and 9th International Provenance and Annotation Workshop, IPAW 2020+ IPAW 2021, Virtual Event, July 19–22, 2021, Proceedings 8, pages 226–230. Springer, 2021.
- Ramprasaath R Selvaraju, Michael Cogswell, Abhishek Das, Ramakrishna Vedantam, Devi Parikh, and Dhruv Batra. Grad-cam: Visual explanations from deep networks via gradient-based localization. In *Proceedings of the IEEE international conference on computer vision*, pages 618–626, 2017.
- Avanti Shrikumar, Peyton Greenside, and Anshul Kundaje. Learning important features through propagating activation differences. In *International conference on machine learning*, pages 3145– 3153. PMLR, 2017.
- Karen Simonyan, Andrea Vedaldi, and Andrew Zisserman. Deep inside convolutional networks: Visualising image classification models and saliency maps. In Yoshua Bengio and Yann LeCun, editors, 2nd International Conference on Learning Representations, ICLR 2014, Banff, AB, Canada, April 14-16, 2014, Workshop Track Proceedings, 2014. URL http://arxiv.org/abs/1312. 6034.
- Renan Souza, Leonardo Azevedo, Vítor Lourenço, Elton Soares, Raphael Thiago, Rafael Brandao, Daniel Civitarese, Emilio Brazil, Marcio Moreno, Patrick Valduriez, et al. Provenance data in the machine learning lifecycle in computational science and engineering. In 2019 IEEE/ACM Workflows in Support of Large-Scale Science (WORKS), pages 1–10. IEEE, 2019.
- Jack W Stokes, Paul England, and Kevin Kane. Preventing machine learning poisoning attacks using authentication and provenance. In *MILCOM 2021-2021 IEEE Military Communications Conference (MILCOM)*, pages 181–188. IEEE, 2021.
- Mukund Sundararajan, Ankur Taly, and Qiqi Yan. Axiomatic attribution for deep networks. In *International conference on machine learning*, pages 3319–3328. PMLR, 2017.
- Canh T Dinh, Nguyen Tran, and Josh Nguyen. Personalized federated learning with moreau envelopes. *Advances in Neural Information Processing Systems*, 33:21394–21405, 2020.
- Hongyi Wang, Mikhail Yurochkin, Yuekai Sun, Dimitris Papailiopoulos, and Yasaman Khazaeni. Federated learning with matched averaging. In *International Conference on Learning Representations*, 2020a. URL https://openreview.net/forum?id=BkluqlSFDS.

- Jianyu Wang, Qinghua Liu, Hao Liang, Gauri Joshi, and H Vincent Poor. Tackling the objective inconsistency problem in heterogeneous federated optimization. *Advances in neural information processing systems*, 33:7611–7623, 2020b.
- Kang Wei, Jun Li, Ming Ding, Chuan Ma, Howard H Yang, Farhad Farokhi, Shi Jin, Tony QS Quek, and H Vincent Poor. Federated learning with differential privacy: Algorithms and performance analysis. *IEEE Transactions on Information Forensics and Security*, 15:3454–3469, 2020.
- Han Xiao, Kashif Rasul, and Roland Vollgraf. Fashion-mnist: a novel image dataset for benchmarking machine learning algorithms, 2017.
- Doris Xin, Hui Miao, Aditya Parameswaran, and Neoklis Polyzotis. Production machine learning pipelines: Empirical analysis and optimization opportunities. In *Proceedings of the 2021 International Conference on Management of Data*, pages 2639–2652, 2021.
- Matthew D Zeiler and Rob Fergus. Visualizing and understanding convolutional networks. In *Computer Vision–ECCV 2014: 13th European Conference, Zurich, Switzerland, September 6-12, 2014, Proceedings, Part I 13*, pages 818–833. Springer, 2014.
- Yufeng Zhan, Jie Zhang, Zicong Hong, Leijie Wu, Peng Li, and Song Guo. A survey of incentive mechanism design for federated learning. *IEEE Transactions on Emerging Topics in Computing*, 10(2):1035–1044, 2021.
- Weishan Zhang, Qinghua Lu, Qiuyu Yu, Zhaotong Li, Yue Liu, Sin Kit Lo, Shiping Chen, Xiwei Xu, and Liming Zhu. Blockchain-based federated learning for device failure detection in industrial iot. *IEEE Internet of Things Journal*, 8(7):5926–5937, 2020.
- Zhaohua Zheng, Yize Zhou, Yilong Sun, Zhang Wang, Boyi Liu, and Keqiu Li. Applications of federated learning in smart cities: recent advances, taxonomy, and open challenges. *Connection Science*, pages 1–28, 2021.