Predicting Human Translation Difficulty with Neural Machine Translation

Zheng Wei Lim, Ekaterina Vylomova, Charles Kemp, and Trevor Cohn* The University of Melbourne

z.lim4@student.unimelb.edu.au
{vylomovae,c.kemp,t.cohn}@unimelb.edu.au

Abstract

Human translators linger on some words and phrases more than others, and predicting this variation is a step towards explaining the underlying cognitive processes. Using data from the CRITT Translation Process Research Database, we evaluate the extent to which surprisal and attentional features derived from a Neural Machine Translation (NMT) model account for reading and production times of human translators. We find that surprisal and attention are complementary predictors of translation difficulty, and that surprisal derived from a NMT model is the single most successful predictor of production duration. Our analyses draw on data from hundreds of translators operating across 13 language pairs, and represent the most comprehensive investigation of human translation difficulty to date.

1 Introduction

During the Nuremberg trials, a Soviet interpreter paused and lost her train of thought when faced with the challenge of translating the phrase "Trojan Horse politics", and the presiding judge had to stop the session (Matasov, 2017). Translation difficulty rarely has such extreme consequences, but the process of translating any text requires a human translator to handle words and phrases that vary in difficulty. Translation difficulty can be operationalized in various ways (Sun, 2015), and one approach considers texts to be difficult if they trigger translation errors (Vanroy et al., 2019). Here, however, we focus on difficulty in cognitive processing, and consider a word or phrase to be difficult if it requires extended processing time. Figure 1 illustrates how this notion of translation difficulty varies at the level of individual words. Across this sample, words like "societies" and "population" are consistently linked with longer production times than words like "result" and "tend".

Processing times have been extensively studied by psycholinguists, but the majority of this work is carried out in a monolingual setting. Within the literature on translation, analysis of cognitive processing is most prominent within a small but growing area known as Translation Process Research (TPR). Researchers in this area aim to characterize the cognitive processes and strategies that support human translation, and do so by analyzing eye movements and keystrokes collected from translators (Carl, 2012). Here we build on this tradition and focus on three variables from the CRITT TPR-DB database (Carl et al., 2016b): source reading time (TrtS), target reading time (TrtT), and translation duration (Dur). Our analyses are relatively large in scale by the standards of previous work in this area, and we draw on data from 312 translators working across 13 language pairs.

A central goal of our work is to bring translation process research into contact with modern work on Neural Machine Translation (NMT). Recent work in NLP has led to dramatic improvements in the multilingual abilities of NMT models (Kudugunta et al., 2019; Aharoni et al., 2019), and these models can support tests of existing psycholinguistic theories and inspire new theories. Our work demonstrates the promise of NMT models for TPR research by testing whether surprisal and attentional features derived from an NMT model are predictive of human translation difficulty. Two of these predictors are shown in the right panels of Figure 1, and both are correlated with translation duration for the example sentence shown.

In what follows we introduce the surprisal and attentional features that we consider then evaluate the extent to which they yield improvements over baseline models of translation difficulty. We find that surprisal is a strong predictor of difficulty, which supports and extends previous psycholin-

^{*} Now at Google DeepMind

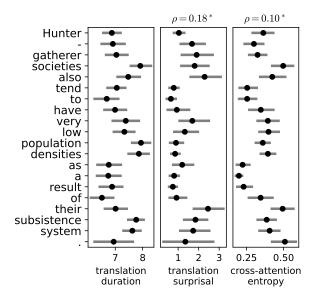


Figure 1: Translation surprisal and cross-attention entropy are predictive of average word translation duration, which is the time taken (in ms, log scale) to produce an aligned segment on the target side, divided by the number of source words aligned with this segment. Error bars show 95% confidence intervals over 47 translations in five target languages: Chinese, Japanese, Hindi, German and Spanish. '*' marks significant Pearson correlations (p < .05) of predictors with translation duration (leftmost panel).

guistic findings that surprisal predicts both monolingual processing (Levy, 2008; Wilcox et al., 2023) and translation processing (Teich et al., 2020; Wei, 2022; Carl, 2021a). The attentional features we evaluate predict difficulty less well, but provide supplementary predictive power when combined with surprisal.

2 Related work

An extensive body of monolingual work has demonstrated that the pace of human reading is based on next-word predictability - more contextually surprising words incur higher cognitive costs and are slower to process (Hale, 2001; Levy, 2008). The phenomenon is observed across a wide range of language usage, including reading (Monsalve et al., 2012; Smith and Levy, 2013; Meister et al., 2021; Shain et al., 2022; Wilcox et al., 2021, 2023), listening and comprehension (Russo et al., 2020, 2022; Kumar et al.; Yu et al., 2023), speech (Jurafsky, 2003; Levy and Jaeger, 2006; Cohen-Priva and Jurafsky, 2008; Demberg et al., 2012; Malisz et al., 2018; Dammalapati et al., 2019; Pimentel et al., 2021), typing (Chen et al., 2021) and code-switching (Calvillo et al., 2020). Surprisal has also been proposed as a predictor of translation difficulty, but existing evaluations of this proposal are relatively limited (Teich et al., 2020; Carl, 2021a; Wei, 2022; Deilen et al., 2023).

Along with surprisal, contextual entropy has also been proposed as a predictor of translation difficulty (Teich et al., 2020; Carl, 2021a; Wei, 2022). Entropy is the expected surprisal of a translation distribution, and indicates the effort in resolving the uncertainty over all possible translation choices. However, the results of Wei (2022) and Carl (2021a) suggest entropy is a weaker predictor of translation duration relative to surprisal. Entropy also shows limited evidence in predicting monolingual reading difficulty, despite being hypothesized to indicate a reader's anticipation of processing effort (Hale, 2003; Linzen and Jaeger, 2016; Lowder et al., 2018; Wilcox et al., 2023).

Previous studies have also explored whether attentional weights in language models can account for monolingual processing time (Ryu and Lewis, 2021; Oh and Schuler, 2022). Other NMT studies contend that the contextualisation of difficult tokens occurs in encoder self-attention (Tang et al., 2019; Yin et al., 2021). NMT models also exhibit higher cross-attention entropy with increasingly difficult tokens (Dabre and Fujita, 2019; Zhang and Feng, 2021; Lu et al., 2021). Further, NMT's non-compositional processing of figurative expressions leads to paraphrasing, as opposed to literal translation (Dankers et al., 2022).

Building on previous work, we focus on surprisal rather than entropy, and provide a comprehensive evaluation of the extent to which surprisal predicts translation difficulty. While we do not expect NMT difficulty to align perfectly with human difficulty, we propose several attentional features based on previous literature and test whether they contribute predictive power that goes beyond surprisal alone.¹

3 Surprisal: An information-theoretic account of translation processing

In contrast with traditional monolingual surprisal, translation surprisal is based on a context that includes a complete sequence in a source language (SL) and a sequence of previously translated words in a target language (TL). Target words with high translation surprisal are hypothesized to require extended cognitive processing because they are relatively unpredictable in context.

¹Code will be made available upon publication.

Relative to prior work, we aim to provide a more comprehensive and rigorous evaluation of the role of surprisal in translation processing. We consider predictors of translation difficulty based on both monolingual and translation surprisal, which we estimate using a large language model and a neural translation model respectively.

3.1 Monolingual surprisal

The monolingual surprisal of a word or segment can be estimated from an autoregressive language model (LM). Let $w = [w_1, ..., w_m]$ be a complete sequence of tokens (e.g., a full sentence), and let w_i denote a segment of w where $i \subseteq \{1, ..., m\}$ denotes the token indices. The surprisal of w_i is the sum of negative log-probabilities of each token w_i conditioned on the preceding context $w_{<i}$:

$$s_{\rm lm}(\boldsymbol{w_i}) = \sum_{i \in \boldsymbol{i}} -\log p_{\rm lm}(w_i | \boldsymbol{w}_{< i}), \quad (1)$$

where $p_{\rm lm}$ denotes the LM distribution. Note that this definition of surprisal applies to both words and segments, which consist of a sequence of tokens defined under a model tokenization scheme.²

Given the well-established link between $s_{\rm lm}$ and reading time (Monsalve et al., 2012; Smith and Levy, 2013; Shain et al., 2022; Wilcox et al., 2021), we test whether $s_{\rm lm}$ predicts reading times for source and target texts when participants are engaged in the act of translation. Previous work also establishes links between surprisal and language production in tasks involving speech (Dammalapati et al., 2021), oral reading (Klebanov et al., 2023), code-switching (Calvillo et al., 2020) and typing (Chen et al., 2021). Building on this literature, we also test whether monolingual surprisal predicts the time participants take to type their translations.

3.2 Translation surprisal

The surprisal of a translation can be obtained from the distribution of a neural machine translation model, p_{mt} , conditioned on a source sequence and previously translated tokens. Let x and y be a pair of parallel sequences, and let y_j be a segment of y with token indices j and $y_{< j}$ be the preceding context of each token y_j . The translation surprisal of segment y_j is defined as

$$s_{\rm mt}(\boldsymbol{y_j}) = \sum_{j \in \boldsymbol{j}} -\log p_{\rm mt}(y_j | \boldsymbol{x}, \boldsymbol{y}_{< j}). \quad (2)$$

We will compare translation surprisal and monolingual surprisal as predictors of target-side reading time and production duration. We expect translation surprisal to be the more successful predictor because this measure incorporates context on both the source and target sides, and because NMT models are trained specifically for translation. Translation surprisal, however, cannot be used to predict source-side reading time because the model must encode the entire source sequence before providing an output distribution.

4 Predicting translation difficulty using NMT attention

State-of-the-art NMT models rely on the transformer architecture and incorporate three kinds of attention: encoder self-attention, cross-attention and decoder self-attention.³ We consider all three sets of attention weights as potential predictors of translation difficulty. By some accounts, reading, transferring and writing are three distinct stages in the human translation process (Shreve et al., 1993; Macizo and Bajo, 2004, 2006; Shreve and Lacruz, 2017), and we propose that the three attentional modules roughly align with these three stages.

Let $x = [x_1, ..., x_m]$ and $y = [y_1, ..., y_n]$ denote parallel source and target sequences, with $m = \{1, ..., m\}$ and $n = \{1, ..., n\}$ as their token indices. Let u and v denote segments of xand y respectively such that $u = x_i$ and $v = y_j$, where the indices $i \subseteq m$ and $j \subseteq n$. Note that x and y do not include special tokens (e.g., the end-of-sequence tag eos) added to the sequences under the NMT's tokenization scheme. We additionally define $\bar{u} = x_{\bar{i}}$ and $\bar{v} = y_{\bar{j}}$ as the contexts where the corresponding segments are excluded, i.e., $\overline{i} = m \setminus i$ and $\overline{j} = \{1, ..., \max(j)\} \setminus j$. In contrast to i, j only includes token indices from the context preceding v. We define j in this way because the decoder typically does not have access to future tokens when generating translations.

We consider two kinds of attentional features. The first captures the total attentional flow from

 $^{{}^{2}}w_{i}$ is also defined in a way that allows difficulty prediction of non-contiguous segments.

³Cross-attention is sometimes known as encoder-decoder attention.

segment w to segment z:

flow
$$(A, \boldsymbol{w}, \boldsymbol{z}) = \sum_{l \in \boldsymbol{l}} \sum_{k \in \boldsymbol{k}} a_{kl},$$
 (3)

where A is an attention matrix, k and l are token indices of w and z, and a_{kl} is the attention from the token at index k to the token at index l.

The second kind of attentional feature sums the entropies of all attentional distributions from segment w to segment z:

$$H(A, \boldsymbol{w}, \boldsymbol{z}) = \sum_{k \in \boldsymbol{k}} \sum_{l \in \boldsymbol{l}} -\hat{a}_{kl} \log \hat{a}_{kl} \qquad (4)$$
$$\hat{a}_{kl} = \frac{a_{kl}}{\|\boldsymbol{a}_{k \neq \boldsymbol{l}}\|},$$

where again k and l are the indices of w and z. We renormalize a_{kl} along $a_{k \rightarrow l}$, the attention vector at k with target indices l.⁴ This step allows us to filter out attention to special tokens (e.g. eos) when considering the entropy of a distribution.

Using Equations 3 and 4, we define in the following 6 attentional features as candidate predictors of source-side reading time and 5 features for target-side reading time and production duration.

4.1 Predicting source text difficulty

Encoder attention. We propose four features extracted from encoder attention that are inspired by Dankers et al. (2022), who find that when producing a paraphrase rather than a literal translation of a figurative expression, an NMT encoder tends to allocate more attention from the phrase to itself, while reducing attention directed to and received from the context. This result is relevant to our goal of predicting translation difficulty because paraphrasing is known to be more effortful than literal translation (Balling et al., 2014; Schaeffer and Carl, 2014; Rojo, 2015; Carl and Schaeffer, 2017).

Given an encoder self-attention matrix A^e , we use Equation 3 to define features that capture the total attentional flow from u to u, to its context \bar{u} , and to the eos tag:

$$\begin{split} f^{\rm e}_{u,u} &= {\rm flow}(A^{\rm e}, \boldsymbol{u}, \boldsymbol{u}) \\ f^{\rm e}_{u,\bar{u}} &= {\rm flow}(A^{\rm e}, \boldsymbol{u}, \bar{\boldsymbol{u}}) \\ f^{\rm e}_{u,{\rm eos}} &= {\rm flow}(A^{\rm e}, \boldsymbol{u}, {\rm eos}). \end{split}$$

In line with Dankers et al. (2022), we hypothesize that harder-to-translate segments direct more attention to themselves and less to their contexts. To examine if the model also reduces attention flow from context to u, we further define $f_{\overline{u},u}^{e}$:

$$f_{\bar{u},u}^{\mathrm{e}} = \mathrm{flow}(A^{\mathrm{e}}, \bar{u}, u)$$

The NMT encoder relies on attention to relevant context to disambiguate input meanings and to resolve anaphoric pronouns (Tang et al., 2019; Yin et al., 2021). These words may take longer to read, as more time is required to determine pronoun referents and word senses. Ambiguous words also contribute to low attentional entropy (Tang et al., 2019). To characterize this feature of u, we compute $H_{u,x}^{e}$, the overall attentional entropy based on Equation 4:

$$H_{u,x}^{\mathrm{e}} = H(A^{\mathrm{e}}, \boldsymbol{u}, \boldsymbol{x})$$

We hypothesize that low $H_{u,x}^{e}$ predicts longer reading time of u.

Cross-attention. Cross-attention allows information to pass from encoder to decoder and establishes rough alignments between input and output tokens in an NMT model (Alkhouli et al., 2018; Li et al., 2019). However, it is unclear from previous work whether more attention weight received from the target sequence contributes to harder or easier translation. Tu et al. (2016) and Mi et al. (2016) show that increased attention received by part of the source text is related to over-translation, a phenomenon in which the model focuses too much on some parts of the input and neglects others when generating a translation. In contrast, Dankers et al. (2022) demonstrate that paraphrasing a figurative expression instead of literal translation reduces attention to corresponding source tokens.

On one hand, source tokens that receive more attention and stronger alignments are deemed more important by the model; on the other, the same phenomenon corresponds to literal translation, which is easier than paraphrasing. Nevertheless, both studies show that cross-attention flow to u is pertinent to our goal of characterizing translation difficulty. Given a cross-attention matrix A^c , we define the attentional flow from y to u as:

$$f_{y,u}^{c} = \operatorname{flow}(A^{c}, \boldsymbol{y}, \boldsymbol{u}),$$

and test $f_{u,u}^{c}$ as a predictor of source reading time.

4.2 Predicting target text difficulty

Cross-attention. When paraphrasing non-literal nouns, NMT also tends to shift cross-attention

 $^{{}^{4}\}ell_{1}$ normalization

weight away from these nouns, focusing instead on surrounding tokens and source eos (Dankers et al., 2022). We therefore hypothesize that the translation difficulty associated with target segment v may be predicted by the total attention directed from v to source eos:

$$f_{v,eos}^{c} = \operatorname{flow}(A^{c}, \boldsymbol{v}, eos)$$

Prior work attributes cross-attention uncertainty to lack of confidence in translation outputs and less informative source inputs (Dabre and Fujita, 2019; Zhang and Feng, 2021; Lu et al., 2021). Following these studies, we hypothesize that higher uncertainty in cross-attention indicates less confident alignment with source tokens and therefore predicts increased translation difficulty. We measure alignment uncertainty between v and the source sequence x as:

$$H_{\boldsymbol{v},\boldsymbol{x}}^{\mathrm{c}} = H(A^{\mathrm{c}},\boldsymbol{v},\boldsymbol{x}).$$

Decoder attention. While previous work on NMT models has considered encoder and cross-attention in depth, decoder self-attention has received less investigation. Yang et al. (2020) demonstrates that the role of decoder self-attention is to ensure translation fluency. Relative to encoder attention and cross attention, decoder attention aligns less well with human annotations, and contributes less to improving NMT performance when regularized with human annotations (Yin et al., 2021).

For completeness, however, we consider three decoder attentional features that parallel those introduced in Section 4.1 for encoder self-attention. Despite their similarity, these attentional features are evaluated against different behavioral measures. The encoder features are treated as candidate predictors of source reading time, and the decoder features are used to predict target reading and production time. If A^{d} is the decoder attention matrix, the following features capture attention flow from v to itself and to the preceding context, as well as self-attention entropy:

$$f_{v,v}^{d} = \text{flow}(A^{d}, \boldsymbol{v}, \boldsymbol{v})$$
$$f_{v,\bar{v}}^{d} = \text{flow}(A^{d}, \boldsymbol{v}, \bar{\boldsymbol{v}})$$
$$H_{v,\overline{v}}^{d} = H(A^{d}, \boldsymbol{v}, \overleftarrow{\boldsymbol{v}}).$$

As mentioned earlier, a decoder does not attend to future tokens, including target-side eos. Decoder features analogous to $f_{u,eos}^{e}$ and $f_{\overline{u},u}^{e}$ are not possible for this reason. Attentional entropy $H_{u,\overline{v}}^{d}$ is

computed over \overleftarrow{v} , which includes all target-side tokens up to the rightmost token in v.

5 Methods

5.1 Experimental setup

Data. Our measures of translation difficulty are derived from the CRITT Translation Process Research Database (TPR-DB) (Carl et al., 2016b). We focus on three behavioral measures of translation difficulty: source text reading time (TrtS), target text reading time (TrtT) and translation production duration (Dur). Both reading time measures are based on eye-tracking data, and the translation production measure is based on keylog-ging data. The data set is organized in terms of words, segments, and sentences, and we carry out separate analyses at the word and segment levels.

In CRITT TPR-DB, word and segment boundaries and alignments are provided by human annotators. For consistency, we remove alignments of words and segments that cross sentence boundaries. Following Carl (2021b), we filter values of TrtS, TrtT and Dur lower than 20ms. The remaining values are log scaled. We analyze data from 17 public studies available from the public database.⁵ These studies represent 13 different language pairs, and each study includes data from an average of 18 human translators. The studies included along with the size of each one are summarized in Table 1. For cross-validation, we divide the samples into 10 folds. To ensure that all predictions are evaluated using previously unseen sentences, we randomly sample test data at the sentence level, which means that the source sentences in train and test partitions do not overlap.

LM and NMT models. We use mGPT (Shliazhko et al., 2022), a multilingual language model, to estimate monolingual surprisal $(s_{\rm lm})$.⁶ To compute translation surprisal $(s_{\rm mt})$, we use NLLB-200's 600M variant, which is distilled from a much larger 54.5B Mixture-of-Experts model (Costajussà et al., 2022).⁷ We compute attentional features for each of 16 heads across 12 layers, then average across heads and layers to create the final set of attentional features for our analyses.

⁵The translation studies selected from the TPR database exclude data sets where many alignments cross sentence boundaries, or that contain too many errors (e.g., missing values and inconsistent sentence segmentations) across tables.

⁶mGPT checkpoint

⁷NLLB-200 checkpoint

	Study	Token			Segment		
		TrtS	TrtT	Dur	TrtS	TrtT	Dur
$en \to da$	ACS08 (Sjørup, 2013), BD13, BD08 (Dragsted, 2010)	5305	5320	6176	4121.0	4203.0	4779.0
$en \to de$	SG12 (Nitzke, 2019)	3691	3956	4534	2991.0	3243.0	3589.0
$en \to es$	BML12 (Mesa-Lao, 2014)	4067	4020	8280	3555.0	3330.0	6072.0
$en \to hi$	NJ12 (Carl et al., 2016b)	4717	4828	5205	2917.0	2851.0	2933.0
$en \to ja$	ENJA15 (Carl et al., 2016a)	6806	8329	2168	4263	4299	2130
$en \to nl$	ENDU20 (Vanroy, 2021)	0	0	7814	0	0	6318
$en \to pt$	JLG10 (Alves and Gonçalves, 2013)	0	0	2443	0	0	2217
$en \to zh$	RUC17, STC17 (Carl and Báez, 2019), CREATIVE (Vieira et al., 2023)	8949	7934	3876	6097	5922	3925
$da \to en$	LWB09 (Jensen et al., 2009)	3844	4177	5327	3445	3493	4315
$\mathrm{fr} \to \mathrm{pl}$	DG01 (Płońska, 2016)	0	0	17041	0	0	13283
$\text{pt} \rightarrow \text{en}$	JLG10	0	0	2053	0	0	1876
$\text{pt} \rightarrow \text{zh}$	MS13 (Schmaltz et al., 2016)	1011	830	203	781	755	237
$zh \to pt$	MS13	1210	1237	1509	1101	1027	1209

Table 1: Data drawn from studies in CRITT-TPRDB with the number of valid samples ($\geq 20ms$) per segmentation level.

Normalization. Sections 3 and 4 describe feature definitions that are sums over a sequence of tokens, which makes it crucial to control for segment length when predicting reading time and production duration. All surprisal values are therefore normalized by the lengths of the input segments, w_i and y_j . To normalize attentional features, we first calculate dummy feature values by replacing a_{lk} in Equation 3 and 4 with uniform attention values (i.e., $a_{lk} = 1/|k|$ where |k| is the length of the attention vector). A normalized attentional feature is defined as the ratio of the raw feature value (defined in Section 4) to its dummy value.

Control features. Although we are most interested in surprisal and attentional features as predictors of translation difficulty, other simple features may also predict difficulty. In particular, longer segments, low-frequency segments, and segments towards the beginning of a sentence might be systematically more difficult than shorter segments, high-frequency segments, and segments towards the end of a sentence. We therefore include segment length, average unigram frequency⁸ (log scaled) and average position quantile as control features in all models, where both averages are computed over all tokens belonging to a segment.

Linear models. Following previous studies, we use linear models to evaluate the predictive power of both surprisal and attentional features. To pre-

dict translation difficulty for all languages, we use a mixed model that includes language pair and participant id as random effects. In addition, we fit individual linear regression models for the four language pairs (en \rightarrow da, en \rightarrow de, en \rightarrow hi, and en \rightarrow zh) for which we have most data.

5.2 Log-likelihood delta as an estimation of predictive power

Following previous psycholinguistic studies (Goodkind and Bicknell, 2018; Kuribayashi et al., 2021; Wilcox et al., 2020, 2023; De Varda and Marelli, 2023) we evaluate our models using log-likelihood of each sample in the held-out data. To assess the predictive power of a feature, we train a model with the feature of interest in addition to all control features, and compare against a baseline model which includes only the control features. The contribution of the predictor feature is then measured as the difference in loglikelihood of the held-out test data (Δ llh) between the two models. A positive Δ llh indicates added predictive power from the feature relative to the baseline model, whereas $\Delta llh < 0$ means that we have no evidence for the effect of the feature on reading and production times.⁹ Like Wilcox et al. (2023), we test if $\Delta llh > 0$ is significant across

⁸https://pypi.org/project/wordfreq/

⁹Wilcox et al. (2023) point out that Δ llh may be ≤ 0 because of overfitting, or because the relationship between the predictor feature and the target variable is not adequately captured by the model class used (in our case, linear models).

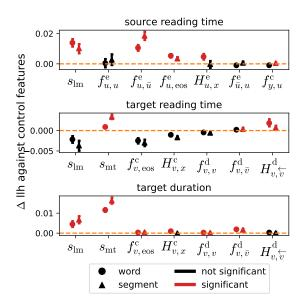


Figure 2: Δ llh plotted against control features. 95% confidence intervals are estimated based on the 10 cross-validation folds.

held-out samples with a paired permutation test.¹⁰

6 Results

6.1 Surprisal and attentional features

Figure 2 shows Δ llh of surprisal predictors and attentional features at both word and segment levels. Data points shown in red indicate predictors that are statistically significant (p < .05) relative to the baseline model. When fitted on all language pairs, $s_{\rm lm}$ is a significant predictor of source text reading time and target production duration, but not target reading time. On the target side, $s_{\rm mt}$ is the best overall predictor of difficulty. Target reading time has fewer significant predictors than does target production duration, and therefore appears to be harder to predict. From here on, we restrict our analyses to features that are significant at at least one of the two segmentation levels.

Figure 3 shows analogous results for four individual language pairs. Surprisal features $s_{\rm lm}$ and $s_{\rm mt}$ remain strong predictors for reading time and target production duration in general. Among the attentional features, $f_{u,\bar{u}}^{\rm e}$ and $H_{u,x}^{\rm e}$ most consistently predict source reading time across language pairs and segmentation levels. However, the predictions of target reading time and duration by attentional features are less consistent — despite predicting en \rightarrow da target difficulty, most attentional features fail to contribute in other language pairs. One possible reason is that these features overfit to small samples of individual language pairs, compared to a mixed model that is fitted on a much larger data set including all language pairs.

6.2 Attention is supplementary to $s_{\rm lm}$ and $s_{\rm mt}$

Our results so far confirm that both $s_{\rm lm}$ and $s_{\rm mt}$ individually predict translation difficulty, whereas attentional features on their own are less consistent. We next ask if the attentional features that proved significant in Section 6.1 provide supplementary predictive power when combined with $s_{\rm lm}$ and $s_{\rm mt}$. To predict source reading time, we train models that include control features, $s_{\rm lm}$ and one attentional feature. For target difficulty, the models are trained with control features, $s_{\rm mt}$ and an attentional feature. We then calculate two variants of Δ llh for these models; the first compares against the baseline model, and the second compares against a model that is trained on control features and either $s_{\rm lm}$ or $s_{\rm mt}$.

We repeat the same significance tests as before, and the results are shown in Figure 4. For the entire data set (top row of Figure 4), models with the addition of individual attentional features predict translation difficulty better than those trained with surprisal and control features only (except $H_{v,x}^c$). Again, however, these results are weaker for individual language pairs.

6.3 Predictor coefficients

Thus far we have only demonstrated the predictive power of surprisal and attentional features. To enable conclusions about the nature of the relationship between individual features and translation difficulty, Figure 5 shows average mixed model coefficients over data folds. The coefficients plotted support conclusions about the direction and effect size of the relationship between each predictor and translation difficulty, but the bar heights may not reflect predictive power, which has been indicated previously by $\Delta llh.^{11}$ In general, segments are more difficult when they are longer and occur earlier in the sequence. Rare words in general take longer to read and produce, as our baseline models consistently converge to negative coefficients for frequency (not shown in the figure). However,

¹⁰Our test uses 1000 random permutations.

¹¹We tested for collinearity by calculating variance inflation factors (VIF) for each set of features. The highest VIF is 2.2, which is below the thresholds (2.5/3) recommended by Szmrecsanyi (2006) and Zuur et al. (2010).

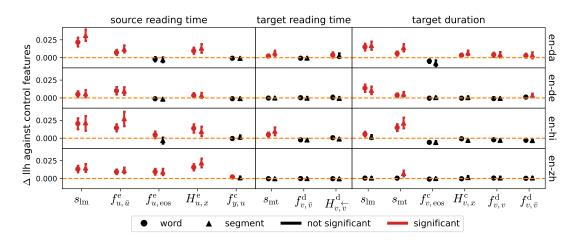


Figure 3: Δ llh by language pairs with features that are significant for at least one of the word and segment levels in Figure 2.

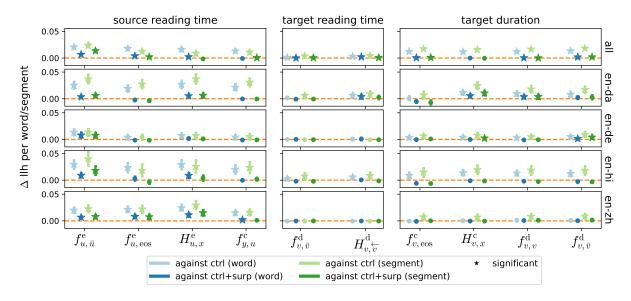


Figure 4: Δ llh with one feature in addition to $s_{\rm lm}/s_{\rm mt}$ and control features in training. Light and dark colored stars indicate Δ llh to be significantly above zero when compared against control features and control features with surprisal respectively. For example, $f_{v,eos}^{\rm c}$ significantly contributes in addition to $s_{\rm mt}$ in predicting target duration at both word and segment levels, but $H_{v,x}^{\rm c}$ does not contribute predictive power beyond $s_{\rm mt}$.

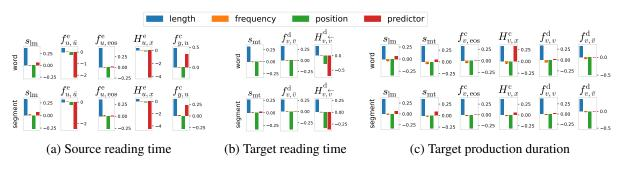


Figure 5: Predictor coefficients for linear models that include all three control features (length, frequency, position) along with one additional predictor (either surprisal or an attentional feature). Confidence intervals are plotted but are hard to see because they are so narrow.

with the addition of surprisal and attentional features, the frequency effect for rare source words is reversed, whereas rare targets still require more attention and take longer to produce. As expected, increases in $s_{\rm lm}$ and $s_{\rm mt}$ are associated with increased reading time and production duration.

On the source side, the coefficents related to encoder self-attention indicate that harder-totranslate source texts direct less attention to context and more to eos, which reduces their entropy. Difficult source words are also singled out as important by having more incoming cross-attention from the target sequence.

On the target side, harder translations tend to show slight increases in cross-attention to source eos, and show more diffuse attention across the source sequence.¹² Our results thus support Dankers et al. (2022)'s claim that paraphrases show increased attention to eos and take longer to produce than literal translations.

Figures 5b and 5c also suggest that harder translations have more informative decoder attention, and direct more attention to themselves and the context. These results imply reduced attention to bos, the initial token of a translation sequence that conveys the target language to the NLLB model.

7 Discussion

Section 6.1 showed that monolingual surprisal predicts source reading time, but that translation surprisal is a more consistent predictor of target reading time and production duration. On its own, NMT attention also predicts translation difficulty to some degree, but the most accurate predictions are achieved by combining surprisal and attentional features.

7.1 Psycholinguistic implications

Our results support previous findings that surprisal predicts translation difficulty (Wei, 2022; Teich et al., 2020; Carl, 2021a). Surprisal has several justifications as a cognitive difficulty metric (Levy, 2013; Futrell and Hahn, 2022), and one approach interprets surprisal as a measure of a shift in cognitive resource allocation. On this account, higher translation surprisal indicates that more effort is needed to shift cognitive resources to the word ultimately selected (Wei, 2022). Teich et al. (2020) suggests that translators aim for translations that are both faithful to the source $(p_{\rm mt}(t|s))$ is high) and fluent $(p_{\rm lm}(t))$ is high). These goals do not always align, and capture two different translation strategies — literal translation optimizes MT probability at the expense of LM probability, whereas figurative translation prioritizes the latter. Although increases in $s_{\rm lm}$ and $s_{\rm mt}$ both predict increased target difficulty, our data reveals that these predictors have a weak but significant negative correlation (p < .001) at both token ($\rho = -.053$) and segment ($\rho = -.079$) levels. We therefore find quantitative support for a trade-off between fidelity and fluency (Müller et al., 2020).

7.2 Translatability by parts of speech

To gain more insight into the aspects of translation difficulty captured by surprisal and attention, we analyzed human difficulty and model predictions for different parts of speech. All results that follow are based on a subset of studies that use the same source texts, *multiLing*, a small sample of news articles and sociological texts in English.¹³ We break down the difficulty of these English words by their part-of-speech (POS) tags, which are available in the corpus.¹⁴

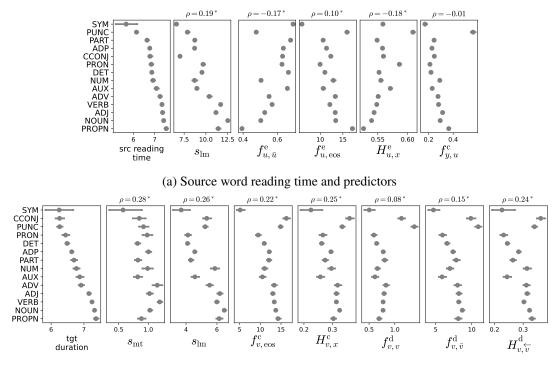
Figure 6a shows reading time, $s_{\rm lm}$ and attentional features of words grouped by their POS tags. Compared to function words, open-class words, such as proper nouns, nouns and adjectives, are the most difficult to translate and have higher surprisal. These words also direct more attention to eos and less to the context, and attract more cross-attention from the translated sequence.

For target difficulty, the distinction between open-class and function words is also evident in Figure 6b. For each source word, translation duration is defined as the duration of the target segment aligned with the source word divided by the number of alignments between the target segment and the source sentence. Translations of coordinating conjunctions and punctuation stand out as among the easiest by humans, but are surprising for the LM and difficult for NMT. One possible reason is that conjunctions can be cross-linguistically ambiguous (Li et al., 2014; Gromann and Declerck, 2014; Novák and Novák, 2022). For example, English "but" and "and" have been shown to af-

¹²Mean coefficients of $f_{v,eos}^c$ for token and segment are .001 and .002 respectively.

¹³Studies included from multiLing corpus are RUC17, ENJA15, NJ12, STC17, SG12, ENDU20 and BML12.

¹⁴POS tags are predictions of NLTK tagger converted to universal POS tags.



(b) Average translation duration and predictors

Figure 6: Values are grouped by part-of-speech tags based on the multiLing corpus, and are sorted in order of difficulty. Compared to function wor ds, open-class words take longer to read and translate. Pearson correlations with translation difficulty (leftmost panel) are shown at the top of the predictor panels, and '*' indicates statistical significance (p < .001).

fect NMT fluency (Popović and Castilho, 2019; Popović, 2019). For punctuation, He et al. (2019) demonstrate that the importance of these tokens in NMT can vary by language pairs; for example, translation to Japanese often relies on punctuation to demarcate coherent groups, which is useful for syntactic reordering.

8 Conclusion

Our results support the prevailing view that current NLP models, including LM and NMT align partially with human language usage and are predictive of language processing complexity. We evaluated surprisal and NMT attention as predictors of human translation difficulty, and found that both factors predict reading times and production duration. Previous work provides some evidence that surprisal and NMT attention capture important aspects of translation difficulty, and our work strengthens this conclusion by estimating surprisal based on state-of-the-art models and analyzing data based on 13 language pairs and hundreds of human translators.

Although the attentional features we consider are empirically successful and grounded in prior literature, they are not without limitations. These features are relatively simple and combining attention weights in more sophisticated ways may allow stronger predictions of human translation difficulty. A more theoretically-motivated approach that builds on recent studies of the interpretability of attention distributions (Vashishth et al., 2019; Zhang et al., 2021; Madsen et al., 2022) is worth exploring to develop more fine-grained predictors of translation processing.

To work with as much data as possible, we focused primarily on analyses that combine data from all 13 language pairs, but analyzing translation challenges in individual language pairs is a high priority for future work. A possible next step is an analysis exploring whether the predictors considered here are sensitive to constructions in specific languages that are known sources of processing difficulty (Campbell, 1999; Vanroy, 2021). Factors such as surprisal and attentional flow are appealing in part because their generality makes them broadly applicable across languages, but understanding the idiosyncratic ways in which each pair of languages poses translation challenges is equally important.

References

- Roee Aharoni, Melvin Johnson, and Orhan Firat. 2019. Massively multilingual neural machine translation. In *Proceedings of the 2019 Conference of the North American Chapter of the Association for Computational Linguistics: Human Language Technologies, Volume 1 (Long and Short Papers)*, pages 3874–3884.
- Tamer Alkhouli, Gabriel Bretschner, and Hermann Ney. 2018. On the alignment problem in multi-head attention-based neural machine translation. In *Proceedings of the Third Conference on Machine Translation: Research Papers*, pages 177–185.
- Fabio Alves and José Luiz Gonçalves. 2013. Investigating the conceptual-procedural distinction in the translation process: A relevancetheoretic analysis of micro and macro translation units. *Target. International Journal of Translation Studies*, 25(1):107–124.
- Laura Winther Balling, Kristian Tangsgaard Hvelplund, and Annette C Sjørup. 2014. Evidence of parallel processing during translation. *Meta*, 59(2):234–259.
- Jesús Calvillo, Le Fang, Jeremy Cole, and David Reitter. 2020. Surprisal predicts code-switching in Chinese-English bilingual text. In *Proceedings of the 2020 Conference on Empirical Methods in Natural Language Processing (EMNLP)*, pages 4029–4039.
- Stuart Campbell. 1999. A cognitive approach to source text difficulty in translation. *Target. International Journal of Translation Studies*, 11(1):33–63.
- Michael Carl. 2012. The CRITT TPR-DB 1.0: A database for empirical human translation process research. In *Workshop on Post-Editing Technology and Practice*.
- Michael Carl. 2021a. Information and entropy measures of rendered literal translation. *Explorations in empirical translation process research*, pages 113–140.
- Michael Carl. 2021b. Translation norms, translation behavior, and continuous vector space models. In *Explorations in Empirical Translation Process Research*, pages 357–388. Springer.

- Michael Carl, Akiko Aizawa, and Masaru Yamada. 2016a. English-to-Japanese translation vs. dictation vs. post-editing: Comparing translation modes in a multilingual setting. In *Proceedings of the Tenth International Conference on Language Resources and Evaluation* (*LREC*'16), pages 4024–4031.
- Michael Carl and M Cristina Toledo Báez. 2019. Machine translation errors and the translation process: A study across different languages. *Journal of Specialised Translation*, 31:107– 132.
- Michael Carl, Moritz Schaeffer, and Srinivas Bangalore. 2016b. The CRITT translation process research database. In *New directions in empirical translation process research*, pages 13–54. Springer.
- Michael Carl and Moritz Jonas Schaeffer. 2017. Why translation is difficult: A corpus-based study of non-literality in post-editing and from-scratch translation. *HERMES-Journal of Language and Communication in Business*, (56):43–57.
- Robert Chen, Roger Levy, and Tiwalayo Eisape. 2021. On factors influencing typing time: Insights from a viral online typing game. In *Proceedings of the Annual Meeting of the Cognitive Science Society*, volume 43.
- Uriel Cohen-Priva and Dan Jurafsky. 2008. Phone information content influences phone duration. In *Conference on prosody and language processing*.
- Marta R Costa-jussà, James Cross, Onur Çelebi, Maha Elbayad, Kenneth Heafield, Kevin Heffernan, Elahe Kalbassi, Janice Lam, Daniel Licht, Jean Maillard, et al. 2022. No language left behind: Scaling human-centered machine translation. *arXiv preprint arXiv:2207.04672*.
- Raj Dabre and Atsushi Fujita. 2019. Recurrent stacking of layers for compact neural machine translation models. In *Proceedings of the AAAI Conference on Artificial Intelligence*, volume 33, pages 6292–6299.
- Samvit Dammalapati, Rajakrishnan Rajkumar, and Sumeet Agarwal. 2019. Expectation and locality effects in the prediction of disfluent

fillers and repairs in English speech. In *Proceedings of the 2019 conference of the North American Chapter of the association for computational linguistics: Student research work-shop*, pages 103–109.

- Samvit Dammalapati, Rajakrishnan Rajkumar, and Sumeet Agarwal. 2021. Effects of duration, locality, and surprisal in speech disfluency prediction in English spontaneous speech. In *Proceedings of the Society for Computation in Linguistics 2021*, pages 91–101.
- Verna Dankers, Christopher Lucas, and Ivan Titov. 2022. Can transformer be too compositional? Analysing idiom processing in neural machine translation. In Proceedings of the 60th Annual Meeting of the Association for Computational Linguistics (Volume 1: Long Papers), pages 3608–3626.
- Andrea De Varda and Marco Marelli. 2023. Scaling in cognitive modelling: A multilingual approach to human reading times. In *Proceedings* of the 61st Annual Meeting of the Association for Computational Linguistics (Volume 2: Short Papers), pages 139–149.
- Silvana Deilen, Ekaterina Lapshinova-Koltunski, and Michael Carl. 2023. Cognitive aspects of compound translation: Insights into the relation between implicitation and semantic complexity from a translation process perspective. *Available at SSRN 4375757*.
- Vera Demberg, Asad Sayeed, Philip Gorinski, and Nikolaos Engonopoulos. 2012. Syntactic surprisal affects spoken word duration in conversational contexts. In *Proceedings of the 2012 joint conference on empirical methods in natural language processing and computational natural language learning*, pages 356–367.
- Barbara Dragsted. 2010. Coordination of reading and writing processes in translation: An eye on uncharted territory. In *Translation and Cognition*, pages 41–62. John Benjamins Publishing Company.
- Richard Futrell and Michael Hahn. 2022. Information theory as a bridge between language function and language form. *Frontiers in Communication*, 7:657725.

- Adam Goodkind and Klinton Bicknell. 2018. Predictive power of word surprisal for reading times is a linear function of language model quality. In *Proceedings of the 8th workshop on cognitive modeling and computational linguistics (CMCL 2018)*, pages 10–18.
- Dagmar Gromann and Thierry Declerck. 2014. A cross-lingual correcting and completive method for multilingual ontology labels. *Towards the multilingual semantic web: Principles, methods and applications*, pages 227–242.
- John Hale. 2001. A probabilistic Earley parser as a psycholinguistic model. In *Second meeting of the north american chapter of the association for computational linguistics*.
- John Hale. 2003. The information conveyed by words in sentences. *Journal of psycholinguistic research*, 32:101–123.
- Shilin He, Zhaopeng Tu, Xing Wang, Longyue Wang, Michael Lyu, and Shuming Shi. 2019. Towards understanding neural machine translation with word importance. In Proceedings of the 2019 Conference on Empirical Methods in Natural Language Processing and the 9th International Joint Conference on Natural Language Processing (EMNLP-IJCNLP), pages 953–962.
- Kristian Tangsgaard Hvelplund Jensen, Annette C Sjørup, and Laura Winther Balling. 2009. Effects of 11 syntax on 12 translation. *Copenhagen Studies in Language*, 38:319–336.
- Dan Jurafsky. 2003. Probabilistic modeling in psycholinguistics: Linguistic comprehension and production. *Probabilistic linguistics*, 21:1– 30.
- Beata Beigman Klebanov, Michael Suhan, Zuowei Wang, and Tenaha O'Reilly. 2023. A dynamic model of lexical experience for tracking of oral reading fluency. In *Proceedings of the* 18th Workshop on Innovative Use of NLP for Building Educational Applications (BEA 2023), pages 567–575.
- Sneha Kudugunta, Ankur Bapna, Isaac Caswell, and Orhan Firat. 2019. Investigating multilingual NMT representations at scale. In Proceedings of the 2019 Conference on Empirical Methods in Natural Language Processing and

the 9th International Joint Conference on Natural Language Processing (EMNLP-IJCNLP), pages 1565–1575.

- Manoj Kumar, Ariel Goldstein, Sebastian Michelmann, Jeffrey M Zacks, Uri Hasson, and Kenneth A Norman. Bayesian surprise predicts human event segmentation in story listening.
- Tatsuki Kuribayashi, Yohei Oseki, Takumi Ito, Ryo Yoshida, Masayuki Asahara, and Kentaro Inui. 2021. Lower perplexity is not always human-like. In Proceedings of the 59th Annual Meeting of the Association for Computational Linguistics and the 11th International Joint Conference on Natural Language Processing (Volume 1: Long Papers), pages 5203– 5217.
- Roger Levy. 2008. Expectation-based syntactic comprehension. *Cognition*, 106(3):1126–1177.
- Roger Levy. 2013. Memory and surprisal in human sentence comprehension. In R. P. G. van Gompel, editor, *Sentence processing*, pages 78– 114. Psychology Press Hove, UK.
- Roger Levy and T Florian Jaeger. 2006. Speakers optimize information density through syntactic reduction. In *Proceedings of the 19th International Conference on Neural Information Processing Systems*, pages 849–856.
- Junyi Jessy Li, Marine Carpuat, and Ani Nenkova. 2014. Cross-lingual discourse relation analysis: A corpus study and a semi-supervised classification system. In Proceedings of COL-ING 2014, the 25th International Conference on Computational Linguistics: Technical Papers, pages 577–587.
- Xintong Li, Guanlin Li, Lemao Liu, Max Meng, and Shuming Shi. 2019. On the word alignment from neural machine translation. In *Proceedings of the 57th Annual Meeting of the Association for Computational Linguistics*, pages 1293–1303.
- Tal Linzen and T Florian Jaeger. 2016. Uncertainty and expectation in sentence processing: Evidence from subcategorization distributions. *Cognitive science*, 40(6):1382–1411.
- Matthew W Lowder, Wonil Choi, Fernanda Ferreira, and John M Henderson. 2018. Lexical

predictability during natural reading: Effects of surprisal and entropy reduction. *Cognitive Science*, 42(4):1166–1183.

- Yu Lu, Jiali Zeng, Jiajun Zhang, Shuangzhi Wu, and Mu Li. 2021. Attention calibration for transformer in neural machine translation. In Proceedings of the 59th Annual Meeting of the Association for Computational Linguistics and the 11th International Joint Conference on Natural Language Processing (Volume 1: Long Papers), pages 1288–1298.
- Pedro Macizo and M Teresa Bajo. 2004. When translation makes the difference: Sentence processing in reading and translation. *Psicológica*, 25(2):181–205.
- Pedro Macizo and M Teresa Bajo. 2006. Reading for repetition and reading for translation: Do they involve the same processes? *Cognition*, 99(1):1–34.
- Andreas Madsen, Siva Reddy, and Sarath Chandar. 2022. Post-hoc interpretability for neural nlp: A survey. *ACM Computing Surveys*, 55(8):1–42.
- Zofia Malisz, Erika Brandt, Bernd Möbius, Yoon Mi Oh, and Bistra Andreeva. 2018. Dimensions of segmental variability: Interaction of prosody and surprisal in six languages. *Frontiers in Communication*, 3:25.
- Roman Matasov. 2017. Nuremberg: the trial of six million words. https://aiic.org/ document/995/.
- Clara Meister, Tiago Pimentel, Patrick Haller, Lena Jäger, Ryan Cotterell, and Roger Levy. 2021. Revisiting the uniform information density hypothesis. In *Proceedings of the 2021 Conference on Empirical Methods in Natural Language Processing*, pages 963–980.
- Bartolomé Mesa-Lao. 2014. Gaze behaviour on source texts: An exploratory study comparing translation and post-editing. In *Post-editing of machine translation: Processes and applications*, pages 219–245. Cambridge Scholars Publishing.
- Haitao Mi, Baskaran Sankaran, Zhiguo Wang, and Abe Ittycheriah. 2016. Coverage embedding

models for neural machine translation. In *Proceedings of the 2016 Conference on Empirical Methods in Natural Language Processing*, pages 955–960.

- Irene Fernandez Monsalve, Stefan L Frank, and Gabriella Vigliocco. 2012. Lexical surprisal as a general predictor of reading time. In *Proceedings of the 13th Conference of the European Chapter of the Association for Computational Linguistics*, pages 398–408.
- Mathias Müller, Annette Rios, and Rico Sennrich. 2020. Domain robustness in neural machine translation. In *Proceedings of the 14th Conference of the Association for Machine Translation in the Americas (Volume 1: Research Track)*, pages 151–164, Virtual. Association for Machine Translation in the Americas.
- Jean Nitzke. 2019. Problem solving activities in post-editing and translation from scratch: A multi-method study. Language Science Press.
- Attila Novák and Borbála Novák. 2022. Crosslingual transfer of knowledge in distributional language models: Experiments in Hungarian. *Acta Linguistica Academica*, 69(4):405–449.
- Byung-Doh Oh and William Schuler. 2022. Entropy-and distance-based predictors from GPT-2 attention patterns predict reading times over and above GPT-2 surprisal. In *Proceedings of the 2022 Conference on Empirical Methods in Natural Language Processing*, pages 9324– 9334.
- Tiago Pimentel, Clara Meister, Elizabeth Salesky, Simone Teufel, Damián Blasi, and Ryan Cotterell. 2021. A surprisal-duration trade-off across and within the world's languages. In Proceedings of the 2021 Conference on Empirical Methods in Natural Language Processing, pages 949–962.
- Dagmara Płońska. 2016. Problems of literality in french-polish translations of a newspaper article. *New directions in empirical translation process research: exploring the CRITT TPR-DB*, pages 279–291.
- Maja Popović. 2019. Evaluating conjunction disambiguation on English-to-German and

French-to-German WMT 2019 translation hypotheses. In *Proceedings of the Fourth Conference on Machine Translation (Volume 2: Shared Task Papers, Day 1)*, pages 464–469.

- Maja Popović and Sheila Castilho. 2019. Are ambiguous conjunctions problematic for machine translation? In *Proceedings of the International Conference on Recent Advances in Natural Language Processing (RANLP 2019)*, pages 959–966.
- Ana Rojo. 2015. Translation meets cognitive science: The imprint of translation on cognitive processing. *Multilingua*, 34(6):721–746.
- Andrea G Russo, Maria De Martino, Annibale Elia, Francesco Di Salle, and Fabrizio Esposito. 2022. Negative correlation between wordlevel surprisal and intersubject neural synchronization during narrative listening. *Cortex*, 155:132–149.
- Andrea G Russo, Maria De Martino, Azzurra Mancuso, Giorgio Iaconetta, Renzo Manara, Annibale Elia, Alessandro Laudanna, Francesco Di Salle, and Fabrizio Esposito. 2020. Semantics-weighted lexical surprisal modeling of naturalistic functional MRI timeseries during spoken narrative listening. *Neuroimage*, 222:117281.
- Soo Hyun Ryu and Richard L Lewis. 2021. Accounting for agreement phenomena in sentence comprehension with transformer language models: Effects of similarity-based interference on surprisal and attention. In *Proceedings of the Workshop on Cognitive Modeling and Computational Linguistics*, pages 61–71.
- Moritz Schaeffer and Michael Carl. 2014. Measuring the cognitive effort of literal translation processes. In *Proceedings of the EACL 2014 Workshop on Humans and Computer-assisted Translation*, pages 29–37.
- Márcia Schmaltz, Igor AL da Silva, Adriana Pagano, Fabio Alves, Ana Luísa V Leal, Derek F Wong, Lidia S Chao, and Paulo Quaresma. 2016. Cohesive relations in text comprehension and production: An exploratory study comparing translation and post-editing.

New Directions in Empirical Translation Process Research: Exploring the CRITT TPR-DB, pages 239–263.

- Cory Shain, Clara Meister, Tiago Pimentel, Ryan Cotterell, and Roger P Levy. 2022. Large-scale evidence for logarithmic effects of word predictability on reading time.
- Oleh Shliazhko, Alena Fenogenova, Maria Tikhonova, Vladislav Mikhailov, Anastasia Kozlova, and Tatiana Shavrina. 2022. mGPT: Few-Shot Learners Go Multilingual.
- Gregory M Shreve and Isabel Lacruz. 2017. Aspects of a cognitive model of translation. *The Handbook of Translation and Cognition*, pages 127–143.
- Gregory M Shreve, Christina Schäffner, Joseph H Danks, and Jennifer Griffin. 1993. Is there a special kind of "reading" for translation? An empirical investigation of reading in the translation process. *Target*, 5(1):21–41.
- Annette Camilla Sjørup. 2013. *Cognitive effort in metaphor translation: An eye-tracking and key-logging study*. Frederiksberg: Copenhagen Business School (CBS).
- Nathaniel J Smith and Roger Levy. 2013. The effect of word predictability on reading time is logarithmic. *Cognition*, 128(3):302–319.
- Sanjun Sun. 2015. Measuring translation difficulty: Theoretical and methodological considerations. *Across languages and cultures*, 16(1):29–54.
- Benedikt Szmrecsanyi. 2006. Morphosyntactic persistence in spoken English: A corpus study at the intersection of variationist sociolinguistics, psycholinguistics, and discourse analysis. Mouton de Gruyter.
- Gongbo Tang, Rico Sennrich, and Joakim Nivre. 2019. Encoders help you disambiguate word senses in neural machine translation. In Proceedings of the 2019 Conference on Empirical Methods in Natural Language Processing and the 9th International Joint Conference on Natural Language Processing (EMNLP-IJCNLP), pages 1429–1435.

- Elke Teich, José Martínez Martínez, and Alina Karakanta. 2020. Translation, information theory and cognition. *The Routledge Handbook of Translation and Cognition*, pages 9781315178127–24.
- Zhaopeng Tu, Zhengdong Lu, Yang Liu, Xiaohua Liu, and Hang Li. 2016. Modeling coverage for neural machine translation. In *Proceedings of the 54th Annual Meeting of the Association for Computational Linguistics (Volume 1: Long Papers)*, pages 76–85.
- Bram Vanroy. 2021. *Syntactic difficulties in translation*. Ph.D. thesis, Ghent University.
- Bram Vanroy, Orphée De Clercq, and Lieve Macken. 2019. Correlating process and product data to get an insight into translation difficulty. *Perspectives: Studies in Translation Theory and Practice*, 27(6):924–941.
- Shikhar Vashishth, Shyam Upadhyay, Gaurav Singh Tomar, and Manaal Faruqui. 2019. Attention interpretability across NLP tasks. *arXiv preprint arXiv:1909.11218*.
- Lucas Nunes Vieira, Natalie Zelenka, Roy Youdale, Xiaochun Zhang, and Michael Carl. 2023. Translating science fiction in a CAT tool: Machine translation and segmentation settings. *Translation & Interpreting*, 15(1):216–235.
- Yuxiang Wei. 2022. Entropy as a measurement of cognitive load in translation. In *Proceedings of the 15th biennial conference of the Association for Machine Translation in the Americas (Workshop 1: Empirical Translation Process Research)*, pages 75–86.
- Ethan Wilcox, Tiago Pimentel, Clara Meister, Ryan Cotterell, and Roger P Levy. 2023. Testing the predictions of surprisal theory in 11 languages. *arXiv e-prints*, pages arXiv–2307.
- Ethan Wilcox, Pranali Vani, and Roger Levy. 2021. A targeted assessment of incremental processing in neural language models and humans. In Proceedings of the 59th Annual Meeting of the Association for Computational Linguistics and the 11th International Joint Conference on Natural Language Processing (Volume 1: Long Papers), pages 939–952.

- Ethan Gotlieb Wilcox, Jon Gauthier, Jennifer Hu, Peng Qian, and Roger Levy. 2020. On the predictive power of neural language models for human real-time comprehension behavior.
- Yilin Yang, Longyue Wang, Shuming Shi, Prasad Tadepalli, Stefan Lee, and Zhaopeng Tu. 2020. On the sub-layer functionalities of transformer decoder. In *Findings of the Association for Computational Linguistics: EMNLP 2020*, pages 4799–4811.
- Kayo Yin, Patrick Fernandes, Danish Pruthi, Aditi Chaudhary, André FT Martins, and Graham Neubig. 2021. Do context-aware translation models pay the right attention? In *Proceedings of the 59th Annual Meeting of the Association for Computational Linguistics and the 11th International Joint Conference on Natural Language Processing (Volume 1: Long Papers)*, pages 788–801.
- Chi-Lin Yu, Rachel Eggleston, Kehui Zhang, Nia Nickerson, Xin Sun, Rebecca A Marks, Xiaosu Hu, Jonathan R Brennan, Henry Wellman, and Ioulia Kovelman. 2023. Neural processing of children's theory of mind in a naturalistic storylistening paradigm.
- Shaolei Zhang and Yang Feng. 2021. Modeling concentrated cross-attention for neural machine translation with Gaussian mixture model. In *Findings of the Association for Computational Linguistics: EMNLP 2021*, pages 1401–1411.
- Yu Zhang, Peter Tiňo, Aleš Leonardis, and Ke Tang. 2021. A survey on neural network interpretability. *IEEE Transactions on Emerging Topics in Computational Intelligence*, 5(5):726–742.
- Alain F Zuur, Elena N Ieno, and Chris S Elphick. 2010. A protocol for data exploration to avoid common statistical problems. *Methods in ecology and evolution*, 1(1):3–14.