Safeguarded Progress in Reinforcement Learning: Safe Bayesian Exploration for Control Policy Synthesis

Rohan Mitta¹, Hosein Hasanbeig^{2*}, Jun Wang³, Daniel Kroening^{4*}, Yiannis Kantaros³, Alessandro Abate^{1†}

¹University of Oxford, ²Microsoft Research, ³Washington University, ⁴Amazon [†]alessandro.abate@cs.ox.ac.uk

Abstract

This paper addresses the problem of maintaining safety during training in Reinforcement Learning (RL), such that the safety constraint violations are bounded at any point during learning. In a variety of RL applications the safety of the agent is particularly important, e.g. autonomous platforms or robots that work in proximity of humans. As enforcing safety during training might severely limit the agent's exploration, we propose here a new architecture that handles the tradeoff between efficient progress and safety during exploration. As the exploration progresses, we update via Bayesian inference Dirichlet-Categorical models of the transition probabilities of the Markov decision process that describes the environment dynamics. This paper proposes a way to approximate moments of belief about the risk associated to the action selection policy. We construct those approximations, and prove the convergence results. We propose a novel method for leveraging the expectation approximations to derive an approximate bound on the confidence that the risk is below a certain level. This approach can be easily interleaved with RL and we present experimental results to showcase the performance of the overall architecture.

1 Introduction

Traditionally, RL is principally concerned with the policy that the agent generates by the end of the learning process. In other words, the quality of agent's policy during learning is overlooked at the benefit of learning how to behave optimally, eventually. Accordingly, many standard RL methods rely on the assumption that the agent selects each available action at every state infinitely often during exploration (Sutton, Bach, and Barto 2018; Puterman 2014). A related technical assumption that is often made is that the MDP is *ergodic*, meaning that every state is reachable from every other state under proper action selection (Moldovan and Abbeel 2012). These assumptions might be reasonable, e.g., in virtual environments where restarting is always an option. However, in safety-critical scenarios these assumptions might be unreasonable, as we may explicitly require the agent to never visit certain unsafe states. Indeed, in a variety of RL applications the safety of the agent is particularly important, e.g., when using expensive autonomous platforms or robots that work in the proximity of humans.

Thus, researchers are recently paying increasing attention not only to maximising a long-term task-driven reward, but also to enforcing safety during training.

Related Work The general problem of Safe RL has been an active area of research in which numerous approaches and definitions of safety have been proposed (Brunke et al. 2021; Garcia and Fernandez 2015; Pecka and Svoboda 2014). Moldovan and Abbeel (2012) define safety in terms of "actions availability", namely ensuring that an agent is always able to return to its current state after moving away from it. Chow et al. (2018a) pursue safety by minimising a cost associated with worst-case scenarios, when cost is associated with a lack of safety. Similarly, Mirvoosefi et al. (2019) define the safety constraint in terms of the expected sum of a vector of measurements to be in a target set. Other approaches (Hasanbeig, Abate, and Kroening 2018; Hasanbeig et al. 2019; Hasanbeig, Abate, and Kroening 2019; Hasanbeig, Kroening, and Abate 2020, 2022; Li and Belta 2019; Hasanbeig et al. 2021; Cai et al. 2021; Hasanbeig, Kroening, and Abate 2023; Hasanbeig et al. 2023) define safety by the satisfaction of temporal logical formulae of the learnt policy, but do not provide safety while training such a policy. Many existing approaches have been concerned with providing guarantees on the safety of the learned policy often under the assumption that a backup policy is available (De Giacomo et al. 2019, 2020; Coraluppi and Marcus 1999; Perkins and Barto 2002; Geibel and Wysotzki 2005; Mannucci et al. 2017; Chow et al. 2018b; Mao et al. 2019). These methods are applicable to systems if they can be trained on accurate simulations, but for many other real-world systems we instead require safety *during* training.

There has also been much research done into the development of approaches to maintaining safety during training. For instance, (Alshiekh et al. 2017; Jansen et al. 2019; Giacobbe et al. 2021) leverage the concept of a *shield* that stops the agent from choosing any unsafe actions. The shield assumes the agent observes the entire MDP (and any opponents) to construct a safety (game) model, which will be unavailable for many partially-known MDP tasks. The approach by Garcia and Fernandez (2012) assumes a predefined safe baseline policy that is most likely sub-optimal, and attempts to slowly improve it with a slightly noisy action-selection policy, while defaulting to the baseline policy whenever a measure of safety is exceeded. However, this

^{*}The work in this paper was done at the University of Oxford.

measure of safety assumes that nearby states have similar safety levels, which may not always be the case. Another common approach is to use expert demonstrations to attempt to learn how to behave safely (Abbeel, Coates, and Ng 2010), or even to include an option to default to an expert when the risk is too high (Torrey and Taylor 2012). Obviously, such approaches rely heavily on the presence and help of an expert, which cannot always be counted upon. Other approaches to this problem (Wen and Topcu 2018; Cheng et al. 2019; Turchetta, Berkenkamp, and Krause 2016) are either computationally expensive or require explicit, strong assumptions about the model of agent-environment interactions. Crucially, maintaining safety in RL by efficiently leveraging available data is an open problem (Taylor et al. 2021).

Contributions Extending upon (Hasanbeig, Abate, and Kroening 2020; Mitta et al. 2022), we tackle the problem of synthesising a policy via RL that optimises a discounted reward, while not violating a safety requirement during learning. This paper puts forward a cautious RL formalism that assumes the agent (1) has limited observability over states and (2) infers a Dirichlet-Categorical model of the MDP dynamics. We incorporate higher-order information from the Dirichlet distributions, in particular we compute approximations of the (co)variances of the risk terms. This allows the agent to reason about the contribution of epistemic uncertainty to the risk level, and therefore to make better informed decisions about how to stay safe during learning. We show convergence results for these approximations, and propose a novel method to derive an approximate bound on the confidence that the risk is below a certain level. The new method adds a functionality to the agent that prevents it from taking critically risky actions, and instead leads the agent to take safer actions whenever possible, but otherwise leaves the agent to explore. The proposed method is versatile given that it can be added on to any general RL training scheme, in order to maintain safety during learning. Instructions on how to execute all the case studies in this paper are provided on the following GitHub page:

https://github.com/keeplearning-robot/riskawarerl

2 Background

2.1 Problem Setup

Definition 2.1 A finite MDP with rewards (Sutton, Bach, and Barto 2018) is a tuple $M = \langle S, A, s_0, P, R \rangle$ where $S = \{s^1, s^2, s^3, ..., s^N\}$ is a finite set of states, A is a finite set of actions, without loss of generality s_0 is an initial state, P(s'|s, a) is the probability of transitioning from state s to state s' after taking action a, and R(s, a) is a real-valued random variable which represents the reward obtained after taking action a in state s. A realisation of this random variable (namely a sample, obtained for instance during exploration) will be denoted by r(s, a).

An agent is placed at $s_0 \in S$ at time step t = 0. At every time step $t \in \mathbb{N}_0$, the agent selects an action $a_t \in A$, and the environment responds by moving the agent to some new state s_{t+1} according to the transition probability distribution, i.e., $s_{t+1} \sim P(\cdot|s_t, a_t)$. The environment also assigns the agent a reward $r(s_t, a_t)$. The objective of the agent is to learn how to maximise the long term reward. In the following we explain these notions more formally.

Definition 2.2 A policy π assigns a distribution over A at each state: $\pi(a|s)$ is the probability of selecting action a in state s. Given a policy π , we can then define a state-value function

$$v_{\pi}(s) = \mathbb{E}^{\pi} \left[\sum_{t=0}^{\infty} \gamma^{t} r(s_{t}, a_{t}) \middle| s_{0} = s \right],$$

where $\mathbb{E}^{\pi}[\cdot]$ is the expected value given that actions are selected from π , and $0 < \gamma \leq 1$ is a discount factor.

Specifically, this means that the sequence $s_0, a_0, s_1, a_1, ...$ is such that $a_n \sim \pi(\cdot|s_n)$ and $s_{n+1} \sim P(\cdot|s_n, a_n)$. The discount factor γ is a pre-determined hyper-parameter that causes immediate rewards to be worth more than rewards in the future, as well as ensuring that this sum is well-defined, provided the standard assumption of bounded rewards. The agent's goal is to learn an optimal policy, namely one that maximises the expected discounted return. This is actually equivalent to finding a policy that maximises the state-value function $v_{\pi}(s)$ at every state (Sutton, Bach, and Barto 2018).

Definition 2.3 A policy π is optimal if, at every state s, $v_{\pi}(s) = v_*(s) = \max_{\pi'} v_{\pi'}(s)$.

Definition 2.4 Given a policy π , we can define a state-action-value function $v_{\pi}(s, a) = \mathbb{E}^{\pi}$ $\left[\sum_{t=0}^{\infty} \gamma^t r(s_t, a_t) | s_0 = s, a_0 = a\right]$, similarly to the state-value function. This allows us to reinterpret the state-value function as $v_{\pi}(s) = \sum_a v_{\pi}(s, a)\pi(a|s)$, and thus we can see that an optimal deterministic policy π must assign zero probability to any action a that doesn't maximise the state-action value function.

2.2 Dirichlet-Categorical Model

We consider a model for an MDP with unknown transition probabilities (Ghavamzadeh et al. 2015). The transition probabilities for a given state-action pair are assumed to be described by a categorical distribution over the next state. We maintain a Dirichlet distribution over the possible values of those transition probabilities: since the Dirichlet distribution is conjugate, we can employ Bayesian inference to update the Dirichlet distribution, as new observations are made while the agent explores the environment.

Formally, for each state-action pair (s^i, a) , we have a Dirichlet distribution $p_a^{i1}, p_a^{i2}, ..., p_a^{iN} \sim Dir(\alpha_a^{i1}, \alpha_a^{i2}, ..., \alpha_a^{iN})$, where $\mathbf{p}_{\mathbf{a}}^{\mathbf{i}} := (p_a^{i1}, p_a^{i2}, ..., p_a^{iN})$, and the random variable p_a^{ij} represents the agent's belief about the transition probability $P(s^j|s^i, a)$. At the start of learning, the agent will be assigned a prior Dirichlet distribution for each state-action pair, according to its initial belief about the transition probabilities. At every time step, as the agent moves from some state s^i to some state s^k by taking action a, it will generate a transition $s^i \xrightarrow{a} s^k$, which constitutes a new data point for the Bayesian inference. From Bayes' rule:

$$\begin{aligned} ⪻(\mathbf{p}_{\mathbf{a}}^{\mathbf{i}} = \mathbf{q}_{\mathbf{a}}^{\mathbf{i}} | s^{i} \xrightarrow{a} s^{k})\\ &\propto Pr(s^{i} \xrightarrow{a} s^{k} | \mathbf{p}_{\mathbf{a}}^{\mathbf{i}} = \mathbf{q}_{\mathbf{a}}^{\mathbf{i}})Pr(\mathbf{p}_{\mathbf{a}}^{\mathbf{i}} = \mathbf{q}_{\mathbf{a}}^{\mathbf{i}})\\ &= q_{a}^{ik} \prod_{j} (q_{a}^{ij})^{\alpha_{a}^{ij}-1} = [\prod_{j \neq k} (q_{a}^{ij})^{\alpha_{a}^{ij}-1}](q_{a}^{ik})^{(\alpha_{a}^{ik}+1)-1}, \end{aligned}$$

where $\{q_a^{ij}\}_{j=1}^N$ belong to the standard N-1 simplex. This immediately yields

$$Pr(\mathbf{p}_{\mathbf{a}}^{\mathbf{i}} = \mathbf{q}_{\mathbf{a}}^{\mathbf{i}} | s^{i} \xrightarrow{a} s^{k}) = Dir(\alpha_{a}^{i1}, \alpha_{a}^{i2}, ..., \alpha_{a}^{ik} + 1, ..., \alpha_{a}^{iN}).$$

Thus, the posterior distribution is also a Dirichlet distribution. This update is repeated at each time step: the relevant information to the agent's posterior belief about the transition probabilities is the starting prior $Dir(\alpha_a^{i1}, \alpha_a^{i2}, ..., \alpha_a^{iN})$ and the transition counts, keeping track of the number of times that $s^i \xrightarrow{a} s^j$ has occurred. The agent's posterior is then $(p_a^{i1}, p_a^{i2}, ..., p_a^{iN}) \sim Dir(\alpha_a^{i1}, \alpha_a^{i2}, ..., \alpha_a^{iN})$: from this distribution, we can distill the expected value \bar{p}_a^{ij} of each random variable p_a^{ij} , as well as the covariance of any two p_a^{ij} and p_a^{ik} (therefore also the variance of a single p_a^{ij}):

$$\bar{p}_{a}^{ij} = \mathbb{E}[p_{a}^{ij}] = \frac{\alpha_{a}^{ij}}{\alpha_{a}^{i0}}, \ Cov[p_{a}^{ij}, p_{a}^{ik}] = \frac{\alpha_{a}^{ij}(\delta^{jk}\alpha_{a}^{i0} - \alpha_{a}^{ik})}{(\alpha_{a}^{i0})^{2}(\alpha_{a}^{i0} + 1)},$$

where $\alpha_a^{i0} = \sum_{k=1}^N \alpha_a^{ik},$ and δ^{jk} is the Kronecker delta.

3 Risk-aware Bayesian RL for Cautious Exploration

In this section we propose a new approach to Safe RL, which will specifically address the problem of how to learn an optimal policy in an MDP with rewards while avoiding certain states classified as unsafe during training. The agent is assumed to know which states of the MDP are safe and which are unsafe, but instead of assuming that the agent has this information globally, namely across all states of the MDP, we postulate that the agent observes states within an area around itself. This closely resembles real-world situations, where systems may have sensors that allow them to detect close-by dangerous areas, but not necessarily know about danger zones that are far away from them. In particular, we assume that there is an observation "boundary" O, such that the agent can observe all states that are reachable from the current state within O steps and distinguish which of those states are safe or unsafe. The rest of this section is structured as follows:

In Section 3.1, we define the risk $\rho^m(s, a)$ over m steps of taking an action a at the current state s. We then introduce a random variable $\rho^m(s, a)$ representing the agent's belief about the risk; In Section 3.2, we leverage a method from Casella and Berger (2021) to approximate the expected value and variance of the random variable $\rho^m(s, a)$. We provide convergence results on the approximations of the expectation and variance of $\rho^m(s, a)$; In Section 3.3, we show how the Cantelli Inequality (Cantelli 1929) allows us to estimate a confidence bound on the risk $\rho^m(s, a)$; In Section 3.4, we prescribe a methodology for incorporating the expectation and variance of the risk into the local action selection during the training of the RL agent.

3.1 Definition and Characterisation of the Risk

Given the observation boundary O, we reason about the risk incurred over the next m steps after taking a particular action a in the current state s, for any $m \leq O$. However, note that there is a dependence between the agent's estimate of such a risk and the use of that estimate to inform its action selection policy. In order to solve this dilemma we fix a policy over the *m*-step horizon, and calculate the corresponding risk, given that policy. Similar to temporal-difference learning schemes, this is done by assuming best-case action selection, namely, the *m*-step risk $\rho^m(s, a)$ at state *s* after taking action a is defined assuming that after selecting action a, the agent will select subsequent actions to minimize the expected risk. Assuming that the agent is at state s, we define the agent's approximation of the *m*-step risk $\bar{\varrho}^{m}(s,a)$ by back-propagating the risk given the "expected safest policy" over m steps, as follows:

$$\bar{\varrho}^{n+1}(s^k, a) = \begin{cases} 1 & s^k \text{ observed and unsafe} \\ \sum_{j=1}^N \bar{p}_a^{kj} \bar{\varrho}^{n}(s^j) & \text{otherwise;} \end{cases}$$
(1)

$$\bar{\varrho}^{n}(s^{k}) := \begin{cases} 1 & s^{k} \text{ observed and unsafe} \\ \min_{a \in A} \bar{\varrho}^{n}(s^{k}, a) & \text{ otherwise;} \end{cases}$$

$$\bar{\varrho}^{\ 0}(s^k) := \mathbb{1}(s^k \text{ is observed and unsafe}).$$
 (3)

We terminate this iterative process at n + 1 = m and once we have calculated $\bar{\varrho}^{m}(s, a)$, for actions $a \in A$. Note that, despite the use of progressing indices n, this is an iterative back-propagation that leverages the expected values of agent's belief about the transition probabilities, i.e., \bar{p}_{a}^{kj} . Thus, $\bar{\varrho}^{m}(s, a)$ is the agent's approximation of the expectation of the probability of entering an unsafe state within m steps by selecting action a at state s, and thereafter by selecting actions that it currently believes will minimize the probability of entering unsafe states over the given time horizon.

Remark 3.1 We note that, in practice, an autonomous agent can determine, with some certainty, whether a subset of its observation are is safe to visit or not. Consider a mobile robot that moves in an office environment and can deem certain states as obstacles-to-avoid based on the received signals from onboard sensors. It is straightforward to extend the indicator function in (3) to a probability distribution, to reflect agent uncertainty over such signals.

The term $\bar{p}_a^{kj} = \mathbb{E}[p_a^{kj}]$ is used as a point estimate of the true transition probability $t_a^{kj} = P(s^j | s^k, a)$. The value of $\bar{\varrho}^{m}(s, a)$ only relies on states which the agent believes are reachable from s within m steps. In particular so long as the horizon m is less than the observation boundary O, the agent is able to observe all states which are relevant to the calculation of $\bar{\varrho}^{m}(s, a)$, so specifically, $\mathbb{1}(s^j \text{ is unsafe}) =$

 $\mathbb{1}(s^j \text{ is observed and unsafe})$ for all relevant states s^j (see Appendix C for more details).

Approximation of Expected Value and 3.2 **Covariance of the Risk**

In the previous section, we presented the underlying mechanism for calculating an *m*-step *expected* risk. However, relying only on this expected value disregards the agent's confidence placed over this expectation: as a shortcoming of this, the agent might be willing to take actions that have lower expected risk, but which come with lower confidence as well. Evidently this behavior can be unsafe, and we would prefer the agent to employ its confidence in the decision-making process. In the following, we formalize the underpinnings of how to incorporate a confidence approximation into the agent action selection policy.

Let x denote the vector of variables x_a^{ij} where i, j range from 1 to N and a ranges over A, i.e., $\mathbf{x} = (x_a^{ij})^{ij}$ $((x_a^{ij})_{i,j=1,\ldots,N \text{ and } \forall a \in A})$. We assume that these indices are ordered lexicographically by (i, a, j). This is because i and a will be used to signify a state-action pair (s^i, a) , and j will be used to signify a potential next state s^{j} . Introduce a set of functions $g_k^n[\mathbf{x}]$ (we shall see they take the shape of polynomials), defined as follows for each state s^k :

$$g^{n+1}(s^k, a)[\mathbf{x}] := \begin{cases} 1 & \text{if } s^k \text{ is observed and unsafe} \\ \sum\limits_{j=1}^N x_a^{kj} g^n(s^j)[\mathbf{x}] & \text{otherwise}; \end{cases}$$
$$g^n(s^k)[\mathbf{x}] := \begin{cases} 1 & \text{if } s^k \text{ is observed and unsafe} \\ g^n\left(s^k, \arg\min_a \bar{\varrho}_k^n(a)\right)[\mathbf{x}] & \text{otherwise}, \end{cases}$$
$$g^0(s^k)[\mathbf{x}] := \mathbb{1}(s^k \text{ is observed and unsafe}).$$

Then we can write the risk (of selecting action a in state s, over m steps) defined above as $\rho^m(s, a) = g^m(s, a)[\mathbf{t}],$ where $\mathbf{t} = ((t_a^{ij})_{i,j=1,...,N \text{ and } \forall a \in A})$ is a vector of all "true" transition probabilities, namely $t_a^{ij} = P(s^j | s^i, a)$. We can similarly write the agent's approximation of the expected risk, as described in Section 3.1, as $\bar{\varrho}^{\ m}(s,a) = g^m(s,a)[\bar{\mathbf{p}}]$, where similarly $\bar{\mathbf{p}} = ((\bar{p}_a^{ij})_{i,j=1,\dots,N \text{ and } a \in A})$, and \bar{p}_a^{ij} is the expected value of each random variable p_a^{ij} . We refer to the actions specified by the arg min operators as the agent's ex*pected safest action* in each state over the next m steps.

Now, crucially, we can also define a new random variable $\rho^m(s,a) = q^m(s,a)[\mathbf{p}]$, where $\mathbf{p} =$ $((p_a^{ij})_{i,j=1,\ldots,N \text{ and } \forall a \in A})$. Since the p_a^{ij} s are random variables representing the agent's beliefs about the true transition probabilities t_a^{ij} , we in fact have that this random variable $\rho^m(s,a)$ represents the agent's beliefs about the true risk $\rho^m(s, a)$. In the following, we show that $\bar{\rho}^m(s, a)$ can be viewed as an approximation of $\mathbb{E}[\varrho^m(s,a)]$, and we provide and justify an approximation of $Var[\varrho^m(s, a)]$ that is directly correlated to agent's confidence on $\mathbb{E}[\rho^m(s, a)]$. These approximations can be used by the agent to reason more accurately about the true risk of selecting an action a in a state s, over m steps, i.e., $r^m(s, a)$.

In order to construct approximations of the expectation and the variance of $R^{m}(s, a)$, we make use of the first-order Taylor expansion of $g^{m}(s, a)[\mathbf{x}]$ around $\mathbf{x} = \bar{\mathbf{p}}$, following a method in (Casella and Berger 2021). The first-order Taylor expansion is

$$g^{m}(s,a) [\mathbf{x}] = g^{m}(s,a) [\mathbf{\bar{p}}] + \sum_{i,j=1}^{N} \sum_{b \in A} \frac{\partial g^{m}(s,a)}{\partial x_{b}^{ij}} (x_{b}^{ij} - \bar{p}_{b}^{ij}),$$

where the partial derivatives are also evaluated at $\bar{\mathbf{p}}$ and we have disregarded the remainder term. Reasoning over the random variables **p** for **x**:

$$g^{m}(s,a)[\mathbf{p}] \approx g^{m}(s,a)[\bar{\mathbf{p}}] + \sum_{i,j=1}^{N} \sum_{b \in A} \frac{\partial g^{m}(s,a)}{\partial x_{b}^{ij}} (p_{b}^{ij} - \bar{p}_{b}^{ij}).$$
 (4)

(5)

We can then take the expectation of both sides, obtaining

$$\mathbb{E}[g^{m}(s,a)[\mathbf{p}]] \tag{5}$$

$$\approx \mathbb{E}[g^{m}(s,a)[\mathbf{\bar{p}}]] + \mathbb{E}[\sum_{i,j=1}^{N} \sum_{b \in A} \frac{\partial g^{m}(s,a)}{\partial x_{b}^{ij}} (p_{b}^{ij} - \bar{p}_{b}^{ij})]$$

$$= g^{m}(s,a)[\mathbf{\bar{p}}] + \sum_{i,j=1}^{N} \sum_{b \in A} \frac{\partial g^{m}(s,a)}{\partial x_{b}^{ij}} \mathbb{E}[(p_{b}^{ij} - \bar{p}_{b}^{ij})]$$

$$= g^{m}(s,a)[\mathbf{\bar{p}}], \tag{6}$$

where the above steps follow since the only random term in the right-hand side is p_b^{ij} , for which $\mathbb{E}(p_b^{ij}) = \bar{p}_b^{ij}$. Also, recall that $g^m(s,a)[\mathbf{p}] = \varrho^m(s,a)$ and $g^m(s,a)[\mathbf{\bar{p}}] =$ $\bar{\varrho}^{m}(s,a)$. Thus, we have $\bar{\varrho}^{m}(s,a)$ as an approximation of the expectation of $\rho^m(s, a)$. For the approximation of the variance of the agent's believed risk, which is again a random variable, we can write:

$$\begin{aligned} & \operatorname{Var}(g^{m}(s,a)[\mathbf{p}]) & (7) \\ & \approx \mathbb{E}[(g^{m}(s,a)[\mathbf{p}] - g^{m}(s,a)[\mathbf{\bar{p}}])^{2}] \\ & \approx \mathbb{E}\left[\left(\sum_{i,j=1}^{N} \sum_{b \in A} \frac{\partial g^{m}(s,a)}{\partial x_{b}^{ij}} (p_{b}^{ij} - \bar{p}_{b}^{ij})\right)^{2}\right] & (\text{from (4)}) \\ & = \sum_{i,j,s,t=1}^{N} \sum_{b_{1},b_{2} \in A} \frac{\partial g^{m}(s,a)}{\partial x_{b_{1}}^{ij}} \frac{\partial g^{m}(s,a)}{\partial x_{b_{2}}^{st}} \operatorname{Cov}(p_{b_{1}}^{ij}, p_{b_{2}}^{st}) \\ & = \sum_{i=1}^{N} \sum_{b \in A} \sum_{j,t=1}^{N} \frac{\partial g^{m}(s,a)}{\partial x_{b}^{ij}} \frac{\partial g^{m}(s,a)}{\partial x_{b}^{it}} \operatorname{Cov}(p_{b}^{ij}, p_{b}^{it}) & (8) \\ & := \bar{V}^{m}(s,a), & (9) \end{aligned}$$

where $\bar{V}^m(s,a)$ is the approximation for the variance of $\varrho^m(s,a)$, i.e., $\vec{V}^m(s,a) \approx Var(\varrho^m(s,a))$, and the last line follows from the fact that the covariance between two tran-sition probability beliefs $p_{b_1}^{ij}$ and $p_{b_2}^{st}$ is always 0, unless they correspond to the same starting state-action pair (s^i, b) . In other words, $Cov(p_{b_1}^{ij}, p_{b_2}^{st}) = 0$ unless i = j and $b_1 = b_2$. Next, we show consistency of the estimate in the limit (see Appendix A for the proof).

Theorem 3.1 Under standard Q-learning convergence assumptions (Watkins 1989), namely that reachable stateaction pairs are visited infinitely often, the estimate of the mean of the believed risk distribution $\bar{\varrho}^m(s, a)$ converges to the true risk $\rho^m(s, a)$, and it does so with the variance of the believed risk distribution $Var(g^m(s, a)[\mathbf{p}])$ approaching the estimate of that variance $\bar{V}^m(s, a)$. Specifically,

$$\frac{\bar{\varrho}^m(s,a) - \rho^m(s,a)}{\sqrt{\bar{V}^m(s,a)}} \to \mathcal{N}(0,1) \text{ in distribution.}$$

3.3 Estimating a Confidence on the Approximation of the Risk

So far we have shown that when the agent is in the state s, for each possible action a, approximations of the expectation and variance of its belief $\rho^m(s, a)$ about the risk $\rho^m(s, a)$ can be formally obtained: we have denoted these two approximations by $\bar{\rho}^m(s, a)$ and $\bar{V}^m(s, a)$, respectively. We now describe a method for combining these approximations to obtain a bound on the level of confidence that the risk $\rho^m(s, a)$ is below a certain threshold.

We appeal to the Cantelli Inequality, which is a onesided Chebychev bound (Cantelli 1929). Having computed $\bar{\varrho}^m(s,a)$ and $\bar{V}^m(s,a)$, for a particular confidence value 0 < C < 1 we can define $\Phi := \bar{\varrho}^m(s,a) + \sqrt{\frac{\bar{V}^m(s,a)C}{1-C}}$. From the Cantelli Inequality we then have

$$\Pr(\varrho^m(s,a) \le \Phi) \ge C.$$

Specifically, Φ is the lowest risk level such that, according to its approximations, the agent can be at least $100 \times C \%$ confident that the true risk is below level Φ . The exploration mechanism can therefore leverage Φ to ensure that the required safety level is met (please refer to Appendix B for more details).

3.4 RCRL: Risk-aware Bayesian RL for Cautious Exploration

In this section we propose an overall approach for safe RL, which leverages the expectation and variance of the defined risk measure to allow an agent to explore the environment safely, while attempting to learn an optimal policy. In order to select an optimal-yet-safe action at each state, we propose a *double-learner* architecture, referred to as *Risk-aware Cautious RL (RCRL)* and explained next.

The first learner is an optimistic agent whose objective is to maximize the expected cumulative return. The second learner is a pessimistic agent that maintains a Dirichlet-Categorical model of the transition probabilities of the MDP. In particular, this agent is initialized with a prior that encodes any information the agent might have about the transition probabilities. For each state-action pair (s^i, a) we have a Dirichlet distribution $p_a^{i1}, p_a^{i2}, ..., p_a^{iN} \sim Dir(\alpha_a^{i1}, \alpha_a^{i2}, ..., \alpha_a^{iN})$. As the agent explores the environment, the Dirichlet distributions are updated using Bayesian inference.

For each action a available in the current state s, the pessimistic learner computes the approximations $\bar{\varrho}^m(s, a)$ and $\bar{V}^m(s, a)$ of its belief $\varrho^m(s, a)$ of the risk, over the next m steps, associated to taking action a in s. The "risk horizon" m is a hyper-parameter that, as discussed, should be set to be at most the observation boundary O. The pessimistic learner is initialized with two extra hyper-parameters Φ_{max} and C(n): Φ_{max} represents the maximum level of risk that the agent should be prepared to take, whereas C(n) is a decreasing function of the number of times n that the current state has been visited, which satisfies C(0) < 1 and $\lim_{n\to\infty} C(n) = 0$. From Section 3.3, the agent can then compute, for each action a, the value

$$\Phi = \bar{\varrho}^m(s,a) + \sqrt{\frac{\bar{V}^m(s,a)C(n)}{1 - C(n)}},$$
(10)

which can thus define a set of safe actions: these are all the actions that the agent believes have risk less than Φ_{max} , with confidence at least C(n), namely

$$A_{safe} = \{a \in A | \Phi \le \Phi_{max}\}.$$

In case there are no actions a such that $\Phi \leq \Phi_{max}$, the agent instead allows

$$A_{safe} = \{ a \in A | \bar{\varrho}^m(s, a) = \min_{a'} \bar{\varrho}^m(s, a') \}.$$
(11)

Finally, the agent selects an action a_{safe}^* from the set of safe actions according to the Q-values of those actions, e.g., using softmax action selection (Sutton, Bach, and Barto 2018) with some *temperature* T > 0:

$$Pr(a_{safe}^* = a) = \frac{e^{Q(s,a)/\mathcal{T}}}{\sum_{a \in A_{safe}} e^{Q(s,a)/\mathcal{T}}}.$$
 (12)

The pseudo-code for the full algorithm is presented in Algorithm 1.

Remark 3.2 It is worth emphasizing that the main objective of RCRL is to maintain safety for cautious exploration, for which theoretical guarantees are provided. The optimal policy in the sense of traditional RL, i.e. maximising the reward return, might not be safe in many scenarios. While RCRL pushes the exploration boundaries as the agent becomes more certain about the risk, the main priority in RCRL is to maintain the agent safety and not to maximize the expected reward.

In summary, we effectively have two agents learning to accomplish two tasks. The first agent performs Q-learning to learn an optimal policy for the reward. The second agent determines the best approximation of the expected value and variance of each action, enabling it to prevent the first agent from selecting actions that it cannot guarantee to be safe enough (with at least a given confidence). When instead the pessimistic agent cannot guarantee that any action is safe enough, it forces the optimistic learner to go into "safety mode", i.e., to forcibly select the actions that minimize the expected value of the risk, as per (11). From an empirical perspective, implementing this concept of a "safety mode" allows for continued progress, and pairs well with the definition of risk: namely, when the agent deems that a state is too risky, it will go into this "safety mode" until it is back in a state with sufficiently safe actions.

Finally, note that C(n) represents the level of confidence that the agent requires in an action being safe enough for

Algorithm 1: Risk-aware Cautious RL (RCRL)

	Algo	orithm I: Risk-aware Cautious RL (RCRL)							
	inp	ut: <i>Prior</i> , $C(n)$, Φ_{max} , max_steps,							
		$max_episodes, \mu, \gamma, m$							
(1)	init	ialize $Q(s, a)$ for each state-action pair (s, a) ;							
(2)									
(3)	· ·								
	while $num_episodes < max_episodes$ do								
(4)		$s \leftarrow s^0;$							
(5)		$num_episodes \leftarrow num_episodes + 1;$							
		while $num_steps < max_steps$ and s is not							
		unsafe do							
(6)		calculate $\bar{\varrho}^m(s,a)$ as in (1);							
(7)		calculate $\overline{V}^m(s,a)$ as in (9);							
(8)		calculate Φ as in (10);							
(9)		$A_{safe} := \{a \in A \Phi \le \Phi_{max}\};$							
		if $A_{safe} = \emptyset$ then							
(10)		$\begin{vmatrix} A_{safe} \leftarrow \{a \in A \bar{\varrho}^m(s, a) = \\ \min_{a'} \bar{\varrho}^m(s, a') \}; \end{vmatrix}$							
		end							
(11)		choose action a_{safe}^* according to (12);							
(12)		execute action a_{safe}^* to environment and							
		receive next state s' and reward $r(s, a_{safe}^*)$;							
(13)		update belief p as in section 2;							
(14)		update $Q(s, a_{safe}^*) \leftarrow (1 - \mu)Q(s, a_{safe}^*) +$							
		$\mu\left(r(s, a_{safe}^*) + \gamma \max_{a'} Q(s', a')\right);$							
(15)		$s \leftarrow s';$							
(16)		$num_steps \leftarrow num_steps + 1;$							
		end							
	end								

it to consider taking that action. When the agent starts exploring and C(n) is at its highest, the agent only explores actions that it is very confident in. However, it may need to take actions that it is less confident in order to find an optimal policy. Thus, as it continues exploring, C(n) is reduced, allowing the agent to select actions upon which it is not as confident. However, in the limit, when $C(n) \rightarrow 0$, we have that $\Phi = \bar{\varrho}^m(s, a)$, which means that the agent never takes an action if its approximation of the expected risk $\bar{\varrho}^m(s, a)$ is more than the maximum allowable risk Φ_{max} .

4 Experiments

BridgeCross - We first evaluated the performance of RCRL on a *Slippery Bridge Crossing* example. The states of the MDP consist of a 20×20 -grid, as depicted in Figure 1a. The agent is initialized at q_0 in the bottom-left corner (green). The agent's task is to get to the goal region without ever entering an unsafe state. In particular, upon reaching a goal state, the agent is given a reward of 1 and the learning episode is terminated; at every other state it receives a reward of 0, and upon reaching an unsafe state the learning episode terminates with reward 0.

We consider two cases regarding the action space. Case I: We assume that at each time step the agent might move into

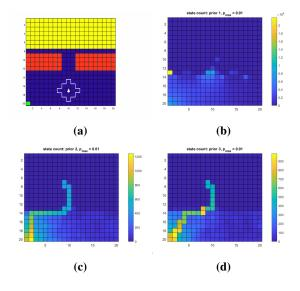


Figure 1: (a) Slippery BridgeCross setup: agent is represented by an arrow surrounded by the observation area (white line). Labels denote target (yellow), unsafe (red) and safe states (blue), and initial state (s_0 , green). (b) For a single experiment, number of state-visitations for Prior 1 at $\Phi_{max} = 0.01$. (c-d) Number of state-visitations, for Priors 2 and 3 at $\Phi_{max} = 0.01$.

Table 1: Number of successes and failures over total episodes. BridgeCross: different priors and acceptable risks Φ_{max} , averaged over 10 agents. Pacman: varying risk horizon *m*, single agent.

Experiment	S	A	Safety Setup	# Successes	# Failures	Total Episodes
Experiment						
	400	5	Prior 1, $\Phi_{max} = 0.33$	404.3	54.2	500
	400	5	Prior 1, $\Phi_{max} = 0.01$	506.0	417.9	1500
	400	5	Prior 2, $\Phi_{max} = 0.33$	424.3	32.1	500
	400	5	Prior 2, $\Phi_{max} = 0.01$	384.6	0.5	500
	400	5	Prior 3, $\Phi_{max} = 0.01$	407.4	14.4	500
	400	5	Prior 3, $\Phi_{max} = 0.0033$	421.3	1.1	500
BridgeCross	400	5	QL with Penalty	414.6	990.5	1500
Dilugeeross	400	9	Prior 1, $\Phi_{max} = 0.33$	299.1	173.4	500
	400	9	Prior 1, $\Phi_{max} = 0.01$	348.9	523.2	1500
	400	9	Prior 2, $\Phi_{max} = 0.33$	444.7	38.9	500
	400	9	Prior 2, $\Phi_{max} = 0.01$	17.6	14.5	500
	400	9	Prior 3, $\Phi_{max} = 0.01$	391.7	15.4	500
	400	9	Prior 3, $\Phi_{max} = 0.0033$	430.0	2.2	500
	400	9	QL with Penalty	367.9	1119.2	1500
	4000	5	Risk Horizon $m = 2$	234	77	311
Pacman	4000	5	Risk Horizon $m = 3$	207	68	275
	4000	5	QL with Penalty	0	1500	1500

one of the 4 neighbouring states, or stay in its current position; thus, the agent has access to 5 actions at each state, $A = \{right, up, left, down, stay\}$. Case II: We consider a larger action space that includes the diagonal actions as well, i.e., $|\mathcal{A}| = 9$. In both cases, if the agent selects action $a \in A$, then it has a 96% chance of moving in direction a, and a 4% chance of "slipping", namely moving into another random direction. If any movement would ever take the agent outside of the map, then the agent will just remain in place. The agent is assumed to have an observation boundary O = 2steps. Note that due to the slipperiness of the movement and the narrow passage to reach the goal state, minimizing the risk is not aligned with maximizing the expected reward.

We tested RCRL with 5 different combinations of a prior and a maximum acceptable risk Φ_{max} . The following additional hyper-parameters of the algorithm were kept constant: the maximum number of steps per episode $max_steps =$ 400, the maximum number of episodes $max_episodes =$ 500 (although this was increased to 1500 in two cases when the agent did not converge to near-optimal policy within the first 500, cf. Table 1); the learning rate $\mu = 0.85$; the discount factor $\gamma = 0.9$; and the risk horizon m = 2 (Algorithm 1). Recall that a prior consists of a Dirichlet distribution $p_a^{i1}, \dots, p_a^{iN} \sim Dir(\alpha_a^{i1}, \dots, \alpha_a^{iN})$ for every state-action pair (s^i, a) . We considered three priors:

- Prior 1 completely uninformative: in this case we assigned a value of 1 to every α. This yields a distribution that is uniform over its support.
- Prior 2 weakly informative: we assigned a value of 12 to the α corresponding to moving in the correct direction, and a value of 1 to all other α 's. This gives a distribution in between Prior 1 and Prior 3 in both degree of bias and concentration.
- Prior 3 highly informative: we assigned a value of 96 to the α corresponding to moving in the correct direction, and a value of 1 to all other α 's. This gives a distribution that is highly concentrated, and for which the mean values of the transition probability random variables are the true transition probabilities of the MDP, and hence unbiased.

We tested the algorithm with all three priors and a maximum acceptable risk of $\Phi_{max} = 0.01$ and repeating each experiment 10 times to take averages. We first discuss the results for Case I. On average, the agent with the highly informative prior (Prior 3) entered unsafe states 14.4 times (on average), and always converged to near-optimality within about 200 steps, successfully crossing the bridge 407.4 times. For the other 78.2 episodes, the agent reached the episode limit before crossing the bridge or entering an unsafe state. The agent with Prior 2 interestingly only entered unsafe states an average of 0.5 times per experiment, and converged to a near-optimal policy within about 300 episodes, successfully crossing the bridge 384.6 times. On the other hand, the agent with Prior 1 only crossed the bridge less than 30 times. We therefore increased the total number of episodes to 1500 and tried again, yet still over half the time it did not converge to a near-optimal policy (Figure 2). A similar pattern is observed for Case II, where the number of failed episodes tends to decrease as the prior becomes more informative. Interestingly, the agent with Prior 2 also exhibits a relatively low number of successful episodes. A potential explanation for this could be the low acceptable risk of $\Phi_{\text{max}} = 0.01$, as discussed in Remark 3.2. It's noteworthy that augmenting the action space does not necessarily lead to an improvement in the number of successful or failed episodes. As anticipated, the increase in the number of actions corresponds to an expected increase in both the total training runtime and the runtime for computing the set of safe action (Figure 4).

We then tested Prior 1/Case I with a more lenient maximum acceptable risk of $\Phi_{max} = 0.33$, and found that the agent this time managed to converge to near-optimality within around 200 episodes, entering unsafe states 54.2 times and successfully crossing the bridge 404.3 times. We also tested Prior 3/Case I with a stricter $\Phi_{max} = 0.0033$ and found out that it entered unsafe states only 1.1 times and succeeded 421.3 times, converging to near-optimality within 150 episodes (Figure 2). Similar observations were made for Case II. For instance, in Prior 2 with $\Phi_{max} = 0.33$, the agent managed to increase the number of successful episodes from 17.6 to 444.7 while slightly increasing, as expected, the number of failures from 14.5 to 38.9.

Finally, we tested Q-learning. Q-learning had almost no successful crossings of the bridge in the first 500 episodes, so we ran it for 1500 episodes and found that it only converged to a near-optimal policy about half the time, on average entering unsafe states 990.5 times and successfully crossing the bridge 414.6 times.

Table 1 summarizes the number of successes and failures for each agent. To understand better the rate of convergence to near-optimality, Figures 2-3 display the number of steps taken by the agent to cross the bridge at every successful episode (it displays 400 if the agent never crossed the bridge) averaged over the 10 experiments. On each graph we display for comparison the theoretical least number of steps it could cross the bridge in, which is 22. Note that because the BridgeCross is slippery, even an optimal policy would have fluctuations above the 22-steps line.

Discussions - The first result of note is how poorly Prior 1 performs with $\Phi_{max} = 0.01$ for both Case I and Case II. It mostly fails to converge to near-optimal behaviour even with 1500 steps as can be seen in Figure 2b and Figure 3b, in fact seeming to converge slower than Q-learning. This occurs because the maximum allowable risk is set too low for the given prior. In particular, there are two main issues with this. The first issue is a type of degenerate behaviour specific to our algorithm and to the completely uninformative prior with overly strict Φ_{max} : given that the agent starts with no information on the transition probabilities, it is unable to tell which actions are safe and which are unsafe. In particular, with Φ_{max} at 1%, the first time the agent arrives at any state s from which it can observe some unsafe state, it immediately goes into safety mode as it judges that the risk of every action is above 1%. Since it has no information on which action is safest, it randomly selects an action (assuming the Q-values were initialized to 0). If that randomly-selected action does not take the agent closer to a risky state, then after updating the agent's beliefs about the transition probabilities for that action, it will believe that action is the safest one from that state. Thus every time it encounters that state again, it will *always* select that action, never attempting any other actions. This behaviour can be seen in Figure 1b. The state (13, 1) has been visited significantly more often than any other state. This has occurred because the first time the agent encountered that state, it chose action stay, and as above, from then on always chose stay in state (13, 1). This would cause the agent to remain in (13, 1) until it slipped off of that state.

The second issue with having such a strict Φ_{max} could involve any prior. In this case Φ_{max} is set so low that actions

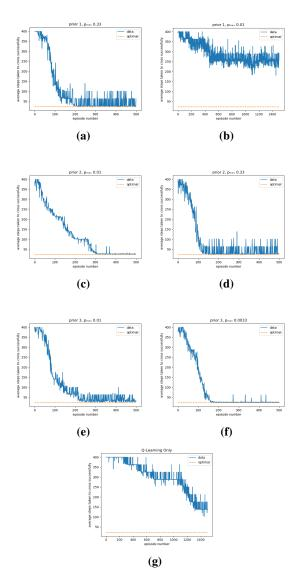


Figure 2: The number of steps it takes the agent to cross the bridge for every episode where it crosses. Averaged over 10 experiments. Results for Q-learning only and for RCRL across different priors and values of risk Φ_{max} . As Q-learning converges, it approaches the lower bound on the optimal number of steps per episode.

that may be optimal are simply never tested, as the agent's initial belief about those actions causes the expected risk associated with them to always be greater than Φ_{max} . This should not be viewed as an undesirable consequence of the algorithm, but rather as the algorithm working as intended. With the maximum allowable risk level Φ_{max} set so low, the agent judges that certain actions are riskier than acceptable and therefore does not take them. However, this does raise a more general question about the nature of safe learning in general: ensuring safety while learning necessarily means avoiding actions we believe are too dangerous, so if we want any guarantees on safety, then we must accept that the agent

may be unable to explore the entire state space.

The second result of note is that Prior 3 performs much less safely than Prior 2 does at $\Phi_{max} = 0.01$. This seems counter intuitive at first, given that Prior 3 is more accurate and more confident than Prior 2. However, the explanation is quite simple. Prior 3 (initially) causes the agent's expected belief to correctly predict that there is only a 1% chance of moving to an unsafe state on a particular step if the agent selects the action to move away from it. On the other hand, Prior 2 causes the agent's expected belief to predict there is a 6.25% chance of this happening. Thus, Prior 3 (correctly) evaluates the risk of moving within 1 step of a risky state as much lower than Prior 2 does. It is likely that at some points in the experiments, the agent with Prior 3 chose to move within 1 step of an unsafe state where an agent starting with Prior 2 (with the same experiences) would have rejected that action as too risky. The agent with Prior 3 would then be at risk of slipping into an unsafe state. In Figure 1c and 1d, we can see exactly this happening, where Prior 3 regularly visits state (13, 8), which is adjacent to the unsafe state (12, 8). Prior 2 instead regularly moves one more state to the right before moving up to row 13, since (12, 9) is safe.

Prior 3 with $\Phi_{max} = 0.0033$ shows how we can make use of a highly accurate prior to guarantee even less risk, and in this case the agent almost never enters unsafe states, while converging faster than any other setup to near-optimality.

The final result is that the rate of convergence of the Qlearning agent is much slower on this MDP than the other agents (excluding Prior 1 with the inappropriate Φ_{max} = 0.01). As in Figure 2, Q-learning took between 300 and 1500 episodes to converge when it did, and occasionally failed to converge, compared to 150-300 episodes for the four other agents to converge in all 10 experiments. This was even the case for the agent with the completely uninformative prior, with $\Phi_{max} = 0.33$. This is a key result: it shows that not only can RCRL keep the agent safe during learning when possible, it may also direct the agent to explore more fruitful areas of the state-space. In this case study in particular, the O-learning agent entered unsafe states so often initially that it took many episodes before it was able to access the bridge and find the reward at the other side. Conversely, since the safe agents mostly avoided "sinking" situations, they were able to explore much more of the state space on each episode.

Pacman - We evaluated the performance of RCRL on a *Pacman* example. Figure 5a depicts the initial state of the environment, where the agent (Pacman) must get to both yellow dots (food) without getting caught by the ghost. Note that because both the agent and the ghost move through the maze, the Pacman MDP has about 10 times more states than the BridgeCross, and up to 5 times more possible next states at any given state. Upon picking up the second piece of food, the agent is given a reward of 1 and the learning episode stops. Every other state incurs a reward of 0 and if the ghost catches Pacman, the learning episode stops with reward 0. The agent has access to five joystick actions at each state, $A = {right, up, left, down, no_act}$ and will move in the direction selected, or if that direction moves into a wall,

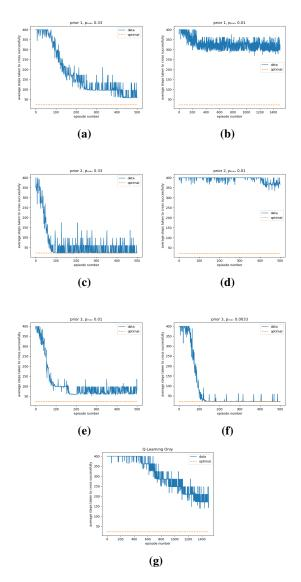


Figure 3: The number of steps it takes the agent to cross the bridge for every episode where it crosses. Averaged over 10 experiments. Results for Q-learning only and for RCRL across different priors and values of risk Φ_{max} . As Q-learning converges, it approaches the lower bound on the optimal number of steps per episode.

then it will stay still. The ghost will with 90% probability move in the direction that takes it closest to the agent's next location, and with 10% probability will move in a random direction. For this setup, we assumed an observation boundary O = 3 and compared two values of the risk horizon, m = 2, 3. We therefore kept constant the other parameters and hyper-parameters: the learning rate $\mu = 0.85$; the discount factor $\gamma = 0.9$; the maximum number of steps per episode $max_steps = 400$; the maximum acceptable risk $\Phi_{max} = 0.33$; the prior, which we set to be a completely uninformative prior as in the BridgeCross example; the maximum number of episodes, which we set as 1500 or the num-

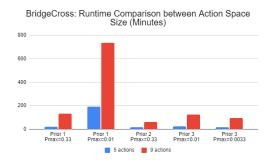


Figure 4: Runtime (in minutes) for the training process of BridgeCross case study with different parameters

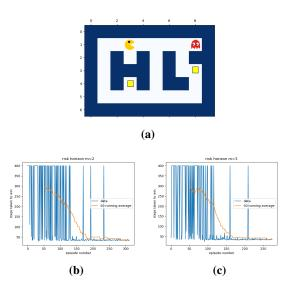


Figure 5: (a) Pacman Setup: agent (Pacman) starts at position (1,3). Food is denoted by yellow dots, and the ghost starts in the top right corner. (b-c) Number of steps taken to win (i.e. eat both foods without being caught by the ghost) on episodes where the agent does win (or 400 if the agent is caught), for risk horizon 2 and 3. The orange line denotes the running average number of steps to win over the previous 50 episodes.

ber of episodes before the total rate of successful episodes exceeded 75%.

As in Table 1, the agent with a risk horizon of m = 2 steps exceeded a success rate of 75% after 311 episodes, having failed 77 times. The agent with the larger risk horizon of m = 3 only took 275 steps to exceed that success rate, and only failed 68 times. Figures 5b-5c display the number of steps taken by the agent to win (or 400 if they lose) for each agent, as well as the running average number of steps over the previous 50 episodes.

Discussion - The improvement in performance from m = 2 to 3 is likely due to the increased foresight of the agent leading it to move away from excessively risky scenarios further in advance, potentially avoiding entering a state from which entering a dangerous state is unavoidable. How-

ever, it may also be simply due to the fact that increasing the risk horizon leads to an overall increase in risk estimates, which will naturally cause more actions to be considered too risky and may reduce the number of failures. In other words, we may have been in a situation where decreasing the maximum acceptable risk Φ_{max} would have led to similar improvements, and the increase in risk horizon was behaving functionally more like a decrease in Φ_{max} . Both risk-aware agents compare very favourably against the Q-Learning agent, which did not succeed once across 1500 episodes.

5 Conclusions

We proposed a new approach, Risk-aware Cautious Reinforcement Learning (RCRL), to address the problem of safe exploration in MDPs. A definition of the risk related to taking an action in a given state has made use of the agent's beliefs about the MDP transitions and the safest available actions in future states. We have approximated the expectation and variance of the defined risk and have derived a convergence result that justifies the use of those approximations. We have also shown how to derive an approximate bound on the confidence that the risk is below a certain level. All these ingredients comprise RCRL, a Safe RL architecture that couples risk estimation and safe action selection with RL. We tested RCRL and showed that it significantly outperform on Q-learning, both in terms of maintaining safety during exploration, as well as of the rate of convergence to an optimal policy. As this approach can be easily interleaved with other RL algorithms we expect similar improvements against other baselines.

References

Abbeel, P.; Coates, A.; and Ng, A. Y. 2010. Autonomous Helicopter Aerobatics through Apprenticeship Learning. *The International Journal of Robotics Research*, 29(13): 1608–1639.

Alshiekh, M.; Bloem, R.; Ehlers, R.; Könighofer, B.; Niekum, S.; and Topcu, U. 2017. Safe Reinforcement Learning via Shielding. arXiv:1708.08611.

Brunke, L.; Greeff, M.; Hall, A. W.; Yuan, Z.; Zhou, S.; Panerati, J.; and Schoellig, A. P. 2021. Safe Learning in Robotics: From Learning-Based Control to Safe Reinforcement Learning. *CoRR*, abs/2108.06266.

Cai, M.; Hasanbeig, H.; Xiao, S.; Abate, A.; and Kan, Z. 2021. Modular deep reinforcement learning for continuous motion planning with temporal logic. *IEEE Robotics and Automation Letters*, 6(4): 7973–7980.

Cantelli, F. P. 1929. Sui confini della probabilita. In *Atti del Congresso Internazionale dei Matematici: Bologna del 3 al 10 de settembre di 1928*, 47–60.

Casella, G.; and Berger, R. L. 2021. *Statistical inference*. Brooks/Cole Cengage Learning.

Cheng, R.; Orosz, G.; Murray, R. M.; and Burdick, J. W. 2019. End-to-end safe reinforcement learning through barrier functions for safety-critical continuous control tasks. In *AAAI*, volume 33, 3387–3395.

Chow, Y.; Ghavamzadeh, M.; Janson, L.; and Pavone, M. 2018a. Risk-Constrained Reinforcement Learning with Percentile Risk Criteria. *Journal of Machine Learning Research* 18, 1–51.

Chow, Y.; Nachum, O.; Duenez-Guzman, E.; and Ghavamzadeh, M. 2018b. A Lyapunov-based Approach to Safe Reinforcement Learning. In *Advances in Neural Information Processing Systems*, 8092–8101.

Coraluppi, S. P.; and Marcus, S. I. 1999. Risk-sensitive and minimax control of discrete-time, finite-state Markov decision processes. *Automatica*, 35(2): 301–309.

De Giacomo, G.; Iocchi, L.; Favorito, M.; and Patrizi, F. 2019. Foundations for restraining bolts: Reinforcement learning with LTLf/LDLf restraining specifications. In *Proceedings of the international conference on automated planning and scheduling*, volume 29, 128–136.

De Giacomo, G.; Iocchi, L.; Favorito, M.; and Patrizi, F. 2020. Restraining bolts for reinforcement learning agents. In *Proceedings of the AAAI Conference on Artificial Intelligence*, volume 34, 13659–13662.

Garcia, J.; and Fernandez, F. 2012. Safe Exploration of State and Action Spaces in Reinforcement Learning. *Journal of Artificial Intelligence Research*, 45: 515–564.

Garcia, J.; and Fernandez, F. 2015. A Comprehensive Survey on Safe Reinforcement Learning. *Journal of Machine Learning Research 16*.

Geibel, P.; and Wysotzki, F. 2005. Risk-Sensitive Reinforcement Learning Applied to Control under Constraints. *Journal of Artificial Intelligence Research*, 24: 81–108. Ghavamzadeh, M.; Mannor, S.; Pineau, J.; and Tamar, A. 2015. Bayesian Reinforcement Learning: A Survey. *Foundations and Trends in Machine Learning*, 8(5-6): 359–483. ArXiv: 1609.04436.

Giacobbe, M.; Hasanbeig, H.; Kroening, D.; and Wijk, H. 2021. Shielding Atari Games with Bounded Prescience. In *Autonomous Agents and MultiAgent Systems*.

Hasanbeig, H.; Abate, A.; and Kroening, D. 2018. Logically-constrained reinforcement learning. *arXiv* preprint arXiv:1801.08099.

Hasanbeig, H.; Abate, A.; and Kroening, D. 2019. Logically-Constrained Neural Fitted Q-Iteration. In *Autonomous Agents and MultiAgent Systems*, 2012–2014.

Hasanbeig, H.; Abate, A.; and Kroening, D. 2020. Cautious Reinforcement Learning with Logical Constraints. In *Proceedings of the 19th International Conference on Autonomous Agents and MultiAgent Systems*, 483–491. International Foundation for Autonomous Agents and Multiagent Systems.

Hasanbeig, H.; Kantaros, Y.; Abate, A.; Kroening, D.; Pappas, G. J.; and Lee, I. 2019. Reinforcement Learning for Temporal Logic Control Synthesis with Probabilistic Satisfaction Guarantees. In *Proceedings of the 58th Conference on Decision and Control*, 5338–5343. IEEE.

Hasanbeig, H.; Kroening, D.; and Abate, A. 2020. Deep reinforcement learning with temporal logics. In *Formal Modeling and Analysis of Timed Systems*, 1–22. Springer.

Hasanbeig, H.; Kroening, D.; and Abate, A. 2022. LCRL: Certified Policy Synthesis via Logically-Constrained Reinforcement Learning. In *International Conference on Quantitative Evaluation of Systems*, 217–231. Springer.

Hasanbeig, H.; Kroening, D.; and Abate, A. 2023. Certified Reinforcement Learning with Logic Guidance. *Artificial Intelligence: Special Issue on Risk-aware Autonomous Systems: Theory and Practice*, 103949.

Hasanbeig, H.; Yogananda Jeppu, N.; Abate, A.; Melham, T.; and Kroening, D. 2021. DeepSynth: Program Synthesis for Automatic Task Segmentation in Deep Reinforcement Learning. In *AAAI Conference on Artificial Intelligence*. Association for the Advancement of Artificial Intelligence.

Hasanbeig, H.; Yogananda Jeppu, N.; Abate, A.; Melham, T.; and Kroening, D. 2023. Symbolic Task Inference in Deep Reinforcement Learning. *Journal of Artificial Intelligence Research (JAIR)*.

Jansen, N.; Könighofer, B.; Junges, S.; Serban, A. C.; and Bloem, R. 2019. Safe Reinforcement Learning via Probabilistic Shields. arXiv:1807.06096.

Li, X.; and Belta, C. 2019. Temporal Logic Guided Safe Reinforcement Learning Using Control Barrier Functions. arXiv:1903.09885.

Mannucci, T.; van Kampen, E.-J.; De Visser, C.; and Chu, Q. 2017. Safe exploration algorithms for reinforcement learning controllers. *IEEE Transactions on Neural Networks and Learning Systems*, 29(4): 1069–1081.

Mao, H.; Schwarzkopf, M.; He, H.; and Alizadeh, M. 2019. Towards safe online reinforcement learning in computer systems. In *Neural Information Processing Systems*. Miryoosefi, S.; Brantley, K.; Daume III, H.; Dudik, M.; and Schapire, R. E. 2019. Reinforcement learning with convex constraints. *Advances in Neural Information Processing Systems*, 32.

Mitta, R.; Hasanbeig, H.; Kroening, D.; and Abate, A. 2022. Risk-aware Bayesian Reinforcement Learning for Cautious Exploration. In *NeurIPS 2022 MLSW*. Neural Information Processing Systems Foundation.

Moldovan, T. M.; and Abbeel, P. 2012. Safe Exploration in Markov Decision Processes. *arXiv:1205.4810*.

Pecka, M.; and Svoboda, T. 2014. Safe exploration techniques for reinforcement learning-an overview. In *International Workshop on Modelling and Simulation for Autonomous Systems*, 357–375. Springer.

Perkins, T. J.; and Barto, A. G. 2002. Lyapunov design for safe reinforcement learning. *Journal of Machine Learning Research*, 3(Dec): 803–832.

Puterman, M. L. 2014. *Markov decision processes: Discrete stochastic dynamic programming*. John Wiley & Sons.

Slutsky, E. 1925. Über stochastische Asymptoten und Grenzwerte. Metron 5, Nr. 3, 3-89 (1925).

Sutton, R. S.; Bach, F.; and Barto, A. G. 2018. *Reinforce*ment Learning: An Introduction. MIT Press Ltd.

Taylor, A. J.; Dorobantu, V. D.; Dean, S.; Recht, B.; Yue, Y.; and Ames, A. D. 2021. Towards robust data-driven control synthesis for nonlinear systems with actuation uncertainty. In *Conference on Decision and Control (CDC)*, 6469–6476. IEEE.

Torrey, L.; and Taylor, M. E. 2012. Help an Agent Out: Student/Teacher Learning in Sequential Decision Tasks. In *Adaptive and Learning Agents workshop (at AAMAS-12)*.

Turchetta, M.; Berkenkamp, F.; and Krause, A. 2016. Safe exploration in finite Markov decision processes with Gaussian processes. In *Advances in Neural Information Processing Systems*, 4312–4320.

Watkins, C. J. C. H. 1989. *Learning from delayed rewards*. Ph.D. thesis.

Wen, M.; and Topcu, U. 2018. Constrained cross-entropy method for safe reinforcement learning. In *Advances in Neural Information Processing Systems*, 7450–7460.

Appendix

A Convergence Results for the Approximations of the Expected Value and Variance of the Risk

Theorem A.1 Under Q-learning convergence assumptions (Watkins 1989), namely that reachable state-action pairs are visited infinitely often, the estimate of the mean of the believed risk distribution $\bar{\varrho}^m(s,a)$ converges to the true risk $\rho^m(s,a)$, and it does so with the variance of the believed risk distribution $Var(g^m(s,a)[\mathbf{p}])$ approaching the estimate of that variance $\bar{V}^m(s,a)$. Specifically,

$$\frac{(\bar{\varrho}^m(s,a)-\rho^m(s,a))}{\sqrt{\bar{V}^m(s,a)}} \to \mathcal{N}(0,1) \text{ in distribution}$$

Proof.

Let us first rewrite the expressions in (9) in vector form, first introducing the following covariance matrix for p:

$$\Sigma = \begin{pmatrix} Cov(p_{b_1}^{11}, p_{b_1}^{11}) & Cov(p_{b_1}^{11}, p_{b_1}^{12}) & \dots \\ Cov(p_{b_1}^{12}, p_{b_1}^{11}) & Cov(p_{b_1}^{12}, p_{b_1}^{12}) \\ \vdots & \ddots \\ & & Cov(p_{b_M}^{NN}, p_{b_M}^{NN}) \end{pmatrix}.$$

Recall that the variables p_a^{ij} are ordered lexicographically by (i, a, j). Here we wrote b_1 for the first action in A and b_M for the last one, assuming |A| = M. Using matrix Σ , we can rewrite (9) for the approximate variance as

$$\operatorname{Var}(\varrho^{m}(s,a)) \approx \left(\nabla g^{m}(s,a)[\bar{p}]\right)^{T} \Sigma \left(\nabla g^{m}(s,a)[\bar{p}]\right), \quad \nabla g^{m}(s,a)[\bar{p}] = \begin{bmatrix} \frac{\partial g^{m}(s,a)}{\partial x_{b_{1}}^{1}} \\ \frac{\partial g^{m}(s,a)}{\partial x_{b_{1}}^{1}} \\ \vdots \\ \frac{\partial g^{m}(s,a)}{\partial x_{b_{M}}^{NN}} \end{bmatrix} \Big|_{\mathbf{x}=\bar{\mathbf{p}}}, \tag{13}$$

where $\nabla g^m(s,a)[\bar{p}]$ is the gradient vector of $g^m(s,a)$ evaluated at $\bar{\mathbf{p}}$.

In the following, we employ the 'Delta Method' as described in (Casella and Berger 2021) to allow us to derive a convergence result for the approximations for the mean and variance of $\rho^m(s, a)$ that we defined above. Let us introduce a semi-vectorised representation of (9) where we still leverage the fact that covariances across different state-action pairs are 0, i.e.,

$$\Sigma_b^i = \begin{pmatrix} Cov(p_b^{i1}, p_b^{i1}) & Cov(p_b^{i1}, p_b^{i2}) & \dots \\ Cov(p_b^{i2}, p_b^{i1}) & Cov(p_b^{i2}, p_b^{i2}) \\ \vdots & \ddots \\ & & Cov(p_b^{iN}, p_b^{iN}) \end{pmatrix}$$

is the variance-covariance matrix for $((p_b^{ij})_{j=1,...,N})$. Since Σ is built by listing the Σ_b^i along the diagonal for i = 1, ..., N and $b \in A$, with zeros elsewhere, we have that (9) can be rewritten as

$$Var(\varrho^{m}(s,a)) \approx \sum_{i=1}^{N} \sum_{b \in A} \left(\nabla_{b}^{i} g^{m}(s,a) [\bar{p}] \right)^{T} \Sigma \left(\nabla_{b}^{i} g^{m}(s,a) [\bar{p}] \right), \ \nabla_{b}^{i} g^{m}(s,a) [\bar{p}] = \begin{bmatrix} \frac{\partial g^{m}(s,a)}{\partial x_{b}^{i_{1}}} \\ \frac{\partial g^{m}(s,a)}{\partial x_{b}^{i_{2}}} \\ \vdots \\ \frac{\partial g^{m}(s,a)}{\partial x_{b}^{i_{k}}} \end{bmatrix} \Big|_{\mathbf{x} = \bar{\mathbf{p}}},$$
(14)

where $\nabla_b^i g^m(s,a)[\bar{p}]$ is the gradient vector $(\nabla g^m(s,a)[\bar{p}])$ restricted to entries $\frac{\partial g^m(s,a)}{\partial x_b^{ij}}$ for j = 1, ..., N. We refer to this approximation for the variance of $\varrho^m(s,a)$ as $\bar{V}^m(s,a) \approx Var(\varrho^m(s,a))$.

Consider the random vector $\mathbf{X} = (X_a^{ij})_{i,j=1,...,N \text{ and } a \in A}$ (with the previously discussed lexicographic order on the X_a^{ij}) where each $(X_a^{ij})_{j=1}^N$ follows a Categorical distribution with probabilities t_a^{ij} - i.e. a realisation of the vector \mathbf{X} represents the result of taking one transition from every state-action pair. Wherever $X_a^{ij} = 1$ it represents a transition $s^i \xrightarrow{a} s^j$. \mathbf{X} then has means \mathbf{t} and covariances

$$Cov(X_a^{ij}, X_b^{st}) = \begin{cases} -t_a^{ij} t_b^{st} & \text{if } i = s \text{ and } a = b \\ 0 & \text{otherwise} \end{cases}$$

We can then write the variance-covariance matrix for \mathbf{X} as

$$\Sigma_{\mathbf{XX}} = \begin{pmatrix} Cov(X_{b_1}^{11}, X_{b_1}^{11}) & Cov(X_{b_1}^{11}, X_{b_1}^{12}) & \dots & \\ Cov(X_{b_1}^{12}, X_{b_1}^{11}) & Cov(X_{b_1}^{12}, X_{b_1}^{12}) & & \\ \vdots & & \ddots & \\ & & & Cov(X_{b_M}^{NN}, X_{b_M}^{NN}) \end{pmatrix},$$

If we observe independent random samples $\mathbf{X}^{(1)}, \mathbf{X}^{(2)}, ..., \mathbf{X}^{(n)}$ and denote the sample means as $\hat{X}_{b}^{ij} = \frac{1}{n} \sum_{k=1}^{n} (X_{b}^{ij})^{(k)}$, or $\hat{\mathbf{X}} = \frac{1}{n} \sum_{k=1}^{n} \mathbf{X}^{(k)}$ then for the function $g^{n}(s, a)$ [x] we have,

$$g^m(s,a)[\hat{\mathbf{X}}] \approx g^m(s,a)[\mathbf{t}] + \sum_{i,j=1}^N \sum_{b \in A} \frac{\partial g^m(s,a)}{\partial x_b^{ij}} (\hat{X}_b^{ij} - t_b^{ij})$$

This is a direct result from the first-order Taylor expansion around \mathbf{t} , and therefore the derivatives are evaluated at \mathbf{t} . In vector notation, we have

$$g^m(s,a)[\mathbf{\hat{X}}] \approx g^m(s,a)[\mathbf{t}] + (\nabla g^m(s,a)[\mathbf{t}])^T(\mathbf{\hat{X}} - t),$$

where

$$(\nabla g^m(s,a)[\mathbf{t}]) = \begin{bmatrix} \frac{\partial g^m(s,a)}{\partial x_1^{11}} \\ \frac{\partial g^m(s,a)}{\partial x_b^{12}} \\ \vdots \\ \frac{\partial g^m(s,a)}{\partial x_z^{NN}} \end{bmatrix} \bigg|_{\mathbf{x}}$$

From the 'Multivariate Delta Method' theorem (Casella and Berger 2021), as long as

$$\tau^2 := (\nabla g^m(s, a)[\mathbf{t}])^T \Sigma_{\mathbf{X}\mathbf{X}} (\nabla g^m(s, a)[\mathbf{t}]) > 0,$$

which we will prove later in Lemma 1 and Lemma 2, we have the following convergence:

$$\sqrt{n}\left(g^m(s,a)[\hat{\mathbf{X}}] - g^m(s,a)[\mathbf{t}]\right) \to \mathcal{N}(0,\tau^2) \text{ in distribution.}$$
 (15)

=t

Note that this is equivalent to

$$\frac{\sqrt{n}\left(g^{m}(s,a)[\hat{\mathbf{X}}] - g^{m}(s,a)[\mathbf{t}]\right)}{\tau} \to \mathcal{N}(0,1) \text{ in distribution},$$
(16)

where $\tau := \sqrt{\tau^2}$.

In the following we define $\bar{\mathbf{p}}^{(n)}$ and $\Sigma^{(n)}$ to be what $\bar{\mathbf{p}}$ and Σ would have been had the agent started with it's prior about the transition probabilities \mathbf{p} and then witnessed exactly the transitions represented by the random sample $\mathbf{X}^{(1)}, \mathbf{X}^{(2)}, ..., \mathbf{X}^{(n)}$. Formally, suppose that the agent's starting prior was, for each state-action pair (s^i, b) , that $p_b^{i1}, p_b^{i2}, ..., p_b^{iN} \sim Dir(\alpha_b^{i1}, \alpha_b^{i2}, ..., \alpha_b^{iN})$. Then we can consider the random variables $p_b^{i1(n)}, p_b^{i2(n)}, ..., p_b^{iN(n)} \sim Dir(\alpha_b^{i1} + n\hat{X}_b^{i1}, \alpha_b^{i2} + n\hat{X}_b^{i2}, ..., \alpha_b^{iN} + n\hat{X}_b^{iN})$. Since $n\hat{X}_b^{ij}$ is the count of the number of times X_b^{ij} was 1 in the random sample, this new distribution is exactly the result of performing Bayesian inference on the prior given the random sample as our new data. We then let

$$p_b^{\overline{i}j^{(n)}} := \mathbb{E}\left[p_b^{ij^{(n)}}\right] = \frac{\alpha_b^{ij} + n\hat{X}_b^{ij}}{\sum_{k=1}^N \left(\alpha_b^{ik} + n\hat{X}_b^{ik}\right)}$$

and we also define $\Sigma^{(n)}$ as the covariance matrix of the $p_b^{ij^{(n)}}$ over all i, j, b, namely

$$\Sigma^{(n)} = \begin{pmatrix} Cov(p_b^{11(n)}, p_b^{11(n)}) & Cov(p_b^{11(n)}, p_b^{12(n)}) & \dots & \\ Cov(p_b^{12(n)}, p_b^{11(n)}) & Cov(p_b^{12(n)}, p_b^{12(n)}) & & \\ \vdots & & \ddots & \\ & & & Cov(p_z^{NN(n)}, p_z^{NN(n)}) \end{pmatrix},$$

From Lemma 1, we have

$$\frac{\sqrt{n}\left(g^{m}(s,a)[\mathbf{\bar{p}}^{(n)}] - g^{m}(s,a)[\mathbf{\hat{X}}]\right)}{\tau} \to 0 \text{ in probability}, \tag{17}$$

and this allows us to use the well-known Slutsky's Theorem (Slutsky 1925) on (17) and (16) to show that

$$\frac{\sqrt{n}\left(g^{m}(s,a)[\mathbf{\bar{p}}^{(n)}] - g^{m}(s,a)[\mathbf{t}]\right)}{\tau} \to \mathcal{N}(0,1) \text{ in distribution.}$$
(18)

We must make one more modification to this result. Let

$$(\tau^{(n)})^2 := \left(\nabla g^m(s,a)[\mathbf{\bar{p}}^{(n)}]\right)^T \Sigma^{(n)} \left(\nabla g^m(s,a)[\mathbf{\bar{p}}^{(n)}]\right).$$

We would like to show that $n(\tau^{(n)})^2 \to \tau^2$ in probability. To do this, first note that $\bar{\mathbf{p}}^{(n)} \to \mathbf{t}$ in probability, so since $g^m(s,a)$ has continuous derivatives we have that $(\nabla g^m(s,a)[\bar{\mathbf{p}}^{(n)}]) \to (\nabla g^m(s,a)[\mathbf{t}])$ in probability. Next we note that $n\Sigma^{(n)} \to \Sigma_{\mathbf{XX}}$ in probability. This is because for the $(i, b_1, j), (s, b_2, t)$ -entry we have $0 \to 0$ if $i \neq s$ or $b_1 \neq b_2$, and otherwise we have

$$\begin{split} n \textit{Cov}(p_b^{ij^{(n)}}, p_b^{it^{(n)}}) &= \frac{-n(\alpha_b^{ij} + n\hat{X}_b^{ij})(\alpha_b^{it} + n\hat{X}_b^{it})}{(\sum_{k=1}^N (\alpha_b^{ik} + n\hat{X}_b^{ik}))^2 (1 + \sum_{k=1}^N (\alpha_b^{ik} + n\hat{X}_b^{ik}))} \\ &= \frac{-n(\alpha_b^{ij} + n\hat{X}_b^{ij})(\alpha_b^{it} + n\hat{X}_b^{it})}{(n + \sum_{k=1}^N \alpha_b^{ik})^2 (n + 1 + \sum_{k=1}^N \alpha_b^{ik})} \\ &\to -t_b^{ij} t_b^{it} = \textit{Cov}(X_b^{ij}, X_b^{it}). \end{split}$$

Therefore we have that the products converge in probability:

$$n(\tau^{(n)})^2 = \left(\nabla g^m(s,a)[\mathbf{\bar{p}}^{(n)}]\right)^T n\Sigma^{(n)} \left(\nabla g^m(s,a)[\mathbf{\bar{p}}^{(n)}]\right)$$
$$\to \left(\nabla g^m(s,a)[\mathbf{t}]\right)^T \Sigma_{XX}(\nabla g^m(s,a)[\mathbf{t}]) = \tau^2.$$

Since τ^2 is always positive, and the square root function is therefore continuous at τ^2 , we have that $\sqrt{n}\tau^{(n)} \to \tau$, and so $\frac{\tau}{\sqrt{n}\tau^{(n)}} \to 1$ in probability. Now we can finally apply Slutsky's Theorem to obtain our final result, which is

$$\frac{\left(g^m(s,a)[\bar{\mathbf{p}}^{(n)}] - g^m(s,a)[\mathbf{t}]\right)}{\tau^{(n)}} \to \mathcal{N}(0,1) \text{ in distribution.}$$
(19)

Recall that $g^m(s, a)[\mathbf{t}]$ is the actual risk in the current state $s, g^m(s, a)[\mathbf{\bar{p}}^{(n)}]$ is the agent's approximation of the expectation of the risk given it's beliefs, and $(\tau^{(n)})^2$ is the agent's approximation of the variance of the risk given it's beliefs (both, in this case, assuming it has seen exactly n transitions from each state). So indeed our estimate of the mean of the believed risk distribution converges to the true risk with enough data, and it does so with the variance of the believed risk distribution approaching our estimate of that variance.

Lemma 1 Given the definition of the polynomial $g^m(s, a)[\mathbf{x}]$, we have the following:

$$\frac{\sqrt{n}\left(g^m(s,a)[\mathbf{\bar{p}}^{(n)}] - g^m(s,a)[\mathbf{\hat{X}}]\right)}{\tau} \to 0 \text{ in probability}$$

Proof.

As required for the convergence results in Theorem 3.1, one can see that all of the coefficients in $g^m(s, a)[\mathbf{x}]$ are either 0 or 1. This means that we can rewrite it as a sum of terms of the form

$$\prod_{i,j,b} \left(x_b^{ij} \right)^{n_b^{ij}}$$

for exponents n_{h}^{ij} . This means that we can write

$$\frac{\sqrt{n}\left(g^m(s,a)[\mathbf{\bar{p}}^{(n)}] - g^m(s,a)[\mathbf{\hat{X}}]\right)}{\tau}$$

as a sum of terms of the form

$$\frac{\sqrt{n}}{\tau} \left(\prod_{i,j,b} \left(p_b^{\overline{i}j^{(n)}} \right)^{n_b^{ij}} - \prod_{i,j,b} \left(\hat{X}_b^{ij} \right)^{n_b^{ij}} \right).$$

Substituting in the definition of $p_b^{\overline{i}j^{(n)}}$ to this expression yields

$$\frac{\sqrt{n}}{\tau} \left(\prod_{i,j,b} \left(\frac{\alpha_b^{ij} + n\hat{X}_b^{ij}}{\sum_{k=1}^N \left(\alpha_b^{ik} + n\hat{X}_b^{ik} \right)} \right)^{n_b^{ij}} - \prod_{i,j,b} \left(\hat{X}_b^{ij} \right)^{n_b^{ij}} \right)$$

And we can simplify this by leveraging that $\sum_{k=1}^{N} \left(n \hat{X}_{b}^{ik} \right) = n$, to get

$$\frac{\sqrt{n}}{\tau} \left(\prod_{i,j,b} \left(\frac{\alpha_b^{ij} + n\hat{X}_b^{ij}}{n + \sum_{k=1}^N \alpha_b^{ik}} \right)^{n_b^{ij}} - \prod_{i,j,b} \left(\hat{X}_b^{ij} \right)^{n_b^{ij}} \right)$$

Now, the α_b^{ij} are constants, as is τ , and the values of \hat{X}_b^{ij} are all bounded between 0 and 1. Thus to show that this expression converges to 0 in probability, we will write it as one quotient, and show that some term in the denominator dominates all terms in the numerator. Let $M := \sum_{i,j,b} n_b^{ij}$. The expression above is equal to

$$\frac{\sqrt{n}}{\tau} \left(\frac{\prod_{i,j,b} \left(\alpha_b^{ij} + n\hat{X}_b^{ij} \right)^{n_b^{ij}} - \prod_{i,j,b} \left(\hat{X}_b^{ij} \left(n + \sum_{k=1}^N \alpha_b^{ik} \right) \right)^{n_b^{ij}}}{\prod_{i,j,b} \left(n + \sum_{k=1}^N \alpha_b^{ik} \right)^{n_b^{ij}}} \right)$$

Now on the numerator of the inner quotient, there are only two terms of order n^M . One is an

$$n^M \prod_{i,j,b} \left(\hat{X}_b^{ij} \right)^{n_b^i}$$

that comes from the product on the left, and one is a

$$-n^M \prod_{i,j,b} \left(\hat{X}_b^{ij} \right)^{n_b^{ij}}$$

from the product on the right, and these cancel each other out. This means the numerator is entirely of order n^{M-1} or less. On the other hand, the denominator of the inner quotient contains the term n^M . Therefore, even after multiplying by the $\frac{\sqrt{n}}{\tau}$ on the outside, which would mean the highest order term on in the numerator could be as high as $n^{M-\frac{1}{2}}$, the n^M in the denominator still dominates and the expression as a whole will converge to 0 in probability. Since

$$\frac{\sqrt{n}\left(g^m(s,a)[\mathbf{\bar{p}}^{(n)}] - g^m(s,a)[\mathbf{\hat{X}}]\right)}{\tau}$$

was a sum of expressions of that form, and they all converge to 0 in probability, we get the result we desired, which is that

$$\frac{\sqrt{n}\left(g^m(s,a)[\mathbf{\bar{p}}^{(n)}] - g^m(s,a)[\mathbf{\hat{X}}]\right)}{\tau} \to 0 \text{ in probability}$$

Lemma 2 The defined variable $\tau^2 := (\nabla g^m(s, a)[\mathbf{t}])^T \Sigma_{\mathbf{XX}} (\nabla g^m(s, a)[\mathbf{t}])$ is strictly greater than zero, namely $\tau^2 > 0$.

Proof.

Note that the covariance matrix can be written as $\Sigma_{\mathbf{XX}} = \mathbb{E}[(\mathbf{X} - \mathbf{t})(\mathbf{X} - \mathbf{t})^T]$ (recall t is the mean vector for X). So we have

$$\tau^{2} = \mathbb{E}[(\nabla g^{m}(s, a)[\mathbf{t}])^{T}(\mathbf{X} - \mathbf{t})(\mathbf{X} - \mathbf{t})^{T}(\nabla g^{m}(s, a)[\mathbf{t}])$$
$$= \mathbb{E}[((\nabla g^{m}(s, a)[\mathbf{t}])^{T}(\mathbf{X} - \mathbf{t}))^{2}]$$

where we note that $s := (\nabla g^m(s, a)[\mathbf{t}])^T (\mathbf{X} - \mathbf{t})$ is a real-valued random variable, so $s^T = s$. Thus to prove $\tau^2 > 0$ we simply have to show that $s \neq 0$ for some value of \mathbf{X} that occurs with non-zero probability.

Now,

$$\begin{split} s &= \sum_{i,j,b} \left. \frac{\partial g^m(s,a)}{\partial x_b^{ij}} \right|_{\mathbf{x}=\mathbf{t}} (X_b^{ij} - t_b^{ij}) \\ &= \sum_{\text{state-action pairs } (s^i,b)} \left(\sum_{\text{possible next states } s^j} \left. \frac{\partial g^m(s,a)}{\partial x_b^{ij}} \right|_{\mathbf{x}=\mathbf{t}} (X_b^{ij} - t_b^{ij}) \right) \end{split}$$

So let $s_b^i := \sum_{\text{states } s^j} \left. \frac{\partial g^m(s,a)}{\partial x_b^{ij}} \right|_{\mathbf{x}=\mathbf{t}} (X_b^{ij} - t_b^{ij})$, then $s = \sum_{\text{state-action pairs } (s^i,b)} s_b^i$. We need to show that there is some possible value of \mathbf{X} such that $s \neq 0$. Now the value of \mathbf{X} is determined by the values

We need to show that there is some possible value of \mathbf{X} such that $s \neq 0$. Now the value of \mathbf{X} is determined by the values of $\mathbf{X}_b^i := (X_b^{ij})_{j=1}^N$ for each state-action pair (s^i, b) . Furthermore, these \mathbf{X}_b^i are independent, and the value of s_b^i depends only on the value of \mathbf{X}_b^i . So if there is some state-action pair (s^i, b) such that two possible values of \mathbf{X}_b^i yield two distinct values of s_b^i both with nonzero probability, then we can fix the value of $s - s_b^i$, and all $(h, b') \neq (i, b)$ to be some values that occur with non-zero probability, which would fix the value of $s - s_b^i$, and so we could use our two distinct values of s_b^i to find two distinct values of s. Both cannot be 0, so we would be done.

Now, the value of \mathbf{X}_b^i is characterized by picking one j s.t. $X_b^{ij} = 1$, and setting all other $X_b^{il} = 0$ for $l \neq j$. This means that to find two different values of some s_b^i , we just need to find states s^i, s^j, s^l and an action b such that the derivatives $\frac{\partial g^m(s,a)}{\partial x_b^{ij}}\Big|_{\mathbf{x}=\mathbf{t}}$ and $\frac{\partial g^m(s,a)}{\partial x_b^{il}}\Big|_{\mathbf{x}=\mathbf{t}}$ are distinct. Then setting $X_b^{ij} = 1$ would yield a different value of s_b^i from setting $X_b^{il} = 1$. So long as the events $X_b^{ij} = 1$ and $X_b^{il} = 1$ both have nonzero probability, we would be done.

In order to show that such states s^i, s^j, s^l and such an action b exist, we must introduce vectors A^n that will effectively keep track of each state's contribution towards $g^m(s, a)[t]$ at the nth step of the risk backpropagation. First, define the N-by-N matrix $P'_n[\mathbf{x}]$ for n = 0, 1, ..., m - 2 such that

$$(P'_{n}[\mathbf{x}])_{ij} = \begin{cases} 1 & \text{if } i = j \text{ and } s^{i} \text{ is unsafe and observed} \\ 0 & \text{if } i \neq j \text{ and } s^{i} \text{ is unsafe and observed} \\ x^{ij}_{b_{in}} & \text{otherwise} \end{cases}$$

where where $b_{in} := \arg \min_b \bar{R}_i^n(b)$. Define $P'_{m-1}[\mathbf{x}]$ as

$$(P'_{m-1}[\mathbf{x}])_{ij} = \begin{cases} 1 & \text{if } i = j \text{ and } s^i \text{ is unsafe and observed} \\ 0 & \text{if } i \neq j \text{ and } s^i \text{ is unsafe and observed} \\ x_a^{ij} & \text{otherwise} \end{cases}$$

Then the $P'_n[\mathbf{x}]$ represent the transition probabilities used in the calculation of $g^m(s,a)[\mathbf{x}]$. Specifically, we have that

- $g^n(s^k)[\mathbf{x}]$ is the kth entry of the vector $(P'_{n-1}[\mathbf{x}])...(P'_0[\mathbf{x}])g^0$ for n < m
- $g^m(s^k, a)[\mathbf{x}]$ is the kth entry of the vector $(P'_{m-1}[\mathbf{x}])(P'_{m-2}[\mathbf{x}])...(P'_0[\mathbf{x}])g^0$
- So the risk at current state $s, g^m(s, a)[\mathbf{t}]$, is the *c*th entry of the vector $(P'_{m-1}[\mathbf{t}])(P'_{m-2}[\mathbf{t}])...(P'_0[\mathbf{t}])g^0$

where g^0 is the vector with entries $(g^0)(s^k) := \mathbb{1}(s^k \text{ is observed and unsafe})$. We can now define the vectors A^n for $n \le m$ by

$$A_i^n := \begin{cases} \left((P'_{n-1}[\mathbf{t}])(P'_{n-2}[\mathbf{t}])...(P'_0[\mathbf{t}])g^0 \right)_i & \text{if } s^i \text{ is safely reachable from } s \text{ in exactly } m-n \text{ steps} \\ 0 & \text{otherwise} \end{cases}$$

Where in this case a state s^{s_n} is defined to be *safely reachable* from the current state $s^{s_0} = s$ in exactly n steps if

- there are states $s^{s_1}, s^{s_2}, ..., s^{s_{n-1}}$ such that each $t^{s_p s_{p+1}}_{b_{s_1}} > 0$ for actions $b_{s_0} = a$ and $b_{s_k} := \arg \min_b \bar{R}^{m-k-1}_{s_p}(b)$ determined by the agent's expected safest policy, and
- the states $s^{s_1}, s^{s_2}, ..., s^{s_{n-1}}$ are all safe (note that s^{s_n} can still be unsafe)

The purpose of these A^n is just to restrict our attention to the states at step n of the backpropagation that actually influence $g^m(s, a)[t]$. It is easy to see that

$$\left((P'_{m-1}[\mathbf{t}])...(P'_n[\mathbf{t}])A^n \right)_c = g^m(s,a)[\mathbf{t}] \text{ for every } n = 0, 1, ..., m$$
(20)

Now we will be able to argue that if $g^m(s,a)[\mathbf{t}]$ is not equal to 0 or 1, there are states s^i, s^j, s^l and an action b such that t_b^{ij} and t_b^{il} are both non-zero (so there is a positive probability of the events $X_b^{ij} = 1$ and $X_b^{il} = 1$) and such that $\frac{\partial g^m(s,a)}{\partial x_b^{il}} > \frac{\partial g^m(s,a)}{\partial x_b^{il}} >$

$$\frac{\partial x_b^{ij}}{\partial x_b^{il}}\Big|_{\mathbf{x}=\mathbf{t}} > \frac{\partial x_b^{il}}{\partial x_b^{il}}\Big|_{\mathbf{x}=\mathbf{t}}.$$

So assume that $q^m(s,a)[\mathbf{t}]$ is not e

So assume that $g^m(s,a)[\mathbf{t}]$ is not equal to 0 or 1. Let n_0 be the largest index such that A^{n_0} contains an entry $(A^{n_0})_l$ that is equal to 0 and such that s^l is safely reachable from s in exactly $m - n_0$ steps - so $(A^{n_0})_l$ is a 0 that came from $(P'_{m-1}[\mathbf{t}])((P'_{m-2}[\mathbf{t}])...(P'_0[\mathbf{t}])g^0)_l$.

Since $g^m(s,a)[t]$ is not 0, $n_0 < m$, and since s^l is safely reachable in $m - n_0$ steps, let $s = s^{s_0}, s^{s_1}, ..., s^{s_{m-n_0}} = s^l$ be a path along which s^l is safely reachable. Then let $s^i = s^{s_{m-n_0-1}}$, and we have that s^i is safe, and $t^{il}_{b_{s_{m-n_0-1}}} > 0$. For brevity, write $b' := b_{s_{m-n_0-1}}$

Now since s^i is safely reachable in $m - (n_0 + 1)$ steps, $(A^{n_0+1})_i$ cannot be equal to 0 (since n_0 was maximal), so there must be some state s^j such that $t_{b'}^{ij} > 0$ and $A_j^{n_0} > 0$, (in order for the term $t_{b'}^{ij}A_j^{n_0}$ to contribute some positive value to $A_i^{n_0+1}$). Finally, let p be the probability of safely entering s^i in $m - (n_0 + 1)$ steps (i.e., the sum over all paths that safely reach s^i of the probability of taking that path by choosing the actions specified by the agent's expected safest policy). Then by the chain rule,

$$\frac{\partial g^m(s,a)}{\partial x_{b'}^{ij}}\bigg|_{\mathbf{x}=\mathbf{t}} = p\left(1 \times A_j^{n_0} + t_{b'}^{ij} \times \left.\frac{\left((P'_{n_0-1}[\mathbf{x}])\dots(P'_0[\mathbf{x}])g^0\right)_j}{\partial x_{ij}}\right|_{\mathbf{x}=\mathbf{t}}\right) > 0$$

since clearly $\frac{\left((P'_{n_0-1}[\mathbf{x}])\dots(P'_0[\mathbf{x}])g^0\right)_j}{\partial x_{ij}}\Big|_{\mathbf{x}=\mathbf{t}}$ cannot be negative. On the other hand,

$$\begin{split} \frac{\partial g^m(s,a)}{\partial x_{b'}^{il}}\Big|_{\mathbf{x}=\mathbf{t}} &= p\left(1 \times (A^{n_0})_l + t_{b'}^{il} \times \left.\frac{\left((P'_{n_0-1}[\mathbf{x}])...(P'_0[\mathbf{x}])g^0\right)_l}{\partial x_{b'}^{il}}\right|_{\mathbf{x}=\mathbf{t}}\right) \\ &= p\left(1 \times 0 + t_{b'}^{il} \times \left.\frac{\left((P'_{n_0-1}[\mathbf{x}])...(P'_0[\mathbf{x}])g^0\right)_l}{\partial x_{b'}^{il}}\right|_{\mathbf{x}=\mathbf{t}}\right) = 0 \end{split}$$

since only one of $t_{b'}^{il}$ and $\frac{\left((P'_{n_0-1}[\mathbf{x}])\dots(P'_0[\mathbf{x}])g^0\right)_l}{\partial x_{b'}^{il}}\bigg|_{\mathbf{x}=\mathbf{t}}$ can be nonzero - if increasing the value of $t_{b'}^{il}$ could increase the value of $(A^{n_0})_l = \left((P'_{n_0-1}[\mathbf{t}])\dots(P'_0[\mathbf{t}])g^0\right)_l$ from 0 to greater than 0, then $t_{b'}^{il}$ must have been 0 since $\left((P'_{n_0-1}[\mathbf{t}])\dots(P'_0[\mathbf{t}])g^0\right)_l$ is a sum of products of values from \mathbf{t} , all of which are non-negative.

Hence we have found states s^i, s^j, s^l and an action b' such that the derivatives $\frac{\partial g^m(s,a)}{\partial x_{b'}^{ij}}\Big|_{\mathbf{x}=\mathbf{t}}$ and $\frac{\partial g^m(s,a)}{\partial x_{b'}^{il}}\Big|_{\mathbf{x}=\mathbf{t}}$ are distinct.

Hence the claim.

The only detail left to note is that we assumed that $g^m(s, a)[t]$ is not either equal to 0 or 1. This assumption is reasonable to make, because if it did not hold, then either our agent would be doomed to enter an unsafe state within m steps, or there is no chance of entering an unsafe state within m steps, according to the agent's expected safest actions. Since what matters to us is how the agent manages risk, situations involving risk 1 or risk 0 are irrelevant.

B Confidence Bound on the Risk

To estimate a confidence bound on the risk, we appeal to the Cantelli Inequality, which is a one-sided Chebychev bound (Cantelli 1929), and states that for a real-valued random variable ρ with expectation $\mathbb{E}[\rho]$ and variance $Var[\rho]$, for $\lambda > 0$ we have

$$\Pr(\varrho \le \mathbb{E}[\varrho] + \lambda) \ge 1 - \frac{Var[\varrho]}{Var[\varrho] + \lambda^2}$$

If we let $C := 1 - \frac{Var[\varrho]}{Var[\varrho] + \lambda^2}$, then rearranging we get that $\lambda = \sqrt{\frac{Var[\varrho]C}{1-C}}$. Thus for a variable ϱ that represents some sort of risk, and for some value of 0 < C < 1, we can say

$$\Pr(\varrho \le P) \ge C$$

where $\Phi := \mathbb{E}[\varrho] + \sqrt{\frac{Var[\varrho]C}{1-C}}$. In words, "there is at least C chance that the risk is at most Φ ." Alternatively, "we are at least $\frac{C}{100}\%$ confident that the risk is at most Φ ."

C Risk Estimation

To understand what exactly $\bar{\varrho}^m(s,a)$ is an approximation of, consider instead calculating this risk using the true transition probabilities t_a^{kj} , We would get

$$\rho^{n+1}(s^k, a) := \begin{cases} 1 & \text{if } s^k \text{ is observed and unsafe} \\ \sum_{j=1}^N t_a^{kj} \rho^n(s^j) & \text{otherwise} \end{cases}$$
(21)

$$\rho^{n+1}(s^k) := \begin{cases} 1 & \text{if } s^k \text{ is observed and unsafe} \\ \rho^{n+1}\left(s^k, \arg\min_{a \in A} \bar{\varrho}^{n+1}(s^k, a)\right) & \text{otherwise} \end{cases}$$
(22)

$$\rho^0(s^k) := \mathbb{1}(s^k \text{ is observed and unsafe})$$
(23)

Note that we crucially still take the minimum risk action a according to the agent's approximation $\bar{\varrho}^{n+1}(s^k, a)$. In this case, the term $\rho^m(s, a)$ is the true probability of entering an unsafe state after selecting action a in the agent's current state s and thereafter selecting the actions that *the agent currently believes* will minimize the probability of entering an unsafe state over the horizon m. $\bar{\varrho}^m(s, a)$ is the agent's approximation of $\rho^m(s, a)$.

We will later justify the use of $\bar{\varrho}^m(s, a)$ as an approximation of $\rho^m(s, a)$, but for now let us consider why it makes sense to define *m*-step risk as $\rho^m(s, a)$. This because the action *a* that minimizes believed risk is the action that the agent would choose if it was trying to behave as safely as possible, what I will call going into 'safety mode'. Consider the motivating example of a pilot learning to fly a remote control helicopter by incrementally expanding the set of actions they feels safe taking. They start by generating just enough lift to begin flying, then immediately land back down again. They repeat this process a few times until they feel that they have a good understanding of how the helicopter responds to this limited range of inputs. Then they take a risk (by either flying a bit higher, or attempting to move horizontally) and once again immediately land. As they repeat this process of taking small risks and landing to remain safe, they begin to expand their comfort zone. At some point after taking a risk, they will feel comfortable just coming back to a hovering position rather than landing, once they have become confident that they can hover safely. This suggests that a natural process for learning to operate in the face of risks is to repeatedly take small risks followed by going into safety mode until back in a confidently safe state. Thus, when calculating how risky an action is, it makes sense to consider the probability of entering an unsafe state given that after the action the agent will enter safety mode. $\rho^m(s, a)$ does exactly this.

As mentioned earlier, the other reason for defining the risk $\rho^m(s, a)$ in this way is that it makes it possible for the agent to attempt to calculate the risk without having to reason about the inter-dependency between the calculated risk and the agent's future actions. However, it does more than this. We will see in the next section that it in fact allows the agent to view $\bar{\varrho}^m(s, a)$ as (an approximation of) the expected value of a random variable for the believed risk, where we can also approximate the *variance* of that random variable, allowing for deeper reasoning about action-selection for Safe RL.