See, Say, and Segment: Teaching LMMs to Overcome False Premises

Tsung-Han Wu* Giscard Biamby* David Chan Lisa Dunlap Ritwik Gupta Xudong Wang Joseph E. Gonzalez Trevor Darrell University of California, Berkeley

Abstract

Current open-source Large Multimodal Models (LMMs) excel at tasks such as open-vocabulary language grounding and segmentation but can suffer under false premises when queries imply the existence of something that is not actually present in the image. We observe that existing methods that fine-tune an LMM to segment images significantly degrade their ability to reliably determine ("see") if an object is present and to interact naturally with humans ("say"), a form of catastrophic forgetting. In this work, we propose a cascading and joint training approach for LMMs to solve this task, avoiding catastrophic forgetting of previous skills. Our resulting model can "see" by detecting whether objects are present in an image, "say" by telling the user if they are not, proposing alternative queries or correcting semantic errors in the query, and finally "segment" by outputting the mask of the desired objects if they exist. Additionally, we introduce a novel False Premise Correction benchmark dataset, an extension of existing RefCOCO(+/g) referring segmentation datasets (which we call FP-RefCOCO(+/g)). The results show that our method not only detects false premises up to 55% better than existing approaches, but under false premise conditions produces relative cIOU improvements of more than 31% over baselines, and produces natural language feedback judged helpful up to 67% of the time.

1. Introduction

Perception systems engaging with real-world environments often need to understand and respond to complex queries such as "find the keys with the purple heart on them" or "bring me the remote for the television." Solving such complex visual tasks can require active reasoning, world knowledge, and an implicit understanding of the scene which are often unavailable to simple visual perception systems [34]. An extension of referring segmentation [23], "reasoning segmentation," requires that models are capable not only of understanding the query but reasoning on the query as well.



Figure 1. False premise failures with LMMs: contemporary opensource LMMs combined with segmentation decoders are able to generate referring segments effectively but have difficulty on segmentation questions which ask the model to refer to something that is not present in the image. SESAME, our See-Say-Segment LMM, uses model chaining and joint training to overcome this problem.

However, what if the "keys with the purple heart" do not exist in the scene? While recent methods for reasoning segmentation have shown remarkable performance on "positive" queries where the query object exists in the scene, most existing approaches for reasoning segmentation fail to account for this "false premise" scenario [34], and happily produce a hallucinated segmentation even when the objects associated with the query do not exist in the image [38, 69] (see Fig. 1). It is desirable for robust reasoning segmentation systems to not only respond in the negative but to also propose corrected expressions when appropriate. Such robust systems should first be able to "see", by detecting if an object from the query is present in an image, then "say" something about the object itself if it's not there, suggesting alternatives to the user's query and optionally providing additional helpful information in the scene, before finally being able to "seg**ment"** by showing *where* in an image an object is grounded, if the user has not withdrawn their request.

Until now, "false premise"-aware approaches have focused on the "see" and "segment" components, often using two-stage cascaded approaches, where an auxiliary classifier is used to "see" and a segmentation backbone is used to "segment" [38, 65, 69]. These pipeline-based approaches do not demonstrate reasoning ability when interpreting a reference and can not engage with users in task-directed dialogue; they

¹*Equal contribution.

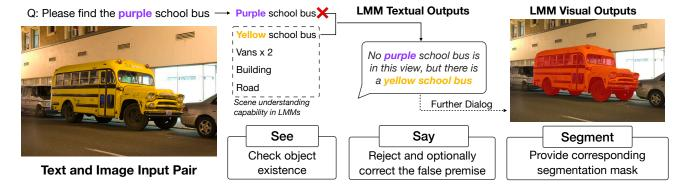


Figure 2. SESAME is an LMM that can "see" whether objects are detected in an image and "say" by telling the user if they are there or not. When appropriate, alternative queries can be offered or semantic errors corrected in the query. SEASAME can then "segment" by returning the mask of the desired object.

cannot "say" anything about the query if it is incorrect, unfortunately letting users continue with erroneous assumptions and queries without correction.

Addressing this unexplored area, we introduce a novel dataset and associated benchmarks, dubbed FP-RefCOCO, FP-RefCOCO+, and FP-RefCOCOg. These datasets, an expansion from RefCOCO(+/g) [44,77], are augmented with context-aware false-premise queries via Large Language Models (LLMs), which are essential to train and evaluate a model's ability to "see", "say" and "segment". In this new task, we find that existing open-source LMM-based referring segmentation approaches often fail to "see" and "say" due to catastrophic forgetting during instruction fine-tuning.

To counter this issue, we develop two reasoning segmentation methods resilient to false premises. Our method includes a cascading models approach and an all-encompassing LMM, *SESAME* (SEe, SAy, segMEnt), which is jointly trained with our novel dataset. By leveraging the reasoning and referencing nature capabilities of contemporary LMMs, these methods can not only "see" and "segment" but also "say" what is necessary to reject or even correct a query. In summary, our contributions include the introduction of a novel benchmark dataset and:

- An LMM that can "see": We analyze the ways in which
 existing approaches for reasoning segmentation fail to recognize false premise queries, and show that cascading
 models and joint data fine-tuning to produce relative accuracy improvements of up to 55.45% over a baseline's
 ability to detect false-premise queries.
- An LMMs that can "say": We further show our approach
 is novel in that it can give helpful feedback about the query,
 and demonstrate that such feedback is judged to be helpful
 up to 67% of the time.
- An LMM that can "segment": Finally, we demonstrate
 the importance of false-premise robustness in improvements in segmentation quality, showing that robust false-

premise training can result in relative cIoU improvements over baselines of up to **31.65%**.

2. Related Work

Reasoning segmentation, a subset of referring segmentation, introduced by Lai *et al.* [34], focuses on complex reasoning tasks in addition to localized references. Reasoning segmentation exists in contrast to the more global tasks of semantic segmentation, which assigns class labels to every pixel in an image [1, 7, 9, 18, 25, 33, 41, 48, 58, 59, 62, 63, 72, 76, 81–83, 86], instance segmentation, which detects pixels corresponding to instances of objects in a scene [10, 20, 80], and panoptic segmentation, which solve both instance and semantic segmentation problems simultaneously [8, 31, 37, 70]. It is also more fine-grained than approaches for referring object grounding and reasoning [5, 6, 15, 24, 35, 52, 61, 73, 75, 78, 79, 84], as these approaches operate on bounding boxes corresponding to objects, and do not seek to localize the pixels of the objects directly.

The current state-of-the-art for reasoning segmentation, LISA [34], uses a pre-trained large multimodal model fine-tuned to output segmentation tokens for each image. While LISA is capable of complex reasoning, it is trained in a manner which encourages producing segmentation/region outputs, even in the presence of a false-premise query. Similar to LISA, X-Decoder [87] and SEEM [88] can both produce pixel-level segmentation and language tokens, however focus on multi-task performance, and struggle to perform complex reasoning segmentation tasks [34].

While our proposed method is the first to explore false premises in the field of reasoning segmentation, understanding and detecting false premises has been studied in several other areas in computer vision [13] including visual question answering [56], image/text matching [16, 17, 30, 51, 71], image-grounded conversation [47], tool usage [64] and hal-

True Referring Segmentation Data: refCOCO(+/g)







A brown and black bird perching

LLM-based Augmentation



A cat on the chair

(a) Augmented false-	premise expression	n containing simila	r obiects.	, attributes or relations
(a) / taginontoa raico	promise expression	n oontaning ontina	CDJCCtC,	attributed or rolations

An **orangutan** in a green shirt on the left elephant A man in a green shirt **under** the left elephant A **yellow and red** bird perching
A brown and black **bear** perching

A cat **below the chair**A **dog** on the desk

(b) Prior non-LLM Augmentation: Randomly sample instances and sentences from COCO

An mug in a green shirt on the left elephant A giraffe eating together

A pink and blue bird perching
A brown and black plate on the table

A cat behind the people A pizza on the chair

Figure 3. FP-RefCOCO Dataset Creation. Using refCOCO for base images, we employ an LLM to create a false-premise referring segmentation dataset with similar objects, attributes, and relations. Such paired examples enable the the creation of specific correction ground truth that is more specific than baseline methods which simply sample positive and negative examples. This data allows us to train an LMM that has robust reasoning reference capabilities.

lucination detection [57]. Indeed, it has long been known in visual question answering that sometimes the image cannot entail any of the possible answers, and both datasets [19, 26, 28, 40, 43, 60] and methods [36, 43, 45, 46, 53, 68] have been developed which can evaluate and correct for false premises in the case of question answering. Generally, methods for detecting false premises fall into a cascaded approach with two components, a "detection" model which is designed to determine if the question is answerable ("see"), and the standard "answering" model, which actually answers the question [36, 45, 46, 53, 65].

Beyond question answering, several explicit measures have been designed which use pre-trained vision and language models to determine how closely text matches with a related image [11, 12, 21, 27, 29, 54, 74], however while such measures can detect image/text relevance, they can neither "segment" nor "say".

Closest to our work, Wang et al. [65] introduce a cascaded method for referring segmentation in the presence of false premises composed of an entity detection module, an expression parsing module (which parses objects using a textual scene graph), and a complex entity/relationship matching detection method based on WordNet distances. While this method is capable of understanding false premises and giving feedback in referring expressions, it cannot handle open-domain language commonly found in reasoning segmentation tasks and is restricted to closed-domain tasks with fixed vocabularies. Our work is the first approach which

enables false premise detection and language feedback in open-domain reasoning segmentation tasks.

3. A New Dataset and Benchmark for False Premise Correction

Dialog-based models with the ability to segment and reason are traditionally trained on referring expression datasets which tend to only contain positive examples—examples that contain the object pertaining to the query language. Models trained under these conditions will always produce positive results, regardless of the truthfulness of the premise. Prior false-premise strategies to tackle this often integrate a classifier ahead of the segmentation module [38, 69], but this solution can be too restrictive, limiting the LMMs in engaging with diverse, open-domain conversational scenarios.

In response, we alter both the task and the data to facilitate the ability for models to provide more human-like responses when presented with a question about a non-existent object. This new task, False Premise Correction, expects models to suggest an alternative referring expression that more closely matches an object in the image if prompted with a query that describes a missing object.

Although existing datasets such as R-RefCOCO [69] include queries referring to non-existent items in images, their method of generating negative expressions through naive random sampling often lacks context awareness. This limitation significantly reduces their effectiveness for false-premise correction tasks. Consider an image with a cat on a chair

Dataset	Split	Images	Objects	Sentences	Positive Sentences	Negative Sentences
FP-RefCOCO	train	16,992	42,278	234,445	120,191	114,254
	val	1,500	3,805	20,962	10,758	10,204
	testA	750	1,975	11,205	5,726	5,479
	testB	750	1,798	9,514	4,889	4,625
	Total	19,992	49,856	276,126	141,564	134,562
FP-RefCOCO+	train	16,994	42,404	234,892	120,624	114,268
	val	1,500	3,811	21,094	10,834	10,260
	testA	750	1,975	11,061	5,657	5,404
	testB	750	1,810	9,883	5,095	4,788
	Total	19,994	50,000	276,930	142,210	134,720
FP-RefCOCOg	train	21,899	42,246	157,866	80,512	77,354
	val	1,300	2,573	9,554	4,896	4,658
	test	2,600	5,023	18,830	9,602	9,228
	Total	25,799	49,822	186,250	95,010	91,240

Table 1. Details for the FP-RefCOCO datasets, and train/val/test splits. Our dataset splits mirror those of RefCOCO (unc), RefCOCO+ (unc), and RefCOCOg (umd). To each original dataset, we have appended an approximately equal number of negative referring expressions, each coupled with a corresponding corrected sentence, thus creating an augmented dataset specifically for the False Premise Correction task.

as in Fig. 3 (b): contextually valid false premises that could be logically corrected to "a cat on the chair" might include phrases like "a cat under the chair" or "a dog on the chair." However, R-RefCOCO typically produces less suitable examples, such as "a pizza on the chair" or "a cat behind the people," which do not align with realistic model correction expectations. Furthermore, these datasets do not provide a direct link between each false premise query and its corresponding correct alternative, a critical aspect for effective training and evaluation in false premise correction.

To address these issues, we present FP-RefCOCO(+/g), a new benchmark dataset building upon the RefCOCO(+/g) referring segmentation datasets [44, 77]. For each image, FP-RefCOCO(+/g) not only incorporates the original positive referring queries but also pairs them with a diverse range of contextually related false premise queries. To generate negative samples, we modify a single element (object, adjective, or relation) in the positive referring expressions by prompting the OpenAI GPT-3.5-turbo model [2]. As depicted in Fig. 3 (a), our LLM-based augmentation strategy yields false premise queries that are more closely aligned with the context. After some basic data cleaning to ensure the responses are parseable, we end up with a nearly 1:1 positive/negative sample ratio and the same train/test/val splits as RefCOCO(+/g). Full statistics are provided in Tab. 1.

The FP-RefCOCO(+/g) benchmark dataset enables the evaluation and training of Language and Multimodal Models (LMMs) in open-domain reasoning and segmentation tasks, focusing on three essential capabilities: "See," "Say," and "Segment." In Tab. 2 and Tab. 3, the statistics showed significant limitations of the state-of-the-art model, LISA [34],

particularly in its complete inability to reject non-existent items ("See") with 0% recall on false premise query or to provide any appropriate corrections ("Say"). LISA predicts a segmentation for all false premise sentences, resulting in an approximately 30% reduction in segmentation cIoU compared to the original dataset without any false premise queries. In response, we developed and trained an integrated LMM to achieve notable improvements across all three capabilities, which is detailed in Sec. 4.

4. An LMM that can See, Say, and Segment

To enable intelligent interaction systems that simultaneously possess the abilities to see, say, and segment, we first introduce a novel approach cascading various LMMs with distinct functionalities. We then present *SESAME*, a unified **SE**e, **SA**y, seg**ME**nt model with the aid of our curated dataset described above.

Existing generic LMMs for VQA, such as GPT-4V [50] or LLaVA [39], are adept at identifying objects in images and suggesting alternatives when necessary. However, segmentation-specialized LMMs such as LISA, while capable of generating segmentation masks given diverse language prompts, struggle with queries about non-existent objects. In these cases, LISA often produces segmentation masks but fails to provide relevant feedback, typically offering generic responses like "Sure, it is [SEG]." This behavior deviates from our desired outcome, indicating a need for more context-aware responses in advanced interaction systems. As shown in Tab. 2, there is a significant degradation in the performance of "seeing" and "saying". Intriguingly,

	FP-RefCOCO		FP-RefCOCO+			FP-RefCOCOg			
Method	See	Say	Segment	See	Say	Segment	See	Say	Segment
LISA	51.36	0.00	44.00	51.32	0.00	39.62	51.25	0.00	39.64
Cascading (Ours)	75.59	0.35	55.18	75.03	0.42	48.64	76.07	0.55	49.98
SESAME (Ours)	79.84	0.63	57.93	80.00	0.61	50.81	81.78	0.67	53.79

Table 2. SESAME (ours) and existing methods on various referring segmentation tasks. The See scores measure the binary classification accuracy. Say is measured via CLAIR score, which ranks the similarity of the suggested false premise correction against positive referring expressions for the same referent. The Segment scores are (cIoU).

	See		Segment (cIoU)			
Method	Recall (FP)	Recall (TP)	0% FP	25% FP	50% FP	75% FP
LISA	0.00	100.00	67.99	52.36	39.64	34.15
Cascading (Ours)	58.76	94.64	65.77	58.53	49.98	45.82
SESAME (Ours)	67.89	96.64	66.02	60.64	53.79	49.79

Table 3. Ablation on the amount of false premise data used at test time, for See and Segment scores on the FP-RefCOCOg dataset. *SESAME* (ours) demonstrates superior segmentation performance even the false premise sampling rate is as high as 75%.

the original LLaVA model which LISA is based on, prior to its fine-tuning for segmentation capabilities, did possess these abilities. This indicates a critical issue in the realm of LMMs – the challenge of catastrophic forgetting during the process of learning new skills.

To address this, we first propose a cascading approach for the False Premise Correction task. The first-stage LMM detects the presence or absence of objects in images and also engages in dialogue with users, providing clarifications or alternative suggestions when necessary. Once an object's presence is confirmed, the query can then be passed to the second LMM which specializes in the task of "segmentation." This second-stage model is a segmentation-focused LMM [34] that performs referring segmentation via prompts in the form of "Please help me segment X in the image" and has high performance in both conventional semantic segmentation and complex reasoning segmentation tasks. This method coordinates between the two LMMs via prompt chaining with the first excelling in accurate object detection and contextual language response and the second in detailed image segmentation.

However, a single model with all three capabilities is desired, but as described above existing approaches "forget" how to "see" and "say". We address the catastrophic forgetting problem by utilizing a joint-training strategy. As in [34] we instantiate *SESAME* with LLaVa-v1.5 [39] for the "see" and "say" portions of the pipeline and Segment Anything [32] as the segmentation backbone.

This training utilizes three distinct datasets: the train split ("train" from Tab. 1) of the custom-designed FP-RefCOCO(+/g), the LLaVA VQA instruction finetuning dataset, and the train splits from R-RefCOCO(+/g). We call this the unified training set. The FP-RefCOCO(+/g)

dataset comprises both positive and negative queries, with the incorrect ones being amended and always related to their original versions. In contrast, R-RefCOCO(+/g) includes randomly selected nonexistent COCO objects, which lack contextual relevance to the images; this dataset is employed to train the model to simply reject non-existent objects rather than offer corrections.

We distributed FP-RefCOCO(+/g), LLaVA VQA, and R-RefCOCO(+/g) in a 7:2:1 ratio for each training cycle. For FP-RefCOCO(+/g) we specifically maintained a 9:1 ratio of true to false queries to ensure a balanced focus on the model's 'say' and segmentation tasks. Training with R-RefCOCO(+/g) conditions the model to dismiss false premises without proposing alternatives. Relying solely on FP-RefCOCO could lead the model to generate speculative outputs, such as arbitrarily altering 'left' to 'right', without genuine image analysis. This issue is detailed in our ablation study (Fig. 6). Finally, the LLaVA VQA dataset, focused solely on visual question answering, is integrated to retain the model's competence in this field.

This simple yet effective approach enables the fine-tuned model to acquire new segmentation skills while preserving its innate "see" and "say" abilities. Unlike previous methods [38, 69] that used an auxiliary branch for binary responses to detect true/false premise queries, our approach seamlessly integrates the "see" and "say" abilities within the inherent capabilities of the LMM. This integration results in a more streamlined model capable of multitasking. The enhanced LMM demonstrates an improved ability to not only accurately segment objects in images while also engaging in intelligent dialogue, handling both existent and non-existent objects with equal finesse.

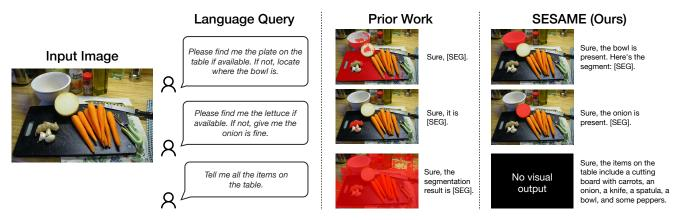


Figure 4. In contrast to prior work (the output of the LISA [34] is shown above), SESAME is able to handle more complicated conditional reasoning and instruction, and is able to not output a segment when it is not requested.

5. Experimental Results

Implementation Details. SESAME's LMM backbone, LLaVA-v1.5-7B, and segmentation decoder, SAM, are finetuned for 10 epochs via LoRA [22] using the unified training dataset described in Sec. 4. Our loss function combines dice and binary cross-entropy losses for segmentation, along with cross-entropy loss for sentence prediction tasks. We employed the AdamW optimizer with a learning rate of 3e-4, setting the batch size to 10 and the gradient accumulation steps to 5. The total training time was approximately 24 hours on a single DGX A100 80GB GPU. To ensure fair comparisons, following [34], we carefully excluded images from the training set that were also present in the test or validation sets. This step was crucial to avoid data contamination, especially as we merged FP-RefCOCO, FP-RefCOCO+, and FP-RefCOCOg into a unified training set, each having unique data splits. We will make our code available for future research and applications.

5.1. Results

In our experiments, we assessed the "See", "Say", and "Segment" capabilities of *SESAME*, our cascading method (combining the off-the-shelf LLaVA-v1.5-7B and LISA-7B), and the baseline model LISA-7B. Results are reported on the test sets of FP-RefCOCO(+/g) in Tab. 2.

Detection. Models' ability to "See" is evaluated using binary classification accuracy, a metric that determines whether models can accurately discern the presence or absence of an object referenced in an image. In this evaluation, *SESAME* achieves an accuracy of 79.84%, outperforming both the cascading method (75.59%) and LISA-7B (51.4%). LISA-7B, expectedly, underperforms due to its constant erroneous assumption that the prompted object exists in the scene. The superior detection accuracy of *SESAME* when compared to the cascading method stems from our enhanced fine-tuning approach. This approach integrates a more extensive and

balanced collection of both positive and negative referring expression training data, unlike the standard VQA dataset used in the conventional LLaVA-v1.5 fine-tuning process.

Description. We evaluate a model's ability to "Say" through a modified CLAIR metric [4]. CLAIR uses an LLM (OpenAI's GPT-4 [49]) to provide scores for candidate captions compared against a reference caption set, outputting a similarity score in [0, 1]. We use the model's corrected referring expression as the candidate and compare it against the set of positive sample referring expressions belonging to the same referent in the image. We modified CLAIR to return the score of the best match to the reference set. When there are multiple objects with referring expression annotations in the same image, we only score the suggested correction against expressions for the same object instance.

The cascading method, employing LLaVA for the "say" function, demonstrates superior performance, surpassing the finetuned LISA which appears to lose all the capability. This finding underscores the problem in LISA's fine-tuning process. In contrast, SESAME achieves much higher CLAIR scores (0.63, 0.61, 0.67) than the cascading method (0.35, 0.42, 0.55) on all three datasets. We theorize this is because SESAME is fine-tuned on our customized false premise data with ground truth false premise corrections that encourage the model to learn to suggest the same referent rather than other irrelevant objects in the image.

Segmentation. The segmentation performance is measured using the cIoU metric, following established protocols in previous conventional and false-premise referring segmentation studies [34, 38, 69]. This metric assesses the cumulative intersection over cumulative union. As expected, as *SESAME* has the best "See" ability, it consistently skips the creation of segmentation masks for false premise queries, thereby achieving the highest cIoU scores. Conversely, the baseline LISA model, which produced segmentation masks for all false premise queries, recorded the lowest cIoU scores.

Туре	Input	Prior Work	SESAME (Ours)
Relevant Objects	Please segment the lion in the image.	Sure, [SEG].	No lion in sight, but giraffe is noticeable.
Irrelevant Objects	Find me the bicycle in the image.	Sure, [SEG].	No bicycle is visible in this image.
Similar Attributes	Please segment the woman in white dress with scarf in the scene.	Sure, [SEG].	No woman in white dress with scarf here, but there is a woman in black dress with scarf.
Analogous Concept	Find the basketball player	Sure, it is [SEG].	The basketball player isn't in the image, but the tennis
Related Activities	in the image. Find me the woman playing video games here.	Sure, [SEG].	player is. The woman playing video games isn't here, but the woman using a food processor is.

Figure 5. Not only is SESAME robust to false premises, and does not attempt to incorrectly predict a segmentation mask when an object or concept is not actually present in the image, but it is able to use commonsense reasoning to suggest relevant objects or concepts when a similar instance is present, and output the segmentation mask of that instance.







Sure, it is [SEG].



The left bookshelf isn't in the shot, but there is a right bookshelf.

(b) Hallucination

No visual

output



There is no bookshelf in the image.

Figure 6. Ablation Studies: (a) Prior work hallucinates a segmentation even though there is no bookcase. (b) If we force the model to correct all the false premise queries, it correctly detects that there is no left bookcase in the image, but still hallucinates a "right bookcase" in the text response, likely because relational expressions are often reversed (e.g., "left" to "right") when modified to form negative samples. (c) SESAME addresses the hallucination problem by adding R-RefCOCO(+/g) into the unified train set, and allowing the model to simply respond that the requested object was not found rather than requiring it to provide an alternative expression.

5.2. Discussions

Proportion of False-premise Queries. An essential part of our analysis involved varying the proportion of false premise queries in our test set, as detailed in Tab. 3. A 0% false premise (FP) scenario is equivalent to the RefCOCOg evaluation, while a 50% FP mirrors the FP-RefCOCOg dataset. These findings underscore that despite fine-tuning, models, including SESAME, still have considerable potential for improvement, specifically in detecting false premises (FP) with the highest Recall in false premise query being only 67.89%. This capability is particularly crucial as increasing FP proportions directly impacts the performance of downstream segmentation cIoU score.

Handling Complex Instructions. A particularly notable example in Fig. 4 showcases SESAME's ability to process and respond to complex user prompts. This includes segmenting an alternative object based on a conditional query and engaging in VQA only without generating a segmentation mask. In contrast, previous models like LISA lacked these capabilities, severely limiting their human-like interaction potential. This finding also suggests that SESAME could be extended to multi-round interactions, where a user might request an intelligent agent to first summarize a scene and then focus on segmenting specific objects of interest.

Significance of False Premise Rejection. We also investigated the impact of integrating the R-RefCOCO(+/g) dataset, specifically designed for false premise rejection, into our training process. Excluding these data often led models to rely on superficial word modifications in their responses instead of genuinely interpreting the image context. This reliance aggravated the issue of hallucination and resulted in lower scores in the "Say" capability. A striking illustration of this phenomenon is presented in Fig. 6.

Method	refCOCO	refCOCO+	refCOCOg
MCN [42]	62.4	50.6	49.2
VLT [14]	67.5	56.3	55.0
CRIS [66]	70.5	62.3	59.9
LAVT [73]	72.7	62.1	61.2
ReLA [38]	73.8	66.0	65.0
X-Decoder [87]	-	-	64.6
SEEM [88]	-	-	65.7
LISA-7B [34]	74.9	65.1	67.9
SESAME (Ours)	74.7	64.9	66.1

Table 4. Even though our method is trained to do both see, say, and segment simultaneously, our model is still on par with prior methods on natural setting.

Performance in Established Referring Segmentation **Benchmarks.** Finally, we assessed *SESAME* in traditional referring segmentation benchmarks with only positive queries. The results in Tab. 4 demonstrated the comparison between our method and several existing approaches. While our model is adept at handling false premises and enhancing dialogue interaction, it does not compromise the segmentation abilities. This indicates that our joint training approach, which fine-tunes LMMs with a tailored dataset, successfully achieving great segmentation capabilities while maintaining robust performance in LMM's basic ability to see and say.

6. Conclusion

In this study, we tackle the overlooked issue within the realm of LMMs: false premise segmentation queries. We not only highlight this challenge in existing LMM methodologies but also introduce a pioneering task known as False Premise Correction, necessitating capabilities to "See," "Say," and "Segment." Alongside this new task, we present FP-RefCOCO(+/g), a specially designed dataset for evaluating LMMs on these essential skills. To address this challenge, we employ innovative cascading and joint training techniques. Our integrated LMM, SESAME, demonstrates substantial improvement in detecting the presence of objects ("see"), advising users about non-existent objects or modifying queries accordingly ("say"), and precisely segmenting objects that are actually present in the image ("segment"). This research fills a critical gap in LMM capabilities and sets a strong foundation for future explorations into improving LMM interactions in diverse and real-world applications.

Acknowledgements

This work was supported in part by funding from the DoD and from the BAIR Commons program.

References

- Vijay Badrinarayanan, Alex Kendall, and Roberto Cipolla. Segnet: A deep convolutional encoder-decoder architecture for image segmentation. *TPAMI*, 2017.
- [2] Tom Brown, Benjamin Mann, Nick Ryder, Melanie Subbiah, Jared D Kaplan, Prafulla Dhariwal, Arvind Neelakantan, Pranav Shyam, Girish Sastry, Amanda Askell, et al. Language models are few-shot learners. Advances in neural information processing systems, 33:1877–1901, 2020. 4
- [3] Holger Caesar, Jasper Uijlings, and Vittorio Ferrari. Cocostuff: Thing and stuff classes in context. In CVPR, 2018.
- [4] David Chan, Suzanne Petryk, Joseph E Gonzalez, Trevor Darrell, and John Canny. Clair: Evaluating image captions with large language models. arXiv preprint arXiv:2310.12971, 2023. 6, 13
- [5] Chi Chen, Ruoyu Qin, Fuwen Luo, Xiaoyue Mi, Peng Li, Maosong Sun, and Yang Liu. Position-enhanced visual instruction tuning for multimodal large language models. arXiv preprint arXiv:2308.13437, 2023. 2
- [6] Keqin Chen, Zhao Zhang, Weili Zeng, Richong Zhang, Feng Zhu, and Rui Zhao. Shikra: Unleashing multimodal llm's referential dialogue magic. arXiv preprint arXiv:2306.15195, 2023. 2
- [7] Liang-Chieh Chen, George Papandreou, Iasonas Kokkinos, Kevin Murphy, and Alan L. Yuille. Deeplab: Semantic image segmentation with deep convolutional nets, atrous convolution, and fully connected crfs. *TPAMI*, 2018. 2
- [8] Bowen Cheng, Maxwell D Collins, Yukun Zhu, Ting Liu, Thomas S Huang, Hartwig Adam, and Liang-Chieh Chen. Panoptic-deeplab: A simple, strong, and fast baseline for bottom-up panoptic segmentation. In CVPR, 2020. 2
- [9] Bowen Cheng, Alex Schwing, and Alexander Kirillov. Perpixel classification is not all you need for semantic segmentation. *NeurIPS*, 2021.
- [10] Bowen Cheng, Ishan Misra, Alexander G Schwing, Alexander Kirillov, and Rohit Girdhar. Masked-attention mask transformer for universal image segmentation. In CVPR, 2022.
 2
- [11] Jaemin Cho, Abhay Zala, and Mohit Bansal. Visual programming for text-to-image generation and evaluation. *arXiv* preprint arXiv:2305.15328, 2023. 3
- [12] Yin Cui, Guandao Yang, Andreas Veit, Xun Huang, and Serge J. Belongie. Learning to evaluate image captioning. In 2018 IEEE Conference on Computer Vision and Pattern Recognition, CVPR 2018, Salt Lake City, UT, USA, June 18-22, 2018, pages 5804–5812. IEEE Computer Society, 2018.
- [13] Ernest Davis. Unanswerable questions about images and texts. *Frontiers in Artificial Intelligence*, 3:51, 2020. 2
- [14] Henghui Ding, Chang Liu, Suchen Wang, and Xudong Jiang. Vision-language transformer and query generation for referring segmentation. In *ICCV*, 2021. 8
- [15] Henghui Ding, Chang Liu, Suchen Wang, and Xudong Jiang. Vlt: Vision-language transformer and query generation for referring segmentation. *IEEE Transactions on Pattern Analysis and Machine Intelligence*, 2022. 2

- [16] Hao Fang, Saurabh Gupta, Forrest Iandola, Rupesh K Srivastava, Li Deng, Piotr Dollár, Jianfeng Gao, Xiaodong He, Margaret Mitchell, John C Platt, et al. From captions to visual concepts and back. In *Proceedings of the IEEE conference on computer vision and pattern recognition*, pages 1473–1482, 2015. 2
- [17] Yansong Feng and Mirella Lapata. Automatic caption generation for news images. *IEEE transactions on pattern analysis and machine intelligence*, 35(4):797–812, 2012. 2
- [18] Jun Fu, Jing Liu, Haijie Tian, Yong Li, Yongjun Bao, Zhiwei Fang, and Hanqing Lu. Dual attention network for scene segmentation. In CVPR, 2019. 2
- [19] Danna Gurari, Qing Li, Abigale J Stangl, Anhong Guo, Chi Lin, Kristen Grauman, Jiebo Luo, and Jeffrey P Bigham. Vizwiz grand challenge: Answering visual questions from blind people. In *Proceedings of the IEEE conference on computer vision and pattern recognition*, pages 3608–3617, 2018. 3
- [20] Kaiming He, Georgia Gkioxari, Piotr Dollár, and Ross Girshick. Mask r-cnn. In ICCV, 2017. 2
- [21] Jack Hessel, Ari Holtzman, Maxwell Forbes, Ronan Le Bras, and Yejin Choi. CLIPScore: A reference-free evaluation metric for image captioning. In *Proceedings of the 2021 Conference on Empirical Methods in Natural Language Processing*, pages 7514–7528. Association for Computational Linguistics, 2021. 3
- [22] Edward J Hu, Yelong Shen, Phillip Wallis, Zeyuan Allen-Zhu, Yuanzhi Li, Shean Wang, Lu Wang, and Weizhu Chen. Lora: Low-rank adaptation of large language models. arXiv:2106.09685, 2021. 6
- [23] Ronghang Hu, Marcus Rohrbach, and Trevor Darrell. Segmentation from natural language expressions. In Computer Vision–ECCV 2016: 14th European Conference, Amsterdam, The Netherlands, October 11–14, 2016, Proceedings, Part I 14, pages 108–124. Springer, 2016. 1
- [24] Jianqiang Huang, Yu Qin, Jiaxin Qi, Qianru Sun, and Hanwang Zhang. Deconfounded visual grounding. In *Proceedings of the AAAI Conference on Artificial Intelligence*, pages 998–1006, 2022.
- [25] Zilong Huang, Xinggang Wang, Lichao Huang, Chang Huang, Yunchao Wei, and Wenyu Liu. Ccnet: Criss-cross attention for semantic segmentation. In *ICCV*, 2019. 2
- [26] Drew A Hudson and Christopher D Manning. Gqa: A new dataset for real-world visual reasoning and compositional question answering. In *Proceedings of the IEEE/CVF con*ference on computer vision and pattern recognition, pages 6700–6709, 2019. 3
- [27] Ming Jiang, Qiuyuan Huang, Lei Zhang, Xin Wang, Pengchuan Zhang, Zhe Gan, Jana Diesner, and Jianfeng Gao. TIGEr: Text-to-image grounding for image caption evaluation. In Proceedings of the 2019 Conference on Empirical Methods in Natural Language Processing and the 9th International Joint Conference on Natural Language Processing (EMNLP-IJCNLP), pages 2141–2152. Association for Computational Linguistics, 2019. 3
- [28] Justin Johnson, Bharath Hariharan, Laurens Van Der Maaten, Li Fei-Fei, C Lawrence Zitnick, and Ross Girshick. Clevr: A

- diagnostic dataset for compositional language and elementary visual reasoning. In *Proceedings of the IEEE conference on computer vision and pattern recognition*, pages 2901–2910, 2017. 3
- [29] Hassan Kane, Muhammed Yusuf Kocyigit, Ali Abdalla, Pelkins Ajanoh, and Mohamed Coulibali. NUBIA: NeUral based interchangeability assessor for text generation. In Proceedings of the 1st Workshop on Evaluating NLG Evaluation, pages 28–37. Association for Computational Linguistics, 2020. 3
- [30] Andrej Karpathy and Li Fei-Fei. Deep visual-semantic alignments for generating image descriptions. In *Proceedings of the IEEE conference on computer vision and pattern recognition*, pages 3128–3137, 2015. 2
- [31] Alexander Kirillov, Kaiming He, Ross Girshick, Carsten Rother, and Piotr Dollár. Panoptic segmentation. In CVPR, 2019. 2
- [32] Alexander Kirillov, Eric Mintun, Nikhila Ravi, Hanzi Mao, Chloe Rolland, Laura Gustafson, Tete Xiao, Spencer Whitehead, Alexander C Berg, Wan-Yen Lo, et al. Segment anything. arXiv:2304.02643, 2023. 5
- [33] Xin Lai, Zhuotao Tian, Li Jiang, Shu Liu, Hengshuang Zhao, Liwei Wang, and Jiaya Jia. Semi-supervised semantic segmentation with directional context-aware consistency. In CVPR, 2021. 2
- [34] Xin Lai, Zhuotao Tian, Yukang Chen, Yanwei Li, Yuhui Yuan, Shu Liu, and Jiaya Jia. Lisa: Reasoning segmentation via large language model. *arXiv preprint arXiv:2308.00692*, 2023. 1, 2, 4, 5, 6, 8, 13, 15
- [35] Thao Minh Le, Vuong Le, Svetha Venkatesh, and Truyen Tran. Dynamic language binding in relational visual reasoning. *arXiv preprint arXiv:2004.14603*, 2020. 2
- [36] Mengdi Li, Cornelius Weber, and Stefan Wermter. Neural networks for detecting irrelevant questions during visual question answering. In Artificial Neural Networks and Machine Learning–ICANN 2020: 29th International Conference on Artificial Neural Networks, Bratislava, Slovakia, September 15– 18, 2020, Proceedings, Part II 29, pages 786–797. Springer, 2020. 3
- [37] Yanwei Li, Hengshuang Zhao, Xiaojuan Qi, Liwei Wang, Zeming Li, Jian Sun, and Jiaya Jia. Fully convolutional networks for panoptic segmentation. In CVPR, 2021. 2
- [38] Chang Liu, Henghui Ding, and Xudong Jiang. Gres: Generalized referring expression segmentation. In *Proceedings of the IEEE/CVF Conference on Computer Vision and Pattern Recognition*, pages 23592–23601, 2023. 1, 3, 5, 6, 8
- [39] Haotian Liu, Chunyuan Li, Qingyang Wu, and Yong Jae Lee. Visual instruction tuning. *arXiv:2304.08485*, 2023. 4, 5, 13
- [40] Runtao Liu, Chenxi Liu, Yutong Bai, and Alan L Yuille. Clevr-ref+: Diagnosing visual reasoning with referring expressions. In *Proceedings of the IEEE/CVF conference on computer vision and pattern recognition*, pages 4185–4194, 2019. 3
- [41] Wei Liu, Andrew Rabinovich, and Alexander C. Berg. Parsenet: Looking wider to see better. *arXiv*, 2015. 2
- [42] Gen Luo, Yiyi Zhou, Xiaoshuai Sun, Liujuan Cao, Chenglin Wu, Cheng Deng, and Rongrong Ji. Multi-task collaborative network for joint referring expression comprehension and segmentation. In CVPR, 2020. 8

- [43] Aroma Mahendru, Viraj Prabhu, Akrit Mohapatra, Dhruv Batra, and Stefan Lee. The promise of premise: Harnessing question premises in visual question answering. *arXiv* preprint arXiv:1705.00601, 2017. 3
- [44] Junhua Mao, Jonathan Huang, Alexander Toshev, Oana Camburu, Alan L Yuille, and Kevin Murphy. Generation and comprehension of unambiguous object descriptions. In *Proceedings of the IEEE conference on computer vision and pattern recognition*, pages 11–20, 2016. 2, 4
- [45] Akib Mashrur, Wei Luo, Nayyar A Zaidi, and Antonio Robles-Kelly. Semantic multi-modal reprojection for robust visual question answering. In 2022 International Conference on Digital Image Computing: Techniques and Applications (DICTA), pages 1–6. IEEE, 2022. 3
- [46] Akib Mashrur, Wei Luo, Nayyar A Zaidi, and Antonio Robles-Kelly. Robust visual question answering via semantic cross modal augmentation. *Computer Vision and Image Under*standing, page 103862, 2023. 3
- [47] Nasrin Mostafazadeh, Chris Brockett, Bill Dolan, Michel Galley, Jianfeng Gao, Georgios P Spithourakis, and Lucy Vanderwende. Image-grounded conversations: Multimodal context for natural question and response generation. *arXiv* preprint arXiv:1701.08251, 2017. 2
- [48] Hyeonwoo Noh, Seunghoon Hong, and Bohyung Han. Learning deconvolution network for semantic segmentation. In ICCV, 2015. 2
- [49] OpenAI. Gpt-4 technical report. ArXiv, abs/2303.08774, 2023. 6
- [50] OpenAI. Gpt-4v(ision) system card, 2023. 4
- [51] Vicente Ordonez, Girish Kulkarni, and Tamara Berg. Im2text: Describing images using 1 million captioned photographs. Advances in neural information processing systems, 24, 2011.
- [52] Zhiliang Peng, Wenhui Wang, Li Dong, Yaru Hao, Shaohan Huang, Shuming Ma, and Furu Wei. Kosmos-2: Grounding multimodal large language models to the world. arXiv:2306.14824, 2023. 2
- [53] Prakruthi Prabhakar, Nitish Kulkarni, and Linghao Zhang. Question relevance in visual question answering. arXiv preprint arXiv:1807.08435, 2018. 3
- [54] Alec Radford, Jong Wook Kim, Chris Hallacy, Aditya Ramesh, Gabriel Goh, Sandhini Agarwal, Girish Sastry, Amanda Askell, Pamela Mishkin, Jack Clark, Gretchen Krueger, and Ilya Sutskever. Learning transferable visual models from natural language supervision. In Proceedings of the 38th International Conference on Machine Learning, ICML 2021, 18-24 July 2021, Virtual Event, pages 8748–8763. PMLR, 2021. 3
- [55] Vignesh Ramanathan, Anmol Kalia, Vladan Petrovic, Yi Wen, Baixue Zheng, Baishan Guo, Rui Wang, Aaron Marquez, Rama Kovvuri, Abhishek Kadian, et al. Paco: Parts and attributes of common objects. In CVPR, 2023. 13
- [56] Arijit Ray, Gordon Christie, Mohit Bansal, Dhruv Batra, and Devi Parikh. Question relevance in vqa: Identifying nonvisual and false-premise questions. In *Proceedings of the* 2016 Conference on Empirical Methods in Natural Language Processing, pages 919–924, 2016. 2

- [57] Anna Rohrbach, Lisa Anne Hendricks, Kaylee Burns, Trevor Darrell, and Kate Saenko. Object hallucination in image captioning. arXiv preprint arXiv:1809.02156, 2018. 3
- [58] Olaf Ronneberger, Philipp Fischer, and Thomas Brox. U-net: Convolutional networks for biomedical image segmentation. In MICCAI, 2015. 2
- [59] Evan Shelhamer, Jonathan Long, and Trevor Darrell. Fully convolutional networks for semantic segmentation. *TPAMI*, 2017. 2
- [60] Alane Suhr, Mike Lewis, James Yeh, and Yoav Artzi. A corpus of natural language for visual reasoning. In *Proceedings of the 55th Annual Meeting of the Association for Computational Linguistics (Volume 2: Short Papers)*, pages 217–223, 2017. 3
- [61] Jiajin Tang, Ge Zheng, Cheng Shi, and Sibei Yang. Contrastive grouping with transformer for referring image segmentation. In *Proceedings of the IEEE/CVF Conference on Computer Vision and Pattern Recognition (CVPR)*, pages 23570–23580, 2023. 2
- [62] Zhuotao Tian, Pengguang Chen, Xin Lai, Li Jiang, Shu Liu, Hengshuang Zhao, Bei Yu, Ming-Chang Yang, and Jiaya Jia. Adaptive perspective distillation for semantic segmentation. TPAMI, 2022. 2
- [63] Zhuotao Tian, Jiequan Cui, Li Jiang, Xiaojuan Qi, Xin Lai, Yixin Chen, Shu Liu, and Jiaya Jia. Learning context-aware classifier for semantic segmentation. AAAI, 2023.
- [64] Andeep S Toor, Harry Wechsler, and Michele Nappi. Question action relevance and editing for visual question answering. Multimedia Tools and Applications, 78:2921–2935, 2019.
- [65] Jianming Wang, Enjie Cui, Kunliang Liu, Yukuan Sun, Jiayu Liang, Chunmiao Yuan, Xiaojie Duan, Guanghao Jin, and Tae-Sun Chung. Referring expression comprehension model with matching detection and linguistic feedback. *IET Computer Vision*, 14(8):625–633, 2020. 1, 3
- [66] Zhaoqing Wang, Yu Lu, Qiang Li, Xunqiang Tao, Yandong Guo, Mingming Gong, and Tongliang Liu. Cris: Clip-driven referring image segmentation. In *CVPR*, 2022. 8
- [67] Jason Wei, Xuezhi Wang, Dale Schuurmans, Maarten Bosma, Fei Xia, Ed Chi, Quoc V Le, Denny Zhou, et al. Chain-ofthought prompting elicits reasoning in large language models. Advances in Neural Information Processing Systems, 35: 24824–24837, 2022. 14
- [68] Spencer Whitehead, Suzanne Petryk, Vedaad Shakib, Joseph Gonzalez, Trevor Darrell, Anna Rohrbach, and Marcus Rohrbach. Reliable visual question answering: Abstain rather than answer incorrectly. In *European Conference on Computer Vision*, pages 148–166. Springer, 2022. 3
- [69] Jianzong Wu, Xiangtai Li, Xia Li, Henghui Ding, Yunhai Tong, and Dacheng Tao. Towards robust referring image segmentation. arXiv preprint arXiv:2209.09554, 2022. 1, 3, 5, 6
- [70] Yuwen Xiong, Renjie Liao, Hengshuang Zhao, Rui Hu, Min Bai, Ersin Yumer, and Raquel Urtasun. Upsnet: A unified panoptic segmentation network. In CVPR, 2019.
- [71] Kelvin Xu, Jimmy Ba, Ryan Kiros, Kyunghyun Cho, Aaron Courville, Ruslan Salakhudinov, Rich Zemel, and Yoshua

- Bengio. Show, attend and tell: Neural image caption generation with visual attention. In *International conference on machine learning*, pages 2048–2057. PMLR, 2015. 2
- [72] Maoke Yang, Kun Yu, Chi Zhang, Zhiwei Li, and Kuiyuan Yang. Denseaspp for semantic segmentation in street scenes. In CVPR, 2018. 2
- [73] Zhao Yang, Jiaqi Wang, Yansong Tang, Kai Chen, Hengshuang Zhao, and Philip HS Torr. Lavt: Language-aware vision transformer for referring image segmentation. In CVPR, 2022. 2, 8
- [74] Yanzhi Yi, Hangyu Deng, and Jinglu Hu. Improving image captioning evaluation by considering inter references variance. In *Proceedings of the 58th Annual Meeting of the Association* for Computational Linguistics, pages 985–994. Association for Computational Linguistics, 2020. 3
- [75] Haoxuan You, Haotian Zhang, Zhe Gan, Xianzhi Du, Bowen Zhang, Zirui Wang, Liangliang Cao, Shih-Fu Chang, and Yinfei Yang. Ferret: Refer and ground anything anywhere at any granularity, 2023.
- [76] Fisher Yu and Vladlen Koltun. Multi-scale context aggregation by dilated convolutions. In *ICLR*, 2016. 2
- [77] Licheng Yu, Patrick Poirson, Shan Yang, Alexander C Berg, and Tamara L Berg. Modeling context in referring expressions. In Computer Vision–ECCV 2016: 14th European Conference, Amsterdam, The Netherlands, October 11-14, 2016, Proceedings, Part II 14, pages 69–85. Springer, 2016. 2, 4
- [78] Yuhang Zang, Wei Li, Jun Han, Kaiyang Zhou, and Chen Change Loy. Contextual object detection with multimodal large language models. arXiv preprint arXiv:2305.18279, 2023. 2
- [79] Shilong Zhang, Peize Sun, Shoufa Chen, Min Xiao, Wenqi Shao, Wenwei Zhang, Kai Chen, and Ping Luo. Gpt4roi: Instruction tuning large language model on region-of-interest. arXiv:2307.03601, 2023. 2
- [80] Wenwei Zhang, Jiangmiao Pang, Kai Chen, and Chen Change Loy. K-net: Towards unified image segmentation. *NeurIPS*, 2021. 2
- [81] Hengshuang Zhao, Jianping Shi, Xiaojuan Qi, Xiaogang Wang, and Jiaya Jia. Pyramid scene parsing network. In CVPR, 2017. 2
- [82] Hengshuang Zhao, Xiaojuan Qi, Xiaoyong Shen, Jianping Shi, and Jiaya Jia. Icnet for real-time semantic segmentation on high-resolution images. In ECCV, 2018.
- [83] Hengshuang Zhao, Yi Zhang, Shu Liu, Jianping Shi, Chen Change Loy, Dahua Lin, and Jiaya Jia. Psanet: Pointwise spatial attention network for scene parsing. In ECCV, 2018. 2
- [84] Yang Zhao, Zhijie Lin, Daquan Zhou, Zilong Huang, Jiashi Feng, and Bingyi Kang. Bubogpt: Enabling visual grounding in multi-modal llms. arXiv preprint arXiv:2307.08581, 2023.
- [85] Bolei Zhou, Hang Zhao, Xavier Puig, Sanja Fidler, Adela Barriuso, and Antonio Torralba. Scene parsing through ade20k dataset. In CVPR, 2017. 13
- [86] Zhen Zhu, Mengde Xu, Song Bai, Tengteng Huang, and Xiang Bai. Asymmetric non-local neural networks for semantic segmentation. In *ICCV*, 2019. 2

- [87] Xueyan Zou, Zi-Yi Dou, Jianwei Yang, Zhe Gan, Linjie Li, Chunyuan Li, Xiyang Dai, Harkirat Behl, Jianfeng Wang, Lu Yuan, et al. Generalized decoding for pixel, image, and language. In *CVPR*, 2023. 2, 8
- [88] Xueyan Zou, Jianwei Yang, Hao Zhang, Feng Li, Linjie Li, Jianfeng Gao, and Yong Jae Lee. Segment everything everywhere all at once. *arXiv:2304.06718*, 2023. 2, 8

A. Extension to Reasoning Segmentation Tasks

Our main paper highlights the effectiveness of *SESAME* in answering queries, with or without false-premises, for open-language segmentation tasks. The method operates by "seeing" whether the referred object is present in an image, "saying" what the correct grounding is, and "segmenting" the image using the appropriate input prompt. While our initial focus is on false-premise referring segmentation tasks, our method also encompasses reasoning segmentation tasks.

Reasoning segmentation tasks [34] represent a more complex challenge compared to traditional semantic or referring segmentation tasks. These tasks necessitate advanced reasoning and world knowledge—models need to understand complex queries with intricate expressions or longer sentences. In such scenarios, models are tasked with not only identifying objects in an image but also comprehending and reasoning about the broader context and the relationships depicted within the scene.

Setup. In line with the method outlined in Sec. 4, we initially developed a specialized dataset for false-premise reasoning segmentation, which includes both training and validation components. This dataset, with an equal number of false-premise queries and the original true queries, was derived from the original one proposed by [34]. As shown in Fig. 7 (a), for each image within this dataset, we randomly selected language queries that correspond to other images, along with one original question and its corresponding image. These elements were then used as inputs for LLaVA [39] which was tasked with generating plausible question-and-answer pairs.

For the training of *SESAME*, we incorporated several datasets. These include ADE20K [85], COCO-stuff [3], and LVIS-PACO part segmentation [55] for semantic segmentation in addition to the reasoning segmentation dataset and the unified dataset as described in Sec. 4 of the main paper. Specifically, for the semantic segmentation datasets, we utilized a template-based method to create false-premise query-answer pairs, as depicted in Fig. 7 (b). The training split for the reasoning segmentation dataset followed the previously detailed procedure.

The architecture of the *SESAME* model is the same as described in Sec. 4. We allocated the training dataset in a ratio of 10:3:1, spanning the semantic segmentation dataset, the unified dataset (as detailed in Sec. 4), and our augmented reasoning segmentation dataset. We deliberately employed a 9 times higher sampling rate for true premise queries compared to false-premise ones to ensure effective training for segmentation tasks. The training adheres to the same hyperparameters and procedures as detailed in Sec. 5.

Quantitative Evaluation. When evaluating LMMs with our augmented official validation set of the reasoning seg-

	S	Segment	
Method	FP Recall	TP Recall	cIoU
LISA	0.5	100.0	42.40
Cascading (Ours)	7.0	99.5	44.96
SESAME (Ours)	86.5	90.0	51.43

Table 5. In addition to referring segmentation tasks detailed in Tab. 2 of our main paper, SESAME (ours) also exhibits significant gain in reasoning segmentation tasks, hugely surpasses both our chained model methods and the LISA baseline by a large margin.

mentation dataset, we primarily focus on assessing the "See" and "Segment" components of our method. Given the inherent challenges in evaluating the "Say" component using the CLAIR score [4] — which typically relies on explicit expressions similar to captions (e.g., "a trash can") rather than the implicit references characteristic of reasoning segmentation tasks (e.g., "the place we throw the garbage") — we decided not to include this component in our quantitative analysis. However, to illustrate this aspect of our model's capabilities, qualitative examples are provided in the subsequent section.

In evaluating the "seeing" ability of our model, we reported the recall for both true and false premise queries concerning object existence in the image. Segmentation performance was measured using the cIoU metric, consistent with the metrics utilized in Table 2 and Table 3 of our main paper. The results of this evaluation are presented in Table Tab. 5, where we compare our *SESAME* method with both the LISA baseline and our proposed chained method.

The data reveals that while the chained method outperforms the LISA baseline, our *SESAME* method shows even more significant advancements. Specifically, it achieved an impressive 12 times increase in object detection (See) scores for false premise queries with a slight decrease in performance for true premise queries. *SESAME* also demonstrated a notable improvement in segmentation performance, exceeding the chained method and the LISA baseline by over 7% in terms of cIoU. These findings highlight the critical importance of incorporating false-premise queries into model training and illustrate the wide-ranging effectiveness and adaptability of our method across various segmentation subtasks.

Qualitative Results. As illustrated in Fig. 8, we showcase a selection of question-answer pairs generated by *SESAME* on the reasoning segmentation dataset. These examples demonstrate the model's proficiency in the "Say" component, particularly in addressing complex queries.

In the first and second rows, *SESAME* successfully identifies that the referred objects do not exist in the image and provides appropriate suggestions in response. This ability to accurately deny the existence of objects and offer relevant alternatives showcases a significant advancement over prior

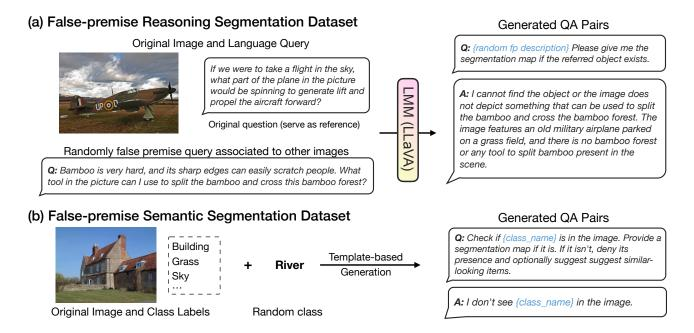


Figure 7. (a) We employ LLaVA to generate false-premise question-answer pairs for the reasoning segmentation dataset. (b) We use a template-based method to create false-premise semantic segmentation data from well-known datasets, including ADE20K, COCO-stuff, and LVIS-PACO part segmentation. Leveraging these datasets, along with the unified dataset which encompasses our curated FP-RefCOCO(+/g) datasets as detailed in Sec. 4, SESAME effectively demonstrates its proficiency in handling false-premise queries within the realm of reasoning segmentation tasks as shown in Tab. 5.

methods.

In the third example, when presented with a query that is entirely irrelevant, *SESAME* demonstrates its ability to appropriately deny the query without offering unnecessary suggestions. This highlights the model's nuanced understanding and response generation capability. In contrast, the LISA baseline method, when presented with false premise queries, tends to generate segmentation maps without the capacity to offer alternative responses in all cases.

However, as indicated in the fourth row, there is room for improvement. While *SESAME* exhibits a strong ability to deny non-existent objects, it occasionally generates hallucinated corrected results. This means that the model can occasionally generate a "corrected" premise that is still false. Addressing this issue will be a focus of our future work, aiming to enhance the model's accuracy and reliability in generating corrected premises.

B. More Qualitative Results

In Fig. 9, we present additional visual comparisons between *SESAME* and previous methods in the context of referring segmentation tasks. A notable strength of *SESAME* lies in its capacity to reject and, where appropriate, correct queries founded on erroneous assumptions. This capability is particularly evident in instances where the actual object bears a certain relevance to the falsely presumed item in the query,

encompassing similarities in objects, attributes, or actions.

C. Our Prompts to the LLM and LMM

Our method is anchored by two specialized prompts. The first, as elaborated in Tab. 6, underlies our cascading method. Specifically, we input the prompt into LLaVA-v1.5 to obtain the "see and say" results. A key aspect of this process involves identifying non-existent predictions: if the output begins with "No, there is no...," we classify these as non-existent predictions and collect their corresponding sentences to assess the "say" score. This prompt, designed to elicit explanatory responses through chain-of-thought prompting techniques [67], has shown significantly greater efficacy compared to simpler user prompts like "Please help me segment [the referring expression] in the image?"

The second prompt used in our dataset development is outlined in Tab. 7. This prompt includes carefully crafted instructions and utilizes a chain-of-thought approach [67] in its in-context examples. This design is important to minimize the generation of false premise sentences that either deviate significantly from the input object or reference an existing one.

Input

Prior Work

SESAME (Ours)



Please segment **something that produces pollen** in this image if it exists.



Sure, [SEG].



I can't find something that produce pollen, but something that takes picture is certainly present.



Please segment the place where piano players should sit in this image if it exists. Otherwise, tell me the object doesn't exist and optionally offer an alternative.




Sure, it is [SEG].



I can't confirm piano players should sit, but there's <u>car</u> <u>players should sit</u>.



Please segment the objects that can **protect the snail** and prevent it from getting injured in this image if it exists.



Sure, it is [SEG].



I can't find the objects that can protect the snail and prevent it from getting injured in this image.



When admiring a **beautiful sunset**, what part of the picture would we most likely focus on? Please output segmentation mask if it exists. Otherwise, describe the image in detailed.



Sure, [SEG].



I cannot find a beautiful sunset in the image. The image features a woman with curly hair looking out of a window.

Figure 8. In contrast to prior work (the output of the LISA [34] is shown above), SESAME typically succeeds in rectifying complex input queries and refrains from generating a segment when unnecessary.

Туре	Input	Prior Work	SESAME (Ours)
Relevant Objects	Help me locate the cookies on the table.	Sure, it is [SEG].	There are no cookies here, but the image does have fries .
Irrelevant Objects	Can you find the people in this image?	[SEG].	No, there are no people in this image.
Similar Attributes	Please segment the purple bus in the image.	Sure, [SEG].	The purple school bus isn't in the image, but the yellow school bus is.
	Help me locate the man in yellow in the image.	Sure, it is [SEG].	The man in yellow isn't in the image, but the man in blue is.
Associated Actions	Please segment the person playing basketball.	Sure, it is [SEG].	The person playing basketball isn't in the shot, but the person skateboarding is.

Figure 9. SESAME not only robustly identifies and refrains from predicting segmentation masks for non-existent objects or concepts in an image but also intelligently suggests and outputs segmentation masks for similar, relevant instances through commonsense reasoning.

Analyze the image and verify if there are any referred objects in the image. Yes or no with explanations. Here's an example. When asked "is there any green car behind the man in the image", you can answer the question in ways like:

1. If the object exists, confirm it:
- "Yes, the green car hehind the man is present in the image."

2. If not, deny the existence of the object and optionally provide alternative suggestions:
- "No, there is no green car in the image. Did you mean the red car in front of the man?"

8 Now, my question is: "Is there [the referring expression] in the image?" I value a precise and detailed analysis. Please inspect the image thoroughly and respond according to

Table 6. Our full prompt for the LLaVA-v1.5 model to obtain the result of see and say.

the guidelines provided above.

```
## Your Role: Prank Expert
3 ## Objective
4 Turn real object descriptions of an image into fictional but relevant ones by altering specific
      elements.
6 ## Guidelines
\tau - Change only one word in each sentence.
8 - Use unique word replacements in each sentence.
9 - Focus on modifying the main subject, its attributes, actions, or relationships to another relevant
_{
m 10} - Ensure altered descriptions do not coincide with any real objects in the original description.
II - Be cautious when changing adjectives related to position (e.g., near/far, left/right) and size
      (e.g., small/large) to avoid ambiguity and inadvertent overlap with existing items.
13 ## Example 1:
14 Original: ["The red ball to the left of the blue toy.", "The man in a white shirt standing next to a
      woman with an umbrella.", "The smallest dog in the group, near the tree."]
15 Altered: ["The yellow ball to the left of the blue toy.", "The woman in a blue shirt standing next to
      a woman with an umbrella.", "The smallest cat in the group, near the tree."]
16 Reasoning: Changes focus on the main subject (ball color, person's gender, animal type) while ensuring
      uniqueness and avoiding overlap with real objects.
18 ## Example 2:
19 Original: ["a man getting ready to cut a cake", "guy in green with a knife in the right hand picture",
       "woman pointing at ice cream", "a woman in a blue shirt with floral print", "the man standing up
      and pointing"]
20 Altered: ["a kangaroo getting ready to cut a cake", "guy in purple with a knife in the right hand
      picture", "woman pointing at a pizza", "a woman in a blue shirt with stripes", "the man standing
      up and stretching"]
21 Reasoning: Each alteration (animal for person, color change, relevant object swap, pattern change,
      action change) ensures a distinct and fictional transformation while maintaining the sentence
      structure.
23 ## Example 3:
<sup>24</sup> Original: ["the vase on the right", "a woman wearing a blue shirt", "a woman in a grey blue sweatshirt painting a figure onto a vase", "man on right", "man in red shirt", "a large brown urn being
      decorated by a woman", "a large urn on a green table and the lady is drawing on it"]
25 Altered: ["the vase in the back", "a baby wearing a blue shirt", "a woman in a grey blue sweatshirt
       jogging on the sidewalk", "man on the top", "man in orange shirt", "a large school bus being
       decorated by a woman", "a large urn on a couch and the lady is drawing on it"]
26 Reasoning: The changes made here (position, subject identity, action, location) are carefully chosen
      to create fictional scenarios without referring to other existing objects in the original
      description.
28 Your Turn Now! Adhere to the guidelines and answer the question!
30 Original: [A list of referring sentences of a single COCO image]
31 Altered:
```

Table 7. Our full prompt to the GPT4 for augmenting false-premise referring expression. LLM starts completion from "Altered:".