Nhu-Thanh Nguyen University of Information Technology Ho Chi Minh City, Vietnam Vietnam National University Ho Chi Minh City, Vietnam thanhnn.15@grad.uit.edu.vn

Duc-Vu Nguyen University of Information Technology Ho Chi Minh City, Vietnam Vietnam National University Ho Chi Minh City, Vietnam vund@uit.edu.vn

### ABSTRACT

Abuse in its various forms, including physical, psychological, verbal, sexual, financial, and cultural, has a negative impact on mental health. However, there are limited studies on applying natural language processing (NLP) in this field in Vietnam. Therefore, we aim to contribute by building a human-annotated Vietnamese dataset for detecting abusive content in Vietnamese narrative texts. We sourced these texts from VnExpress, Vietnam's popular online newspaper, where readers often share stories containing abusive content. Identifying and categorizing abusive spans in these texts posed significant challenges during dataset creation, but it also motivated our research. We experimented with lightweight baseline models by freezing PhoBERT and XLM-RoBERTa and using their hidden states in a BiLSTM to assess the complexity of the dataset. According to our experimental results, PhoBERT outperforms other models in both labeled and unlabeled abusive span detection tasks. These results indicate that it has the potential for future improvements.

### **CCS CONCEPTS**

• Computing methodologies  $\rightarrow$  Natural language processing.

### **KEYWORDS**

Abusive Span Detection, Vietnamese Narrative Texts Dataset, Pretrained Language Models, Long Short-Term Memory, Sequence Labeling

#### **ACM Reference Format:**

Nhu-Thanh Nguyen, Khoa Thi-Kim Phan, Duc-Vu Nguyen, and Ngan Luu-Thuy Nguyen. 2023. Abusive Span Detection for Vietnamese Narrative Texts. In The 12th International Symposium on Information and Communication

SOICT 2023, December 7–8, 2023, Ho Chi Minh, Vietnam

Khoa Thi-Kim Phan

University of Information Technology Ho Chi Minh City, Vietnam Vietnam National University Ho Chi Minh City, Vietnam khoaptk@uit.edu.vn

Ngan Luu-Thuy Nguyen University of Information Technology Ho Chi Minh City, Vietnam Vietnam National University Ho Chi Minh City, Vietnam ngannlt@uit.edu.vn

Technology (SOICT 2023), December 7–8, 2023, Ho Chi Minh, Vietnam. ACM, New York, NY, USA, 8 pages. https://doi.org/10.1145/3628797.3628921

### **1** INTRODUCTION

Abuse is common worldwide and has substantial adverse consequences [28]. With the main purpose of maintaining power and control over another, abuse can be categorized into some prevalent forms, such as Physical, Sexual, Financial/Economic, Cultural/Identity, Verbal/Emotional, and Mental/Psychological [32]. Understanding its influences, and severity, many works have been promoted, involving academic fundamental research, and practical applications [10, 28, 30, 38]. One of these practical applications is leveraging the proliferation of social media to create a trustworthy environment, consisting of confession forums, and sharing sections for abused people to freely express their problems. Therefore, the amount of narrative text data containing abusive phenomena is abundant.




Figure 1: An example for Abusive span detection for Vietnamese narrative texts.

In recent years, many works have used Natural Language Processing techniques to automatically extract important information from social media resources. This facilitates meaningful applications such as chatbots, question-answering, and recommendation systems. However, before mining the data, the exact classification

Permission to make digital or hard copies of all or part of this work for personal or classroom use is granted without fee provided that copies are not made or distributed for profit or commercial advantage and that copies bear this notice and the full citation on the first page. Copyrights for components of this work owned by others than the author(s) must be honored. Abstracting with credit is permitted. To copy otherwise, or republish, to post on servers or to redistribute to lists, requires prior specific permission and/or a fee. Request permissions from permissions@acm.org.

<sup>© 2023</sup> Copyright held by the owner/author(s). Publication rights licensed to ACM. ACM ISBN 979-8-4007-0891-6/23/12...\$15.00 https://doi.org/10.1145/3628797.3628921

of narrative text data is not easy in this age. Most previous studies focus on research done using social media data. In particular, tweets, and comments that are short and lack a sequence of events are preferred to exploit, especially in the field of detecting abuse [2, 8, 11, 17].

Similarly, in the Vietnamese domain, there are also some related works about hate and offensive language mainly mining social media data such as comments, including ViHOS [14], ViHSD [21], HSD-VLSP [36], and UIT-ViCTSD [24]. Although the definitions of abusive and offensive language are closely related, there are still important distinctions to define. According to [5], while both are associated with "strongly impolite, rude", the use of abusive language often involves an intention. To our knowledge, the monolingual dataset for recognizing abusive spans in Vietnamese narrative text is rare and may not exist. This questions us where we find a reliable source, and how we can address the task of recognizing abusive spans in Vietnamese narrative texts, which can promote many useful applications in the health science field. Therefore, we would like to (i) create a new dataset for the task of abusive spans detection in Vietnamese truly narrative texts as depicted in Figure 1 to not only the Natural Language Processing research community but also the health science field in the future, (ii) develop a new task, namely abusive spans detection described as follows:

- Input: a Vietnamese narrative text **P** that consists of **N** characters.
- Output: One or more spans describing abuse are detected directly from the narrative text *P* for each category. Each span is extracted from the position *i* to position *j* such that 0 ≤ *i*, *j* ≤ N, and *i* ≤ *j*.

In this work, we have two main contributions summarized as follows:

- We created the first human-annotated dataset for Abusive spans detection for Vietnamese narrative texts, comprising 519 spans in 198 abusive texts in 1041 narrative texts annotated with 6 aspect categories: Physical, Sexual, Financial/Economic, Cultural/Identity, Verbal/Emotional, and Mental/Psychological. To build a benchmark narrative text dataset, we require a reliable source. Fortunately, VnExpress which is a well-known Vietnamese online newspaper has a narrative section. The VnExpress's narrative section [35] contains personal narrative stories submitted by readers and standardized by editors. We crawled all stories which were posted in this section as a source to build our dataset. Besides, our dataset is annotated with a clear definition of abuse categories and detailed guidelines based on the study of REACH community [32].
- To evaluate the challenge of the dataset to models, we conducted experiments with lightweight baseline models by freezing PhoBERT [23], XLM-RoBERTa [7], and using their hidden states in a BiLSTM [15], combining with two kinds of decoders for the classifier layer: Softmax and CRF [31]. We also investigated the dataset in two tasks: unlabeled abusive span detection, and labeled abusive span detection. We attained (i) the relaxed evaluation inspired by the approach in [14] brings better results than the strict one which requires

precise prediction of the start and end points of a span; (ii) using CRF as the final decoder layer provides better predictions than the Softmax layer; (iii) using PhoBERT<sub>large</sub> combined with BiLSTM-CRF gives the highest overall results, at 86.00% and 58.10% respectively for the relaxed evaluation for both two tasks.

In Section 2, we review prior research on abusive language detection, including approaches and datasets from Vietnamese and other domains. Sections 3 and 4 cover our dataset creation and analysis. In Section 5, we detail our approach to the new task, and Section 6 concludes and outlines future work.

### 2 RELATED WORK

In recent years, abusive language detection and other related problems such as offensive language have attracted much attention from the Natural Language Processing (NLP) community. Research in the field has largely considered some particular topics such as HateSpeech [8, 26], Cyberbullying [1-3, 11], and Sexism/Racism [6, 16, 37]. By and large, these works have been conducted in English or other resource-rich languages, including Chinese, Spain, and French. Besides, the majority of datasets for these tasks have been collected from two main popular social media platforms these days, consisting of Twitter [2, 8], and Facebook [11, 17]. Similarly, in the Vietnamese domain, most of the works related to the field have also mainly focused on Hate Speech such as ViHSD [21], HSD-VLSP [36], UIT-ViCTSD [24], and Vi-HOS [14] based on comments crawling from social media platforms. All these datasets represent multi-class classification problems, except the SemEval-2021 Task5: Toxic Spans Detection dataset [26] for English and the Vi-HOS: Hate Speech Spans Detection [14] for Vietnamese, which entail multi-label classification.

Most of the works related to the field of detecting abusive, offensive, and hate speech have employed traditional machine learning models such as character n-gram Logistic Regression [13], and Support Vector Machines [25] and models involving deep neural networks combined with word embeddings [4, 29, 41]. Since the emergence of BERT [9], more works have been established based on itself and its variants, achieving competitive results in shared tasks such as SemEval-2019 task 6 [39], SemEval-2020 task 12 [40], and SemEval-2021 task 5 [27]. For the task of span detection, there are a few works in English such as the teams submitting to the shared task named SemEval-2021 Task 5: Toxic Spans Detection [26] and the HateXplain dataset [22], and in Vietnam consisting of ViHOS: Hate Speech Spans Detection for Vietnamese [14]. In general, the above works used a mixture of transformer-based models and neural network methods. In particular, the best-performing team (HITSZ-HLT) in SemEval-2021 Task 5 [42] employed two systems based on BERT [9], in which for one system, a Conditional Random Field (CRF) layer [31] was added on top, and for another, an LSTM layer [12] was added between BERT and CRF layer. For the HateXplain dataset [4], they investigated several models such as CNN-GRU, BiRNN, BiRNN-Attention, and BERT on their dataset. In the ViHOS [14], they used strong baseline models such as BiLSTM-CRF [19], XLM-RoBERTa [7], and PhoBERT [23] to evaluate the efficacy of their dataset.

SOICT 2023, December 7-8, 2023, Ho Chi Minh, Vietnam

Besides these above works, we argue that abusive language detection in NLP needs to be expanded to details by recognizing general types of abuse, particularly 6 types of abuse according to the study of REACH community [32]: Physical, Sexual, Financial/Economic, Cultural/Identity, Verbal/Emotional, and Mental/Psychological, namely Abusive spans detection. These categories of abuse have been noted in the health science field [28, 30, 32], but have not yet received the same level of attention in NLP. To our knowledge, there is still little research on Abusive span detection in narrative texts worldwide, as well as in Vietnamese. Therefore, in this study, we would like to develop **the first Vietnamese benchmark dataset for the new task namely Abusive spans detection in Vietnamese narrative texts**.

### **3 DATASET CREATION**

Inspired by [34], we defined the process with four phases: data collection, guideline creation, training, and annotation.

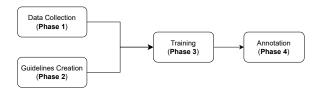
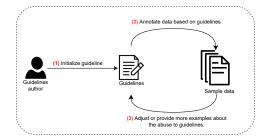


Figure 2: Overview dataset creation process

### 3.1 Phase 1 - Data Collection

We crawled 4,800 stories from VnExpress's narrative section [35]. Each story has been stored as a .txt file in our raw dataset. After that, we randomly selected 1,041 texts from the 4,800 crawled texts to annotate and experiment. The remaining texts in our raw dataset will be annotated in the future.

### 3.2 Phase 2 - Guidelines Creation



**Figure 3: Guidelines Creation phase** 

The objective of this stage is to provide clear instructions for annotators to ensure they can annotate data properly. The guidelines focus on identifying and categorizing abusive segments within texts. We have established a two-step process, which includes the following:

**Step 1:** For each sentence, determine if it contains abusive content. To do that, annotators will be based on the definition of abuse, along with a list of common words or phrases that are frequently used. Although we have a list of common words or phrases, annotators also need to read the contents of the sentence to determine.

**Step 2:** Categorize the type of abuse if the sentence contains abuse. Annotators will based on the definition of different types of abuse. Each type of abuse relates to specific aspects, for example:

- Physical abuse can involve punching, hitting, slapping, kicking, ... a partner against their will.
- Verbal/Emotional abuse is when someone uses words to criticize, insult, or harm the emotional well-being of others.
- *Cultural/Identity* abuse is when abusers use aspects of a victim's cultural identity to inflict suffering or control them. For example, threatening to expose someone's LGBQ/T identity if their loved ones do not know.
- *Sexual* abuse can include both physical and non-physical components. It can involve rape or other forced sexual acts, or withholding or using sex as a weapon. An abusive partner might also use sex as a means to judge their partner and assign a value.
- *Financial/Economic* abuse is when abusers use finances to maintain the power and control. Whether it is controlling all of the budgeting in the household and not letting the survivor have access to their own bank accounts or spending money, or opening credit cards and running up debts in the survivor's name.
- *Mental/Psychological* abuse happens when one partner, through a series of actions or words, wears away at the other's sense of mental well-being and health.

Besides that, we also provided situational examples for each abuse type to aid annotators' understanding.

### 3.3 Phase 3 - Training Annotators

In this phase, we train annotators to ensure they understand the guidelines well. We also let them practice labeling on a sample set, including abusive and non-abusive content. After the annotators finished their tasks, the guidelines were reviewed and revised. Any inconsistencies or divergences were resolved based on guidelines. Then, the difference between the first results and the final results were clarified with the annotators. In this phase, the guidelines may be adjusted and enhanced if required.

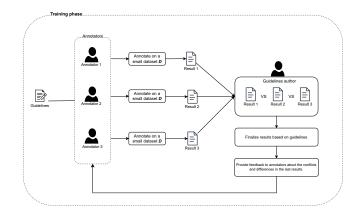


Figure 4: Training phase

After the training, we measured the agreement of our three annotators to ensure they were on the same page. We randomly selected a set of 50 abusive texts. And each annotator will annotate independently. Then, we collected the results and evaluated them based on F-score. For the first round, the F-score was 76.09%, and after re-training, the F-score increased to 80.12%

#### 3.4 Phase 4 - Annotation

Each annotator was assigned a specific set of texts to label using the sequence labeling method. If there was any uncertainty regarding to the label, annotators would have a discussion to decide on the final label. Following this stage, we divided our dataset into train, dev, and test sets for experimentation.

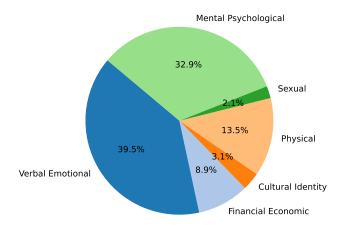
### 4 DATASET ANALYSIS

	Train	Dev	Test	All
Number of texts	700	100	241	1041
Number of abusive texts	133	21	44	198
Number of non-abusive texts	567	79	197	843
Total unlabeled-abusive span count	350	45	118	513
Total labeled-abusive span count	355	45	119	519

Table 1: Overall statistics of the entire dataset

Our dataset consists of 1041 narrative texts, which we divided into three sets: 700 for the train set, 100 for the dev set, and 241 for the test set. Our study explored two tasks: (1) unlabeled abusive span detection, and (2) labeled abusive span detection.

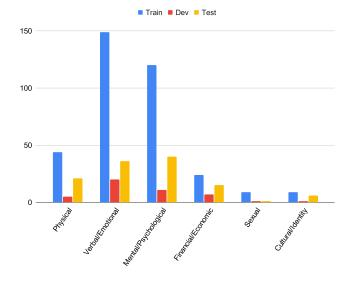
- For task (1), abusive spans in our dataset have only one label: *abusive*.
- For task (2), abusive spans in our dataset have one in six labels representing six abuse types.



## Figure 5: Distribution of abusive types across the entire dataset

Before conducting the experiments, we analyzed the dataset to understand it better and facilitate evaluating the results. Table 1 provides the overall statistics of the entire dataset. As shown in this table, abusive texts make up 19.02% of the entire dataset. It indicates that narrative texts containing abuse are lower than non-abusive narrative texts. Consequently, the accuracy of predicting abuse may be impacted. This is one of the challenges, which we will see through the experiment results.

As we explored the classification of abusive behavior in our dataset, we observed an imbalance among different abusive types. The distribution of abusive types throughout the entire dataset can be observed in Figure 5, while Figure 6 illustrates the distribution of abusive types in the Train, Dev, and Test sets individually.



### Figure 6: Distribution of abusive types across Train, Dev, and Test sets

The charts show that *Verbal/Emotional* and *Mental/Psychological* makeup comprises over 60% of the data, while the distribution of *Sexual* (2.1% in total) and *Cultural/Identity* (3.1% in total) types are significantly lower. The lack of data on *Sexual* and *Cultural/Identity* abuse types may potentially affect the predicted results for these types.

Furthermore, when examining the average length of an abusive span, we observe that the average length of a span in our dataset is quite high. In Table 2, the longest average length in our dataset is 30.44 words (*Financial/Economic* type). And our unlabeled dataset version has an average of 26.59 words per span. The length of abusive spans is a factor that makes our dataset more challenging. Besides that, to evaluate the results, we employed strict and relaxed methods. Because the abusive span is relatively long, which leads to the strict evaluation provided low results.

	Avg span's length
Physical	22.43
Verbal/Emotional	28.67
Mental/Psychological	24.99
Financial/Economic	30.44
Sexual	26.38

Table 2: Average span's length of each abusive type

SOICT 2023, December 7-8, 2023, Ho Chi Minh, Vietnam

### **5 EMPIRICAL EVALUATION**

### 5.1 Baseline Models

To evaluate the complexity of our dataset, we experimented with some effective baseline models for the Vietnamese language. Our approaches are freezing PhoBERT and XLM-RoBERTa and using their hidden states in a BiLSTM. For the classifier layer, we utilized two kinds of decoders: Softmax and CRF.

Pre-trained Language Model	RNN-Decoder layer
DhaDEDT	BiLSTM-Softmax
PhoBERT <sub>base</sub>	BiLSTM-CRF
DhoBEDT.	BiLSTM-Softmax
PhoBERT <sub>large</sub>	BiLSTM-CRF
XLM-R <sub>base</sub>	BiLSTM-Softmax
ALM-R <sub>base</sub>	BiLSTM-CRF
VI M D	BiLSTM-Softmax
XLM-R <sub>large</sub>	BiLSTM-CRF

Table 3: All baseline model	ls were used	l in our	experiments
-----------------------------	--------------	----------	-------------

Table 3 shows all baseline models we used in our experiments:

- **BiLSTM** [15]: a recurrent neural network that can process the input in both directions and utilize information from both sides.
- **BiLSTM-CRF** [19]: a BiLSTM combines with Conditional Random Field (CRF) [18] layer. The BiLSTM is used to process each sentence token-by-token, and then its results are used as input for CRF to produce the prediction results. This model achieved the highest performance in span detection tasks [26].
- XLM-RoBERTa [7]: a multilingual language model that supports 100 languages. It was trained on 2.5 TB of newly created clean CommonCrawl data, including 137 GB of Vietnamese text.
- **PhoBERT** [23]: a monolingual language model pre-trained on a 20 GB Vietnamese dataset that performs the most efficiently for the Vietnamese language. Its approach is based on RoBERTa [20], which optimizes the BERT [9] for more robust performance.

### 5.2 Experimental Settings

Regarding all pre-trained language models, the frozen hidden states were projected to a dimension of 128, which was then used as the input for the BiLSTM. To facilitate a lightweight experiment, the BiLSTM's hidden size was configured at 64, while both the word embedding dropout and recurrent dropout were set to 0.1. Instead of using the entire word as input, the first sub-word from pre-trained language models was selected as the input word for the BiLSTM, as detailed in [23]. In terms of optimization details, all experiments were conducted over 100 epochs to ensure that all models could converge equally. The batch size was set to 32, and the initial learning rate was 1e-3, which was then decayed using a linear scheduler.

### 5.3 Evaluation Metrics

Drawing upon insights derived from two prior studies focused on Vietnamese span detection, this paper utilizes both a strict evaluation method, as outlined in the work of Thanh et al. (2021) [33], and a more permissive evaluation approach, as detailed in the study by Hoang et al. (2023) [14], to evaluate the performance of predictive models. In the context of the relaxed evaluation, which is inspired by the approach in [14], we proposed to exclusively assess the positive class. This choice deliberately yields lower metrics and offers ample room for future enhancements and refinements. So, the F-score for the strict evaluation is computed using the following formulations.

$$Precision = \frac{Total exact matching spans}{Total spans predicted by the system}$$
(1)

$$\text{Recall} = \frac{\text{Total exact matching spans}}{\text{Total gold spans}}$$
(2)

$$F-score = \frac{2 \cdot Precision \cdot Recall}{Precision + Recall}$$
(3)

Similarly, the F-score for the relaxed evaluation is calculated using the following formulas.

$$Precision = \frac{Total exact matching characters}{Total characters predicted by the system}$$
(4)  
$$Paccell = Total exact matching characters$$
(5)

$$F-score = \frac{2 \cdot Precision \cdot Recall}{Precision + Recall}$$
(6)

### 5.4 Experiments Results

Our study explored two tasks, including unlabeled abusive span detection, and labeled abusive span detection. In the first task, we identified the abusive spans without categorizing them into specific types. In the second task, we not only identified abusive spans but also classified them into six different types of abuse. The results of those tasks were shown in Table 4: Experimental results of the first task, and Table 5: Experimental results of the second one.

From both tables, we saw that the results of strict evaluation are quite lower than the relaxed method. The reason is that strict evaluation requires precise prediction of the start and end points of a span, while relaxed evaluation allows for more flexibility.

Most experiment results show that using CRF as the final decoder layer provided better predictions than the softmax layer. However, the XLM-R<sub>base</sub> coupled with BiLSTM-Softmax is an exception. It achieved the best result for Financial/Economic types with a 66.58% F-score.

For the unlabeled abusive span detection experimental results in Table 4, on the Test set, PhoBERT<sub>base</sub> combined with BiLSTM-CRF provided the highest F-score (32.70%) in the strict evaluation, while PhoBERT<sub>large</sub> coupled with BiLSTM-CRF outperformed with remains with F-score is 86.00% in the relaxed evaluation.

For *the labeled abusive span detection* experimental results in Table 5, we observed that the Verbal/Emotional type had the highest F-score. Specifically, it achieved a 27.06% F-score in strict evaluation, and a 70.82% F-score in relaxed evaluation when using the XLM-R<sub>base</sub> with BiLSTM-CRF. The distribution of Verbal/Emotional

er	Training	Pre-trained			Str	rict			Relaxed						
po	Strategy	Language	Dev			Test			Dev			Test			
Decoder	Strategy	Model	Р	R	F	Р	R	F	Р	R	F	Р	R	F	
	Unlabeled	XLM-R <sub>base</sub>	22.22	24.49	23.30	26.89	27.31	27.10	88.00	80.30	83.97	89.00	82.96	85.88	
	Span	XLM-R <sub>large</sub>	20.49	25.51	22.73	24.54	30.77	27.30	85.98	73.93	79.50	80.54	80.79	80.67	
X	Detection	PhoBERT <sub>base</sub>	34.69	34.69	34.69	26.39	29.23	27.74	95.27	73.83	83.19	88.27	80.91	84.43	
Softmax	Detection	PhoBERT <sub>large</sub>	27.78	25.51	26.60	25.90	27.69	26.77	94.59	64.78	76.90	91.35	80.27	85.45	
oft	Join Span	XLM-R <sub>base</sub>	10.90	17.35	13.39	7.81	14.12	10.05	91.86	76.15	83.27	91.75	76.72	83.57	
S	Detection & Labeling	XLM-R <sub>large</sub>	4.46	10.20	6.21	4.62	11.45	6.58	87.94	74.89	80.89	77.19	82.81	79.90	
		PhoBERT <sub>base</sub>	12.82	20.41	15.75	8.12	16.79	10.95	97.33	70.91	82.04	89.75	78.27	83.62	
	a Labering	PhoBERT <sub>large</sub>	12.88	17.35	14.78	7.71	14.89	10.16	89.66	64.22	74.83	91.49	77.06	83.66	
	Unlabeled	XLM-R <sub>base</sub>	30.61	30.61	30.61	32.54	31.54	32.03	88.57	82.10	85.21	87.42	82.51	84.90	
	Span	XLM-R <sub>large</sub>	29.41	30.61	30.00	26.21	29.23	27.64	84.23	72.19	77.74	76.81	83.12	79.84	
	Detection	PhoBERT <sub>base</sub>	36.36	32.65	34.41	32.33	33.08	32.70	97.38	73.65	83.87	87.62	82.29	84.87	
CRF	Detection	PhoBERT <sub>large</sub>	36.25	29.59	32.58	31.78	28.85	30.24	91.93	68.20	78.31	92.72	80.20	86.00	
	Join Span Detection & Labeling	XLM-R <sub>base</sub>	29.00	29.59	29.29	26.64	27.86	27.24	93.02	78.73	85.28	88.75	80.10	84.20	
		XLM-R <sub>large</sub>	27.08	26.53	26.80	23.59	25.57	24.54	93.33	67.48	78.33	87.23	77.12	81.86	
		PhoBERT <sub>base</sub>	28.12	27.55	27.84	24.50	27.86	26.07	94.89	69.50	80.24	89.44	80.61	84.80	
	a Labeling	PhoBERT <sub>large</sub>	37.80	31.63	34.44	28.40	27.10	27.73	92.63	68.72	78.91	92.40	79.19	85.28	

Table 4: Unlabeled abusive span detection performances on dev and test sets

Table 5: Labeled abusive span detection F-scores on test set of models using join span detection and labeling training strategy

er	Pre-trained				Strict					Relaxed					
Decoder	Language Model	Cultural Identity	Financial Economic	Mental Psychological	Physical	Sexual	Verbal Emotional	Overall	Cultural Identity	Financial Economic	Mental Psychological	Physical	Sexual	Verbal Emotional	Overall
X	XLM-R <sub>base</sub>	0.00	9.09	5.88	8.62	0.00	12.40	8.15	28.43	66.58	46.88	59.05	0.00	64.55	55.41
Softmax	XLM-R <sub>large</sub>	0.00	1.96	4.40	0.00	0.00	5.71	4.17	0.00	48.43	42.68	26.71	0.00	51.92	44.43
off	PhoBERT <sub>base</sub>	0.00	9.26	7.48	5.66	0.00	11.28	8.46	11.89	60.84	55.01	44.66	0.00	63.10	55.70
S	PhoBERT <sub>large</sub>	0.00	1.79	8.89	2.13	0.00	10.37	7.29	0.00	64.21	54.51	38.10	0.00	61.50	54.55
	XLM-R <sub>base</sub>	0.00	12.90	18.27	8.82	0.00	27.06	18.28	38.86	65.10	51.34	27.12	0.00	70.82	55.41
CRF	XLM-R <sub>large</sub>	0.00	17.86	15.38	25.00	0.00	15.05	16.48	0.00	58.52	49.36	61.03	0.00	53.96	51.84
	PhoBERT <sub>base</sub>	0.00	15.62	17.53	19.44	0.00	20.59	17.86	26.11	66.50	54.20	58.27	0.00	61.18	57.46
	PhoBERT <sub>large</sub>	0.00	17.24	18.95	20.00	0.00	21.95	18.75	29.24	61.65	58.36	54.11	0.00	64.44	58.10

abuse texts within our dataset, which comprised 39.5%, significantly influenced this outcome. Besides that, the Sexual and Cultural/Identity types had the lowest scores, with a F-score of 0%. This is because these types comprise only a tiny portion of our dataset, accounting for 2.1% and 3.1% respectively. The dataset's imbalance needs to be addressed in the future to enhance predictions for these types of abuse.

We also discovered that using PhoBERT<sub>large</sub> combined with BiLSTM-CRF produced the highest overall results. This approach achieved the highest F-scores in both evaluation methods, with an F-score of 18.75% for strict evaluation and 58.10% for relaxed evaluation.

Although the F-scores in strict evaluation were relatively low, it indicates that there is still room for improvement in the future. On the other hand, the promising results in the relaxed evaluation suggest a potential for further development in detecting abusive spans in Vietnamese narrative texts.

### 5.5 Error Analysis

We visualized a prediction of the labeled abusive span detection task in the Test set of  $PhoBERT_{large}$  coupled with BiLSTM-CRF. The results are shown in Figure 7. We observed that the Verbal/Emotional,

Gold	Quả, thát em dã trải qua một tuổi, thơ theo tời là vô củng không khiếp. Cha, mẹ lỵ, hôn từ năm em 12 tuổi, độ tuổi đã ý_thức rõ, ràng nhưng tàm, lý vẫn còn rất mong, manh và để tôn thương. Suốt khôang thời gian trước đô, không, khi gia đình em lúc nào cũng ngột ngạt với vô, số lần gây gố của cha, mẹ và cả cành cha bạo, hành mẹ (mental/psychological). Sau khi lỵ hôn, cha em không chu cập nuôi con (ban gãi tối là chi cả và có bải đứa em) (financial/economic). Cha côn trực tiếp nói với em những lời lẽ cực kỳ năng nẻ, tồn thương sâu sắc đến tâm lý của môi đứa con gái mới 12 tuổi (verbal/emotional). Mẹ em không khá hơn, bà cũng bò bẻ con cải, sống nhờ tiện chu, cấp của cựcời anh bên Mỹ mà không có công việc ốn định, thảm chi qua lai với vô số người, tình trước mặt em (mental/psychological). Tế hơn nữa, em còn bị không, chi một mà dên hai người thần tâm công tình, dục (sexual). Em lớn lên trong sự cảm, hận chính cha, mẹ và những người khác trong gia_đình mình, khí dó chi có bà ngoại yêu, thương và quan, tâm em. Enelish:
	My girlfriend went through an extremely terrible childhood. Her parents divorced when she was 12 years old, her psychology was still very fragile and vulnerable. During that period, her family's atmosphere was always stuffy, with countless fights between her parents, and her father usually abusing her mother (mental/psychological). After the divorce, her father did not provide child support (my girlfriend is the oldest sister and has two younger siblings) (financial/economic). Her father also directly told her extremely harsh words that deeply hurt the psychology of a 12-year-old girl (verbal/emotional). Her mother is not better. She also neglects her children, lives on support from her brother in America without a stable job, and even has sex with countless lovers in front of me (mental/psychological). She grew up hating my parents and other people in my family. At that time, only her grandmother loved and cared for her.
Prediction	Quả thật em đã trải qua mớt tuổi thơ theo tôi là vô cùng khủng khiếp. Cha mẹ lỵ hôn từ năm em 12 tuổi, độ tuổi đã ý thức rõ rằng nhưng tăm Jỹ vẫn còn rất mong, manh và dễ tổn thương, Suốt khôảng thời gian tước đố, không khí giai dình em lúc nào cũng ngột ngạt (mental/psychological) với vô số lần gây gố của cha mẹ và cả cành cha bạo hành mẹ (secual). Sau khi lỵ hôn, cha em không chu cầp nuôi con (ban gải tôi là chi cả và có hai đứa em) (inancial/contri). Cha cón trực liện nuôi với em nhưng lõi Jẽ cực kỳ năng nề, tổn thương sâu sắc đến tâm Jỹ của một đứa con gải môi 12 tuổi (verbal/emotional). Mẹ em không kháb không và cũng bỏ bẻ con cái, sống nhờ tiên chu cập của người anh bên Mỹ mà không có công việc ôn định, thẩm chi qua lại với vô số người tình trước mặt em (mental/psychological). Tế hơn nữa, em côn bị không chi một mà đến hai người thân tắn công tinh, dục (physical). Em lôn lên trơng sự câm jần chính cha mẹ và những người khác trong gia đinh mình, khi đó chi có bà ngoại yêu thương và quan tâm em.
	English: My girlfriend went through an extremely terrible childhood. Her parents divorced when she was 12 years old, her psychology was still very fragile and vulnerable. During that period, her family's atmosphere was always stuffy with countless fights between her parents, and her father usually abusing her mother (mental/psychological). After the divorce, her father did not provide child support (my girlfriend is the oldest sister and has two younger siblings) (financial/economic). Her father also directly told her extremely harsh words that deeply hur the psychology of a 12-year-old girl (verbal/emotional). Her mother is not better. She also neglects her children, lives on support from her brother in America without a stable job, and even has sex with countless lovers in front of me (mental/psychological). Even worse, she was sexually assaulted by not one but two relatives(/physical). She grew up hating my parents and other people in my family. At that time, only her grandmother loved and cared for her.

# Figure 7: A prediction from $\mathsf{PhoBERT}_{\mathsf{large}}$ for labeled abusive span detection

Financial/Economic, and Mental/Psychological abuses were accurately detected with precise start and end points. However, the Sexual abuse (span in blue color) was incorrectly predicted as Physical (span in orange color) abuse, and the span of Mental/Psychological abuse (span in purple color) was mistakenly predicted as Sexual abuse. The reason is that the limited training data for the Sexual abuse, and future improvements are necessary to achieve more accurate identification.

### 6 CONCLUSION AND FUTURE WORKS

We presented the first Vietnamese benchmark dataset for the new task namely Abusive spans detection in Vietnamese narrative texts. The dataset can be served with two tasks, including the unlabeled abusive span detection, and the labeled abusive span detection. For the labeled abusive span detection, the dataset consists of 519 spans in 198 abusive texts in 1041 narrative texts annotated with six aspect categories: Physical, Sexual, Financial/Economic, Cultural/Identity, Verbal/Emotional, and Mental/Psychological. We also conducted experiments with models XLM-RoBERTa, PhoBERT coupled with BiLSTM, and utilized two kinds of decoders: Softmax and CRF for the classifier layer. As a result, we observed that using CRF as the final decoder layer provides better predictions than the Softmax layer. Most importantly, using PhoBERT<sub>large</sub> combined with

BiLSTM-CRF outperformed other models with the highest overall results, at 86.00% and 58.10% respectively for the relaxed evaluation for both two tasks.

To enhance our results, we must address several limitations in the future. Firstly, our dataset is imbalanced among abusive types, notably in the Sexual and Cultural/Identity categories. To improve predictive accuracy, we will gather more data for these categories. Secondly, our current system can only predict a single abusive type for each span, whereas real-world abusive spans may encompass multiple abusive types simultaneously. Additionally, we have not yet accounted for detecting nested spans in this study, an area for improvement that should be considered in the future.

### ACKNOWLEDGMENTS

This research was supported by The VNUHCM-University of Information Technology's Scientific Research Support Fund. We are grateful to the reviewers for their valuable comments, which have greatly enhanced the quality of our work.

#### REFERENCES

- Stephen Afrifa. 2022. Cyberbullying detection on twitter using natural language processing and machine learning techniques. *International Journal of Innovative Technology and Interdisciplinary Sciences* 5, 4 (2022), 1069–1080.
- [2] Mohammed Ali Al-Garadi, Sangmi Kim, Yuting Guo, Elise Warren, Yuan-Chi Yang, Sahithi Lakamana, and Abeed Sarker. 2022. Natural language model for automatic identification of intimate partner violence reports from twitter. *Array* 15 (2022), 100217.
- [3] Wan Noor Hamiza Wan Ali, Masnizah Mohd, and Fariza Fauzi. 2018. Cyberbullying detection: an overview. In 2018 Cyber Resilience Conference (CRC). IEEE, 1–3.
- [4] Aymé Arango, Jorge Pérez, and Barbara Poblete. 2022. Hate speech detection is not as easy as you may think: A closer look at model validation (extended version). *Information Systems* 105 (2022), 101584.
- [5] Tommaso Caselli, Valerio Basile, Jelena Mitrović, Inga Kartoziya, and Michael Granitzer. 2020. I Feel Offended, Don't Be Abusive! Implicit/Explicit Messages in Offensive and Abusive Language. In Proceedings of the Twelfth Language Resources and Evaluation Conference. European Language Resources Association, Marseille, France, 6193–6202. https://aclanthology.org/2020.lrec-1.760
- [6] Patricia Chiril, Farah Benamara, Véronique Moriceau, Marlene Coulomb-Gully, and Abhishek Kumar. 2019. Multilingual and multitarget hate speech detection in tweets. In *Conférence sur le Traitement Automatique des Langues Naturelles* (TALN-PFIA 2019). ATALA, 351–360.
- [7] Alexis Conneau, Kartikay Khandelwal, Naman Goyal, Vishrav Chaudhary, Guillaume Wenzek, Francisco Guzmán, Edouard Grave, Myle Ott, Luke Zettlemoyer, and Veselin Stoyanov. 2020. Unsupervised Cross-lingual Representation Learning at Scale. In Proceedings of the 58th Annual Meeting of the Association for Computational Linguistics. Association for Computational Linguistics, Online, 8440–8451. https://doi.org/10.18653/v1/2020.acl-main.747
- [8] Thomas Davidson, Dana Warmsley, Michael Macy, and Ingmar Weber. 2017. Automated hate speech detection and the problem of offensive language. In Proceedings of the international AAAI conference on web and social media, Vol. 11. 512–515.
- [9] Jacob Devlin, Ming-Wei Chang, Kenton Lee, and Kristina Toutanova. 2019. BERT: Pre-training of Deep Bidirectional Transformers for Language Understanding. arXiv:1810.04805 [cs.CL]
- [10] Chuka Emezue et al. 2020. Digital or digitally delivered responses to domestic and intimate partner violence during COVID-19. *JMIR public health and surveillance* 6, 3 (2020), e19831.
- [11] Md Imdadul Haque Emon, Khondoker Nazia Iqbal, Md Humaion Kabir Mehedi, Mohammed Julfikar Ali Mahbub, and Annajiat Alim Rasel. 2022. Detection of bangla hate comments and cyberbullying in social media using nlp and transformer models. In *International Conference on Advances in Computing and Data Sciences*. Springer, 86–96.
- [12] Alex Graves and Alex Graves. 2012. Long short-term memory. Supervised sequence labelling with recurrent neural networks (2012), 37–45.
- [13] Tommi Gröndahl, Luca Pajola, Mika Juuti, Mauro Conti, and N Asokan. 2018. All you need is" love" evading hate speech detection. In Proceedings of the 11th ACM workshop on artificial intelligence and security. 2–12.
- [14] Phu Gia Hoang, Canh Duc Luu, Khanh Quoc Tran, Kiet Van Nguyen, and Ngan Luu-Thuy Nguyen. 2023. ViHOS: Hate Speech Spans Detection for Vietnamese.

Nhu-Thanh Nguyen, Khoa Thi-Kim Phan, Duc-Vu Nguyen, and Ngan Luu-Thuy Nguyen

In Proceedings of the 17th Conference of the European Chapter of the Association for Computational Linguistics. Association for Computational Linguistics, Dubrovnik, Croatia, 652-669. https://aclanthology.org/2023.eacl-main.47

- [15] Sepp Hochreiter and Jürgen Schmidhuber. 1997. Long short-term memory. Neural computation 9, 8 (1997), 1735-1780.
- [16] Aiqi Jiang, Xiaohan Yang, Yang Liu, and Arkaitz Zubiaga. 2022. SWSR: A Chinese dataset and lexicon for online sexism detection. Online Social Networks and Media 27 (2022), 100182
- [17] Ritesh Kumar, Atul Kr. Ojha, Shervin Malmasi, and Marcos Zampieri. 2018. Benchmarking Aggression Identification in Social Media. In Proceedings of the First Workshop on Trolling, Aggression and Cyberbullying (TRAC-2018). Association for Computational Linguistics, Santa Fe, New Mexico, USA, 1-11. https://aclanthology.org/W18-4401
- [18] John D. Lafferty, Andrew McCallum, and Fernando C. N. Pereira. 2001. Conditional Random Fields: Probabilistic Models for Segmenting and Labeling Sequence Data. In Proceedings of the Eighteenth International Conference on Machine Learning (ICML '01). Morgan Kaufmann Publishers Inc., San Francisco, CA, USA, 282-289. http://dl.acm.org/citation.cfm?id=645530.655813
- [19] Guillaume Lample, Miguel Ballesteros, Sandeep Subramanian, Kazuya Kawakami, and Chris Dyer. 2016. Neural Architectures for Named Entity Recognition. In Proceedings of the 2016 Conference of the North American Chapter of the Association for Computational Linguistics: Human Language Technologies. Association for Computational Linguistics, San Diego, California, 260-270. https://doi.org/10. 18653/v1/N16-1030
- [20] Yinhan Liu, Myle Ott, Naman Goyal, Jingfei Du, Mandar Joshi, Danqi Chen, Omer Levy, Mike Lewis, Luke Zettlemoyer, and Veselin Stoyanov. 2019. RoBERTa: A Robustly Optimized BERT Pretraining Approach. arXiv:1907.11692 [cs.CL]
- [21] Son T Luu, Kiet Van Nguyen, and Ngan Luu-Thuy Nguyen. 2021. A largescale dataset for hate speech detection on Vietnamese social media texts. In Advances and Trends in Artificial Intelligence. Artificial Intelligence Practices: 34th International Conference on Industrial, Engineering and Other Applications of Applied Intelligent Systems, IEA/AIE 2021, Kuala Lumpur, Malaysia, July 26-29, 2021, Proceedings, Part I 34. Springer, 415-426.
- [22] Binny Mathew, Punyajoy Saha, Seid Muhie Yimam, Chris Biemann, Pawan Goyal, and Animesh Mukherjee. 2021. Hatexplain: A benchmark dataset for explainable hate speech detection. In Proceedings of the AAAI conference on artificial intelligence, Vol. 35, 14867-14875.
- [23] Dat Quoc Nguyen and Anh Tuan Nguyen. 2020. PhoBERT: Pre-trained language models for Vietnamese. In Findings of the Association for Computational Linguistics: EMNLP 2020. Association for Computational Linguistics, Online, 1037-1042. https://doi.org/10.18653/v1/2020.findings-emnlp.92
- [24] Luan Thanh Nguyen, Kiet Van Nguyen, and Ngan Luu-Thuy Nguyen. 2021. Constructive and toxic speech detection for open-domain social media comments in vietnamese. In Advances and Trends in Artificial Intelligence. Artificial Intelligence Practices: 34th International Conference on Industrial, Engineering and Other Applications of Applied Intelligent Systems, IEA/AIE 2021, Kuala Lumpur, Malaysia, July 26-29, 2021, Proceedings, Part I 34. Springer, 572-583.
- [25] Endang Wahyu Pamungkas, Valerio Basile, and Viviana Patti. 2020. Misogyny detection in twitter: a multilingual and cross-domain study. Information processing & management 57, 6 (2020), 102360.

- [26] John Pavlopoulos, Jeffrey Sorensen, Léo Laugier, and Ion Androutsopoulos. 2021. SemEval-2021 Task 5: Toxic Spans Detection. In Proceedings of the 15th International Workshop on Semantic Evaluation (SemEval-2021). Association for Computational Linguistics, Online, 59-69. https://doi.org/10.18653/v1/2021.semeval-1.6
- [27] John Pavlopoulos, Jeffrey Sorensen, Léo Laugier, and Ion Androutsopoulos. 2021. SemEval-2021 task 5: Toxic spans detection. In Proceedings of the 15th international workshop on semantic evaluation (SemEval-2021). 59-69.
- Milen L Radell, Eid G Abo Hamza, Wid H Daghustani, Asma Perveen, Ahmed A [28] Moustafa, et al. 2021. The impact of different types of abuse on depression. Depression research and treatment 2021 (2021).
- [29] Tharindu Ranasinghe and Hansi Hettiarachchi. 2019. Emoji powered capsule network to detect type and target of offensive posts in social media. (2019).
- [30] Melanie F Shepard and James A Campbell. 1992. The Abusive Behavior Inventory: A measure of psychological and physical abuse. Journal of interpersonal violence 7, 3 (1992), 291-305.
- Charles Sutton, Andrew McCallum, et al. 2012. An introduction to conditional [31] random fields. Foundations and Trends® in Machine Learning 4, 4 (2012), 267-373.
- [32] Reach Team. 2017. 6 Different Types of Abuse. https://reachma.org/blog/6different-types-of-abuse/
- [33] Kim Nguyen Thi Thanh, Sieu Huynh Khai, Phuc Pham Huynh, Luong Phan Luc, Duc-Vu Nguyen, and Kiet Nguyen Van. 2021. Span Detection for Aspect-Based Sentiment Analysis in Vietnamese. In Proceedings of the 35th Pacific Asia Conference on Language, Information and Computation. Association for Computational Lingustics, Shanghai, China, 318-328. https://aclanthology.org/2021.paclic-1.34
- [34] Amanda Stent Tina Tseng and Domenic Maida. 2020. Best Practices for Managing Data Annotation Projects. Bloomberg Finance L.P.
- [35] [36]
- VnExpress. 2023. Narrative section. https://vnexpress.net/tam-su Xuan-Son Vu, Thanh Vu, Mai-Vu Tran, Thanh Le-Cong, and Huyen Nguyen. 2020. HSD shared task in VLSP campaign 2019: Hate speech detection for social good. arXiv preprint arXiv:2007.06493 (2020).
- [37] Zeerak Waseem and Dirk Hovy. 2016. Hateful symbols or hateful people? predictive features for hate speech detection on twitter. In Proceedings of the NAACL student research workshop. 88–93.
- [38] Yongjie Yon, Maria Ramiro-Gonzalez, Christopher R Mikton, Manfred Huber, and Dinesh Sethi. 2019. The prevalence of elder abuse in institutional settings: a systematic review and meta-analysis. European journal of public health 29, 1 (2019), 58-67.
- [39] Marcos Zampieri, Shervin Malmasi, Preslav Nakov, Sara Rosenthal, Noura Farra, and Ritesh Kumar. 2019. Semeval-2019 task 6: Identifying and categorizing offensive language in social media (offenseval). arXiv preprint arXiv:1903.08983 (2019)
- [40] Marcos Zampieri, Preslav Nakov, Sara Rosenthal, Pepa Atanasova, Georgi Karadzhov, Hamdy Mubarak, Leon Derczynski, Zeses Pitenis, and Çağrı Çöltekin. 2020. SemEval-2020 task 12: Multilingual offensive language identification in social media (OffensEval 2020). arXiv preprint arXiv:2006.07235 (2020).
- [41] Ziqi Zhang, David Robinson, and Jonathan Tepper. 2018. Detecting hate speech on twitter using a convolution-gru based deep neural network. In The Semantic Web: 15th International Conference, ESWC 2018, Heraklion, Crete, Greece, June 3-7, 2018, Proceedings 15. Springer, 745-760.
- Qinglin Zhu, Zijie Lin, Yice Zhang, Jingyi Sun, Xiang Li, Qihui Lin, Yixue Dang, [42] and Ruifeng Xu. 2021. HITSZ-HLT at SemEval-2021 task 5: Ensemble sequence labeling and span boundary detection for toxic span detection. In Proceedings of the 15th international workshop on semantic evaluation (SemEval-2021). 521-526.