Esteban Christiann \square

École normale supérieure Paris Saclay, 91190 Gif-sur-Yvette, France

Eric Sanlaville \square

Normandie Univ, UNIHAVRE, LITIS, 76600 Le Havre, France

Jason Schoeters $\square \Uparrow$

University of Cambridge, United Kingdom

— Abstract

A temporal graph can be represented by a graph with an edge labelling, such that an edge is present in the network if and only if the edge is assigned the corresponding time label. A journey is a labelled path in a temporal graph such that labels on successive edges of the path are increasing, and if all vertices admit journeys to all other vertices, the temporal graph is temporally connected. A temporal spanner is a sublabelling of the temporal graph such that temporal connectivity is maintained. The study of temporal spanners has raised interest since the early 2000's. Essentially two types of studies have been conducted: the positive side where families of temporal graphs are shown to (deterministically or stochastically) admit sparse temporal spanners, and the negative side where constructions of temporal graphs with no sparse spanners are of importance. Often such studies considered temporal graphs with happy or simple labellings, which associate exactly one label per edge. In this paper, we focus on the negative side and consider proper labellings, where multiple labels per edge are allowed. More precisely, we aim to construct dense temporally connected graphs such that all labels are necessary for temporal connectivity. Our contributions are multiple: we present the first labellings maximizing a local density measure; exact or asymptotically tight results for basic graph families, which are then extended to larger graph families; an extension of an efficient temporal graph labelling generator; and overall denser labellings than previous work even when restricted to happy labellings.

2012 ACM Subject Classification Networks

Keywords and phrases Network design principles, Network dynamics, Paths and connectivity problems, Branch-and-bound

Funding Eric Sanlaville: DyNet RIN Tremplin Région Normandie 2020-2022 Jason Schoeters: DyNet RIN Tremplin Région Normandie 2020-2022 & Leverhulme Trust International Professorship in Neuroeconomics

1 Introduction

A temporal graph is a graph which can evolve over time, through the appearing and/or disappearing of edges. Numerous classical graph problems and parameters have been extended to temporal graphs, such as colouring, connected components, maximum matchings, and independent sets. [20, 29, 31, 35] In temporal graphs, connectivity may become very poor when considering the graph at every distinct time step, but the graph may still be connected when considering connectivity over time. Indeed, temporal connectivity is motivated through many contexts in which temporal graphs naturally arise, most notably the context of swarms of mobile entities with distance-based communication capabilities (drone networks, insect colonies, and, particularly useful during the COVID-19 pandemic:

people). [13–15, 22] This temporal connectivity has since redefined classical connectivity problems, such as (temporal) dominating sets, and (temporally) connected components, and particularly interesting concerning this paper: (temporal) spanners.[4,7,11,25]

After presenting a wide range of interesting changes and results concerning typical graph problems with temporal paths instead of paths, Kempe, Kleinberg, and Kumar discuss further interesting questions. [21] One of these is whether a temporally connected graph can always be sparsified (that is, if labels can be removed) so as to obtain a "sparse" remaining structure maintaining temporal connectivity. Such a structure is later called a temporal spanner. Note that the static graph analogue would be asking whether a connected graph always admits a spanning tree, which is of course always the case. They follow up with a preliminary negative result, stating that some temporal graphs do not admit a linear size spanner (hypercube graphs with each edge labelled with the corresponding dimension). The real question then became whether dense temporal graphs could always admit a sparse spanner, the intuition being that there exists many more ways to potentially sparsify a dense graph. The question remained open for many years, until Axiotis and Fotakis answered in the negative: they construct a non-trivial dense temporal graph in which some labels may be removed but prove that a dense part has to remain to ensure temporal connectivity. [2] A couple of years afterwards, a complementing positive result was presented by Casteigts, Peters, and Schoeters: any temporal complete graph always admits a sparse spanner.[11] Following these, more papers surfaced related to temporal spanners: sharp thresholds on the density of random temporal graphs to asymptotically almost surely admit particular sparse spanners; positive and negative results regarding spanners which have a limited stretch, as well as on temporal spanners which are blackout-resistant. [6, 7, 12]

Another topic of interest in temporal graph theory is that of temporal network design, where instead of analysing a given temporal graph, one would like to design a temporal graph with some desired property or decide such a temporal graph does not exist. In most works on temporal network design, the graph itself is given and a corresponding labelling needs to constructed. One of the earliest such design problems was to create a gossip protocol, that is, a schedule of pairwise communications between n agents, each having some piece of information which can be transferred over successive communications, such that at the end of the schedule, all agents are up to date with all the information. It is natural to minimise the number of communications (e.g. the total cost of phone calls), and thus some tight results arise with protocols using 2n-3 communications, with the idea being to converge cast all information to some agent and then broadcast the information out again, designing essentially a temporal in-tree and a temporal out-tree resp. For more information, see survey [19]. More recently in [30], Mertzios et al. reconsider and extend this work as a temporal graph design problem. Direct results from gossiping apply, but more importantly, they include other restrictions on the labelling, such as a maximum lifetime *i.e.* the labels cannot be greater than some value, which was further investigated in [23]. Also, two measures of density, both of interest for this paper, are defined regarding a temporal graph: the temporal cost, being the total amount of labels; and the temporality, being the maximum amount of labels on some edge. The former can be seen as a global density measure, and the latter as a local one. Other temporal graph design problems include [16] in which the authors aim to minimize reachability of a given graph by choosing the order of appearance of a set of given time edges, and [24] where the authors aim to construct a temporal graph which respects the given fastest travel times between vertices.

In this paper, we combine the study of temporal spanners and of temporal graph design, by

designing dense temporal graphs such that each label is necessary for temporal connectivity. As opposed to most previous work we will not restrict ourselves to happy or simple labellings (one label per edge) but instead extend to consider proper labellings (multiple labels per edge allowed). This is a double-edged sword: on the one hand this intuitively may allow for much denser labellings, but on the other hand, a combinatorial explosion on the amount of possible labellings occurs implying algorithmics may be more difficult in this setting. In a sense, we are interested in designing the most inefficient temporal networks possible. Outside of the already established applications of temporal spanners in related work, the negative results in particular can have direct implications concerning adversarial behaviour in temporal network game theory and the potential waste of temporal and structural resources. [28, 34] Lastly, a slowly temporally connected network may allow for time to detect any anomalies/viruses before the whole network is infected, while not hindering the supposedly essential connectivity of the network, and may have applications for fraud detection in financial transactions. [32]

In short, we build upon previous density measures and we aim to answer these two questions:

- What is the densest temporal graph overall?
- Given a graph class, what is the densest labelling all graphs can attain?

Throughout the paper, we will steadily answer both questions simultaneously.

1.1 Contributions

First, in Section 2, we give standard graph theory and temporal graph theory notation and define our setting as well as a global and a local density measure. Lower bounds from the literature and upper bounds through analysis are presented. Then, in Section 3, we focus on tree graphs for which we obtain tight results on dense labellings through an argument on bridge edges. These results do not beat aforementioned lower bounds however. Thus, in Section 4, we present first an ad-hoc graph with a specific labelling so as to beat both lower bounds (significantly for the local measure and insignificantly for the global one). Another labelling is presented, this time on cycle graphs, which significantly beats the lower bound for the global measure as well. In Section 5, we decide to focus on cycles, partly due to the latter labelling showing promise for obtaining even denser labellings. For this, we decide to extend labelling generator STGen so as to fit to our setting and to cycles specifically. After executing it on small cycles, we obtain the intuition for a complex labelling which beats the lower bounds from Section 4 for local density by a factor of 1.5, and for global density by exactly 1 label. Ultimately, in Section 6, we combine our previous results to obtain a labelling for cactus graphs. The density of the labelling depends highly on the largest cycle of the cactus graph. We summarise and extend results in Section 7, and conclude with some open questions and possible future work, along with some preliminary results. This includes considering different types of labellings than the one considered in this paper, as well the computational complexity of related problems.

2 Preliminaries

A graph G = (V, E) is defined according to vertex set V and edge set $E \subseteq {\binom{V}{2}}$. In this paper, all graphs are simple and undirected (except for the reachability graph defined below). A temporal graph is a graph which can change over time, often modelled as (G, λ) with graph G, called the footprint or underlying graph, and edge labelling $\lambda : E \to 2^{\mathbb{N}}$. The labels correspond to when the edges are present over the lifetime of the temporal graph. A pair

 (e, ℓ) with $e \in E$ and $\ell \in \lambda(e)$ is called a temporal edge, or contact. Reachability in temporal graphs is defined through temporal paths, also called journeys, which are incident temporal edges $j = (c_1, c_2, ..., c_k)$ such that for all $c_i = (e_i, \ell_i)$ with $i \in [2, k]$ we have that $\ell_i > \ell_{i-1}$. In other words, journeys obey the chronological order of time. A journey's length is the number of contacts it is composed of. If $e_1 = \{u, v\}$ and $u \notin e_2$, and similarly $e_k = \{w, x\}$ and $x \notin e_{k-1}$, then we say u can reach x, or x can be reached by u, through j. A journey \mathcal{J} is said to cover a set of vertices V if for all vertices v in V', v is part of some contact of \mathcal{J} . For a label ℓ of temporal graph $\mathcal{G}, \mathcal{G}^{-\ell}$ corresponds to \mathcal{G} without label ℓ (if other labels exist in \mathcal{G} with the same value, then these remain; in other words, ℓ only represents a single label on a single edge in $\mathcal{G}^{-\ell}$).

A tree T = (V, E) is a connected graph with |E| = n - 1. A temporal branching $\mathcal{B} = (T, \lambda)$ with root r is a tree T with $|\lambda| = n - 1$ such that vertex r can reach all vertices, or equivalently for all incident edges e_1 and e_2 , if edge e_2 is distanced further from root r than edge e_1 , then $\lambda(e_1) < \lambda(e_2)$. A tree T = (V', E') of a graph G = (V, E) is a subgraph of G which is a tree, and it is spanning if V' = V. Similarly, a temporal branching $\mathcal{B} = (T, \lambda')$ with root v of a temporal graph $\mathcal{G} = (G, \lambda)$ is a temporal subgraph of \mathcal{G} which is a temporal branching, and it is spanning if V(T) = V(G). It is possible to compute a temporal branching, or the reachability, of vertex v by applying a search algorithm which, unlike Breadth-First Search or Depth-First Search, will prioritize the earliest edges incident to the discovered vertex set. For a more efficient version of this algorithm similar to Dijkstra's algorithm, see [36].

The reachability graph $R(\mathcal{G})$ is defined on the same vertex set as \mathcal{G} and an arc exists from u to v if and only if u can reach v in \mathcal{G} . If all vertices can reach all other vertices in \mathcal{G} , we say \mathcal{G} is temporally connected. Note that a temporal graph is temporally connected if and only if the corresponding reachability graph is complete (with arcs in both directions). From [9], two temporal graphs \mathcal{G}_1 and \mathcal{G}_2 are reachability-equivalent¹ if reachability graphs $R(\mathcal{G}_1)$ and $R(\mathcal{G}_2)$ are isomorphic, denoted $\mathcal{G}_1 \stackrel{R}{\simeq} \mathcal{G}_2$.

A labelling is proper when no incident edges share a same label. This setting is used in many contexts, *e.g.* historically for phone calls when at most one number could be phoned at the same time. It conveniently avoids the question of whether journeys are allowed to use multiple incident contacts having the same label. In Section 7 we briefly go over other types of labellings (see [9] for a study on different types of labellings), but for the rest of the paper, the labellings are supposed proper. A labelling is globally proper if no edges share a same label, and is incremental if all labels between 1 and $|\lambda|$ are used. Note that incremental implies globally proper, which implies proper. Using terms from [1], a label ℓ in a temporal graph \mathcal{G} is redundant if and only if it can be removed from \mathcal{G} without modifying reachability, *i.e.* $\mathcal{G} \stackrel{\mathrm{R}}{\simeq} \mathcal{G}^{-\ell}$. Conversely, a label ℓ of \mathcal{G} is necessary if and only if $\mathcal{G} \stackrel{\mathrm{R}}{\neq} \mathcal{G}^{-\ell}$. Note that a label is either redundant or necessary. A minimal labelling contains only necessary labels. Note that if a labelling is not minimal, it can be modified (by removing redundant labels) in polynomial time to become minimal². A temporal graph with a proper (*resp.* minimal) labelling is a proper (*resp.* minimal) temporal graph.

The aim of this paper is to understand and construct dense temporally connected temporal graphs. In [30], the authors defined two measures of density for a temporal graph \mathcal{G} : the

¹ Originally *closure-equivalent*, but changed to reachability-equivalent for journal version (private message).

 $^{^{2}}$ Many distinct minimal labellings may result from this technique, depending on the removal order.

temporal cost $T(\mathcal{G})$, which is the total amount of labels in \mathcal{G} ; and the temporality $\tau(\mathcal{G})$ which is the maximum amount of labels on an edge, among all edges. The former is intended as a global density measure, whereas the latter is more of a local one, potentially of interest for example in distributed or parallel computing. The authors focussed on several connectivity constraints, among others temporal connectivity, as well as additional constraints such as restraining the lifetime of the temporal graph. In this paper, we only focus on temporal connectivity. We thus adapt the measure of temporal cost in the following suiting manner.

- Let $T^+(G)$ be the maximum temporal cost of graph G, *i.e.* the maximum temporal cost $T(\mathcal{G} = (G, \lambda))$ of all proper minimal labellings λ such that \mathcal{G} is temporally connected;
- Let $T^+(Class)$ be the maximum temporal cost of graph class Class, *i.e.* the maximum value x such that for all graphs G of Class, $T^+(G) \ge x$;
- Let T^+ be the maximum temporal cost, *i.e.* the maximum temporal cost $T^+(G)$ among all graphs G on n vertices.

Informally, the maximum temporal cost of a graph is the densest the given graph can be, the maximum temporal cost of a graph class the densest all graphs of the class can be, and the maximum temporal cost the densest any graph can be. The three types of maximum temporality are defined analogously. Note that in order to avoid the trivial and unsatisfactory solution of assigning all natural numbers to all edges so as to obtain the densest labelling possible (with all labels being redundant), we naturally restrained the setting to minimal labellings.

Since a labelling can assign no labels to any edge, a density result for class C translates as a lower bound for any class C' if for all graphs $G' \in C'$, there exists $G \in C$ such that G is an edge-deleted subgraph of G'. We say that such a class C' subgraph dominates class C. For example, density results for Trees imply lower bounds for Complete, the class of complete graphs, since a labelling could simply ignore most edges and consider only a spanning tree of the complete graph. Reversely, a density result for class C implies an upper bound for any superclasses of C. For example, density results for Cycles are an upper bound for Cacti, because if by contradiction any cactus graph can be denser than cycles, then the same labelling can be used on cycles since they are cactus graphs. Together, this means that density results directly transfer from one class C to superclass C' if C' subgraph dominates C. For example, density results for Trees directly transfer to Connected, the class of connected graphs. These observations also mean that $T^+ = T^+(Complete)$ and $\tau^+ = \tau^+(Complete)$ unless the order of the graph n is important (parity, primality, *etc.*) in which case $T^+ = T^+(S)$ for some subclass S of Complete.

We study three simple graph classes in this work, being Trees (Section 3), Cycles (Section 5), and Cacti (Section 6), and in Section 7 superclasses are discussed.

2.1 Lower and upper bounds on T^+ and τ^+

Kempe, Kleinberg and Kumar in [21] provide the following lower bound on the maximum temporal cost T^+ . Consider a hypercube graph of order n where the vertices represent all log n-bit strings, and in which vertices u and v admit an edge of label $k \leq \log n$ when they agree on all bit positions but position k. The resulting temporal graph is minimal, and thus $T^+ \geq \frac{1}{2}n \log n$. With this preliminary result, they ask the open question whether denser graphs could admit denser minimal labellings. The question remained unanswered for 16 years until Axiotis and Fotakis in [2] present a non-trivial construction of a dense

and minimal temporal graph, the main idea being to make all labels of a clique of size $\frac{n}{3}$ necessary. The size of their construction is at most $\frac{1}{18}n^2 + \frac{3}{2}n + O(1)$, and is thus a lower bound for the maximum temporal cost T^+ . (The linear term doesn't usually matter much, but we improve upon it later in the paper.)

Contrary to T^+ and to the best of the authors' knowledge, no previous work has focussed on lower bounds for the maximum temporality τ^+ . There's the trivial lower bound of two, which can easily be attained on the path graph of order three P_3 on vertices v_1 , v_2 and v_3 : each edge needs to have at least one label for temporal connectivity, furthermore if using only one label on each edge, then one of the labels will be larger than the other, meaning either v_1 cannot reach v_3 or vice versa, so another label is needed. This lower bound is often attained in related work, for example: gossiping protocols such as in [3,18] use an edge twice (if not then the graph is of temporality 1 which is NP-hard to recognize[17]); in [30] the example minimal labelling for the cycle has temporality two (another labelling for the cycle is presented with temporality n, although this depends highly on the additional age restriction they consider and the graph being directed).

The upper bounds are both obtained through the following observation:

▶ Observation 1. Take any n spanning temporal branchings of temporal graph \mathcal{G} such that all roots are distinct. Any label in \mathcal{G} which is not part of any of these temporal branchings is redundant, as removing it doesn't change the branchings and thus doesn't affect reachability.

Note that Observation 1 does not prove that all labels which are part of the temporal branchings are necessary. In fact, it is possible to have temporally connected graphs (and thus n spanning temporal branchings with distinct roots) with only redundant labels, for example the temporal graph consisting of the complete graph with label 1 on each edge. What Observation 1 does imply is that all necessary labels must be part of (some of) these temporal branchings. This has some nice implications for minimal temporally connected graphs.

▶ Lemma 2. A minimal temporally connected graph \mathcal{G} equals the union of any n spanning temporal branchings with distinct roots of \mathcal{G} .

Proof. By contradiction, suppose that the union of some n spanning temporal branchings with distinct roots of \mathcal{G} does not equal \mathcal{G} . This implies at least some label of \mathcal{G} isn't part of the branchings, which by Observation 1 means it is redundant. However, \mathcal{G} is minimal so no redundant labels exist which is a contradiction.

Thus, in order to create a dense but minimal temporally connected graph, we need to create spanning temporal branchings which interfere as little as possible with each other, *i.e.* make sure they are as disjoint as possible.

▶ Theorem 3. The maximum temporal cost $T^+ \leq n^2 - n - 1$.

Proof. By Lemma 2, a minimal temporally connected graph equals the union of any of its n distinct-root spanning temporal branchings. Thus, the worst-case scenario for the total number of labels in such a graph is when these temporal branchings are all disjoint. This results in a labelling using n-1 labels for each branching (as they are spanning), of which there are n, resulting in a total of $n^2 - n$ labels.

Consider however the smallest label ℓ^- used in the graph, say on edge $e = \{u, v\}$. This label can only be part of the spanning temporal branching of root u, denoted \mathcal{B}_u , or of the spanning temporal branching of root v, denoted \mathcal{B}_v , since it's unreachable from any other vertex. Suppose w.l.o.g. ℓ^- is part of \mathcal{B}_u . We know v must reach u through some journey in \mathcal{B}_v arriving at some time ℓ . Note that ℓ can be removed from \mathcal{B}_v , and ℓ^- added. Indeed, for all w, any journey $v \rightsquigarrow w$ in \mathcal{B}_v is either maintained by the swap, or passes through uearlier with ℓ^- , meaning \mathcal{B}_v remains a spanning temporal branching. Thus, label ℓ^- can be considered part of two spanning temporal branchings, decrementing the total amount of labels to $n^2 - n - 1$.

▶ Theorem 4. The maximum temporality $\tau^+ \leq n-1$.

Proof. By Lemma 2, a minimal temporally connected graph equals the union of any of its n distinct-root spanning temporal branchings. Thus, the worst-case number of labels on an edge in such a graph is when the spanning temporal branchings are all label-disjoint and all use one same edge $e = \{u, v\}$, resulting in an edge having 1 label for each branching, of which there are n, resulting in a total of n labels.

Note however that the label from the branching corresponding to root u, and the label from branching corresponding to root v, are necessarily the same label, since otherwise the later of the two would be redundant, as both branchings can use the earlier label. Thus edge e would have n-1 labels.

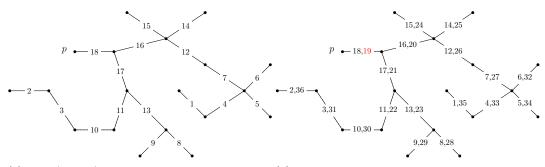
In the rest of the paper, we improve upon the lower bounds. These eventually meet the provided upper bounds in an asymptotic manner, meaning they are tight up to a constant factor. We obtained these results by analysing the maximum temporal costs and temporality of simple families of graphs, the first of which being tree graphs.

3 Tree graphs

In this section we prove the following labelling is densest possible for tree graphs (be it considering maximum temporal cost T^+ or maximum temporality τ^+). This labelling was inspired by the pivot technique used in [11] which in turn bears resemblance to Kosaraju-Sharir's algorithm for directed graphs [33]. It also resembles gossiping strategies from [3,18].

▶ Definition 5 (Pivot labelling of tree graph G). See also Figure 1. Let some arbitrary vertex p be the pivot, and let integer l = 1. Treat the other vertices of G in a reverse breadth-first search order from p (i.e. treating the furthest away vertices from p first) in the following manner. For currently treated vertex v, determine the path to p in G. On the edge of this path closest to v, assign label l and then increment l. Let vertex v be treated. Upon having treated all vertices, let v' be the last vertex treated. Note that l now equals n. Now repeat the process but in a normal breadth-first search order from p, continuing with l = n. Finally, remove the largest label on edge $\{v', p\}$.

Note that the pivot labelling is proper since it is incremental (there is a skip concerning the removed label, but larger labels can just be shifted to obtain an incremental labelling). The resulting temporal graph is temporally connected since by design all vertices can reach



(a) First (reverse) breadth-first search labelling. (b) Adding the second breadth-first search labelling.

Figure 1 The pivot labelling of an example tree graph. A first labelling converging to pivot vertex p is shown, which is then complemented by a second broadcasting labelling from p. Label 19 (shown in red) is redundant and removed.

pivot vertex p at time n-1, and starting at time n-1, vertex p can reach all vertices. It is also a minimal labelling since removing any label $\leq n-1$ on a path from a leaf vertex fto p reduces the reachability of f, and removing any label > n-1 makes it so f cannot be reached by some other leaf vertex.

▶ Lemma 6. $T^+(Trees) \ge 2n - 3$.

Proof. Since $\ell = 2n - 1$ at the end of the labelling, a total of 2n - 2 labels are assigned, of which one is removed.

▶ Lemma 7. $\tau^+(Trees) \ge 2$.

Proof. For all non-trivial tree graphs, the pivot labelling assigns 2 labels to some edge.

To prove Lemmas 6 and 7 are tight, *i.e.* no denser labellings exist, we first present a lemma focussing on bridge edges, which is then applied on all the edges of tree graphs.

▶ Lemma 8. For any bridge edge e of graph G and any minimal labelling λ such that $\mathcal{G} = (G, \lambda)$ is temporally connected, λ can assign at most two labels to e.

Proof. See also Figure 2. Consider a temporally connected graph \mathcal{G} with bridge edge $e = \{u, v\}$, separating \mathcal{G} into two temporal subgraphs \mathcal{G}_1 (with vertex u) and \mathcal{G}_2 (with v). Suppose by contradiction that the labelling λ of \mathcal{G} assigns more than two labels to edge e, say k > 2 labels $\ell_1, \ell_2, ..., \ell_k$, and that this labelling is minimal. Define t_u^- to be the earliest time at which all vertices in \mathcal{G}_1 are able to reach u. Similarly, define t_v^+ to be the latest time at which all vertices in \mathcal{G}_2 can be reached by v. Since \mathcal{G} is temporally connected, there exists some label ℓ_i of e such that $t_u^- < \ell_i < t_v^+$. Keeping ℓ_i is thus sufficient for maintaining reachability from all vertices in \mathcal{G}_1 to all vertices in \mathcal{G}_2 . A symmetrical argument can be used to find label ℓ_j which is sufficient for maintaining reachability from all vertices in \mathcal{G}_1 are thus sufficient for reachability concerning journeys using edge e, and edge e can trivially be ignored for reachability between vertices in \mathcal{G}_1 to all vertices in \mathcal{G}_2 . This results in all other labels on edge e being redundant, which contradicts our assumption of λ being a minimal labelling.

▶ Corollary 9. $\tau^+(Trees) \leq 2$.

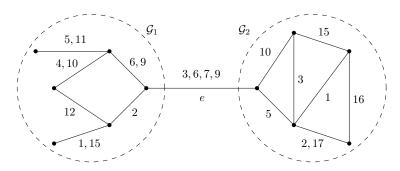


Figure 2 Example temporal graph with bridge edge e dividing graph into two temporal subgraphs \mathcal{G}_1 and \mathcal{G}_2 . Here we have $t_u^- = 6$, $t_v^+ = 10$, and $t_v^- = 5$, $t_u^+ = 8$. All labels of e except for some label $6 < l_i < 10$ and some label $5 < l_j < 8$ can thus be removed from edge e. Note that l_i and l_j may both be label 7 in this example.

Proof. Tree graphs contain only bridge edges, so by Lemma 8 no edge of a tree graph may have more than two labels in a minimal labelling.

▶ Theorem 10. $\tau^+(Trees) = 2$.

Proof. Lemma 7 and Corollary 9.

We remark that Corollary 9 implies that $T^+(\text{Trees}) \leq 2n-2$, which is only off by 1 from the lower bound of Lemma 6. We finish this section with proving the latter to be tight, which is less trivial than for τ^+ .

We first need the following lemma concerning minimal temporally connected path graphs.

▶ Lemma 11. $T^+(Paths) = 2n - 3$

Proof. Since path graphs are tree graphs, we have through Lemma 6 and Corollary 9 that $2n - 3 \le T^+(\text{Paths}) \le 2n - 2$.

Note that for a path graph to be temporally connected, we only need to ensure that both extremities, v_1 and v_n , can reach each other, via a journey in one direction, and a journey in the other. Indeed, any other pair of vertices can use these journeys to reach each other. Thanks to this, we can reason on temporally connected path graphs and only need to worry about the reachability between these two leaf vertices, instead of between all vertices.

Suppose by contradiction that a minimal temporally connected path graph G exists with 2n-2 labels. By our previous argument, we have that any label which is not part of either the journey from v_1 to v_n , or of the journey from v_n to v_1 , is redundant. Each of these two journeys is composed of n-1 labels, meaning that to obtain 2n-2 necessary labels from only these two journeys, we must have that all labels on the two journeys must be distinct. There must exist one edge e_i such that the corresponding labels have the smallest difference among all edges of path G. By the temporal nature of journeys, there cannot be more than one such edge as the difference must necessarily increase on edges further away from e_i . Consider the labels on edge e_i and incident edges e_{i-1} and e_{i+1} , denoted ℓ_i^{\rightarrow} , ℓ_i^{\leftarrow} , ℓ_{i-1}^{\rightarrow} , ℓ_{i-1}^{\leftarrow} , ℓ_{i+1}^{\rightarrow} , ℓ_{i+1}^{\leftarrow} , ℓ_i^{\rightarrow} , ℓ_{i+1}^{\leftarrow} to be part of $v_1 \rightsquigarrow v_n$, and $\ell_{i-1}^{\leftarrow} > \ell_i^{\leftarrow} > \ell_{i+1}^{\leftarrow}$ to be part of $v_n \rightsquigarrow v_1$. Suppose w.l.o.g. that $\ell_i^{\rightarrow} > \ell_i^{\leftarrow}$. Thus

we have that $\ell_{i+1}^{\rightarrow} > \ell_i^{\rightarrow} > \ell_i^{\leftarrow}$ and also $\ell_{i+1}^{\leftarrow} < \ell_i^{\leftarrow} < \ell_i^{\rightarrow}$. On edge e_{i-1} however, two cases are possible:

- $= \ell_{i-1}^{\rightarrow} < \ell_i^{\leftarrow}: \text{ this means label } \ell_i^{\rightarrow} \text{ is redundant as } \ell_{i-1}^{\rightarrow} < \ell_i^{\leftarrow} < \ell_{i+1}^{\rightarrow};$

Due to the inequalities presented, and the fact that the difference between ℓ_{i-1}^{\leftarrow} and ℓ_{i-1}^{\rightarrow} must be larger than the difference between ℓ_i^{\leftarrow} and ℓ_i^{\rightarrow} , at least one of the previous cases must be present, meaning at least one label must be redundant which is our contradiction and finishes the proof.

Intuitively, this proof by contradiction may be generalizable for trees as follows: prove that on the path between some two leaf vertices there must be a label which is redundant regarding the reachability between these leaf vertices, which must thus be necessary for some other pair of leaf vertices. Consider the path between these latter leaf vertices and repeat. The contradiction should occur after no more other pairs of leaf vertices can be considered. Nevertheless, the proof in its current state is sufficient (and much less complicated) to prove the following.

▶ Theorem 12. $T^+(Trees) = 2n - 3$.

Proof. Lemma 6 states the lower bound and since path graphs are tree graphs, Lemma 11 implies the upper bound.

Due to the upper bound coming from the subclass Paths, this means that for the class of tree graphs excluding path graphs, *i.e.* Trees \setminus Paths, it may be possible to obtain denser results. This is disproved if the proof of Lemma 11 is in fact generalizable for trees as discussed.

As a side note, we remark that the maximum temporal cost (*resp.* temporality) of tree graphs corresponds to the minimum temporal cost (*resp.* temporality) of tree graphs. In other words, all minimal labellings of tree graphs contain exactly 2n - 3 labels and exactly 2 labels on all edges except one. For proofs of these minimisation costs, we refer the reader to [19].

For trees, the results are mixed: on one hand we exactly determined both maximum temporal cost and maximum temporality of tree graphs $T^+(\text{Trees})$ and $\tau^+(\text{Trees})$, but on the other hand both are very sparse and do not improve upon lower bounds of maximum temporal cost T^+ and maximum temporality τ^+ .

4 Asymptotically optimal lower bounds

From related work in Section 2 and results on trees in Section 3, one may wonder if it is even possible to obtain a maximum temporality larger than two, let alone a linear-size one. Also, regarding the maximum temporal cost, from Axiotis and Fotakis' result it is unclear whether a quadratic-size temporal cost is possible in sparse graph classes. In this section, we show all of this is indeed possible, through two constructions.

▶ **Definition 13** (Ad-hoc construction). See also Figure 3. Let V be the set of vertices a, b, k - 1 triplets u_i , v_i , w_i with $i \le k - 1$, and vertices u_k and v_k . The size of V is thus n = 3k + 1. Add edges $\{u_i, a\}$ with label $ik^2 - 1$ for all vertices u_i , edge $e = \{a, b\}$ with labels

1 and ik^2 for all natural numbers $i \leq k$, and edges $\{b, v_i\}$ with label $ik^2 + 1$ for all vertices v_i . Then, add edges $\{v_i, w_i\}$ with label k^4 and edges $\{u_i, u_{i+1}\}$ with label $k^4 + k - i$, as well as edges $\{v_i, v_{i+1}\}$ with label k - i, for all natural numbers $i \leq k - 1$. For all vertices u_i and w_j such that i > j, add edge $\{u_i, w_j\}$ with label $ik^2 - 1 - j$.

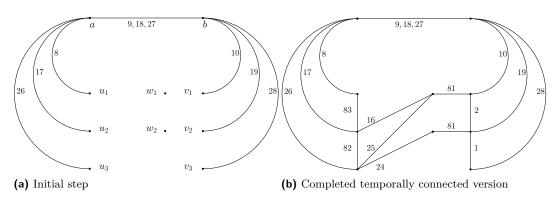


Figure 3 The ad-hoc construction for k = 3, initialised with three necessary labels on edge e, and completed to a minimal and temporally connected graph.

▶ Lemma 14. The ad-hoc construction yields a minimal temporally connected graph.

Proof. Since all edges but e have only one label, we will identify these labels with their corresponding edges for simplicity in the following proof.

Let us first show the ad-hoc construction is temporally connected, by going over all vertices and showing they can reach all others. All vertices can trivially reach their neighbours, so we only look at the vertices which aren't neighbours.

- Vertex a can reach vertices v_i and w_i by journey (a, b, v_i, w_i) using label k^2 on edge e.
- Vertex b can reach vertices w_i through journey (b, v_i, w_i) , and vertices u_i through journey $(b, a, u_k, u_{k-1}, u_{k-2}, ..., u_i)$ using label k^2 on edge e.
- Vertices u_i can reach vertex b and vertices v_j and w_j such that $i \leq j$ through journey (u_i, a, b, v_j, w_j) using label ik^2 on edge e. They can reach the other vertices v_j and w_j such that i > j by journey (u_i, w_j, v_j) . Finally, vertices u_i can reach all vertices u_j such that i > j through journey $(u_i, u_{i-1}, u_{i-2}, ..., u_j)$, and vertices u_j such that i < j through journey (u_i, a, u_j) .
- Vertices v_i can reach vertex a through journey $(v_i, v_{i-1}, v_{i-2}, ..., v_1, b, a)$ using label $2k^2$, and from there on reach vertices u_j through journey $\{a, u_k, u_{k-1}, u_{k-2}, ..., u_j\}$. Vertices v_i can reach vertices v_j and w_j such that $i \ge j$ through journey $(v_i, v_{i-1}, v_{i-2}, ..., v_j, w_j)$, and can reach vertices v_j and w_j such that i < j through journey (v_i, b, v_j, w_j) .
- Finally, vertices w_i can reach vertices u_j through journey $(w_i, u_k, u_{k-1}, u_{k-2}, ..., u_j)$. They can reach vertices a and b through journey (w_i, u_{i+1}, a, b) using label $(i+1)k^2$ on edge e, and from there on reach vertices v_j and w_j such that i < j through journey (a, v_j, w_j) . Finally, they can reach vertices v_j and w_j such that i > j through journey (w_i, u_k, w_j, v_j) .

Since all vertices can reach each other, the temporal graph is temporally connected. Let us finish by proving this labelling is minimal as well, by going over all labels and showing they are necessary.

- Labels ik^2 on edge e are necessary for vertex u_i to reach vertex v_i .
- Edges $\{u_i, a\}$ are necessary for u_i to reach v_i .
- Edges $\{b, v_i\}$ are necessary for b to reach v_i .
- Edges $\{u_i, u_j\}$ are necessary for u_k to reach u_1 .
- Edges $\{v_i, v_j\}$ are necessary for v_k to reach v_1 .
- Edges $\{v_i, w_i\}$ are necessary for v_i to reach w_i .
- Edges $\{u_i, w_j\}$ are necessary for u_i to reach w_j .

• Theorem 15. $\tau^+ \ge \frac{1}{3}n - O(1)$.

Proof. By Lemma 14, the ad-hoc construction yields a minimal temporally connected graph, which has temporality $k = \frac{1}{3}n - \frac{2}{3}$ (the number of labels on edge *e*).

The temporality obtained through the ad-hoc construction is linear in n, which by Theorem 4 is asymptotically optimal. As a bonus, the ad-hoc construction also admits a large temporal cost, albeit comparable to the dense construction from Axiotis and Fotakis [2].

• Corollary 16.
$$T^+ \ge \frac{1}{18}n^2 + \frac{31}{18}n - O(1)$$
.

Proof. The ad-hoc construction was proven minimal and temporally connected in Lemma 14. Counting the total number of labels yields:

$$\begin{split} T &= k + k + k + k - 1 + k - 1 + k - 1 + (1 + 2 + 3 + \dots + k - 1) \\ &= 6k - 3 + \frac{k(k - 1)}{2} \\ &= \frac{1}{2}k^2 + \frac{11}{2}k - 3 \\ &= \frac{1}{2}(\frac{1}{3}n - \frac{1}{3})^2 + \frac{11}{2}(\frac{1}{3}n - \frac{1}{3}) - 3 \\ &= \frac{1}{18}n^2 + \frac{31}{18}n - \frac{43}{9} \end{split}$$

The dense part is situated between vertices v_i and w_j .

•

The ad-hoc construction is asymptotically as dense Axiotis and Fotakis, even sharing the same quadratic factor of $\frac{1}{18}$, but ours is slightly denser as their linear term is at most $\frac{3}{2}n$.

Since tree graphs resulted in small maximum temporality and temporal cost, and since the ad-hoc construction, as well as Axiotis and Fotakis' result, is built using a dense underlying graph, evidence may suggest that to obtain large maximum temporal cost and temporality, the underlying graph needs to be dense. We show this is not the case through the parity construction, which is a dense labelling of the sparsest class of graphs outside of trees: cycle graphs. This labelling was discussed during the open problem session of the Dagstuhl seminar on temporal graphs in 2021, after a preliminary presentation of this work (see [10] for the report).

▶ Definition 17 (Parity construction). See also Figure 4. Let n be even. Let V be the set of vertices v_i with $0 \le i \le n - 1$, and let the set E contain edges $\{v_i, v_{(i+1)\%n}\}$ for all i < n. Graph G = (V, E) is thus a cycle graph. Note that G admits exactly two maximum matchings. Assign all $\lceil \frac{n}{4} \rceil$ odd labels between 1 and $\frac{n}{2}$ included to all edges of one of the matching, say the one containing edge $\{v_0, v_1\}$, and all $\lfloor \frac{n}{4} \rfloor$ even labels to all edges of the other matching.

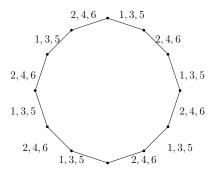


Figure 4 The parity construction for n = 12. Note that, even with the labelling, the graph is vertex-transitive, *i.e.* no vertex is structurally different than any other vertex.

▶ Lemma 18. The parity construction yields a minimal temporally connected graph.

Proof. The obtained graph, even with the labelling, is vertex-transitive. This means that to prove temporal connectivity, we only need to prove that one vertex can reach all others. Let us prove that vertex v_0 can reach all vertices. Following the journey starting with edge $\{v_0, v_1\}$ and label 1, by definition we have that this journey can continue in this direction, say clockwise, around the cycle using label i + 1 after having used label i, and this up to label $\frac{n}{2}$ included. This implies that through this journey, vertex v_n can reach all vertices v_i such that $i \leq \frac{n}{2}$. Concerning the other vertices, consider the journey starting at v_0 using edge $\{v_{n-1}, v_0\}$ with label 2, going around the cycle in a counter-clockwise manner, using incrementing labels as well. This counter-clockwise journey reaches all vertices of V not reached by the clockwise journey, and vice-versa.

Concerning minimality: any label *i* on any edge $\{v_j, v_{(j+1)\%n}\}$ is necessary for vertex v_a to reach vertex v_b , with a = (j - i + 1)%n and $b = (j + 1 + \frac{n}{2} - i)\%n$.

Although a fairly simple labelling of a simple graph, this labelling beats Axiotis and Fotakis' result by a large factor.

 \blacktriangleright Theorem 19. $T^+ \geq T^+(\textit{Even Cycles}) \geq \frac{1}{4}n^2.$

Proof. By Lemma 18, the parity construction results in a minimal temporally connected graph. By definition, for n a multiple of four, this construction assigns $\frac{n}{4}$ labels on each of the n edges of the underlying cycle graph, giving a total of $\frac{1}{4}n^2$ labels. If n is not a multiple of four, then each edge of one of the matchings is assigned $\lceil \frac{n}{4} \rceil = \frac{n}{4} + \frac{1}{2}$ labels, and each edge of the other matching contains $\lfloor \frac{n}{4} \rfloor = \frac{n}{4} - \frac{1}{2}$, for a total of $\frac{1}{4}n^2$ labels as well.

Also, this construction results in a large temporality, although the ad-hoc construction admits a better one.

▶ Corollary 20. $\tau^+(Even \ Cycles) \ge \lceil \frac{1}{4}n \rceil$.

Concluding this section, we thus already obtain asymptotically optimal results and beat previous work concerning maximum temporal cost and maximum temporality. For the former, the parity construction is the best result thus far, with $T^+ \ge \frac{1}{4}n^2$, and concerning the latter, the ad-hoc construction is the largest, with $\tau^+ \ge \frac{1}{3}n - O(1)$. In the next section, we decide to focus on another simple graph class, one which we now know does admit dense labellings, being cycle graphs. We end up beating both constructions from this section with one labelling. Nevertheless, we argue that the constructions in this section remain interesting: the parity construction for its simplicity and symmetry; and the ad-hoc construction serves as a basis for a result in Section 7 concerning other types of labellings.

5 Cycle graphs

After Section 4, we focus on finding dense labellings of cycle graphs, which we know exist thanks to the parity construction. For this, we decide to adapt a temporal graph generator, which ultimately leads us to a the densest labelling in this paper, the generator labelling.

5.1 Adaptation of STGen

STGen is a generator of temporal graphs, made specifically for happy labellings (called "simple" labellings at the time of creation) by Arnaud Casteigts. It efficiently generates all happy temporal graphs of some given size which is useful when wanting to test some temporal graph property or find a counterexample. As an example, in [11] STGen was used to verify some temporal spanner property on all temporal cliques up to size n = 7. A brief and incomplete description of STGen follows. For more information and details, see [8]. The main point for the generator to be able to generate all (infinitely many) happy labellings, is that of bijective-equivalence group representatives. These are labellings with the smallest labels possible among their group of bijective-equivalent graphs, and more importantly, there is a finite amount of them given graph order n. These are in fact the labellings that are generated by STGen. In other words, a specific happy labelling may never actually be generated, but its representative will, which is sufficient when working on some connectivity property. STGen starts of with a complete graph and an empty labelling, which will be the root of the generation tree. Then, he creates a "child" temporal graph for every possible matching and assigns label 1 on these edges. Then, for every child, create their children by considering all possible matchings among unlabelled edges and assigning label 2 to them. This process is repeated recursively with incrementing labels until no more unlabelled labels can be assigned. The nodes of the generation tree now contain all bijective-equivalent representatives of happy labellings. Lots of clever optimisation techniques are applied during this process, from colouring lemmas, temporal isomorphism and automorphism, to rigidity and dissimilarity inheritance.

We adapt STGen in the following manners, with some details and reasoning for each point below:

- initialize with a cycle graph;
- cut branch if labelling is non-minimal (and discard);
- **—** cut branch if labelling is temporally connected (and store);
- already labelled edges are still considered in descendants matchings;
- the stop condition, which activates when no unlabelled edges remain, is removed.

Let us refer to STGen with these adaptations as PTGen.

The first point not only gives the benefit of working with only a sparse amount of edges to choose from for the matchings of children, but also has the nice property of encoding the reachability of vertices in the temporal graph as a continuous part of the cycle graph, which can be represented by the two extreme vertices only. This in turn allows for important operations such as a comparison or a union of reachabilities to be computable in constant time.

For the second and third point, efficient testing of minimality and temporal connectivity is essential. The naive manner would be to test independently each child \mathcal{G} , taking time $O(n(m \log L + n \log n))$ to create the corresponding reachability graph $R(\mathcal{G})$ to check for temporal connectivity using the algorithm from [36], where L is the largest label and m the number of (labelled) edges, and repeating that O(nL) times to check the necessity of label ℓ for each of the O(nL) labels by removing it and constructing from scratch the reachability graph $R(\mathcal{G}^{-\ell})$. We present a more efficient method by maintaining accessibility variables A(u) for all vertices u, which contain all vertices which can reach vertex u, and variables $A^{-\ell}(u)$ which contain all vertices which can reach vertex u without using label ℓ (as with notation $G^{-\ell}$, here ℓ represents a single label on a single edge).

▶ Lemma 21. Updating the accessibility variables and testing for temporal connectivity and minimality, takes time O(nT), where T is the number of labels.

Proof. Initially, variables A(u) contain only vertex u. Then, whenever a matching M of edges with label ℓ is added to the temporal graph, we initialize for all edges $e \in M$ variables $A^{-\ell,e}(u)$ as A(u) for all vertices u. Now, for all edges $e = \{u, v\}$ with label ℓ , update A(u) and A(v) to be $A(u) \cup A(v)$ which is done in constant time. Finally, for all edges $e = \{u, v\}$ with a label of value ℓ and all labels ℓ' with value less than ℓ , update $A^{-\ell',e}(u)$ and $A^{-\ell',e}(v)$ to be $A^{-\ell',e}(v)$. These operations can be done in time $O(n^2 + n + nT) = O(nT)$. Testing for temporal connectivity can now be done in time O(n) by verifying if all A(u) = V, and checking for minimality is doable in time O(nT) by verifying if there exists a label ℓ and edge e for which $A^{-\ell,e}(u) = A(u)$ for all u.³ Both get absorbed in the asymptotic notation.

For a better comparison between the naive method and the one presented, note that T = O(nL), and thus we outperform the naive method by a factor of $O(m \log L + n \log n)$.

The last two adaptations of STGen are put in place so as to enable the generator to produce proper (and in particular, non-happy) labellings. Indeed, not considering the already labelled edges for the next matching with the next label directly counters the generation of non-happy proper labellings, and the stop condition, being when no unlabelled edges exist, indirectly counters the generation as well. We note that the colouring lemma of STGen, which states that edges with label t should be incident to edges with label t - 1, is still in use in PTGen which in particular for proper labellings means that label t+1 cannot be put on edges already having label t. Let us show that PTGen terminates, even without a stop condition, thanks to our other branch cutting conditions.

▶ Lemma 22. *PTGen terminates.*

 $^{^{3}}$ In reality, we use counters for constant time testing but this explanation suffices for asymptotic analysis.

Proof. Every time a new matching with a new label ℓ is added to the labelling, either the labelling becomes non-minimal and the branch is cut, or the labelling stays minimal, meaning that the latest labels added are all necessary, implying that the reachability (or accessibility) of at least one vertex must have strictly increased through labels ℓ . Since the reachability of vertices is at most the whole vertex set, the latter option can occur at most a finite amount of times before the corresponding labelling is temporally connected, at which point the branch is cut as well. Thus, every branch is eventually cut, whether it be because of non-minimality or temporal connectivity, and PTGen terminates.

Other various optimisations were added, such as multi-threading and variable stacks. PTGen is coded in Rust and is available at https://gitlab.com/echrstnn/max-temporality.

The generalisation to proper labellings introduces an explosion of possibilities compared to happy labellings, but the restrictions more than make up of for that, especially the fact that we limit ourselves to cycle graphs. As a rough comparison, PTGen ran on a standard laptop for cycles up to size n = 14, taking a computation time of at most a couple of hours. This gave us enough evidence and intuition for our so-called generator labelling which was the main goal for adapting STGen.

5.2 Generator labelling

For simplicity, we will first focus on the generator labelling for cycles of size n being a multiple a four, denoting this class as 4k Cycles. After the definitions, proofs and analysis, we state how to straightforwardly generalize to even cycles, and then to odd cycles for which the generator labelling is slightly different. The densities are slightly different between these specific subclasses, but cover the whole class of cycles, allowing us to draw conclusions for densities of Cycles.

▶ Definition 23 (Generator labelling of even cycle graph G). See also Figure 5. Let list L_1 initially contain all odd natural numbers between 1 and n - 1 included, and list L_2 contain all even natural numbers between 1 and n - 1 included. Let lists L'_1 and L'_2 be initially empty. Take some edge e of G, and let $e_{cc} = e_c = e$ and apply the following repeating process. Put all labels from list L'_1 on edges e_c and e_{cc} , and then assign the smallest label of L_1 to e_c , the second smallest to e_{cc} , the third back to e_c , and so on, distributing the labels of L_1 to edges e_c and e_{cc} in this alternating manner. Finally, move the smallest label from L_1 to L'_1 and remove the largest label from L_1 , and move edge e_c to be the next clockwise edge and edge e_{cc} to be the next counter-clockwise edge. Repeat this process, by taking lists L_2 and L'_2 next, and then repeat it again using lists L_1 and L'_1 again, and so forth alternating between these pairs of lists. The last time this process is repeated is when $e_c = e_{cc}$ again, which assigns labels to the last unlabelled edge, denoted e'. Ultimately, assign label $\ell + 2$ to e', where ℓ is the largest label on e'.

Proving this labelling results in a minimal and temporally connected graph for any order n cycle graph is more complex than for previous labellings or constructions. This is mostly due to the inherent unreadability of the multitude of journeys at play in the labelling representation of these temporal graphs. For this reason, we introduce a different type of representation which is very similar to the so-called link stream representation used in various temporal graph theory papers [26, 27, 37], and thus by slight misuse of terminology, we simply refer to it as the link stream representation. Link streams intuitively focus more on the time edge aspect of a temporal graph, and less on the structure of the underlying

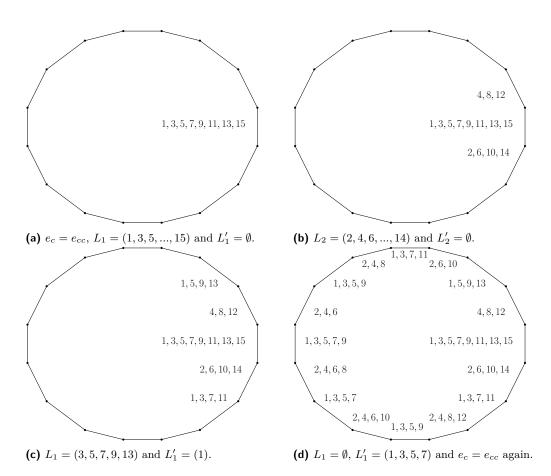


Figure 5 The generator labelling for n = 16, starting on rightmost edge e, and repeating process with lists in captions. After the processes finish repeating, label 9 is assigned on leftmost edge e'.

graph. Since we already know the underlying structure of the graph (being a cycle graph), and since we have trouble distinguishing journeys with the labelling representation, link streams seem to be perfect to represent our generator labelling. As an illustrative example, the link stream representation of Figure 5 is given in Figure 6, where all edges of the cycle are represented in one dimension, the horizontal dimension, and time is represented in the other, the vertical dimension. A "label" is thus represented as a time edge at the intersection of the corresponding edge and value.

In this representation, a journey informally corresponds to a (sometimes steep) "staircase" of time edges which, obeying the direction of time, cannot go down. We now remind and define some concepts concerning journeys in this setting, all of which are illustrated in Figure 6. A prefix of a journey $(v_1, \ell_1, v_2, \ell_2, ..., \ell_{k-1}, v_k)$ is a part of the journey cut back from the arrival vertex, *i.e.* $(v_1, \ell_1, v_2, \ell_2, ..., \ell_{k-1}, v_k)$ for some $i \leq k$, and a suffix of a journey is a part of the journey cut back from the starting vertex, *i.e.* $(v_j, \ell_j, v_{j+1}, \ell_{j+1}, ..., \ell_{k-1}, v_k)$ again for some $j \leq k$. A foremost journey from vertex u to vertex v is a journey which arrives at the earliest time among all journeys from u to v. A prefix-foremost journey from u to v is a journey which prefixes are all foremost, In other words, a prefix-foremost journey as a journey which takes only time edges to the left, and a counter-clockwise journey is composed of only time-edges going to the right. Finally, we define dominating journeys as clockwise

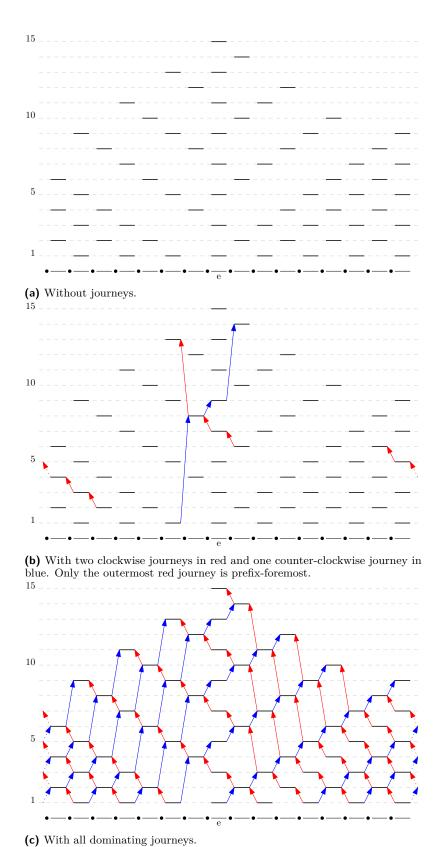


Figure 6 The generator labelling for n = 16 in the link stream representation. Edge *e* is shown in the middle, and edge e' is completely to the right and connects the rightmost and leftmost vertices.

(*resp.* counter-clockwise) journeys such that no other clockwise (*resp.* counter-clockwise) journey exists which covers all its vertices or more. In particular, since a clockwise (*resp.* counter-clockwise) dominating journey is the only clockwise (*resp.* counter-clockwise) journey covering its vertices, it is prefix-foremost.

The following technical lemmas are needed to then prove minimality of the generator labelling.

▶ Lemma 24. In a cycle graph G = (V, E) without any journey covering V, a clockwise journey $\mathcal{J} = ((\{v_j, v_{j-1}\}, t_1), (\{v_{j-1}, v_{j-2}\}, t_2), ..., (\{v_i, v_{i-1}\}, t_k))$ is dominating if and only if:

- it starts at the earliest date possible, i.e. there exists no time edge $(\{v_j, v_{j-1}\}, t)$ nor $(\{v_{j+1}, v_j\}, t)$ with $t < t_1$;
- = it ends at the latest date possible, i.e. there exists no time edge $(\{v_i, v_{i-1}\}, t)$ nor $(\{v_{i-1}, v_{i-2}\}, t)$ with $t > t_k$;
- no other time edges exist between successive time edges, i.e. for all successive pairs of time edges $(\{v_a, v_{a-1}\}, t_b)$ and $(\{v_{a-1}, v_{a-2}\}, t_c > t_b)$ of \mathcal{J} , there exists no time edge $(\{v_a, v_{a-1}\}, t)$ or $(\{v_{a-1}, v_{a-2}\}, t)$ with $t_b < t < t_c$.

A symmetric characterisation holds for counter-clockwise journeys.

Proof. Let us focus on clockwise journeys, the proof being symmetric for counter-clockwise journeys. Suppose by contradiction that a journey \mathcal{J} obeys the three criteria, but is not dominating, meaning there exists some other distinct clockwise journey \mathcal{J}' covering the same vertex set (or more). A case analysis follows depending on which vertex \mathcal{J}' starts.

If journey \mathcal{J}' starts from any vertex that \mathcal{J} covers, except for v_j , then to ensure \mathcal{J}' covers the vertices of \mathcal{J} , it needs to go all the way around the cycle graph and thus cover V, which is explicitly excluded in this lemma.

If \mathcal{J}' starts at vertex v_j , and it contains some earlier time edge than the corresponding time edge in \mathcal{J} , then \mathcal{J} doesn't respect criterion three (as this earlier time edge exists between successive time edges of \mathcal{J}). If instead it contains a later time edge, then \mathcal{J}' must rejoin or cross \mathcal{J} at some point (since \mathcal{J} uses the latest date of edge $\{v_i, v_{i-1}\}$ by criterion two), implying \mathcal{J} again does not respect criterion three. Of course, if \mathcal{J}' does not contain any earlier or later time edge than \mathcal{J} , then it will end in the same manner as \mathcal{J} without any way of continuing by criterion two, meaning it is identical to \mathcal{J} .

Lastly, if \mathcal{J}' starts on any other vertex, then since \mathcal{J} respects criterion one, \mathcal{J}' must arrive later than t_1 on edge $\{v_j, v_{j-1}\}$. By the same argument as before concerning \mathcal{J}' having a later time edge than \mathcal{J} , the former must rejoin or cross the latter at some point, implying \mathcal{J} does not respect criterion three.

Since all cases end in some contradiction, being either \mathcal{J} breaking one of the criteria or \mathcal{J}' being identical to \mathcal{J} , we can thus conclude that \mathcal{J} is dominating.

▶ Lemma 25. In a cycle graph G = (V, E) without any journey covering V, a pair of clockwise and counter-clockwise journeys is necessary if:

- *both start at some same vertex v;*
- **both** are prefix-foremost;

- **both** are a suffix of a dominating journey;
- and they do not cross (except on vertex v).

Proof. We prove that such a pair of clockwise and counter-clockwise journeys, say journey \mathcal{J}_v^w which clockwise goes up to vertex w, and journey \mathcal{J}_v^u which counter-clockwise goes up to vertex u, is necessary for reachability from v to w and from v to u respectively. W.l.o.g. we give the proof for the former only, the proof for the latter being symmetric. We first prove that no counter-clockwise journey can reach vertex w, and then that the only clockwise journey that can reach w is journey \mathcal{J}_v^w , from which it follows that this journey is necessary.

First note that vertex v cannot reach further than u in a counter-clockwise manner. Indeed, if by contradiction we suppose there is some counter-clockwise journey $\mathcal{J}_v^{u'}$ from v to vertex u' such that u' is positioned further than u, then w.l.o.g. we may consider $\mathcal{J}_v^{u'}$ to be prefix-foremost (if it is not, then we can make it so by changing its time edges for the earliest possible). Since \mathcal{J}_v^u and $\mathcal{J}_v^{u'}$ are both prefix-foremost clockwise journeys, we know that \mathcal{J}_v^u must be a prefix of journey $\mathcal{J}_v^{u'}$, *i.e.* $\mathcal{J}_v^{u'}$ is the concatenation of journey \mathcal{J}_v^u and say $\mathcal{J}_u^{u'}$. Journey \mathcal{J}_v^u is a suffix of a dominating journey \mathcal{J}_d , meaning no other counterclockwise journey covers the vertices of \mathcal{J}_d or more, but now we obtain our contradiction: the concatenation of \mathcal{J}_d and $\mathcal{J}_u^{u'}$ covers more vertices (the only case where this wouldn't be true is if \mathcal{J}_d covered V which is explicitly excluded from the lemma statement). Since \mathcal{J}_v^w and \mathcal{J}_v^u don't cross (except on vertex v), we now know that v cannot reach w through a counter-clockwise journey.

To finish the proof, we show \mathcal{J}_v^w is the only clockwise journey that can reach w, meaning all its edges are necessary. Suppose by contradiction another clockwise journey \mathcal{J} exists from v to w. It cannot be a prefix-foremost journey, as by definition this would be journey \mathcal{J}_v^w . Since \mathcal{J} is not prefix-foremost, it uses some edge e with label l' whereas \mathcal{J}_v^w uses edge e with some label l < l'. However, we remind the reader that \mathcal{J}_v^w is a suffix of a dominating journey \mathcal{J}_d . Altogether, this means another journey exists covering the same vertices as \mathcal{J}_d , being the concatenation of the prefix of \mathcal{J}_d up to vertex v, and \mathcal{J} . By definition of dominating journeys, this is a contradiction.

We note that if the pair of journeys from Lemma 25 collectively covers V, then vertex v can reach all vertices through these journeys.

▶ **Theorem 26.** The generator labelling yields a minimal temporally connected graph.

Proof. The proof is by induction. Consider cycle graph C_8 as our base case. Apply the generator labelling and compute the dominating journeys. See Figure 7. Although we are considering cycle graphs in this section, the authors found that the stream link representation (very vaguely) resembles a tree, especially when considering larger cycles. For this reason, let us define some specific sets of time edges as follows. Let the five earliest time edges on edges $\{v_{-2}, v_{-1}\}$, $\{v_{-1}, v_1\}$ and $\{v_1, v_2\}$ be referred to as the seed, and the three latest time edges as the trunk. Let the latest two time edges on edges $\{v_{-4}, v_{-3}\}$ and $\{v_{-3}, v_{-2}\}$ be referred to as a branch, as well as the ones on edges $\{v_2, v_3\}$ and $\{v_3, v_4\}$. More specifically, let the former be branch B_2 , as the dominating clockwise journey starting at vertex v_2 ends in these edges, and the latter B_{-2} as the dominating counter-clockwise journey starting at vertex v_{-2} ends here. Finally, let the other time edges be referred to as the base. Note that all time edges are part of some dominating journey, and that all dominating journeys start

on a time edge with time 1 in the base (except for the two dominating journeys starting in the seed) and that all dominating journeys end in the latest time edges of branches (except for two dominating journeys ending in the trunk).

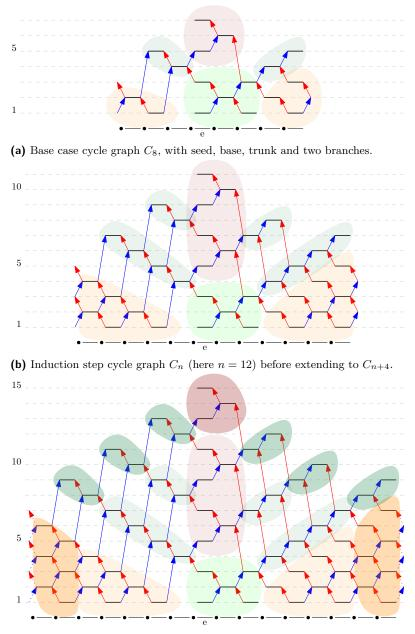
It is possible to claim minimality and temporal connectivity for this small temporal graph, although we specifically point out that Lemma 25 can be used on all vertices (except for those of the seed) to prove necessity of all dominating journeys starting on these vertices, and reachability of all these vertices. Note that now only the time edges of the base remain to be proven necessary. The time edges of the counter-clockwise dominating journey can be proven necessary by applying Lemma 25 on vertex v_{-2} , but it cannot be applied to vertex v_2 to prove the remaining time edges necessary, as its counter-clockwise prefix-foremost journey is not dominating. However, they are proven necessary through the ad hoc argument: without these edges v_2 cannot reach v_{-4} , as any clockwise journey by definition cannot reach it except for its clockwise dominating journey which relied on these time edges, and any counter-clockwise journey reaches at most vertex v_4 . Concerning reachability of the vertices of the seed, it is possible for them to use the dominating journey starting in the seed to go to any other vertex (note that these journeys do not cross outside of in the seed, but do cover V).

Now, in the inductive step, this structure of seed, base, trunk and branches remains or gets extended when growing the generator labelling for some C_n to some C_{n+4} . More precisely, the seed remains as is, the base gets extended with so-called roots, the trunk with a so-called apex, and the branches with leaves. Also, two new branches are created in every inductive step, which sprout from the top of the trunk. Underlying all this, we prove that in the inductive step, the dominating journeys get extended slightly, are modified, or created, in a precise manner which ultimately allows us to again use Lemma 25 to prove minimality and temporal connectivity, in a very similar manner as how we did for C_8 .

Now, suppose we have a cycle graph C_{4k} with the generator labelling which has been proven minimal and temporally connected, specifically through applying Lemma 25 on all vertices except for the seed. Add vertices v_{2k+1} , v_{2k+2} , v_{-2k-1} , and v_{-2k-2} and the corresponding edges to the link stream representation so as to obtain cycle C_{4k+4} . See Figure 7. This effectively breaks dominating journeys which previously used edge $\{v_{-2k}, v_{2k}\}$, whose time edges now belong to edge $\{v_{-2k}, v_{-2k-1}\}$. We will patch these halves of dominating journeys back together in what follows, although not exactly with their original half. Note that now the generator labelling for C_{4k+4} is exactly this labelling, with some additional time edges which are all later, *i.e.* for all additional time edges (e, t), there exists no already present time edge (e, t' > t). Let the three additional time edges extending the trunk be referred to as the apex, let the leaves be the pairs of additional time edges extending the branches (as well as creating branches B_{2k} and B_{-2k} from the trunk), and let the remaining additional time edges be the roots, which extend the base.

Let us start by proving these additional edges are all part of some dominating journey.

Leaves extending branches B_i extend the corresponding dominating journey starting from vertex v_i . The three conditions from Lemma 24 hold for this extended journey, as it still starts at time 1, no additional time edges have been added in between the time edges it uses, and it ends at the latest time possible at the top of its respective leaves. Regarding the leaves that create a new branch B_{2k} and B_{-2k} , these extend dominating journeys from vertices v_{2k} and v_{-2k} which ended at the top of the trunk before (we can observe two of these exist in C_8 , and below we prove that in every inductive step two new such journeys are created).



(c) Apex, leaves, and roots extending C_n to obtain C_{n+4} , adding two branches.

Figure 7 Illustration of the proof by induction for Theorem 26, with the seed (light green), trunk (brown), branches (green) and base (light brown). At the induction step, the apex, leaves, and roots are shown in the same colour as the structures they extend, but less transparent.

These extended journeys remain dominating by the same argument as for other branches. All leaves are thus part of a dominating journey. Note that this extends (by exactly two time edges) basically half of all previously existing dominating journeys.

The other half of previous dominating journeys are broken up through the addition of the four new vertices and edges. The roots serve to patch these journeys back together. Note that before, all these dominating journeys started in the base, cycled around, and climbed through the branches to finish at the top of some branch. More specifically, such a dominating journey starting from a vertex v_i finished at the top of branch B_{i-1} for i > 0 and at the top of branch B_{i+1} otherwise (an exception being the journey starting from v_{-3} which ends at the second largest time edge of the branch B_{-2}). We show this remains true after the inductive step. The reconstructed dominating journey, suppose from vertex v_i for i > 0 (the explanation being symmetric for i < 0, starts of with the same time edges it had before in the base until it reaches the roots. This means this part of the journey respects two of the conditions of Lemma 24, being it starts at time 1, and no time edges exist in between its time edges as this journey was dominating before and the additional time edges are all later. Now the earliest four time edges possible are taken to continue this journey in the roots, cycling around to the other side of the link stream. This also respects the condition of having no time edges in between these four time edges, as the roots are densely packed by definition. The journey is now four time steps too late to reconnect with the other half it had before, connect it instead with the half of the journey which previously started from vertex v_{i-4} for which it arrived through the roots perfectly on time. This latter half also respects the condition of having no time edges in between its time edges due to part of a dominating journey before, and no additional time edges have been added in between these time edges. Since our journey now follows the part of the dominating journey which previously started at v_{i-4} , it arrives at branch B_{i-5} , but can now continue through the leaves of B_{i-3} and finally B_{i-1} to end at the latest edge. By construction, this continuation through the leaves respects the conditions of Lemma 24 since there are no time edges in between, and it ends at the latest time possible. There are two exceptions to this: the reconstruction of the dominating journey starting from vertex v_3 only uses three time edges from the roots, before directly ending in the leaves of branch B_2 , and the one starting from vertex v_5 directly goes up through the leaves of B_2 and B_4 after the roots. Both reconstructed journeys are dominating as well. Note that now all dominating journeys starting at vertices v_i with $-2k \leq i \leq 2k$ have been extended (the ones cycling around have been broken apart and refitted first but in terms of length have been extended as well) by exactly two time edges compared to their previous length in C_{4k} .

Observe that some of the earliest roots have not been shown to be part of a dominating journey yet, and also that some halves of previous dominating journeys have not been refitted together yet. We show another four dominating journeys exist which start from the four new vertices, use these earliest roots, as well as the remaining parts of previous dominating journeys, and two of these journeys use the time edges of the apex. Proving these four journeys are dominating is done through again applying Lemma 24 with the arguments already explained for the other dominating journeys, and thus we decide to forgo doing this again four more times. The dominating journey starting at v_{-2k-1} goes clockwise, starting at time 1 and the four earliest roots, then it continues with the part of the previous dominating journey ending in branch B_{-2k+4} , and goes up through the leaves of branches B_{-2k+2} and B_{-2k} , finishing at the latest time edge of the latter. Starting at vertex v_{-2k-2} , we have a counter-clockwise dominating journey, starting at time 1 using only one root, linking up with part of a previous dominating journey which finished at branch B_{2k-2} , which is extended

further through branch B_{2k} and the apex to end on the second latest time edge. We note that the last two dominating journeys do not cross, except on the first edge, and cover V. Continuing, we have a clockwise dominating journey starting at v_{2k+2} and time 1, using two roots before using part of a previous dominating journey leading up to branch B_{-2k-2} , continuing through the leaves of B_{-2k} and ending in the apex on the largest time edge. Finally, there's a counter-clockwise dominating journey from vertex v_{2k+1} using three roots cycling around the link stream, pairing up with part of a previous dominating journey leading up to branch B_{2k-4} which then continues through leaves of B_{2k+2} and B_{2k} to end on the largest time edge of that branch. Again, these two journeys do not cross, except on the first edge, and cover V.

Thus, we have that all time edges are part of a dominating journey, and that basically the same journeys from C_{4k} remain in C_{4k+4} (albeit some of them recombined differently) and were extended by exactly two time edges. Since for all vertices but those of the seed, Lemma 25 was used to prove necessity of the corresponding dominating journeys, this lemma can be used again for these vertices to prove necessity of their corresponding dominating journeys, as well as reachability of these vertices to all others. For the time edges and vertices of the seed, the argument used for C_8 can be generalized to prove necessity and reachability as well. Finally, the last four dominating journeys which start on the four new vertices, can use Lemma 25 as well, since their clockwise and counter-clockwise prefix-foremost journeys are dominating and can collectively cover V.

In conclusion, we have proven that the base case, being the generator labelling for C_8 , is minimal and temporally connected. Then, for any inductive step from C_{4k} to C_{4k+4} , minimality and temporal connectivity are conserved in this labelling. Thus, the generator labelling produces a minimal and temporally connected graph for any size 4k. (The generator labelling works for C_4 as well, it is easy to check, but the structure of the labelling was easier to explain with C_8 , as for C_4 the labelling is composed of only the seed.)

Let us now analyse the density of the generator labelling.

▶ Theorem 27. $T^+ \ge T^+(4k \ Cycles) \ge \frac{1}{4}n^2 + 1.$

Proof. By Theorem 26, the generator labelling results in a minimal temporally connected graph. By definition, this labelling assigns $\frac{n}{2}$ labels to edge e, which are from list L_1 . Then it distributes $\frac{n}{2} - 1$ labels to the next pair of clockwise/counter-clockwise edges, from list L_2 . Continuing, it assigns 1 label to each of the next pair of edges, from L'_1 , and distributes $\frac{n}{2} - 2$ labels on them from L_1 , and then assigns 1 label to each of the next pair of edges, from L'_2 , and distributes $\frac{n}{2} - 3$ labels on them from L_2 . This continues in this fashion, assigning one more label to each of the pair of edges as lists L'_1 and L'_2 grow, and distributing two less labels as lists L_1 and L_2 deplete. Note that this essentially adds two labels and removes two labels each time, so this remains a total quantity of $\frac{n}{2}$ and $\frac{n}{2} - 1$ resp. on each pair of edges. Finally, on edge e', the generator labelling assigns $\frac{n}{4} + 1$ labels, which in total gives:

$$\begin{split} T = & \frac{n}{4} + 1 + (\frac{n}{2} + \frac{n}{2} - 1 + \frac{n}{2} + \frac{n}{2} - 1 + \ldots + \frac{n}{2} + \frac{n}{2} - 1) \qquad \text{repeating } \frac{n}{4} \text{ times} \\ = & \frac{n}{4} + 1 + \frac{n}{4}(n-1) \\ = & \frac{1}{4}n^2 + 1 \end{split}$$

The temporal cost of the generator labelling is the highest presented in this paper, and with it also comes the highest temporality, namely on edge e.

▶ Corollary 28. $\tau^+ \ge \tau^+(4k \ Cycles) \ge \frac{1}{2}n.$

We claim that the generator labelling produces a minimal temporally connected graph for all even n. This can be proven by either extending our proof so the inductive step is from n to n + 2, showing this extends dominating journeys by exactly one time edge instead of two. This adds some symmetry case analysis to our already non-trivial proof, which is why we choose to omit it. Another option is to keep the inductive step from n to n + 4 but start with a cycle graph C_{4k+2} instead of C_{4k} , such as C_6 , which avoids the symmetry case analysis. Analysis of the density as in Theorem 27 and Corollary 28 reveals that for all neven, $\tau^+(\text{Even Cycles}) \geq \frac{1}{2}n$ as well but $T^+(\text{Even Cycles}) \geq \frac{1}{4}n^2 + 1$ which are the same results as for 4k Cycles.⁴

Also, we can adapt the generator labelling slightly, so that it works on odd cycles.

Definition 29 (Generator labelling of odd cycle graph G). See also Figure 8. Let list L_1 initially contain all odd natural numbers between 1 and n included, and list L_2 contain all even natural numbers between 1 and n included. Let list L' be initially empty. Take some edge e of G and put all labels from L_1 on it. Remove the largest label from L_1 . Now consider the clockwise incident edge e_c and the counter-clockwise incident edge e_{cc} , and assign the smallest label from L_2 to e_c , the second smallest to e_{cc} , the third back to e_c , and so on, distributing the labels of L_2 to edges e_c and e_{cc} in this alternating manner. Remove the largest label from L_2 , and let e_c be the next clockwise edge, and e_{cc} the next counter-clockwise edge. Now, repeat the following process. Distribute the labels from L' to edges ecc and e_c in the alternating manner starting on edge e_{cc} with the smallest label. When all labels from L' have been distributed, continue the alternating distribution with the labels from L_1 . Finally, move the smallest label from L_1 to L' and remove the largest label from L_1 , and let edge e_c be the next clockwise edge and edge e_{cc} be the next counter-clockwise edge. Repeat this process, by using list L_2 next and starting the distribution on e_c , and then repeat it again using list L_1 and starting on e_{cc} again, and so forth alternating between these pairs of lists and edges e_c and e_{cc} . The last time this process is repeated is when e_c and e_{cc} are incident edges.

This labelling for odd cycles can be proven minimal and temporally connected in a similar manner as for even cycles (see Figure 8 for the base case and inductive step). Again, a similar analysis as for Theorem 27 gives corresponding density results:

- ▶ Theorem 30. $T^+(\textit{Odd Cycles}) \ge \frac{1}{4}n^2 + \frac{3}{4}$.
- ▶ Theorem 31. $\tau^+ \ge \tau^+(\text{Odd Cycles}) \ge \frac{1}{2}n + \frac{1}{2}$.

Putting all these densities of specific classes together, we thus obtain the following densities for the general class of cycle graphs.

▶ Theorem 32. $T^+(Cycles) \ge \frac{1}{4}n^2 + \frac{3}{4}$.

Proof. All cycles attain a temporal cost of at least $\frac{1}{4}n^2$ through the generator labelling.

▶ Theorem 33. $\tau^+(Cycles) \ge \lceil \frac{1}{2}n \rceil$.

⁴ The trivial cycle of size 2 is an exception: let the generator labelling add label 1 on the single edge.

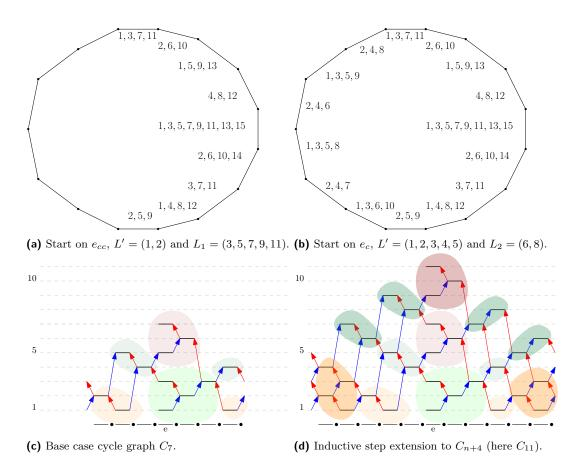


Figure 8 The generator labelling for odd cycle graphs: (\mathbf{a}, \mathbf{b}) The process halfway through and at the final step respectively for cycle graph C_{15} ; (\mathbf{c}, \mathbf{d}) The link stream representation of base case C_7 with seed, trunk, branches, and base, which is extended to C_{11} with apex, leaves, and roots.

Proof. All cycles attain a temporality of at least $\lfloor \frac{1}{2}n \rfloor$ through the generator labelling.

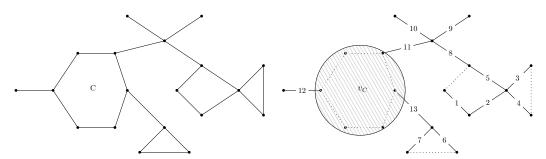
6 Cactus graphs

As a reminder, cactus graphs are graphs such that any edge is part of at most one simple cycle. Cactus graphs are a superclass of both Trees and Cycles, so both classes give upper bounds on densities for Cacti. Moreover, Cacti subgraph dominates Trees, meaning $T^+(\text{Cacti}) = T^+(\text{Trees}) = 2n - 3$ and $\tau^+(\text{Cacti}) = \tau^+(\text{Trees}) = 2$. These densities are however very unrepresentative of cactus graphs which are not trees. For this reason, we explore cactus graphs a bit more in detail by considering the additional parameter c, which is the largest simple cycle size, or circumference, of the graph. In other words, we technically study the classes Circumference c Cacti in this section, but for simplicity we refer to these as Cacti in the following. Analysing cactus graphs with circumference c combines the labellings and results from Trees (when c = 2) and Cycles (when c = n).

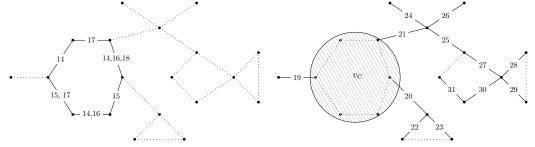
▶ Definition 34 (Combined labelling of cactus graph G). See also Figure 9. Start by identifying the largest simple cycle in G, denote it as C and note |C| = c. Cycle C is contracted into a supervertex v_C for the first and last step of this labelling, and is the focus of the second step. The first step starts the pivot labelling on some spanning tree with the pivot vertex

 $p = v_C$, and halts after assigning label n - c on edge $\{v', v_C\}$. Step two consists of applying the generator labelling on C. Shift the resulting labels by adding n - c. Let L denote the maximum label used up to now. Finally, in step three, continue and finish the pivot labelling but do not remove the largest label on edge $\{v', v_C\}$ if c > 2. Shift these last labels by adding L + 1.

Note that the combined labelling reverts to the pivot labelling if c = 2, *i.e.* if G is a tree, and to the generator labelling if c = n, *i.e.* if G is a cycle.



(a) Cactus graph G, with largest cycle C on the left. (b) First step: converge to v_C with pivot labelling.



(c) Second step: generator labelling on C. (d) Third step: disperse from v_C with pivot labelling.

Figure 9 Example of the combined labelling on cactus graph G. Step one and three consider the cycle C to be contracted into supervertex v_C . Dotted edges are disregarded in corresponding steps.

▶ **Theorem 35.** The combined labelling yields a minimal temporally connected graph.

Proof. Cases c = 2 and c = n both are proven to yield a minimal temporally connected graph already in Section 3 and Theorem 26 respectively. Consider in the following 2 < c < n. The labels from steps one and three are necessary, since together they apply the pivot labelling, which is proven to result in a minimal temporally connected graph. The exception to this is the largest label on edge $\{v', v_C\}$ which is removed in the pivot labelling but is not in the combined labelling. Indeed, in the pivot labelling, pivot vertex p is reached by all vertices at time n-1 and thus can start reaching all vertices immediately at the same date. In this labelling, supervertex v_C is reached by all vertices as well at time n-c, but this is not the case for the actual vertex in C which is adjacent to v'. It is however reached by all vertices after step two, or after time L, and therefore the two labels on edge $\{v', v_C\}$ are necessary. All labels used in step two are also necessary, since they ensure reachability among the vertices in C by Theorem 26, which step one and three cannot possibly ensure. The resulting temporal graph is thus minimal. It is also temporally connected, since any vertex u can reach any other vertex v by simply following the corresponding path along the spanning tree. If this path goes through the cycle C, then the vertex it arrives on in C can reach any other vertex in C, thus also the vertex adjacent to the remainder of the path, after

Measure \setminus Graph class	Trees (Connected)	Cycles (Hamiltonian)	Cacti (Circumference c)
Maximum temporal cost T^+	2n-3 Theorem 12	$ \ge \frac{1}{4}n^2 + \frac{3}{4} $ Theorem 32	$\geq \frac{1}{4}c^2 + 2(n-c)$ Theorem 36
Maximum temporality τ^+	2 Theorem 10	$ \geq \left\lceil \frac{1}{2}n \right\rceil $ Theorem 33	$ \geq \left\lceil \frac{1}{2}c \right\rceil $ Corollary 37

Figure 10 Main results of our density measures on specific classes of graphs. Lower bounds are marked with \geq .

which it can continue the path.

◀

For cactus graphs with circumference c, we thus obtain the following densities.

▶ Theorem 36. $T^+(Cacti) \ge \frac{1}{4}c^2 + 2(n-c)$.

Proof. If c = 2, the temporal cost is 2n - 3 (Theorem 12) and if c = n, the temporal cost is $\frac{1}{4}n + \frac{3}{4}$ (Theorem 32). Consider now 2 < c < n. Step one adds exactly n - c labels. Step two, by Theorem 32, uses at least $\frac{1}{4}c^2 + \frac{3}{4}$ labels. Finally, step three, being symmetric to step one, uses n - c labels as well. This results in at least $\frac{1}{4}c^2 + 2(n - c) + \frac{3}{4}$ labels, which correlates with the case c = n, but does not for c = 2, as this results in a cost greater than 2n - 3, which by Theorem 12 is impossible. Removing the constant term $\frac{3}{4}$ resolves this issue; in other words, all cactus graphs can attain a density of at least $\frac{1}{4}c^2 + 2(n - c)$.

The densest edge in the combined labelling is the edge on which step two starts the generator labelling in cycle C (unless c = 2 in which case the temporality is 2).

▶ Corollary 37. $\tau^+(Cacti) \ge \lfloor \frac{1}{2}c \rfloor$.

Note that for c = 2, these results are proven tight in Section 3. The tightness of these results for other c is open, but due to Lemma 8, we know that dense temporal cactus graphs have a density depending mainly on the cycles, *i.e.* the structure outside of the cycles are all bridge edges and can thus only contribute a linear amount of labels.

7 Conclusion

Our results on densities of different graph classes are presented in Figure 10. Since density results of a class Class transfer to any superclass Superclass which subgraph dominates Class, our (tight or lower bound) results thus transfer for Connected, the class of connected graphs, Hamiltonian, the class of Hamiltonian graphs, and Circumference c, the class of graphs of circumference c.

We believe it may be promising to try and show that the lower bounds for cycles are optimal, by lowering the presented upper bounds, especially concerning temporality which may be easier to lower than temporal cost. Indeed, through our experiments with PTGen, no cycle graph has admitted a larger labelling than the generator labelling, leading us to believe that for some reason the temporality cannot exceed $\lceil \frac{1}{2}n \rceil$.

Note that in our paper, we specifically focussed on proper labellings. Other types of labellings exist (see e.g. [9]) such as happy labellings which are proper labellings with at most one label per edge, or strict labellings which allow incident edges to have the same label(s) but do not allow journeys to cross multiple edges with a same label. When considering these

Measure \setminus Labelling	Proper	Нарру	Strict
Maximum temporal cost T^+	$ \ge \frac{1}{4}n^2 + 1 $ Theorem 27	$ \ge \frac{1}{18}n^2 + \frac{35}{18}n - O(1) $ Theorem 38	$ \begin{array}{c} \geq \frac{1}{2}n^2 - \frac{1}{2}n\\ \mathcal{G} = (G_1 = K_n) \end{array} $
Maximum temporality τ^+	$ \ge \frac{1}{2}n + \frac{1}{2} $ Theorem 31	1 by definition	$> \frac{1}{2}n + \frac{1}{2}?$ experimentally

Figure 11 Comparison of densest temporal graphs depending on the types of labellings considered.

different types of labellings, and the corresponding densest labellings possible, we obtain the preliminary results presented in Figure 11.

Of course, the results for proper labellings were presented in this paper. Note that although both densities were obtained from analysing cycle graphs, the maximum temporal cost T^+ was specifically from Even Cycles, and the maximum temporality τ^+ specifically from Odd Cycles. We would like to note as well that we ran our labelling generator on general graphs instead of constraining it to cycle graphs only. Empirical evidence, for general temporal graphs up to size n = 8, suggested that maximum temporality $\tau^+ = \lceil \frac{1}{2}n \rceil$ may be optimal not only in cycle graphs, but in general graphs as well, which would indicate that proper labellings may not be ideal for creating the densest temporal graphs (especially when compared to strict labellings, discussed below). These optimality results, for cycles and for general graphs, unfortunately remain to be proven.

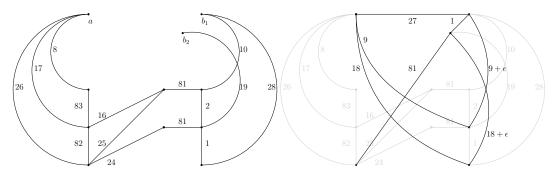
The labelling from Axiotis and Fotakis is a happy labelling, and should thus take the spot for densest happy labelling. We have shown however in Corollary 16 that our ad-hoc construction from Section 4 is a slightly denser labelling. The problem is that this labelling was specifically designed to attain a large maximum temporality, and is thus not a happy labelling. We show below that we can transform our labelling into a happy labelling, while still beating the one from Axiotis and Fotakis, which as a reminder is of size $\frac{1}{18}n^2 + \frac{3}{2}n + O(1)$.

▶ Theorem 38. Concerning happy labellings, $T^+ \ge \frac{1}{18}n^2 + \frac{35}{18}n - O(1)$.

Proof. Take the ad-hoc labelling, which is a happy labelling except for edge e which has k labels. To modify this labelling so as to obtain a happy one, one idea is to replace each of these labels ik^2 by introducing an intermediary vertex with edge and label ik^2 to vertex a and edge with label $ik^2 + \epsilon$ to vertex b for some $\epsilon < 1$ (and afterwards reordering the labels so they are all integers). This trick is similar to the so-called "semaphores" used in [4,5,9]. Supposing we could solve additional minor issues such as temporal connectivity concerning these additional vertices, this would add a linear amount of vertices to the construction, which would ultimately make the temporal cost lower than Axiotis and Fotakis' construction.

Nevertheless, our adaptation follows this idea, but instead of adding new intermediary vertices, we use vertices which are already present, being vertices v_i . Indeed, vertices w_i are not suitable to act as the intermediary vertices, as the edges $\{u_i, w_j\}$ would interfere with the new journeys. Vertices v_i do not have this problem, but introduce another issue: vertices v_i already have edges to vertex b. We solve this by splitting up vertex b into two vertices b_1 and b_2 . See also Figure 12. We thus add these new journeys replacing the multiple labels on edge e, alternating between vertices b_1 and b_2 , and previous edges $\{b, v_i\}$ alternating as well. Due to another minor issue, we use vertex v_{i+1} for journey with label ik^2 . This leaves label k^3 on edge $e = \{a, b_1\}$, which is acceptable as it is the only label on that edge, respecting the constraints of a happy labelling. Finally, to ensure temporal connectivity (particularly

from and to new vertices b_1 and b_2), we add edge $\{b_1, b_2\}$ with label 1 and edge $\{b_2, u_k\}$ with label k^4 .



(a) Original construction with vertex b split into two. (b) Journeys $u_i \rightarrow v_i$ now go through vertex v_{i+1} .

Figure 12 The ad-hoc construction with k = 3 adapted for happy labellings.

The result is clearly a happy labelling. Let us show the ad-hoc construction is temporally connected. All vertices can trivially reach their neighbours, so we only look at the vertices which aren't neighbours.

- Vertex a can reach vertices b_2 , v_i and w_i by journey $(a, v_{i+1}, b_1 \text{ or } b_2, v_i, w_i)$.
- Vertex b_1 and b_2 have the same reachability since they are joined by an edge with lowest label 1. They can reach vertices w_i through journey $(b_1 \text{ or } b_2, v_i, w_i)$, and vertices u_i through journey $(b_2, u_k, u_{k-1}, u_{k-2}, ..., u_i)$.
- Vertices u_i can reach vertex b_1 through journey (u_i, a, b_1) and vertex b_2 through journey (u_i, a, u_k, b_2) . They can reach vertices v_j and w_j such that $i \leq j$ through journey $(u_i, a, v_{i+1}, b_1 \text{ or } b_2, v_j, w_j)$.⁵ They can reach the other vertices v_j and w_j such that i > j by journey (u_i, w_j, v_j) . Finally, vertices u_i can reach all vertices u_j such that i > j through journey $(u_i, u_{i-1}, u_{i-2}, ..., u_j)$, and vertices u_j such that i < j through journey (u_i, a, u_j) .
- Vertex v_1 can reach vertices a, b_1 and b_2 by passing through vertex v_2 . Vertices v_i can reach vertices u_j through journey $\{v_i, a, u_k, u_{k-1}, u_{k-2}, ..., u_j\}$. Vertices v_i can reach vertices v_j and w_j such that $i \ge j$ through journey $(v_i, v_{i-1}, v_{i-2}, ..., v_j, w_j)$, vertex w_{i+1} through journey (v_i, v_{i+1}, w_{i+1}) , and other vertices v_j and w_j through journey $(v_i, b_1$ or $b_2, v_j, w_j)$.
- Finally, vertices w_i can reach vertices u_j through journey $(w_i, u_k, u_{k-1}, u_{k-2}, ..., u_j)$. They can reach vertices a and b_1 through journey (w_i, u_k, a, b_1) , and vertex b_2 through (w_i, u_k, b_2) . Vertices w_i can reach vertices v_j and w_j such that i < j through journey $(w_i, u_j, a, v_{j+1}, b_1 \text{ or } b_2, v_j, w_j)$. Finally, they can reach vertices v_j and w_j such that i > j through journey $(w_i, u_k, w_j, v_j, w_j)$.

Now let us prove the labelling is minimal.

- Edges $\{u_i, a\}$ are necessary for u_i to reach v_i .
- Edges $\{a, v_i\}$ are necessary for u_{i-1} to reach v_{i-1} .

⁵ Vertex u_k is an exception: it can reach v_k through journey (u_k, a, b_1, v_k) .

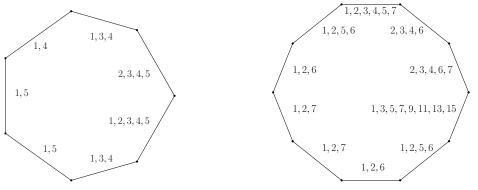
- Edges $\{v_i, b_1 \text{ or } b_2\}$ are necessary for u_{i-1} to reach v_{i-1} , or for u_i to reach v_i .
- Edge $\{a, b_1\}$ is necessary for vertex u_k to reach vertex v_k .
- Edges $\{u_i, u_j\}$ are necessary for u_k to reach u_1 .
- Edges $\{v_i, v_j\}$ are necessary for v_k to reach v_1 .
- Edges $\{v_i, w_i\}$ are necessary for v_i to reach w_i .
- Edges $\{u_i, w_j\}$ are necessary for u_i to reach w_j .
- Edge $\{b_1, b_2\}$ is necessary for b_1 to reach u_k .
- Edge $\{b_2, u_k\}$ is necessary for b_2 to reach u_k .

Note that now n = 3k + 2, and thus the total number of labels is:

$$T = k + k + k - 1 + k - 1 + k - 1 + (1 + 2 + 3 + \dots + k - 1) + 2(k - 1) + 3$$

= $7k - 2 + \frac{k(k - 1)}{2}$
= $\frac{1}{2}k^2 + \frac{13}{2}k - 2$
= $\frac{1}{2}(\frac{1}{3}n - \frac{2}{3})^2 + \frac{13}{2}(\frac{1}{3}n - \frac{2}{3}) - 2$
= $\frac{1}{18}n^2 + \frac{35}{18}n - \frac{55}{9}$

Concerning the results related to strict labellings, simply take a complete graph and assign label 1 to each edge to obtain a temporal cost of $\frac{1}{2}n^2 - \frac{1}{2}n$. We have also modified our labelling generator so as to work for strict labellings, and while running it on cycles, we have found labellings seemingly having more than $\frac{1}{2}n$ labels on an edge (see Figure 13). These examples



(a) Cycle graph C_7 with temporality $\tau = 5$.

(b) Cycle graph C_{10} with temporality $\tau = 8$.

Figure 13 Minimal temporally connected graphs with empirically large τ in the strict setting.

seem to also have a larger temporal cost than $\frac{1}{4}n^2$, but do not empirically outperform the presented $\frac{1}{2}n^2 - \frac{1}{2}n$ (although the C_7 does attain it). These are only experimental results. That being said, an intuition for strict labellings to allow for more labels than proper labellings can be the following. Consider the path graph on 3 vertices. Observe that to temporally

connect this graph with a proper labelling, at most 3 labels can be used. However, with a strict labelling, 4 labels can be used. A more detailed analysis of this type of labellings is needed. We did not include non-strict labellings, which allow for journeys to use consecutive edges with a same label, as intuitively dense labellings would never use this property, as such a labelling could (again, intuitively) be made even denser by replacing any non-strict journey, which allows for journeys in both ways, with two strict journeys, essentially doubling the amount of labels. There is also the case of simple labellings, which are labellings with at most one label per edge. Of course, results from happy labellings transfer, but it is not directly clear how non-properness would improve upon happy labellings results.

Another interesting direction for future work is to study the computational complexity of corresponding decision problems, such as deciding if the maximum temporal cost or temporality of a given graph is at least some value k. Indeed, even though some graphs admitting very dense labellings can be perceived as quite negative when considering the context of some adversary wasting precious networking resources, it may be computationally hard for the adversary to do so. The density measures presented for Hamiltonian graphs and for graphs of circumference c correspond to labellings which are NP-hard to construct, as it requires knowledge of the Hamiltonian cycle, or of the simple cycle of size c. If computing these density measures is proven to be NP-hard, then the study of polynomial cases, approximation algorithms, and fixed-parameter tractability algorithms could be of interest. Our results imply the corresponding problems are in P for trees and in APX for cycles (and cacti with large circumference) as the generator labelling is a 4-approximation for maximum temporal cost, and a 2-approximation for maximum temporality. However, any problem on cycle graphs is in the complexity class TALLY, and is thus unlikely to be NP-hard as this would imply P = NP.

— References

- 1 Eleni C Akrida, Leszek Gąsieniec, George B Mertzios, and Paul G Spirakis. The complexity of optimal design of temporally connected graphs. *Theory of Computing Systems*, 61(3), 2017.
- 2 Kyriakos Axiotis and Dimitris Fotakis. On the size and the approximability of minimum temporally connected subgraphs. In 43rd International Colloquium on Automata, Languages, and Programming (ICALP 2016). Schloss Dagstuhl-Leibniz-Zentrum fuer Informatik, 2016.
- 3 Brenda Baker. Gossips and telephones* brenda baker and robert shostak† discrete mathematics 2 (1972) 191–193 the following problem has circulated lately among mathematicians. other solutions have been given independently by rt bumby and by a. hajnal, ec milner and e. szemerédi. Discrete Mathematics, 2:191–193, 1972.
- 4 Stefan Balev, Yoann Pigné, Eric Sanlaville, and Jason Schoeters. Temporally connected components. *Available at SSRN 4590651*, 2023.
- 5 Sandeep Bhadra and Afonso Ferreira. Computing multicast trees in dynamic networks and the complexity of connected components in evolving graphs. *Journal of Internet Services and Applications*, 3(3):269–275, 2012.
- 6 Davide Bilò, Gianlorenzo D'Angelo, Luciano Gualà, Stefano Leucci, and Mirko Rossi. Sparse temporal spanners with low stretch. In 30th Annual European Symposium on Algorithms (ESA 2022). Schloss Dagstuhl-Leibniz-Zentrum für Informatik, 2022.

- 7 Davide Bilò, Gianlorenzo D'Angelo, Luciano Gualà, Stefano Leucci, and Mirko Rossi. Blackouttolerant temporal spanners. In *International Symposium on Algorithms and Experiments for Wireless Sensor Networks*, pages 31–44. Springer, 2022.
- 8 Arnaud Casteigts. Efficient generation of simple temporal graphs up to isomorphism. *Github* repository, 2020. URL: https://github.com/acasteigts/STGen.
- 9 Arnaud Casteigts, Timothée Corsini, and Writika Sarkar. Simple, strict, proper, happy: A study of reachability in temporal graphs. In *International Symposium on Stabilizing, Safety, and Security of Distributed Systems*, pages 3–18. Springer, 2022.
- 10 Arnaud Casteigts, Kitty Meeks, George B. Mertzios, and Rolf Niedermeier. Temporal Graphs: Structure, Algorithms, Applications (Dagstuhl Seminar 21171). Dagstuhl Reports, 11(3):16– 46, 2021. URL: https://drops.dagstuhl.de/opus/volltexte/2021/14689, doi:10.4230/ DagRep.11.3.16.
- 11 Arnaud Casteigts, Joseph G Peters, and Jason Schoeters. Temporal cliques admit sparse spanners. *Journal of Computer and System Sciences*, 121:1–17, 2021.
- 12 Arnaud Casteigts, Michael Raskin, Malte Renken, and Viktor Zamaraev. Sharp thresholds in random simple temporal graphs. In 2021 IEEE 62nd Annual Symposium on Foundations of Computer Science (FOCS), pages 319–326. IEEE, 2022.
- 13 Daniel Charbonneau, Benjamin Blonder, and Anna Dornhaus. Social insects: a model system for network dynamics. *Temporal networks*, pages 217–244, 2013.
- 14 Nicholas S DiBrita, Khouloud Eledlebi, Hanno Hildmann, Lucas Culley, and Abdel F Isakovic. Temporal graphs and temporal network characteristics for bio-inspired networks during optimization. *Applied Sciences*, 12(3):1315, 2022.
- 15 Jessica Enright, Kitty Meeks, George B Mertzios, and Viktor Zamaraev. Deleting edges to restrict the size of an epidemic in temporal networks. In 44th International Symposium on Mathematical Foundations of Computer Science (MFCS 2019). Schloss Dagstuhl-Leibniz-Zentrum fuer Informatik, 2019.
- 16 Jessica Enright, Kitty Meeks, and Fiona Skerman. Assigning times to minimise reachability in temporal graphs. Journal of Computer and System Sciences, 115:169–186, 2021.
- 17 F. Göbel, J.Orestes Cerdeira, and H.J. Veldman. Label-Connected Graphs and the Gossip Problem. *Discrete Mathematics*, 87(1):29-40, January 1991. URL: https://linkinghub. elsevier.com/retrieve/pii/0012365X9190068D, doi:10.1016/0012-365X(91)90068-D.
- 18 András Hajnal, Eric C Milner, and Endre Szemerédi. A cure for the telephone disease. Canadian Mathematical Bulletin, 15(3):447–450, 1972.
- 19 Hovhannes Harutyunyan, Arthur Liestman, Joseph Peters, and Dana Richards. Broadcasting and Gossiping. In Ping Zhang, editor, *Handbook of Graph Theory, Second Edition*, volume 20134658, pages 1477–1494. Chapman and Hall/CRC, December 2013. Series Title: Discrete Mathematics and Its Applications. URL: http://www.crcnetbase.com/doi/abs/10.1201/ b16132-87, doi:10.1201/b16132-87.
- 20 Danny Hermelin, Yuval Itzhaki, Hendrik Molter, and Rolf Niedermeier. Temporal unit interval independent sets. In 1st Symposium on Algorithmic Foundations of Dynamic Networks (SAND 2022). Schloss Dagstuhl-Leibniz-Zentrum für Informatik, 2022.
- 21 David Kempe, Jon Kleinberg, and Amit Kumar. Connectivity and inference problems for temporal networks. *Journal of Computer and System Sciences*, 64(4):820–842, 2002.

- 22 Arindam Khanda, Federico Corò, Francesco Betti Sorbelli, Cristina M Pinotti, and Sajal K Das. Efficient route selection for drone-based delivery under time-varying dynamics. In 2021 IEEE 18th International Conference on Mobile Ad Hoc and Smart Systems (MASS), pages 437–445. IEEE, 2021.
- 23 Nina Klobas, George B Mertzios, Hendrik Molter, and Paul G Spirakis. The complexity of computing optimum labelings for temporal connectivity. In 47th International Symposium on Mathematical Foundations of Computer Science, 2022.
- 24 Nina Klobas, George B Mertzios, Hendrik Molter, and Paul G Spirakis. Realizing temporal graphs from fastest travel times. *arXiv preprint arXiv:2302.08860*, 2023.
- 25 David C Kutner and Laura Larios-Jones. Temporal reachability dominating sets: contagion in temporal graphs. *arXiv preprint arXiv:2306.06999*, 2023.
- 26 Matthieu Latapy, Tiphaine Viard, and Clémence Magnien. Stream graphs and link streams for the modeling of interactions over time. *Social Network Analysis and Mining*, 8:1–29, 2018.
- 27 Jundong Li, Kewei Cheng, Liang Wu, and Huan Liu. Streaming link prediction on dynamic attributed networks. In Proceedings of the Eleventh ACM International Conference on Web Search and Data Mining, pages 369–377, 2018.
- 28 Fuqiang Liu, Jingbo Tian, Luis Miranda-Moreno, and Lijun Sun. Adversarial danger identification on temporally dynamic graphs. *IEEE Transactions on Neural Networks and Learning* Systems, 2023.
- 29 Andrea Marino and Ana Silva. Coloring temporal graphs. Journal of Computer and System Sciences, 123:171–185, 2022.
- **30** George B Mertzios, Othon Michail, and Paul G Spirakis. Temporal network optimization subject to connectivity constraints. *Algorithmica*, 81(4):1416–1449, 2019.
- 31 George B Mertzios, Hendrik Molter, Rolf Niedermeier, Viktor Zamaraev, and Philipp Zschoche. Computing maximum matchings in temporal graphs. In 37th International Symposium on Theoretical Aspects of Computer Science, 2020.
- 32 U Rajeshwari and B Sathish Babu. Real-time credit card fraud detection using streaming analytics. In 2016 2nd International Conference on Applied and Theoretical Computing and Communication Technology (iCATccT), pages 439–444. IEEE, 2016.
- 33 Micha Sharir. A strong-connectivity algorithm and its applications in data flow analysis. Computers & Mathematics with Applications, 7(1):67–72, 1981.
- 34 Lichao Sun, Yingtong Dou, Carl Yang, Kai Zhang, Ji Wang, S Yu Philip, Lifang He, and Bo Li. Adversarial attack and defense on graph data: A survey. *IEEE Transactions on Knowledge and Data Engineering*, 2022.
- **35** Mathilde Vernet, Yoann Pigné, and Eric Sanlaville. A study of connectivity on dynamic graphs: computing persistent connected components. *4OR*, pages 1–29, 2022.
- 36 B Bui Xuan, Afonso Ferreira, and Aubin Jarry. Computing shortest, fastest, and foremost journeys in dynamic networks. International Journal of Foundations of Computer Science, 14(02):267–285, 2003.
- 37 Peixiang Zhao, Charu Aggarwal, and Gewen He. Link prediction in graph streams. In 2016 IEEE 32nd international conference on data engineering (ICDE), pages 553-564. IEEE, 2016.