GNBG-Generated Test Suite for Box-Constrained Numerical Global Optimization

Amir H. Gandomi*[†], Danial Yazdani*, Mohammad Nabi Omidvar, and Kalyanmoy Deb

Abstract-This document introduces a set of 24 boxconstrained numerical global optimization problem instances, systematically constructed using the Generalized Numerical Benchmark Generator (GNBG). These instances cover a broad spectrum of problem features, including varying degrees of modality, ruggedness, symmetry, conditioning, variable interaction structures, basin linearity, and deceptiveness. Purposefully designed, this test suite offers varying difficulty levels and problem characteristics, facilitating rigorous evaluation and comparative analysis of optimization algorithms. By presenting these problems, we aim to provide researchers with a structured platform to assess the strengths and weaknesses of their algorithms against challenges with known, controlled characteristics. For reproducibility, the MATLAB source code for this test suite is publicly available and can be accessed at [1].

Index Terms—Numerical Global optimization, Generalized Numerical Benchmark Generator, Performance evaluation, Optimization algorithms.

I. INTRODUCTION

Optimization algorithms have been the subject of intense research and development over the past decades, finding applications in a variety of domains. One fundamental research question revolves around determining an algorithm's effectiveness on problems with specific characteristics. While theoretical analyses provide insights, they often become challenging for complex algorithms and intricate problem instances. Hence, empirical evaluation, typically executed by solving a predefined set of benchmark problem instances, becomes essential [2].

This document presents a collection of 24 problem instances tailored for benchmarking algorithms in boxconstrained numerical global optimization. Within this context, benchmarking refers to the comparison of best solutions found by various algorithms, assessed through specific performance indicators [3]. The global optimization problems are widespread in fields like mathematics and engineering [4]. Employing appropriate benchmark test suites in this domain is not just an academic exercise; it lays the foundation for advancements in more complex optimization problems, including dynamic [5, 6], constrained [7], largescale [8, 9], niching [10], and multi-objective optimization [11].

1

The test suite's problem instances are derived from the Generalized Numerical Benchmark Generator (GNBG)¹, a tool crafted for the systematic evaluation of global optimization algorithms. GNBG utilizes a singular parametric baseline function, and by adjusting its parameter settings, it can produce a wide array of problem instances with controllable characteristics and varying degrees of difficulty. By manipulating various parameters within GNBG, researchers gain the ability to tailor the properties (individual or any desired combinations) of the generated problem instances, including:

- Modality: GNBG offers the versatility of generating a diverse range of problem instances, from those that feature smooth, unimodal search spaces to instances characterized by highly multimodal and rugged land-scapes. This adaptability allows researchers to assess how well optimization algorithms navigate different types of terrain, thereby providing a more comprehensive evaluation of their capabilities.
- Local Optima Characteristics: GNBG constructs its search space through the integration of multiple independent components, each having its own 'basin of attraction'-essentially, a zone where solutions tend to converge. Users can configure various aspects of these components, such as their locations, optimum values, and morphological features. This high level of control extends to the characteristics of any local optima within these basins, allowing for customization of their number, size, width, depth, and shape.
- Gradient Characteristics: GNBG allows users to control not just the steepness of the components but also the specific rate of change or curvature of their basins.

Amir H. Gandomi is with the Faculty of Engineering & Information Technology, University of Technology Sydney, Ultimo 2007, Australia. He is also with the University Research and Innovation Center (EKIK), Obuda University, Budapest 1034, Hungary. (e-mail: Gandomi@uts.edu.au)

Danial Yazdani is with the Faculty of Engineering & Information Technology, University of Technology Sydney, Ultimo 2007, Australia. (email: danial.yazdani@gmail.com)

Mohammad Nabi Omidvar is with the School of Computing, University of Leeds, and Leeds University Business School, Leeds LS2 9JT, United Kingdom. (e-mail: m.n.omidvar@leeds.ac.uk)

Kalyanmoy Deb is with the BEACON Center, Michigan State University, East Lansing, MI, 48824, USA. (e-mail: kdeb@egr.msu.edu)

^{*}Amir H. Gandomi and Danial Yazdani contributed equally to this work. [†]Corresponding author: Amir H. Gandomi

¹The MATLAB source code for the GNBG problem instance generator is available at [12]. Users can employ this code to generate custom problem instances as per their requirements.

Users have the flexibility to define these characteristics on a per-component basis, with options ranging from highly sub-linear to super-linear rates of change.

- Variable Interaction Structures: GNBG offers a nuanced control over the interactions between variables within generated problem instances. Users can then apply customization rotation matrices to configure variable interactions, allowing for a wide range of interaction structures from fully separable to fully-connected non-separable. GNBG allows users to set the strength of these interactions, ensuring a more robust evaluation of algorithms. Additionally, different regions of the search space can have distinct variable interaction structures, as each component possesses its own localized variable interaction pattern.
- Conditioning: GNBG provides users with the ability to generate components with a wide range of condition numbers, spanning from well-conditioned to severely ill-conditioned components. By independently stretching each component along each dimension, users have control over the condition number, allowing them to simulate the challenges posed by ill-conditioning.
- Symmetry: GNBG affords the flexibility to generate both symmetric and highly asymmetric problem instances. This is achieved by allowing the strategic distribution of components with varied morphological characteristics across the search space, thereby influencing the symmetry of the resulting problem instances. Furthermore, GNBG provides the capability to generate components with asymmetric basins of attraction. The ability to introduce asymmetry serves an important role in unbiased evaluations; symmetric search spaces can potentially favor algorithms that rely on Gaussian distribution-based operators [13]. Therefore, incorporating asymmetric elements allows for more impartial assessments of algorithmic performance.
- Deceptiveness: GNBG affords users the flexibility to introduce various degrees of deception into problem instances. By manipulating the size, location, and depth of components, one can engineer situations that present specific challenges for optimization algorithms. Scenarios can be constructed where, for instance, the global optimum is a narrow peak obscured within the basin of a wider local optimum, or where there is substantial separation between high-quality local optima and the global optimum. This enables researchers to scrutinize how well algorithms can navigate misleading or complex landscapes, thereby yielding insights into their robustness and efficacy.
- Scalability: All problem instances generated by GNBG are scalable with respect to dimensionality.

The search space in GNBG is a composite landscape formed by aggregating multiple distinct components, each characterized by its unique basin of attraction. These components, which must all have the same dimensionality, contribute individual challenges and complexities to the overall search space. The baseline function of GNBG is shown in Equation (1), where, $f(\cdot)$ represents the GNBG function aimed to be minimized. In this equation, d indicates the number of dimensions, and \mathbb{X} denotes the d-dimensional search space where \mathbf{x} is a candidate solution. The search space is confined within the bounds l_i and u_i for each dimension i. The parameter o enumerates the number of components, each contributing to the complexity of the problem with its own set of parameters such as σ_k , \mathbf{m}_k , \mathbf{H}_k , \mathbf{R}_k , and λ_k .

For the *k*th component, \mathbf{m}_k defines its center, σ_k specifies its minimum value (i.e., $f(\mathbf{m}_k)$), and \mathbf{H}_k is a $d \times d$ diagonal matrix whose principal diagonal elements affect the heights of the basin associated with the *k*th component across different dimensions. Further, \mathbf{R}_k serves as the rotation matrix for the *k*th component, and λ_k quantifies the linearity degree in its basin of attraction. The min(\cdot) function delineates the basins of attraction for each component. Finally, $\mathbb{T}_k(\mathbf{a}) \mapsto \mathbf{b}$ is a non-linear transformation function [13] that introduces additional complexities to the basin of each component. $\mathbb{T}_k(\mathbf{a}) \mapsto \mathbf{b}$ is formulated as Equation (2). Based on this equation, for the *k*th component, this transformation is guided by parameters $\boldsymbol{\mu}_k$ and $\boldsymbol{\omega}_k$, which define the symmetry and morphology of local optima on the basin of the *k*th component. Table I summarizes the parameters of GNBG.

Algorithm 1 generates a rotation matrix, denoted as \mathbf{R}_k , that rotates the projection of \mathbf{x} within the basin of attraction of the kth component based on a given matrix $\mathbf{\Theta}_k$. By setting $\mathbf{\Theta}_k(p,q)$ to values that are not multiples of $\frac{\pi}{2}$ (i.e., nonaxis-overlapped values), we establish variable interactions between p and q. The strength of this interaction is determined by how far $\mathbf{\Theta}_k(p,q)$ deviates from multiples of $\frac{\pi}{2}$. For example, a $\mathbf{\Theta}_k(p,q)$ value of $\frac{\pi}{4}$ would induce a strong variable interaction, while a value close to $\frac{\pi}{180}$ would result in weaker interactions. Setting $\mathbf{\Theta}_k(p,q)$ to zero ensures that \mathbf{R}_k does not modify the interaction between pth and qth variables. In GNBG, Algorithm 1 is used to configure \mathbf{R}_k to generate controlled variable interaction structures based on the values included in $\mathbf{\Theta}_k$.

In the following section, we present 24 carefully crafted problem instances. Utilizing this test suite allows for a systematic exploration of an algorithm's strengths and vulnerabilities across diverse, controlled conditions and challenges. Such thorough evaluations are crucial for honing and refining optimization algorithms.

II. PROBLEM INSTANCES GENERATED BY GNBG

In this section, we introduce a set of 24 problem instances, denoted as f_1 through f_{24} , all generated using GNBG. These instances are specifically designed to span a wide array of characteristics, establishing a robust test suite for optimization algorithm evaluation. The problems can be categorized as:

- f_1 to f_6 : Unimodal instances,
- *f*₇ to *f*₁₅: Multimodal instances with a single component, and

Minimize
$$:f(\mathbf{x}) = \min_{k \in \{1,...,o\}} \left\{ \sigma_k + \left(\mathbb{T}_k \left((\mathbf{R}_k (\mathbf{x} - \mathbf{m}_k))^\top \right) \mathbf{H}_k \mathbb{T}_k \left(\mathbf{R}_k (\mathbf{x} - \mathbf{m}_k) \right) \right)^{\lambda_k} \right\}$$
 (1)
Subject to : $\mathbf{x} \in \mathbb{X} : \mathbb{X} = \{ \mathbf{x} \mid l_i \le x_i \le u_i \}, \ i \in \{1, 2, ..., d\},$

$$a_{j} \mapsto \begin{cases} \exp\left(\log(a_{j}) + \mu_{k,1}\left(\sin\left(\omega_{k,1}\log(a_{j})\right) + \sin\left(\omega_{k,2}\log(a_{j})\right)\right)\right) & \text{if } a_{j} > 0 \\ 0 & \text{if } a_{j} = 0 \\ -\exp\left(\log(|a_{j}|) + \mu_{k,2}\left(\sin\left(\omega_{k,3}\log(|a_{j}|)\right) + \sin\left(\omega_{k,4}\log(|a_{j}|)\right)\right)\right) & \text{if } a_{j} < 0 \end{cases}$$
(2)

Algorithm 1: Pseudo code for calculating the rotation matrix \mathbf{R}_k based on $\boldsymbol{\Theta}_k$. Input: d and $\boldsymbol{\Theta}_k$

Output: \mathbf{R}_k

1 $\mathbf{R}_k = \mathbf{I}_{d \times d};$ **2** for p = 1 to d - 1 do for q = p + 1 to d do 3 4 if $\Theta_k(p,q) \neq 0$ then $\mathbf{G}=\mathbf{I}_{d\times d};$ 5 $\mathbf{G}(p,p) = \cos\left(\mathbf{\Theta}_k(p,q)
ight);$ // $\mathbf{\Theta}_k(a,b)$ and $\mathbf{G}(a,b)$ are the elements at ath row and bth column of 6 matrices ${f \Theta}_k$ and ${f G}$, respectively. $\mathbf{G}(q,q) = \cos\left(\tilde{\mathbf{\Theta}}_k(p,q)\right);$ 7 $\mathbf{G}(p,q) = -\sin\left(\mathbf{\Theta}_k(p,q)\right);$ 8 $\mathbf{G}(q, p) = \sin\left(\mathbf{\Theta}_k(p, q)\right);$ 9 $\mathbf{R}_k = \mathbf{R}_k imes \mathbf{G};$ // \mathbf{G} is the Givens rotation matrix for $x_p - x_q$ plane based on $\mathbf{\Theta}_k(p,q)$. 10 11 Return \mathbf{R}_k ;

• *f*₁₆ to *f*₂₄: Multimodal instances with multiple components.

All instances operate in a 30-dimensional solution space and have their search boundaries set within $[-100, 100]^d$.

The primary aim of this test suite is to facilitate indepth analysis of optimization algorithm behavior and gain a better understanding of their strengths and weaknesses across different problem characteristics and challenges. An overview of the 24 problem instances is presented in Table II. The MATLAB source code for these problem instances is available for access [1]. The ensuing subsections provide an in-depth overview of each problem instance, elaborating on their defining characteristics and settings.

A. Unimodal problem instances

This subsection introduces a set of unimodal problem instances, each exhibiting a single component in the landscape (i.e., o = 1). These functions are defined in a 30dimensional space (d = 30) with parameters $\mu = (0,0)$ and $\omega = (0,0,0,0)$. The minimum position **m** (global optimum position) is randomly selected from the range $[-80,80]^d$, and σ (global optimum value) is randomly selected from the range [-1,200,0]. Note that the random seed used for generating the minimum position **m** remains constant for each problem instance with a single component. This uniform seed ensures consistent and stable performance measurements across all runs. 1) f_1 : The first instance, labeled as f_1 , is constructed by setting $\lambda = 1$ with $\mathbf{H} = \mathbf{R} = \mathbf{I}_{d \times d}$. It mirrors characteristics found in the widely recognized Sphere function. This problem is symmetric, regular, smooth, well-conditioned, and fully separable, which facilitates dimension-wise exploitation. Researchers can employ this instance to examine the convergence speed of optimization algorithms. Figure 1(a) visualizes a 2-dimensional representation of f_1 .

2) f_2 : The configuration for f_2 largely parallels that of f_1 . The distinguishing factor is the setting of $\lambda = 0.05$ for this instance. Much like f_1 , f_2 is symmetric, regular, well-conditioned, and separable. However, in distinction from f_1 , f_2 boasts a sub-linear basin, leading to a pronounced and constricted morphology around its optimal point. This attribute tests the optimization algorithms' precision in pinpointing the global optimum within the confined region, rendering it instrumental for gauging algorithms' exploitation efficacy. Given that f_2 is devoid of other marked challenging traits, it acts as a specific benchmark to evaluate the precision of algorithmic exploitation. Figure 1(b) illustrates a 2-dimensional projection of f_2 .

3) f_3 : For the configuration of f_3 , we set $\lambda = 1$. To initialize the principal diagonal of the matrix **H**, a linearly spaced set of values ranging from 0.1 to 10^6 is first generated, inclusive of both endpoints. These values are then randomly permuted to assign to the elements of **H**'s principal diagonal, ensuring a uniform but non-sequential TABLE I: Summary of the parameters, functions, and notations used in GNBG.

Symbol	Description
$f(\cdot)$	GNBG's baseline function.
d	Represents the number of components in the search space.
X	d-dimensional search space.
x	A d-dimensional solution (x_1, x_2, \ldots, x_d) in the search space X.
l_i	Lower bound of search range in the <i>i</i> th dimension.
u_i	Upper bound of search range in the <i>i</i> th dimension.
0	Number of components in the search space.
$\min(\cdot)$	Defines the basin of attraction of each component.
\mathbf{m}_k	Minimum position of the <i>k</i> th component.
σ_k	Minimum value of the <i>k</i> th component, i.e., $f(\mathbf{m}_k) = \sigma_k$.
\mathbf{H}_k	It is a $d \times d$ diagonal matrix, i.e., $\mathbf{H}_k = \text{diag}(h_1, h_2, \dots, h_d) \in \mathbb{R}^{d \times d}$, where $h_i = \mathbf{H}_k(i, i)$. The principal diagonal elements of \mathbf{H}_k are scaling factors that influence the heights of the basin associated with the kth component across different dimensions.
	Moreover, this matrix directly affect the condition number of the k th component.
\mathbf{R}_k	It is a $d \times d$ orthogonal matrix used for rotating the kth component.
Θ_k	It is a $d \times d$ matrix, whose elements are utilized to compute the rotation matrix \mathbf{R}_k by Algorithm 1. The elements on and below
\mathbf{O}_{k}	the principal diagonal of Θ_k are zero. An element located at the <i>p</i> th row and <i>q</i> th column of Θ_k , denoted as $\Theta_k(p,q)$, specifies
	the rotation angle for the plane $x_p - x_q$, where $p < q$. In essence, $\Theta_k(p,q)$ governs the interaction between variables $x_p, x_q \in \mathbf{x}$.
\mathfrak{p}_k	In cases where Θ_k is randomly generated, $0 \le \mathfrak{p}_k \le 1$ controls the random generation of elements above the principal diagonal
170	in the Θ_k matrix. For each $\Theta_k(p,q)$ where $p < q$, a random number is drawn from a uniform distribution. If this number is less
	than or equal to $\mathfrak{p}_k, \Theta_k(p,q)$ is set to zero. Otherwise, $\Theta_k(p,q)$ is assigned a predefined or a random angle.
λ_k	It is a positive constant that affects the rate at which the basin of the kth component increases. The specific pattern can range from
	super-linear ($\lambda_k > 0.5$) to linear ($\lambda_k = 0.5$) to sub-linear ($0 < \lambda_k < 0.5$).
$\mathbb{T}(\cdot)$	An element-wise non-linear transformation that plays a role in controlling the modality, irregularity, roughness, and symmetry
	of each component. The specific characteristics of the kth component are determined by the values of μ_k and ω_k within the
	transformation function.
$oldsymbol{\mu}_k$	The vector μ_k consists of two elements, denoted as $\mu_k = (\mu_{k,1}, \mu_{k,2})$. These elements play a crucial role in determining the
	depth of the local optima within the basin of the kth component. By assigning different values to $\mu_{k,1}$ and $\mu_{k,2}$, an asymmetry
	is introduced into the basin of the kth component.
$oldsymbol{\omega}_k$	The vector ω_k consists of four elements, denoted as $\omega_k = (\omega_{k,1}, \omega_{k,2}, \omega_{k,3}, \omega_{k,4})$. Together with the μ_k values, these elements
	play a significant role in shaping the characteristics of the "basin optima" within the basin of the kth component. The values of
	$\omega_{k,1}, \omega_{k,2}, \omega_{k,3}$ and $\omega_{k,4}$ contribute to determining the number and width of local optima within the basin of the kth component.
	Furthermore, differences between these elements impact the symmetry of the basin of the k th component.

distribution across this range. Moreover, we use $\mathbf{R} = \mathbf{I}_{d \times d}$ for this problem instance.

Analogous to f_1 , this instance retains the traits of smoothness, regularity, and full separability. Yet, f_3 stands out as a notably ill-conditioned unimodal problem instance with a condition number of 10⁷. It can be perceived as an elongated variant of f_1 , allowing a comparative analysis of algorithmic performance in the face of ill-conditioned challenges. The intricacy in f_3 arises from the pronounced disparity in the magnitudes of the elements on the principal diagonal of **H**, leading to the observed ill-conditioning. Comparing the results obtained on f_1 and f_3 provides insights into an algorithm's capability in managing ill-conditioned scenarios and helps discern any performance variances between the two instances. Figure 1(c) offers a visual representation of f_3 in a 2-dimensional space.

4) f_4 : The first three problem instances (f_1 to f_3) are fully separable, which facilitates dimension-wise optimization. Notably, both f_1 and f_2 possess condition numbers of unity, rendering them rotation-invariant. This invariant property means that the component's orientation remains unchanged even when rotated around its centroid. To instill rotation-dependency in these instances, their condition numbers must exceed unity.

For the configuration of f_4 , we set $\lambda = 1$, with every element on the principal diagonal of **H** being uniformly randomized within the range [1, 10]. Such a setup births a unimodal problem instance characterized by a condition number lying between one and ten. Consequently, f_4 exhibits rotation-dependency while still being moderately well-conditioned. The associated rotation matrix **R** gets formulated via Algorithm 1, applying $\mathfrak{p} = 1$, and each angle in Θ is uniformly drawn from the interval $(-\pi, \pi)$.

Distinctly, f_4 emerges as a unimodal, regular, smooth, and non-separable instance. While its condition number is larger than one, it is purposely not framed as a severely ill-conditioned problem. The objective here is to gauge the influence of the non-separable variable interaction framework on the behavior of optimization algorithms without the overpowering effect of extreme ill-conditioning. Drawing a parallel between f_1 and f_4 will allow for a targeted assessment, isolating the effect of non-separability on algorithmic performance. Figure 1(d) graphically represents a 2-dimensional projection of f_4 .

5) f_5 : For f_5 , we set $\lambda = 0.05$. The elements of the principal diagonal of the matrix **H** are determined using a method analogous to that employed in f_3 : we first generate a linearly spaced set of values ranging from 0.1 to 10^6 , inclusive of both endpoints. These values are then randomly permuted to assign to the principal diagonal of **H**. In f_5 , each variable *i*, interacts with the succeeding variable, (i+1), resulting in a chain-like variable interaction structure that defines a minimally connected, non-separable problem instance. The rotation matrix **R** is computed using

TAE	BLE II	: An overvi	ew	of charac	teristics of	the presen	ted
test	suite	containing	24	problem	instances	generated	by
GNI	BG for	r evaluating	opt	imization	algorithms	S.	

Characteristic												Probl	Problem instances	tances										
	f_1	$f_1 f_2 f_3$	f_3	f_4	f_5	f_4 f_5 f_6 f_7 f_8	f_7		f_9 .	f_{10}	f_{11}	f_{12}	f_{13}	f_{14}	f_{15}	f_{16}	f_{17}	f_{18}	f_{10} f_{11} f_{12} f_{13} f_{14} f_{15} f_{16} f_{17} f_{18} f_{19} f_{20} f_{21}	f_{20}	f_{21}	f_{22}	f_{23}	f_{24}
Modality			Unimodal	odal				Į.	Multim	odal w	Multimodal with single component	gle con	ponent				Multin	nodal w	Multimodal with multiple competing components	tiple co	mpeting	g compo	onents	
Basin local optima•	×	× × ×	×	×	× ×	×	>	>	>	>	>		>	>	>	×	×	>	>	>	>	>	>	>
Separability	\mathcal{F}^{\dagger}	${\cal F}$	${\cal F}$	$\mathcal{N}^{\dagger} \mathcal{N}$		\sim	${\cal F}$	${\cal F}$	${\cal F}$	${\cal F}$	\mathcal{N}	\mathcal{P}^{\ddagger}	\mathcal{N}	\mathcal{N}	\sim	\sim	\mathcal{N}	\sim	\mathcal{N}	\mathcal{N}	\sim	\sim	\sim	\sim
Varying variable interactions X	×	×	×	×	×	×	×	×	×	×	×	×	×	×	×	×	>	1	1	1	1	1	1	>
Symmetry	\mathcal{S}^{\ddagger}	S	S	S	S	S	S	S	S	\mathcal{A}^{\ddagger}	А	А	S	А	S	А	А	А	А	А	А	А	А	А
Ill-conditioning	× ×	×	>	×	>	>	×	×	×	×	×	×	×	>	>	×	>	×	×	×	×	×	×	>
Basin linearity	*3	\mathcal{C}^*	З	З	J	J	З	з	3	3	3	з	з	з	J	З	З	з	3	J	г*	З	J	J
Deceptive	×	× ×	×	×	×	×	×	×	×	×	×	×	×	×	×	>	>	>	>	>	>	>	×	>
• Existence of local optima within the basin of each component. † \mathcal{F} , \mathcal{N} and \mathcal{P} stand for fully separable, non-separable, and partially separable, respectively. ‡ \mathcal{S} and \mathcal{A} stand for symmetric and asymmetric, respectively. * \mathcal{E} , \mathcal{L} , and \mathcal{L} stand for super-linear, sub-linear, and linear, respectively.	ithin th separa ic and linear,	ie basii able, ne asymr sub-lii	n of e: on-sep tetric, near, a	ach co arable, respec und lin	mpone and _F tively. ear, re	nt. artially spectiv	/ sepai ely.	able, r	espect	ively.														

Algorithm 1, with the rotation angles for each plane being randomly determined from the interval $(-\pi, \pi)$.

Characterizing f_5 is its non-separability and an imposing condition number of 10^7 . Moreover, it exhibits a profoundly sub-linear basin. The synergy of ill-conditioning, sub-linear basin, and chain-like variable interaction crafts a distinctive landscape: a sharply defined, rotated valley. Such a landscape typically presents an arduous challenge for many optimization algorithms, especially concerning fine-grained exploitation and rapid convergence.

With f_5 , our objective is to critically assess how optimization algorithms grapple with a triad of complexities. This problem instance stands as a challengng unimodal test, designed to spotlight algorithmic prowess (or lack thereof) in navigating intricate, narrow search topographies. Figure 1(e) offers a visual representation of f_5 in a 2-dimensional domain.

6) f_6 : For f_6 , we employ a configuration analogous to f_5 . However, a key distinction lies in the variable interaction structure: f_6 boasts the maximum connectivity, rendering it a fully-connected, non-separable function. By juxtaposing the outcomes on f_6 with those on f_5 , we can discern how algorithmic performance is modulated by the intricacies of connectivity structures in non-separable functions. Given that in a 2-dimensional domain, f_6 and f_5 exhibit marked similarities, we have opted to forgo a separate illustration for f_6 .

B. Multimodal Problem Instances with a Single Component

This section introduces a series of multimodal problem instances, labeled as f_7 to f_{15} , each characterized by a single component in their landscape (i.e., o = 1). Each instance is designed in a 30-dimensional space (d = 30), with the minimum position, m, chosen randomly within the range $[-80, 80]^d$. The global optimum value, σ , is randomly selected from the range [-1, 200, 0]. To ensure consistent and reproducible performance evaluations, the random seed employed for generating both the minimum position m and value σ is kept constant across all instances. This consistency aids in offering reliable comparisons of optimization algorithms across these multimodal scenarios. In the subsequent sections, we delve into each instance, providing details on their unique attributes, variable interactions, and other relevant characteristics to enable a thorough analysis of optimization algorithms on these landscapes.

1) f_7 : For f_7 , we set the parameters as follows: $\lambda = 1$, $\mu = (0.2, 0.2), \, \omega = (20, 20, 20, 20), \text{ and } \mathbf{H} = \mathbf{R} = \mathbf{I}_{d \times d}.$ This specific multimodal problem instance is distinguished by its symmetry, well-conditioning, and separability. Its separable characteristic enables optimization algorithms to exploit the problem's structure, optimizing each variable individually. A comparison of results from f_7 and f_1 can shed light on the challenges introduced by the presence of local optima in the basin of a component. Note that the ruggedness and modality of f_7 are low-moderate. Figure 2(a) visualizes a 2-dimensional representation of f_7 .

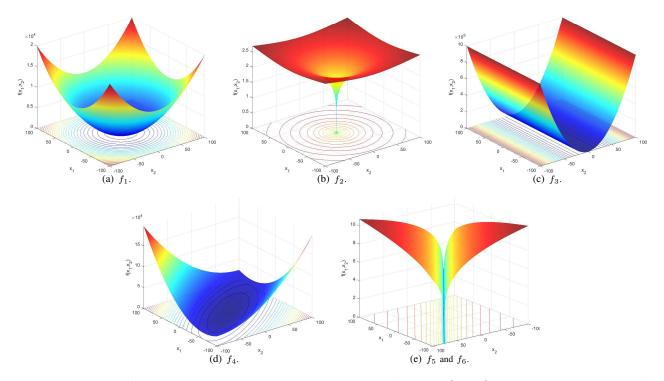


Fig. 1: Visualization of the 2-dimensional search space for unimodal functions f_1 to f_6 . To enhance the clarity of the morphology depiction, we set σ to zero and m to [0,0].

2) f_8 : The configuration of f_8 is similar to that of f_7 , except $\omega = (50, 50, 50, 50)$. Similar to f_7 , f_8 is multimodal, symmetric, well-conditioned, and separable. However, in contrast to f_7 , f_8 contains a significantly larger number of basin local optima, and these optima are narrower than those present in f_7 . By comparing the results obtained by the algorithms on f_8 with those on f_7 , we can observe the impact of having a larger number of narrower local optima. This characteristic poses additional challenges for some optimization algorithms, as they must navigate through a more intricate landscape with increased roughness, irregularities, and local optima. Figure 2(b) depicts a visual representation of f_8 in a 2-dimensional domain.

3) f_9 : The configuration of f_9 is similar to that of f_7 , but $\mu = (1, 1)$. Similar to f_7 , f_9 is also multimodal, symmetric, well-conditioned, and separable. One notable difference in f_9 compared to f_7 is the significantly greater depth of its basin local optima. By comparing the results obtained by the algorithms on f_9 with those on f_7 , we can analyze the impact of the depth of the basin local optima on the algorithms' performance. The deeper optima in f_9 pose a greater challenge for some optimization algorithms, as they need to exploit deeper in the local optima, which may result in loss of diversity and trapping in them. Figure 2(c) visualizes a 2-dimensional representation of f_9 .

4) f_{10} : For f_{10} , we aim to examine the influence of an asymmetric basin of attraction. To this end, we configure this instance with parameters $\mu = (0.2, 0.5)$ and $\omega = (20, 50, 10, 25)$, while retaining the other parameters consistent with f_7 to f_9 . The specific values chosen for μ and ω lead to a unique feature: when observing the basin of f_{10} from various directions, the intricacies introduced by local optima lie somewhere between those observed in f_7 to f_9 . The asymmetric nature of the basin, sets f_{10} apart. By juxtaposing algorithmic results on f_{10} against those from f_7 to f_9 , we can discern the challenges posed by an asymmetric basin of attraction and its nuanced interplay with local optima. Figure 2(d) shows a visual representation of f_{10} in a 2-dimensional domain.

5) f_{11} : f_{11} is configured as a non-separable problem instance. While it shares similarities with f_{10} , a key distinction is its fully connected variable interaction structure. For f_{11} , the rotation matrix **R** is derived using Algorithm 1, where $\mathfrak{p} = 1$ and every angle in Θ is uniformly and randomly selected from the range $(-\pi, \pi)$. A comparison between the algorithmic outcomes on f_{10} and f_{11} elucidates the impact of transitioning the variable interaction structure from separable to fully non-separable. Specifically, it illustrates how an algorithm navigates an asymmetric multimodal space where each variable interacts with every other variable. Figure 2(e) illustrates a 2-dimensional projection of f_{11} .

6) f_{12} : This problem instance is a partially separable version of f_{10} , and exhibits a unique variable interaction structure, consisting of three groups of variables with fully connected interactions within each group. Each group contains 10 randomly selected variables from the 30 variables of the problem instance. Notably, no variable from one group interacts with any variable from the other two groups. For

each group, we use a distinct angle from $\{\frac{\pi}{4}, \frac{3\pi}{4}, \frac{\pi}{8}\}$ in Θ to establish variable interactions. The purpose of introducing f_{12} is to evaluate whether the algorithms can effectively identify and exploit the partial separable variable interaction structure in the problem instances. By comparing the results obtained on f_{12} and f_{11} we gain insights into how well the algorithms can adapt to and benefit from the partially separable variable interaction of f_{12} in comparison to the non-separable f_{11} . Since in a 2-dimensional domain, f_{12} and f_{11} are similar, we do not provide a separate figure for f_{12} .

7) f_{13} : This problem instance is designed to critically test the exploration capability of optimization algorithms within a non-separable setting. Its configuration parameters include: $\lambda = 1, \mu = (1, 1), \omega = (50, 50, 50, 50)$, and $\mathbf{H} = \mathbf{I}_{d \times d}$. The rotation matrix, **R**, is formulated using Algorithm 1, with $\mathfrak{p} = 1$. Furthermore, each angle within Θ is uniformly and randomly determined from the interval $(-\pi, \pi)$. Characteristically, f_{13} is well-conditioned, symmetric, and highly rugged. Its fully connected non-separable nature is punctuated by numerous profound local optima, intensifying the optimization challenge. Figure 2(f) shows a projection of f_{13} in a 2-dimensional space.

8) f_{14} : This problem instance is designed to encompass several challenging problem characteristics simultaneously. The configuration of this problem instance is as follows: λ is set to 0.6, $\mu = (0.7, 0.2), \omega = (25, 10, 20, 50)$. the rotation matrix **R** is derived using Algorithm 1, where $\mathfrak{p} = 1$ and every angle in Θ is uniformly and randomly selected from the range $(-\pi, \pi)$. Additionally, we set two randomly chosen elements of the principal diagonal of H to 0.01 and $[10^3]$, while the remaining elements are randomly chosen (with uniform distribution) from the range $[1, 10^3]$. The characteristics of f_{14} include being ill-conditioned (condition number of **H** is $[10^5]$, but the condition number of the function id lower as it is damped by the value of λ), superlinear, asymmetric, rough, irregular, and non-separable with a fully connected variable interaction structure. Figure 2(g)illustrates a 2-dimensional representation of f_{14} .

9) f_{15} : f_{15} is crafted to represent a challenging optimization landscape characterized by multiple valleys, with the optimal solution ensconced within a slender valley that contains local minima. This configuration intensifies the optimization challenge, as algorithms must adeptly navigate the rugged and convoluted terrain to pinpoint the global optimum. Specifically, the configuration parameters for this instance are set as: $\lambda = 0.1$, $\mu = (1, 1)$, and $\omega = (10, 10, 10, 10)$. The rotation matrix **R** is computed using Algorithm 1, with $\mathfrak{p} = 1$. Each angle in Θ is uniformly and randomly determined from the interval $(-\pi, \pi)$.

In addition, two elements from the principal diagonal of **H** are set to values of 1 and 10^5 respectively, while the remaining elements are uniformly selected from the range $[1, 10^5]$.

In addition, two elements from the principal diagonal of \mathbf{H} are set to values of 1 and 10^5 respectively. The remaining elements are then selected from a heavy-tail

distribution by using a beta distribution with both α and β parameters set to 0.2, spanning the range $[1, 10^5]$. Notably, f_{15} exhibits properties of ill-conditioning, pronounced sub-linearity, asymmetry, and full-connectivity in its nonseparable variable interaction structure. Figure 2(h) depicts a 2-dimensional projection of f_{15} .

C. Multimodal Problem Instances with Multiple Components

This section introduces a suite of problem instances characterized by landscapes containing multiple components (i.e., o > 2). These landscapes present intricate terrains populated by multiple competing optima, each distinguished by its unique morphological attributes and basin of attraction. This setup poses a substantial exploration challenge for optimization algorithms. Notably, each component has an associated $\sigma_i \leq 0$, with the global optimum value being $\min_{i \in \{1,...,o\}}(\sigma_i)$, and the global optimum position corresponding to the minimum position (m) of the component with the smallest σ . It is essential to highlight that all problem instances in this category inherently manifest nonseparability due to the coexistence of multiple components. This non-separability persists irrespective of the particular variable interaction configurations within individual components [14, 15].

1) f_{16} : For f_{16} , we design a landscape encompassing five homogeneous components. Each component is characterized by unimodality, smoothness, regularity, symmetry, full separability (despite the overall landscape's non-separability), and well-conditioning. For each component $i \in \{1, \ldots, 5\}$, the configuration is delineated as follows: $\mu_i = (0,0)$, $\omega_i = (0,0,0,0)$, and both \mathbf{R}_i and \mathbf{H} are set to $\mathbf{I}_{d\times d}$, with $\lambda_i = 1$. One component has its σ value set to -5,000, while the σ values for the remaining components are randomly determined via $\mathcal{U}(-4, 500, -4, 000)$, where $\mathcal{U}(a, b)$ uniformly generates a random number within the interval (a, b). The minimum position, \mathbf{m}_i , for each component is randomly drawn from the range $[-80, 80]^d$.

Importantly, all parameter settings for each component represent the most straightforward configurations, purposefully chosen. This deliberate design aims to evaluate the algorithms' adeptness in navigating the landscape, gauging their resistance against being captivated by the allure of expansive and high-quality competing components. Figure 3(a) provides an illustrative example of f_{16} in a 2-dimensional domain.

2) f_{17} : In f_{17} , we build upon the foundational structure of f_{16} , incorporating added intricacies through illconditioning and non-separability. For each component *i*, elements of the principal diagonal of \mathbf{H}_i are randomly chosen using $\mathcal{U}(0.01, 100)$. By setting $\mathbf{p}_i = 0.5$, we ensure that each component has different variable interaction structure and connectivity. Additionally, each angle within Θ_i is determined using $\mathcal{U}(-\pi, \pi)$. As a result, the basin of attraction for each component in f_{17} exhibits varied condition numbers and distinct variable interactions, giving

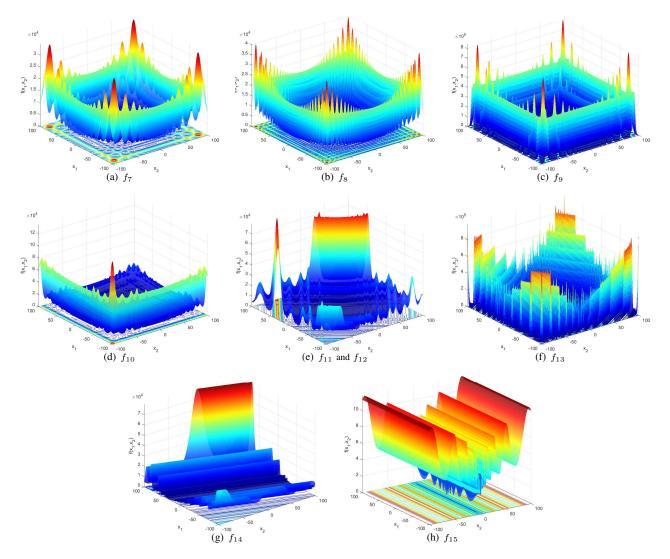


Fig. 2: Visualization of the 2-dimensional search space for multimodal functions f_7 to f_{15} . To enhance the clarity of the morphology depiction, we set σ to zero and m to [0,0].

rise to a landscape marked by its heterogeneous components. Such heterogeneity necessitates that, when transitioning between basins in f_{17} , optimization algorithms adjust both their convergence direction and step size across different dimensions.

While the configurations for \mathbf{H}_i and \mathbf{R}_i distinguish f_{17} from f_{16} , the remaining parameters align with those of f_{16} . The primary objective of introducing f_{17} is to assess the resilience and adaptability of optimization algorithms when confronted with varied condition numbers and intricate variable interaction structures. An example landscape of f_{17} is visually depicted in Figure 3(b), demonstrating characteristics in a 2-dimensional space.

3) f_{18} : This problem instance is configured similarly to f_{16} , but with distinct variations. For each component, the values for $\mu_{1,i}$ and $\mu_{2,i}$ are chosen using $\mathcal{U}(0.2, 0.5)$, and values for $\omega_{1,i}$ through $\omega_{4,i}$ are randomly chosen by $\mathcal{U}(5, 50)$. We set $\mathfrak{p}_i = 0.5$, therefore, each component has different variable interaction structure and connectivity. In addition, each angle within Θ_i is determined using $\mathcal{U}(-\pi,\pi)$.

Consequently, f_{18} showcases a highly multimodal nature with rough, irregular landscapes, along with pronounced local and global asymmetry. While each component is fully separable, they exhibit pronounced differences in the morphologies of their local optima basins and patterns. Such characteristics further challenge optimization algorithms to navigate through intricate terrains laden with a multitude of local optima, each possessing distinct shapes and basin attributes. Figure 3(c) showcases a representative 2-dimensional visualization of f_{18} .

4) f_{19} : In f_{19} , we maintain a configuration similar to f_{18} , but with specific alterations. For each component, both $\mu_{1,i}$ and $\mu_{2,i}$ are set to 0.5, and each $\omega_{1,i}$ to $\omega_{4,i}$ value is chosen by $\mathcal{U}(50, 100)$. This particular setting of the μ and ω parameters leads to the creation of an extremely rough and

rugged landscape with enormous number of local optima. A sample 2-dimensional representation of f_{19} is presented in Figure 3(d), offering insights into its morphological characteristics.

5) f_{20} : In f_{20} , we retain a configuration similar to f_{18} , with the following modifications: λ_i for each component is set to 0.25, the minimum position \mathbf{m}_i for each component is randomly chosen in a small sub region limited in $[-75, -25]^d$, and for one component σ value is set to -100, while the σ values for the remaining components are randomly determined via $\mathcal{U}(-99, -98)$.

Owing to these adjustments in parameter settings, f_{20} displays components with a highly sub-linear basin. Moreover, all the components in f_{20} are closely packed together within a small sub-region, which occupies $\frac{1}{4^d}$ of the entire search space. The presence of multiple sharp components in a confined space challenges certain algorithms' ability to transition between components, especially after they have converged in this small sub-region and lost their diversity. Furthermore, f_{20} showcases heterogeneous components due to the varying basin local optima patterns and morphologies associated with each. This problem instance serves as a distinctive test case for evaluating the algorithms' efficacy in situations where several competing components are in close quarters. In Figure 3(e), a 2-dimensional example of f_{20} is depicted.

6) f_{21} : In this problem instance, we present a landscape that comprises five heterogeneous components. For each component $i \in \{1, \ldots, 5\}$, the configuration is set as: $\lambda_i = 0.5$, the values for $\mu_{1,i}$ and $\mu_{2,i}$ are chosen using $\mathcal{U}(0.1, 0.2)$, and values for $\omega_{1,i}$ through $\omega_{4,i}$ are randomly chosen by $\mathcal{U}(5,10)$. We set $\mathfrak{p}_i = 0.5$, therefore, each component has different variable interaction structure and connectivity. In addition, each angle within Θ_i is determined using $\mathcal{U}(-\pi,\pi)$. The σ values for the components are set to [-50, -45, -40, -40, -40] respectively. The second component (with $\sigma = -45$) is centrally positioned in the search space, i.e., $\mathbf{m}_2 = (0, 0, \dots, 0)$, and has $\mathbf{H}_2 = \text{diag}(1, 1, \dots, 1)$. For the other components, $\mathbf{H}_i =$ $diag(5, 5, \dots, 5)$ and their minimum positions are randomly selected to lie outside the domain $[-30, 30]^d$ but within $[-90, 90]^d$.

The landscape of f_{21} showcases a heterogeneity in the sizes of the basins of attraction among its components. Notably, a broad promising region situated at the center of the search space spans approximately half of it. This dominant basin is around five times larger than the others, making f_{21} a deceptive problem. Such a landscape challenges optimization algorithms to bypass the extensive central basin and discover the other narrower components. Given its deceptive nature, f_{21} serves as a robust test case for evaluating algorithmic performance in navigating complex landscapes with heterogeneous basins of attraction. An illustrative 2-dimensional example of f_{21} is given in Figure 3(f).

7) f_{22} : In f_{22} , the landscape features two distant multimodal components located at opposite ends of the

search space. For the first component, \mathbf{m}_1 is chosen using $\mathcal{U}(80, 90)^d$, while for the second component, \mathbf{m}_2 is chosen using $\mathcal{U}(-80, -90)^d$. σ_1 and σ_2 are set to -1,000 and -950, respectively. For both components, the λ_1 and λ_2 values are set to 1 and 0.9 respectively. Additionally, each principal diagonal element of \mathbf{H}_1 and \mathbf{H}_2 is chosen using $\mathcal{U}(1, 10)$. Moreover, $\mathfrak{p}_1 = \mathfrak{p}_2 = 0.7$ and the angle values are chosen using $\mathcal{U}(-\pi, \pi)$. Furthermore, the μ_1 and μ_2 values are set to [0.5,0.5], and the ω values are determined by $\mathcal{U}(20, 50)$. f_{22} represents a deceptive problem instance highlighted by the presence of two high-quality, distant components. Using a smaller λ value for the inferior component expands its basin of attraction, which in turn increases the deceptiveness of this instance. In Figure 3(g), a 2-dimensional landscape generated by f_{22} is depicted.

8) f_{23} : In f_{23} , the landscape is generated by composing five overlapped components. Each component has λ_i set to 0.4, and $\mathbf{H}_i = \mathbf{I}_{d \times d}$. The minimum position \mathbf{m}_i for all components is identical and is randomly chosen using $\mathcal{U}(-80, 80)^d$. Additionally, the σ_i values for all components are set to -100. For all components, $p_i = 0.75$ and the angle values for each Θ_i are chosen randomly using $\mathcal{U}(-\pi,\pi)$, ensuring that each component is uniquely rotated in different planes. Moreover, for each component, both $\mu_{1,i}$ and $\mu_{2,i}$ are set to 0.5, and each of $\omega_{1,i}$ to $\omega_{4,i}$ is randomly chosen using $\mathcal{U}(20, 50)$. These five overlapped and randomly rotated components yield a single, highly irregular and rough visible component in the landscape. This results in a complex local optima pattern, wherein the variable interaction structure across these local optima is diverse. A 2-dimensional landscape generated by f_{23} is illustrated in Figure 3(h).

9) f_{24} : This problem instance contains five heterogeneous components with various challenging characteristics. For each component, λ_i is set to 0.25. One component is assigned a σ of -100, while the σ values for the remaining components are randomly determined via $\mathcal{U}(-99, -98)$. The minimum position, m_i , for each component is randomly selected from the range $[-80, 80]^d$. The values for $\mu_{1,i}$ and $\mu_{2,i}$ are chosen using $\mathcal{U}(0.2, 0.5)$, and values for $\omega_{1,i}$ through $\omega_{4,i}$ are randomly selected by $\mathcal{U}(5,50)$. Therefore, each component exhibits an asymmetric, rugged, and sublinear basin. Moreover, for each component i, the elements of the principal diagonal of \mathbf{H}_i are randomly chosen using $\mathcal{U}(1, 10^5)$, leading to the generation of ill-conditioned components with different conditioning degrees. By setting $\mathfrak{p}_i = 0.75$, we ensure that each component exhibits a different non-separable variable interaction structure with a high degree of connectivity. Additionally, each angle within Θ_i is determined using $\mathcal{U}(-\pi,\pi)$. Due to these intricate characteristics, f_{24} presents a highly challenging landscape where both the exploration and exploitation capabilities of optimization algorithms are rigorously tested. Figure 3(i) shows a 2-dimensional landscape generated by f_{24} .

REFERENCES

[1] D. Yazdani, Generalized Numerical Benchmark Generator (GNBG)-Problem Instances (MATLAB Source Code), 2023

10

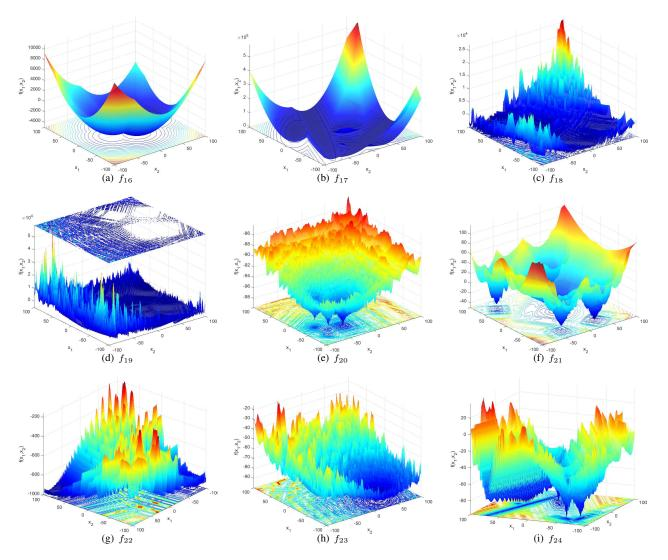


Fig. 3: Visualization of the 2-dimensional search space for multimodal functions with multiple components f_{16} to f_{24} .

(accessed December 10, 2023). [Online]. Available: https://github.com/Danial-Yazdani/GNBG-Instances

- [2] V. Beiranvand, W. Hare, and Y. Lucet, "Best practices for comparing optimization algorithms," *Optimization and Engineering*, vol. 18, pp. 815–848, 2017.
- [3] N. Hansen, A. Auger, R. Ros, O. Mersmann, T. Tušar, and D. Brockhoff, "COCO: A platform for comparing continuous optimizers in a black-box setting," *Optimization Methods and Software*, vol. 36, no. 1, pp. 114–144, 2021.
- [4] L. Mei and Q. Wang, "Structural optimization in civil engineering: a literature review," *Buildings*, vol. 11, no. 2, p. 66, 2021.
- [5] D. Yazdani, R. Cheng, D. Yazdani, J. Branke, Y. Jin, and X. Yao, "A survey of evolutionary continuous dynamic optimization over two decades – part A," *IEEE Transactions on Evolutionary Computation*, vol. 25, no. 4, pp. 609–629, 2021.
- [6] —, "A survey of evolutionary continuous dynamic optimization over two decades – part B," *IEEE Transactions on Evolutionary Computation*, vol. 25, no. 4, pp. 630–650, 2021.
- [7] A. O. Kusakci and M. Can, "Constrained optimization with evolutionary algorithms: a comprehensive review," *Southeast Europe journal of soft computing*, vol. 1, no. 2, 2012.
- [8] M. N. Omidvar, X. Li, and X. Yao, "A review of population-

based metaheuristics for large-scale black-box global optimization—Part I," *IEEE Transactions on Evolutionary Computation*, vol. 26, no. 5, pp. 802–822, 2021.

- [9] —, "A review of population-based metaheuristics for largescale black-box global optimization—Part II," *IEEE Transactions on Evolutionary Computation*, vol. 26, no. 5, pp. 823– 843, 2021.
- [10] X. Li, M. G. Epitropakis, K. Deb, and A. Engelbrecht, "Seeking multiple solutions: An updated survey on niching methods and their applications," *IEEE Transactions on Evolutionary Computation*, vol. 21, no. 4, pp. 518–538, 2016.
- [11] N. Saini and S. Saha, "Multi-objective optimization techniques: a survey of the state-of-the-art and applications: Multi-objective optimization techniques," *The European Physical Journal Special Topics*, vol. 230, no. 10, pp. 2319– 2335, 2021.
- [12] D. Yazdani, Generalized Numerical Benchmark Generator (GNBG)-Instance Generator (MATLAB Source Code), 2023 (accessed December 10, 2023). [Online]. Available: https://github.com/Danial-Yazdani/GNBG-Generator
- [13] N. Hansen, S. Finck, R. Ros, and A. Auger, "Real-parameter black-box optimization benchmarking 2009: Noiseless functions definitions," Tech. Rep., 2009.

- [14] D. Yazdani, "Particle swarm optimization for dynamically changing environments with particular focus on scalability and switching cost," Ph.D. dissertation, Liverpool John Moores University, Liverpool, UK, 2018.
- Moores University, Liverpool, UK, 2018.
 [15] D. Yazdani, M. N. Omidvar, J. Branke, T. T. Nguyen, and X. Yao, "Scaling up dynamic optimization problems: A divide-and-conquer approach," *IEEE Transactions on Evolutionary Computation*, vol. 24, no. 1, pp. 1–15, 2020.