Audio-Visual LLM for Video Understanding

Hao Jiang^{1†}

³University of California, Santa Cruz

Fangxun Shu1*Lei Zhang1,2*1Alibaba Group2Zhejiang University

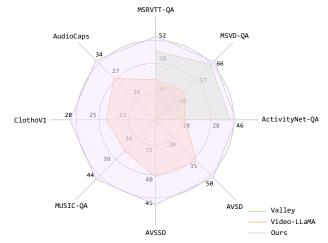
Abstract

This paper presents Audio-Visual LLM, a Multimodal Large Language Model that takes both visual and auditory inputs for holistic video understanding. A key design is the modality-augmented training, which involves the integration of modality-specific tokens engineered to activate the appropriate visual and/or auditory encoder selectively. This mechanism is pivotal in enabling end-to-end joint training with video data at different modalities, including visual-only, audio-only, and audio-visual formats. Moreover, we introduce a high-quality video instruction dataset, derived from GPT-4. This dataset allows Audio-Visual LLM to adeptly process a variety of task-oriented video instructions, ranging from multi-turn conversations and audio-visual narratives to complex reasoning tasks.

Extensive experiments demonstrate that Audio-Visual LLM impressively achieves strong zero-shot results across a range of video understanding tasks. For example, Audio-Visual LLM achieves an accuracy of 53.7% on MSRVTT-QA, outperforming non-LLM-based InterVideo by 6.6% and LLM-based Valley by 4.4%, respectively. Additionally, our Audio-Visual LLM also achieves competitive performance on audio tasks (e.g., AudioCaps).

1. Introduction

Videos are inherently multimodal, encapsulating both auditory and visual information. This multimodality is not just an inherent characteristic of videos but also a fundamental aspect of how humans perceive and interact with visual media. For instance, in a cinematic context, the simultaneous engagement with both visual imagery and auditory cues significantly enriches the viewing experience, enhancing both comprehension and enjoyment. Drawing inspiration from this intrinsic human experience, empowering multimodal models [37, 40, 45, 52, 68] to concurrently understand visual and audio leads to substantial improvements in video understanding.



Cihang Xie^{3†}

Figure 1. Audio-Visual LLM achieves advantageous performance on various video understanding tasks and consistently outperforms existing methods.

Large language models [4, 9, 20, 72] have shown significant abilities in intent understanding and instruction following. They can interact with human intents and provide appropriate feedback based on the given instructions. Research works [3, 29, 43] further extend to LLMs with visual perception abilities, designing alignment modules and curating instruction-following datasets, particularly in image understanding [6, 39, 48, 87] and video understanding [44, 53, 55]. However, these early efforts mostly focus on visual content, thereby underutilizing the rich auditory data present in videos.

To bridge this gap, recent works [54, 69, 86] have begun to incorporate visual and audio components in enhancing video understanding. However, these models still exhibit significant limitations in the joint processing of audiovisual data. Video-LLaMA's [86] approach to audio signal representation and alignment is potentially limited, as it primarily relies on the capability of the pre-trained Image-Bind model [26]. Similarly, MacawLLM [54] adopts visual and audio signals extracted from videos of different sources, which may induce bias and instability in training. These observations highlight a substantial opportunity for improvement in aligning audio-visual modalities, both in terms of model architecture and dataset development.

^{*}Equal contribution.

[†]Corresponding author.

To this end, we hereby introduce a multimodal LLM framework that synergistically aligns visual and audio signals for holistic video understanding. This framework includes two key contributions. First, we implement a modality augmentation approach during the training of the Audio-Visual LLM. This technique facilitates a comprehensive exploration of the interplay between visual and audio signals in videos. As the training batch consists of visual, audio, and audio-visual samples, imitating the component of video, we incorporate modality-specific tokens to activate the appropriate visual and/or audio encoders selectively. This mechanism is pivotal in enabling end-to-end joint training to flexibly fuse different modalities in video data. Secondly, we present a pipeline to curate visual/audio-text pairs into the appropriate and diverse instruction-following format, using GPT-4 [59]. To comprehensively enhance the training of Audio-Visual LLM, we meticulously curate general captions including long descriptions, for the pretraining stage and fine-grained instructions including multiturn conversations and complex reasoning, for the instruction fine-tuning stage.

Extensive experiments demonstrate that our method achieves advantageous performance on various video understanding tasks. For instance, we achieve an accuracy of 53.7% on MSRVTT-QA and 47.2% on ActivityNet-QA, outperforming both LLM-based (*e.g.*, Video-LLaMA [86] and Valley [53]) and non-LLM-based (*e.g.*, VideoCoCa [81] and InterVideo [77]) comparison works. We also show comparable performance on audio tasks (*e.g.*, Audio-Caps [35]), demonstrating the substantial potential of our method in audio.

2. Related Work

Multimodal Video Understanding. Video, as a multimodal medium, contains rich visual, language, and audio information. Prior works focus on the alignment and fusion of modalities within videos through the pre-training on the large-scale dataset [7, 36, 57, 58, 84], including domains of video [5, 8, 21, 27, 71, 76], video-language [37, 45, 68, 70, 79], and video-audio-language [1, 13, 15, 25, 28, 47]. Recently, the significant advancements in generative large language models [9, 61, 62] provide inspiration for multimodal video generative pre-training. VideoMAE [71] extends the asymmetric encoder-decoder architecture in MAE [30] and predicts the pixels for masked patches. BEVT [76] leverages a pre-trained VO-VAE [66] as the tokenizer to generate discrete visual tokens and predict the tokens for masked patches. VIOLET [22] and MILES [24] extend this paradigm to the video-language domain. With the emergence of large language models, we leverage the instruction-following capability of LLMs to comprehensively enhance video understanding.

Multimodal Large Language Models. Drawing inspiration from the powerful instruction-following [60] capability of large language models (LLMs) [9, 61, 62], recent studies extend LLMs to understand multimodal content. A series of works enable LLMs to understand visual or audio content [29, 39, 44, 48, 55, 87]. These works focus on designing projection modules to align multimodal data with LLMs, as well as constructing multimodal instruction datasets to enhance the LLMs' ability to follow instructions for multimodal data. LLaVA [48] connects images into LLMs with a linear projector, using the image instruction datasets curated via GPT-4 [59]. Valley [53] employs a simple pooling operation to unify images and videos into LLMs. AudioGPT [33] leverages various audio foundation models to process audio data, where LLMs are regarded as the general-purpose interface. Recently, some studies enable LLMs to jointly understand visual and audio content within videos [54, 69, 86]. Video-LLaMA [86] directly leverages pre-trained ImageBind [26] as a universal embedding space to align visual and audio modalities. MacawLLM [54] designs a learnable alignment module and uses visual and audio data as training samples. However, the visual and audio signals adopted are extracted from videos of different sources, which induces bias and instability in training. However, the alignment between visual and audio modality remains under-explored. We propose a modalityaugmented training strategy and meticulously curate visualaudio instruction datasets to thoroughly explore the visual and audio alignment.

3. Methods

In this section, we first introduce the overall architecture of our Audio-Visual LLM as shown in Fig. 2. Secondly, we propose a modality-augmented training strategy to improve the visual and audio alignment. Lastly, we curate a high-quality instruction dataset in the context of visualonly, audio-only, and joint audio-visual as shown in Fig. 3, facilitating the modality-augmented training.

3.1. Model Architecture

Our model consists of three components: the multimodal encoders, the linear projectors, and the large language model, as illustrated in Fig. 2.

Multimodal Encoders. Given a video, we first decompose it into individual video frames $F \in \mathbb{R}^{T \times H \times W \times 3}$ and audio segments $A \in \mathbb{R}^{K \times M}$, where T represents the frame number, and K represents the segment number. For video frames, we divide each frame into N nonoverlapping patches in the spatial dimension and generate spatio-temporal patches $V \in \mathbb{R}^{T \times N \times P \times P \times C}$, where P represents the patch size. We utilize CLIP [63] to independently encode frame-level embeddings $E_v \in \mathbb{R}^{T \times N \times P}$. Instead of directly feeding the embeddings into LLMs, we

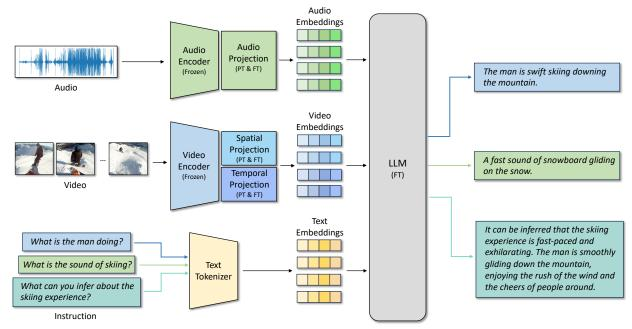


Figure 2. The framework of our method consists of three components: multimodal encoders, linear projections, and LLM. We pre-train the projections in the pre-training stage and fine-tune both the projections and LLM in the sft stage. Both stages freeze the multimodal encoders.

propose a more flexible solution, which can process long videos. Given E_v with a sequence length of $T \times N$, we concatenate the [CLS] token of each frame embedding to form the temporal tokens $E_t \in \mathbb{R}^{T \times D_t}$, where D_t represents the embedding dimension of the temporal tokens. Simultaneously, we pool the patch embeddings along the temporal dimension to form the spatial tokens $E_s \in \mathbb{R}^{N \times D_s}$, where D_s represents the embedding dimension of the spatial tokens. The final sequence length of temporal tokens E_t and spatial tokens E_s that are fed into LLMs is reduced to T + N, as shown below:

$$E_t = \{v_{cls}^1, v_{cls}^2, ..., v_{cls}^T\},$$
(1)

$$E_s = \{ \bar{v}^1, \bar{v}^2, \bar{v}^3, ..., \bar{v}^N \}.$$
 (2)

For audio segments, we utilize CLAP [78] to extract the last hidden state as the audio embedding, which encapsulates the information regarding the semantic modeling of the audio segments. Subsequently, we flatten this hidden state into $E_a \in \mathbb{R}^{K \times D_a}$, where D_a represents the embedding dimension for each audio segment:

$$E_a = \{a^1, a^2, a^3, \dots, a^K\}.$$
(3)

Linear Projectors. We use linear layers as the projectors to transform the temporal tokens $E_t \in \mathbb{R}^{T \times D_t}$, spatial tokens $E_s \in \mathbb{R}^{N \times D_s}$, and auditory tokens $E_a \in \mathbb{R}^{K \times D_a}$ to match the embedding dimension D_l of LLMs. The transform is denoted below, where W and b are weight matrices and bias vectors, respectively.

$$H_t = W_t E_t + b_t,$$

$$H_s = W_s E_s + b_s,$$

$$H_a = W_a E_a + b_a.$$

(4)

The final video tokens to the LLM are denoted as $H_v \in \mathbb{R}^{(T+N+K) \times D_l}$, where the first T tokens represent temporal tokens H_t , the next N tokens represent spatial tokens H_s , and the last K tokens represent auditory tokens H_a .

Large Language Model. We build upon the open-source Vicuna [16] as the foundation for our large language model, which is fine-tuned on LLaMA [72] with approximately 70,000 user-shared dialogues collected from ShareGPT. We combine Instruction tokens I with the video tokens H_v and feed them into Vicuna. This combination allows the model to generate a coherent textual response R that aligns with the given video, as illustrated below:

$$R = \text{LLM}(H_v, I). \tag{5}$$

3.2. Modality-Augmented Training

Video inherently contains both visual signals, audio signals, and audio-visual signals. We hereby propose a novel training paradigm, termed Modality-Augmented Training (MAT), to jointly train three modal types of samples (*i.e.*, visual-only, audio-only, and audio-visual joint samples) within a single batch. This paradigm allows our model to simultaneously consider multiple perspectives of video,

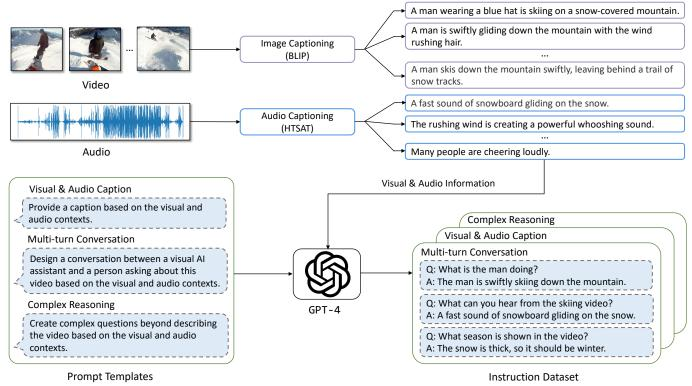


Figure 3. The framework of the GPT-assisted automated data curation. We utilize pre-trained visual and audio models to generate rich visual and audio contexts. We then design various prompt templates to generate high-quality instruction datasets, including visual & audio captions, multi-turn conversation, and complex reasoning.

System: X_{prompt}\n Human: X¹_{instruction}<VIS>\n Assistant: X¹_{response}\n Human: X²_{instruction}<AUD>\n Assistant: X²_{response}\n Human: X³_{instruction}<AUD_VIS>\n Assistant: X³_{response}\n

Figure 4. Multi-turn video instructions. X_{prompt} is the prompt template. $\langle VIS \rangle$, $\langle AUD \rangle$, and $\langle AUD_VIS \rangle$ are the modality-specific tokens for visual, audio, and audio-visual samples in videos. During the training stage, we activate the encoder and projector to extract embeddings according to the modality-specific token.

enabling a more comprehensive understanding of its content. Specifically, we incorporate a modality-specific token $\langle MOD \rangle \in \{\langle VIS \rangle, \langle AUD \rangle, \langle AUD \rangle VIS \rangle\}$ to denote the visual and audio content in the prompt, as shown in Fig. 4. This token will be replaced with the modal sample, and the appropriate encoder and projector will be activated to obtain the embeddings. For instance, given a vision-only instruction data, $\langle MOD \rangle$ is set as $\langle VIS \rangle$. When the model parses the input prompt, $\langle VIS \rangle$ will be replaced with the visual sample in the video, and the model will activate the visual encoder and projector to compute the visual embeddings. We set the audio embedding as None for the input so that the audio encoder and projector will not be updated during the backward propagation.

To comprehensively enhance the training effectiveness, we adopt a two-stage training approach. In the first stage, we meticulously curate general captions, including lengthy descriptions, for pre-training. In the second stage, we prepare detailed instructions that cover multi-turn conversations and complex reasoning for instruction fine-tuning.

3.3. GPT-Assisted Data Curation

In this section, we introduce a GPT-assisted data curation approach as illustrated in Fig. 3. We utilize pre-trained models [42, 56] to generate audio-visual textural contexts and design prompt templates to guide GPT-4 [59] in generating visual, audio, and audio-visual instruction. Detailed explanations of each component are shown below.

Visual & Audio Contexts. We leverage datasets, the ACAV100M [36] dataset and the VGGSound [12] dataset to curate video instructions from different modalities. The visual signals and audio signals are both available within one single video, which avoids the bias from different videos. Additionally, we augment the dataset by incorporating the WebVid2M [7] dataset for visual-only instructions and the WavCaps [56] dataset for audio-only instructions. For visual context, we use a pre-trained BLIP [42] model to extract frame captions, resulting in a set of frame

captions $V_c = \{v_c^1, v_c^2, ..., v_c^T\}$. For audio context, we use a pre-trained HTSAT [56] model to extract audio segment captions, resulting in a set of audio captions $A_c = \{a_c^1, a_c^2, ..., a_c^K\}$.

Prompt Templates. We design intricate prompt templates to guide instruction generation. The prompt template is divided into four sections: ROLE, REQUIREMENT, EXAMPLE, and CONTEXT. The ROLE section establishes GPT-4 as a video AI assistant. The REQUIREMENT section states our detailed conditions for different tasks. The EX-AMPLE section presents a specific question-answer pair to demonstrate the desired style and format of the generated responses. The CONTEXT section accepts the textural contexts as the inputs. We thereby input visual textual contexts V_c and audio textual contexts A_c into prompts to GPT-4 [59] to generate various high-quality datasets. The details and examples of prompt templates can be found in the supplementary material.

Instruction Datasets. By setting the REQUIREMENT section in the prompt template, our instruction dataset consists of diverse tasks as follows:

- Audio-visual caption. It describes spatial and temporal relationships of objects in video, and auditory cues in audio, which empowers the model to capture general visual and audio knowledge.
- Multi-turn Conversation. This involves iterative audiovisual interactions between the person and the assistant and consists of multi-level and multi-granularity details, which empowers the model with fine-grained understanding and instruction-following.
- **Complex Reasoning.** This surpasses simple factual responses and engages in higher-level reasoning, such as sentimental inferring, which empowers the model with the capability of reasoning.

4. Experiments

In this section, we first introduce the experimental setups and implementation details. We then describe the downstream tasks that our method is evaluated on and report strong results and ablation studies.

4.1. Experimental Setup

Model Settings. We build the visual encoder with ViT-L/14 [18], which is a transformer-based model comprised of 24 layers of blocks, with a patch size of 14. We initialize it from the pre-trained CLIP [63] version via contrastive learning. Similarly, we build the audio encoder with HT-SAT [14], which is also a transformer-based model with 4 groups of swin transformer blocks [50]. We initialize it from the pre-trained CLAP [78] via contrastive learning. We use fully connected layers as linear projectors to convert spatial, temporal, and audio tokens to the LLM with a dimension of 4096. We build our LLM with Vicuna-7B [16], which is an effective chat version that has been fine-tuned on LLaMA [72].

Training Datasets. We curate 260k video instruction data including 100k captions and 160k instructions. We also use 650k image data from LLaVA, and 770k video data from Valley to enhance the shared spatio-temporal perception and reasoning capacity.

Implementation Details. We resize videos to the resolution of 224×224 and uniformly sample 32 frames during training. We evenly divide audio signals into 4 segments and sample each segment at a sampling rate of 48Khz. We treat images as 1-frame videos so that we can jointly train images and videos in a unified manner. We adopt FlashAttention [17] and ZeRO [65] for efficient training. We use the AdamW optimizer [51] with $\beta = (0.9, 0.98)$. A cosine annealing learning rate schedule is applied with a warmup ratio of 0.03. The training is conducted on 8×A100 GPUs with 80GB GPU memory. During the pre-training stage, we freeze the encoders and LLM and only train the linear projectors. The learning rate is set to 2e-3. We use a total batch size of 256 and set the training epoch of 3, taking approximately 16 GPU hours. During the instruction fine-tuning stage, we only freeze the encoders and jointly train the linear projectors and LLM. The learning rate is set to 2e-5. We use a total batch size of 128 and set the training epoch of 1, taking approximately 10 GPU hours.

4.2. Results

Downstream Tasks and Datasets We explore our method on 6 video understanding tasks, covering video questionanswering (QA) and audio-visual question-answering (QA). We also evaluate our method on 2 audio captioning (AC) tasks to demonstrate the generalization of audio understanding. Unless stated otherwise, we report top-1 accuracy [55] on QA tasks and CIDEr [73] & SPIDEr [49] on AC tasks, respectively.

- Video QA. We evaluate video QA tasks in an open-ended manner, covering 3 public datasets: MSVD-QA [11], MSRVTT-QA [80], and ActivityNet-QA [10].
- Audio-visual QA. We evaluate audio-visual QA tasks in an open-ended manner, covering 3 public datasets: AVSD [2], AVSSD [12], and MUSIC-AVQA [41].
- Audio Captioning. We evaluate AC tasks on 2 public datasets: ClothoV1 [19] and AudioCaps [35].

Video QA. Tab. 1 shows the video QA results on the MSRVTT, MSVD, and ActivityNet datasets, where the average video durations are 10s, 15s, and 180s, respectively. This allows for a comprehensive evaluation of short-term and long-term spatio-temporal understanding. The results

Method	# PT Datasets	# PT Pairs	Modality	MSRVTT-QA	MSVD-QA	ActivityNet-QA
w/o LLM, PT+FT						
QueST [34]	_	_	V	34.6	34.6	-
ClipBERT [37]	VG, COCO	5.6M	V	37.4	_	-
JustAsk [82]	HTVQA	69M	V	41.5	46.3	38.9
GIT [75]	CC, VG, SBU, COCO	20M	V	42.7	55.1	-
MERLOT [85]	YT	180M	V	43.1	_	41.4
Singularity [38]	CC, WV	17M	V	43.5	_	43.1
Clover [32]	CC, WV	5.5M	V	43.9	51.9	_
VIOLET [22]	CC, WV, YT	185.5M	V	44.5	54.7	_
LAVENDER [46]	CC, WV, VG, SBU, COCO	30M	V	45.0	56.6	-
VideoCoCa [81]	HT, VCC	140M	V	46.0	56.9	_
VALOR [15]	CC, WV, VAL	6.5M	V, A	46.7	56.4	44.8
All-in-one [74]	WV, HT	122.5M	V	46.8	48.3	40.0
FrozenBiLM [83]	WV	10 M	V	47.0	54.8	43.2
InterVideo [77]	WV, HT, LAION	147M	V	47.1	55.5	-
w LLM, PT+SFT						
LLaMA-Adapter [23]	CC, COCO	0.6M	V	43.8	54.9	34.2
VideoChat [44]	CC, WV, VG, SBU, COCO	25M	V	45.0	56.3	26.5
Video-ChatGPT [55]	CC, AN, COCO,	0.85M	V	49.3	64.9	35.2
Valley [53]	CC, WV, COCO	1.5M	V	45.7	65.4	42.9
Video-LLaMA [86]	CC, WV, COCO	2.8M	V, A	29.6	51.6	12.4
PandaGPT [69]	CC, SBU, COCO, LAION	128M	V, A	23.7	46.7	11.2
MacawLLM [54]	COCO, AVSD	0.3M	V, A	25.5	42.1	14.5
Ours	CC, WV, VS, WC, ACAV, COCO	1.6M	V, A	53.7 _{+4.4}	67.3 _{+1.9}	$47.2_{+2.4}$

Table 1. Comparison with state-of-the-art methods on 3 open-ended video QA benchmarks. **# PT Pairs**: number of pairs for pre-training. **# Modality**: modalities that the model can handle, where V for video and A for audio. CC, WV, HT, VS, WC, ACAV, VAL, VCC are short for C C14M [67], WebVid [7], HowTo100M [57], VGGSound [12], WavCaps [56], ACAV100M [36], VALOR1M [15], and VideoCC3M [58], respectively.

Method	AVSD	AVSSD	MUSIC-QA
Video-LLaMA [86]	36.7	40.8	36.6
PandaGPT [69]	26.1	32.7	33.7
McawLLM [54]	34.3	36.1	31.8
Ours (video & audio)	52.6	47.6	45.2

Table 2. Comparison with existing LLM-based methods on 3 open-ended audio-visual QA benchmarks.

Mathad	Clot	hoV1	Audi	AudioCaps		
Method	CIDEr	SPIDEr	CIDEr	SPIDEr		
Video-LLaMA [86]	24.5	15.2	27.6	17.8		
PandaGPT [69]	21.5	13.4	29.1	19.6		
McawLLM [54]	26.1	17.7	33.3	21.4		
Ours (audio-only)	29.6	19.7	35.4	24.1		

Table 3. Comparison with existing LLM-based methods on 2 audio captioning benchmarks.

demonstrate that our method surpasses both prior non-LLM-based works and LLM-based works across all the datasets by a large margin.

Compared to the prior non-LLM-based works, we observe that our method brings a +6.6% accuracy on MSRVTT-QA, a +10.4% accuracy on MSVD-QA, and a +2.4% accuracy on ActivityNet-QA. From the significant improvements, we can find that our method, which fine-

6

tunes LLM on a small amount of instruction data (\sim 1M), efficiently achieves better performance than the non-LLMbased works that pre-training with the large-scale dataset (\sim 100M). We analyze that our method leverages the CLIP-L/14, which has been pre-trained on a massive dataset of 400M image-text pairs, as the visual encoder. The visual embeddings obtained from this encoder have been effectively aligned with the textual embedding space. Therefore, we can align videos with LLM using a relatively small amount of instruction dataset, harnessing the powerful instruction-following capability of LLMs for effective video comprehension.

Compared to the prior LLM-based works that support video-only input and audio-visual input, our method consistently brings a +4.4% accuracy on MSRVTT-QA, a +1.9% accuracy on MSVD-QA, and a +2.4% accuracy on ActivityNet-QA. From the significant improvements, we can find that the proposed modality-augmented training mechanism, which jointly optimizes diverse modality samples in the same video can significantly enhance video alignment with LLMs compared to works (*e.g.*, Valley and Video-ChatGPT) that focus on visual-only samples. Moreover, we find that the high-quality video instruction dataset plays a crucial role. For example, PandaGPT only uses the image instruction dataset to optimize the ImageBind, while

Method	MSVD-QA	MSRVTT-QA	ActivityNet-QA
PT1	64.4	50.2	44.7
PT2	65.9	51.5	45.6
MAT	67.3	53.7	47.2

Table 4. Ablation experiments on the training strategy. We report comparison results between modality-augmented training (MAT) versus the plain training of two versions: **PT1** and **PT2**.

Video-LLaMA leverages the video caption dataset during pre-training, yet still relies on the image instruction dataset during instruction fine-tuning, resulting in the loss of temporal information and sub-optimal outcomes.

Audio-Visual QA. Tab. 2 shows the audio-visual QA results on the AVSD, AVSSD, and MUSIC-QA. We find that PandaGPT and Video-LLaMA use ImageBind as the audio encoder to optimize visual and audio alignment with LLMs in cases where there is a lack of audio instruction dataset, inherently losing audio alignment. MacawLLM uses a stronger Whisper as the audio encoder while using video and audio instruction data from different videos to optimize visual and audio branches separately, which is insufficient in cross-modality alignment within the same video. Compared to the prior LLM-based works, our method performs modality-augmented training on the dataset with audiovisual instructions which has an advancing cross-modality understanding within videos. The results show that our method surpasses them by a large margin with a +15.9%accuracy on AVSD, a +6.8% accuracy on AVSSD, and a +8.6% accuracy on MUSIC-QA.

Audio Captioning. While our method primarily focuses on video understanding, our method also supports audioonly input during the inference stage, enabling us to handle various audio tasks. We conduct experiments on audio captioning tasks, including ClothoV1 and AudioCaps. Prior works such as Video-LLaMA and PandaGPT often struggle with audio alignment, mainly due to the lack of corresponding instructions. We leverage the curated audio instructions provided by WavCaps, leading to comparable audio instruction-following capability. The experimental results in Tab. 3 show that our method performs consistent advantages over prior works by a +3.5% CIDEr on ClothoV1 and a +2.1% CIDEr on AudioCaps, which demonstrates the potential of our method in the audio domain.

4.3. Ablation Studies

In this section, we investigate the effects of various design choices including modality, architecture, and data. By default, we use ViT/L-14 as a visual encoder, HTSAT as an audio encoder, and Vicuna as the LLM, respectively. The video is sampled with 32 frames and 4 audio segments during training and inference.

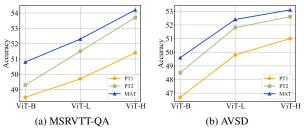


Figure 5. Ablation experiments on various visual encoders. We report results on MSRVTT-QA and AVSD with ViT-B/16, ViT-L/14 and ViT-H/14.

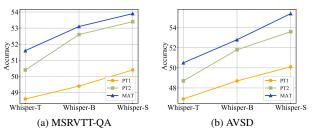


Figure 6. Ablation experiments on various audio encoders. We report results on MSRVTT-QA and AVSD with Whisper-Tiny, Whisper-Base, and Whisper-Small.

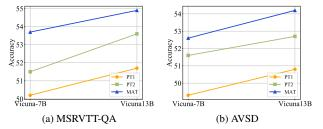


Figure 7. Ablation experiments on LLMs. We report results on MSRVTT-QA and AVSD with Vicuna-7B and Vicuna-13B.

Training Strategy. To evaluate the effectiveness of MAT, we conduct ablation experiments on the video QA tasks, including MSVD-QA, MSRVTT-QA, and ActivityNet-QA, using both visual and audio modalities from videos as input. We compare MAT with two versions of plain training: PT1 involves first joint training on the visual and audio branches with audio-visual data, and then separately training the visual/audio branch using visual/audio data, and PT2 involves first separate training on the visual/audio branch using using branch using branch using using branch using using branch using using branch using branch using using branch using branch using using bran

Tab. 4 shows the results, where our MAT brings a +1.4% on MSVD-QA, + 2.2% MSRVTT-QA, and +1.6% ActivityNet-QA than PT. Performance improvement indicates that our MAT can enhance multimodal video understanding compared to PT. Additionally, we observe that PT1 performs the worst. This is attributed to separate training on visual and audio branches, leading to bias in cross-modal alignment. Therefore, training with a mixture of modal samples achieves better cross-modal alignment in videos.

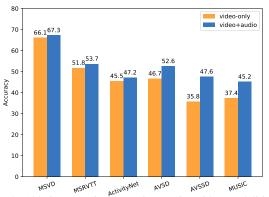


Figure 8. Ablation experiments on integrating video modalities for video understanding. We report the comparison results on video QA and audio-visual QA between joint audio-visual modalities versus only the visual modality.

We also report the comparative results on MSRVTT-QA [80] and AVSD [2] across visual encoders, audio encoders, and large language models (LLMs) of diverse scales. For visual encoders, we select ViT-B/16, ViT-L/14, and ViT-H/14. Considering that CLAP has only one size of HTSAT for audio encoders, we select Whisper [64] with Tiny, Base, and Small. For LLMs, we select Vicuna-7B and Vicuna-13B. As shown from Fig. 11 to Fig. 13, Modality-Augmented Training (MAT) consistently outperforms the non-end-to-end single-modality Plain Training (PT) across various model architectures, indicating that MAT is not dependent on the specific network structure and possesses a strong generalizability.

Modality Integration. Both visual and audio modalities contribute significantly to videos. To evaluate whether our method integrates visual and audio modalities to enhance the video understanding capability of LLMs. We conduct ablation experiments on video QA and audio-visual QA to show the necessity of joint audio-visual learning in video understanding. As illustrated in Fig. 14, integrating both visual and auditory modalities, instead of relying on a single modality, consistently enhances performance across various video understanding benchmarks. These results highlight the importance of integrating visual elements and audio information within videos to provide a richer and more detailed understanding for video content. Our MAT with the well-curated audio-visual instruction dataset, captures the interactions and complementary information between different modalities, thereby enhancing the model's ability to interpret videos.

Size of Model Architecture. The size of the model architecture is a pivotal factor in influencing performance. In our method, we employ ViT-L/14 from CLIP, HTSAT from CLAP, and Vicuna-7B from LLaMA as the visual encoder, audio encoder, and LLMs, respectively. We conduct ablation experiments across various scales of the visual encoder, audio encoder, and LLMs components.

Vis Enc	MSVD-QA	MSRVTT-QA	ActivityNet-QA
ViT-B/16	65.7	51.4	45.9
ViT-L/14	67.3	53.7	47.2
ViT-H/14	67.5	54.2	47.5

Table 5. Ablation experiments on scaling visual encoders. We report the comparisons among ViT-B/16, ViT-L/14, and ViT-H/14.

Aud Enc	MSVD-QA	MSRVTT-QA	ActivityNet-QA
Whisper-Tiny	66.5	51.6	46.2
Whisper-Base	67.7	53.1	47.4
Whisper-Small	68.1	53.9	47.6

Table 6. Ablation experiments on scaling audio encoders. We report comparisons among Whisper-Tiny, Base, and Small.

LLM	MSVD-QA	MSRVTT-QA	ActivityNet-QA
Vicuna-7B	67.3	53.7	47.2
Vicuna-13B	68.0	54.9	48.6

Table 7. Ablation experiments on scaling LLMs. We report comparisons between Vicuna-7B and Vicuna-13B.

Methods	Correct	Detail	Context	Temporal	Consistency
LLaMA-Adapter	2.03	2.32	2.30	1.98	2.15
Video-LLaMA	1.96	2.18	2.16	1.82	1.79
VideoChat	2.23	2.50	2.53	1.94	2.24
Video-ChatGPT	2.40	2.52	2.62	1.98	2.37
Valley	2.43	2.13	2.86	2.04	2.45
Ours	2.56	2.47	2.93	2.17	2.51

Table 8. GPT-based evaluation on multiple dimensions for video understanding. We follow Video-ChatGPT to report score results $(1\sim5)$ on correct, detail, context, temporal, and consistency.

As shown from Tab. 5 to Tab. 7, we observe that increasing the size of the multimodal encoders and LLM backbone leads to performance improvements. The ablation experiments on model size also suggest that combining the powerful multimodal encoder with fine-grained representation capability and LLM with strong reasoning ability can achieve excellent performance.

Compare on Multiple Dimensions. The default evaluation focuses on a single dimension (accuracy). To fully evaluate the effectiveness of our method, we follow Video-ChatGPT and use GPT-4 to score $(1\sim5)$ across multiple dimensions: Correctness of Information (Correct), Detail Orientation (Detail), Contextual Understanding (Context), Temporal Understanding (Temporal), and Consistency. The results in Tab. 12 demonstrate that our method shows significant improvement over previous work, proving the efficacy of our method.

Length of Sequence. In videos, each frame captures instantaneous visual information, while audio segments contain instantaneous sound information. Therefore, more video frames and audio segments can provide more de-

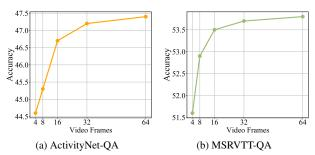


Figure 9. Ablation experiments on lengths of video frames. We report results on video frames of length 4, 8, 16, 32, and 64.

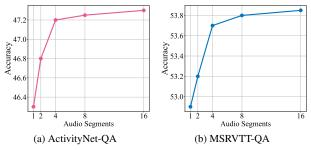


Figure 10. Ablation experiments on lengths of audio segments. We report results on audio segments of length 1, 2, 4, 8, and 16.

tails and contextual information, thereby assisting LLM in a more comprehensive understanding of video content. By default, we use 32 video frames and 4 audio segments. We conduct ablation experiments to explore the effect of the sequence length of video frames and audio segments. In the ablation of video frames, we experiment with various lengths in $\{4,8,16,32,64\}$. In the ablation of audio segments, we experiment with various lengths in $\{1,2,4,8,16\}$.

Fig. 9 and Fig. 10 show the results on the video QA tasks with different average video durations, including MSRVTT-QA (15s) and ActivityNet-QA (180s). The accuracy curve demonstrates that increasing the sequence length does improve the model's performance. However, as the sequence length increases, the rate of performance improvement gradually diminishes. This suggests that longer sequences provide more information, but the redundancy in the video limits the extent to which performance can be further enhanced. Future research can explore the module to strike a balance between obtaining sufficient information from longer video sequences and reducing the computational burden caused by redundant data. This will enable LLM to efficiently focus on key video frames and audio segments.

Tuning Parameters The default configuration in our experiment is full tuning. This method requires a lot of training resources. Recent works explore freezing the model parameters and employing Low-Rank Adaptation (LoRA [31]) to learn additional parameters for model fusion. We also compared LoRA with full tuning. The results in Tab. 11 show that LoRA can achieve comparable results

with fewer GPU resources. However, there is still a gap compared to full tuning. We analyze that the limited number of parameters in LoRA may not be sufficient to store visual and audio information. Further research could investigate how to jointly train the visual encoder, audio encoder, and LLM with LoRA.

Tuning Params	MSVD-QA	MSRVTT-QA	ActivityNet-QA
LoRA	62.8	47.5	44.1
Full Tuning	67.3	53.7	47.2

Table 9. Ablation experiments on the tuning parameters. We report results on video QA tasks between LoRA and full tuning.

5. Conclusion

This paper introduces Audio-Visual LLM, a multimodal framework that empowers LLM with video instruction-following capability. The modality-augmented training plays a crucial role in enabling end-to-end joint training with video data across different modalities, including visual-only, audio-only, and audio-visual formats. Additionally, we present a high-quality video instruction dataset derived from GPT-4, which enables our model to effectively process a wide range of task-oriented video instructions, spanning from multi-turn conversations and audio-visual narratives to complex reasoning tasks. Extensive experiments demonstrate the impressive performance of Audio-Visual LLM across diverse video understanding tasks.

Supplementary Material

A. Datasets

We provide a detailed introduction to the structure of the prompt templates, where Fig. 15 presents the multi-turn conversations, Fig. 16 presents the complex reasoning, and Fig. 17 presents the detailed audio-visual descriptions.

The prompt template is structured to include ROLE, RE-QUIREMENT, EXAMPLE, and CONTEXT. The ROLE defines the task for GPT-4, and the REQUIREMENT outlines the specific criteria for instruction generation. The EXAMPLE provides a prototypical sample for GPT-4's reference. In the CONTEXT, <VC> and <AC> are substituted with the provided visual and audio captions. This approach enables converting video content into textural descriptions that GPT-4 can understand, facilitating the generation of instructive video data. As shown in Tab. 10, we produce 260k instruction data pairs from audio, visual, and audio-visual samples, encompassing 100k detailed audio-visual descriptions, 120k multi-turn conversations, and 40k complex reasoning.

Instruction Type	Audio	Visual	Aud-Vis	Total
Multi-Turn Conversation	20	60	40	120
Detailed Description	20	50	30	100
Complex Reasoning	5	20	15	40

Table 10. The data distribution of the instruction dataset. We generate various instruction types including multi-turn conversations, detailed descriptions, and complex reasoning. We also cover various video data types, including audio, visual, and audio-visual samples.

B. Additional Experiments

B.1. Effect of Modality-Augmented Training

The default model architecture configurations are ViT-L/14 (CLIP [63]), HTSAT (CLAP [78]), Vicuna-7B (LLaMA [72]). We conduct additional experiments on video QA and audio-visual QA to verify the effectiveness of our Modality-Augmented Training (MAT) across visual encoders, audio encoders, and large language models (LLMs) of diverse scales. For visual encoders, we select ViT-B/16, ViT-L/14, and ViT-H/14. Considering that CLAP has only one size of HTSAT for audio encoders, we select Whisper [64] with Tiny, Base, and Small. For LLMs, we select Vicuna-7B and Vicuna-13B.

We report the comparative results on MSRVTT-QA [80] and AVSD [2]. As shown from Fig. 11 to Fig. 13, Modality-Augmented Training (MAT) consistently outperforms the non-end-to-end single-modality Plain Training (PT) across various model architectures, indicating that the joint learning of visual and audio modalities indeed helps the model to understand videos comprehensively. Moreover. our MAT is not dependent on the specific network structure and possesses a strong generalizability.

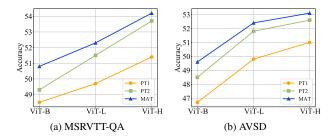


Figure 11. Ablation experiments on various visual encoders. We report results on MSRVTT-QA and AVSD with ViT-B/16, ViT-L/14 and ViT-H/14.

B.2. Effect of Modality Integration

We conduct additional experiments on video QA and audiovisual QA to show the necessity of joint audio-visual learning in video understanding. As illustrated in Fig. 14, inte-

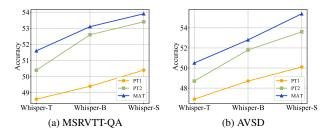


Figure 12. Ablation experiments on various audio encoders. We report results on MSRVTT-QA and AVSD with Whisper-Tiny, Whisper-Base, and Whisper-Small.

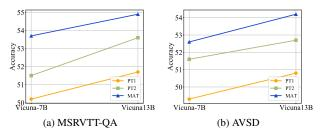


Figure 13. Ablation experiments on various LLMs. We report results on MSRVTT-QA and AVSD with Vicuna-7B and Vicuna-13B.

grating both visual and auditory modalities, instead of relying on a single modality, consistently enhances performance across various video understanding benchmarks. These results highlight the importance of integrating visual elements and audio information within videos to provide a richer and more detailed understanding for video content. Our MAT with the well-curated audio-visual instruction dataset, captures the interactions and complementary information between different modalities, thereby enhancing the model's ability to interpret videos.

B.3. Tuning Parameters

The default configuration in our experiment is full tuning. This method requires a lot of training resources. Recent works explore freezing the model parameters and employing Low-Rank Adaptation (LoRA [31]) to learn additional parameters for model fusion. We also compared LoRA with full tuning. The results in Tab. 11 show that LoRA can achieve comparable results with fewer GPU resources. However, there is still a gap compared to full tuning. We analyze that the limited number of parameters in LoRA may not be sufficient to store visual and audio information. Further research could investigate how to jointly train the visual encoder, audio encoder, and LLM with LoRA.

B.4. Compare on Multiple Dimensions

The default evaluation focuses on a single dimension (accuracy). To fully evaluate the effectiveness of our method,

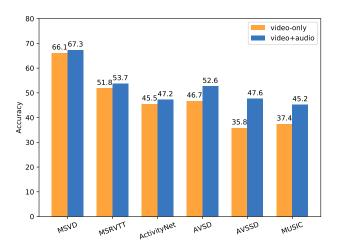


Figure 14. Ablation experiments on the integration of video modalities for video understanding. We report the comparison results on video QA and audio-visual QA between joint audio-visual modalities versus only the visual modality.

Tuning Params	MSVD-QA	MSRVTT-QA	ActivityNet-QA
LoRA	62.8	47.5	44.1
Full Tuning	67.3	53.7	47.2

Table 11. Ablation experiments on the tuning parameters. We report results on video QA tasks between LoRA and full tuning.

we follow Video-ChatGPT and use GPT-4 to score $(1 \sim 5)$ across multiple dimensions: Correctness of Information (Correct), Detail Orientation (Detail), Contextual Understanding (Context), Temporal Understanding (Temporal), and Consistency. The results in Tab. 12 demonstrate that our method shows significant improvement over previous work, proving the efficacy of our method.

Methods	Correct	Detail	Context	Temporal	Consistency
LLaMA-Adapter	2.03	2.32	2.30	1.98	2.15
Video-LLaMA	1.96	2.18	2.16	1.82	1.79
VideoChat	2.23	2.50	2.53	1.94	2.24
Video-ChatGPT	2.40	2.52	2.62	1.98	2.37
Valley	2.43	2.13	2.86	2.04	2.45
Ours	2.56	2.47	2.93	2.17	2.51

Table 12. GPT-based evaluation on multiple dimensions for video understanding. We follow Video-ChatGPT to report score results $(1\sim5)$ on correct, detail, context, temporal, and consistency.

ROLE

You are a AI assistant that can see and hear videos. Please design a question-answer conversation about this video based on the visual captions and audio captions.

REQUIREMENT

- 1. Pretend to see and hear the video: The questions and answers must be in a tone that you are seeing and hearing the video. Do not generate an answer: "According to the description..., Based on the video description....".
- **2.** Ask diverse questions: based on the visual and audio caption, asking diverse questions and give corresponding answers as you are seeing and hearing the video, including:
 - 2.1 visual: appearance of object, what is the object doing, where the location of object etc.
 - 2.2 audio: is the audio clear and audible, what is the sound like, How is the audio quality etc.
 - 2.3 audio-visual: where does the sound in the video come from, Does the audio match the video content etc.
- 3. Only include questions that have definite answers: one can watch and listen the content in the video that the question asks about and can answer confidently.

EXAMPLE

Visual captions: A person cutting wood with an electric chainsaw. A man is wearing protective gear outdoors in dense vegetation.

Audio captions: The source of the audio in this picture can be identified as chainsawing trees.

Question: What is the gender of the person?

Answer: From the video, he is a strong man.

Question: What is the person doing in the video?

Answer: The person in the video is cutting wood with the electric chainsaw.

Question: What is the location of the video?

Answer: The location in the video appears to be an outdoor setting, likely where trees are being cut.

Question: What is the sound in the video like?

Answer: The sound in the video is loud and mechanical, resembling the noise produced by an electric chainsaw.

Question: What can you hear from the video?

Answer: From the video, you can hear the sound of chainsawing trees, which is produced by the electric chainsaw.

Question: Where does the sound in the video come from?

Answer: The sound in the video comes from the chainsawing of trees. It originates from the electric chainsaw being used by the person.

CONTEXT

Visual captions: <VC> Audio captions: <AC>

Figure 15. Prompt template for multi-turn conversations.

ROLE

You are a AI assistant that can see and hear videos. Please engage in complex reasoning beyond simply describing the video content based on the visual captions and audio captions.

REQUIREMENT

- **1. Pretend to see and hear the video**: The complex reasoning must be in a tone that you are seeing and hearing the video. Do not generate an answer: "According to the description..., Based on the video description....".
- **2.** Reasoning based on understanding: Based on the visual captions and audio captions, one should first understanding, then reasoning, including:
 - 2.1 visual: the level of proficiency from the actions, the emotions from the facial expressions etc.

2.2 audio: the emotions from the volume, the level of proficiency from the speed of speech etc.

- 2.3 audio-visual: the intensity of the action from the volume, why someone make the voice etc.
- **3.** Do not reasoning beyond the provided captions: only reasoning information that is closely related to the facts, and avoid excessive speculation.

EXAMPLE

Visual captions: A person cutting wood with an electric chainsaw. A man is wearing protective gear outdoors in dense vegetation.

Audio captions: The source of the audio in this picture can be identified as chainsawing trees.

Question: Why might the person be wearing protective gear while using the chainsaw?

Answer: The individual is likely to ensure safety from potential hazards such as flying debris, the chainsaw's sharp blades Question: How about the person's experience or skill level with the chainsaw?

Answer: The person is experienced or skilled with the chainsaw, as the diligent operation and the significant power used implying confidence and control.

Question: What can we infer about the thickness or hardness of the wood being cut?

Answer: Based on the strong and forceful sound of the chainsaw, the wood is likely thick or hard, requiring the chainsaw to be used with significant power to cut through it effectively.

Question: What can we infer about the likely duration or scale of the woodcutting task?

Answer: The woodcutting task might be substantial and possibly time-consuming, as it is being done with diligence in a setting that suggests a plentiful amount of trees to work with.

Question: What might be the purpose of cutting the wood?

Answer: Considering the setting is in a forest or garden with an array of trees, the purpose of cutting the wood could be for forest management, clearing land, gathering firewood, or for a landscaping project,

CONTEXT

Visual captions: <VC> Audio captions: <AC>

Figure 16. Prompt template for complex reasoning.

ROLE

You are a AI assistant that can see and hear videos. Please provide a detailed description of the video based on the visual captions and audio captions.

REQUIREMENT

- 1. Pretend to see and hear the video: The detailed description must be in a tone that you are seeing and hearing the video. Do not generate an description: "According to the description..., Based on the video description....".
- Generate detailed audio-visual caption: include the following aspects about visual and audio caption if actually exists:
 2.1 visual: appearance of object, what is the object doing, where the location of object etc.
 2.2 audio: is the audio clear and audible, what is the sound like, How is the audio quality etc.
- 2.3 audio-visual: where does the sound in the video come from, Does the audio match the video content etc.
- 3. Do not generate beyond the provided sentences: Only generate highly sentences-related description, not irrelevant associations.

EXAMPLE

Visual captions: A person cutting wood with an electric chainsaw. A man is wearing protective gear outdoors in dense vegetation. **Audio captions:** The source of the audio in this picture can be identified as chainsawing trees.

Detail description: A man clad in protective gear, diligently operating an electric chainsaw to cut wood outdoors, possibly within a forest or a garden setting. Surrounded by an array of trees and natural scenery, there is also a distinct and loud chainsaw noise audible, stemming from the person in the video who is actively splitting wood. The strong and forceful sound indicates that the chainsaw is being used with significant power to slice through the timber.

CONTEXT

Visual captions: <VC> Audio captions: <AC>

Figure 17. Prompt template for audio-visual description.

References

- Hassan Akbari, Liangzhe Yuan, Rui Qian, Wei-Hong Chuang, Shih-Fu Chang, Yin Cui, and Boqing Gong. VATT: transformers for multimodal self-supervised learning from raw video, audio and text. In *NIPS*, pages 24206–24221, 2021. 2
- [2] Huda Alamri, Vincent Cartillier, Abhishek Das, Jue Wang, Anoop Cherian, Irfan Essa, Dhruv Batra, Tim K Marks, Chiori Hori, Peter Anderson, et al. Audio visual scene-aware dialog. In *CVPR*, pages 7558–7567, 2019. 5, 8, 10
- [3] Jean-Baptiste Alayrac, Jeff Donahue, Pauline Luc, Antoine Miech, Iain Barr, Yana Hasson, Karel Lenc, Arthur Mensch, Katherine Millican, Malcolm Reynolds, et al. Flamingo: a visual language model for few-shot learning. *NeurIPS*, 35: 23716–23736, 2022. 1
- [4] Rohan Anil, Andrew M Dai, Orhan Firat, Melvin Johnson, Dmitry Lepikhin, Alexandre Passos, Siamak Shakeri, Emanuel Taropa, Paige Bailey, Zhifeng Chen, et al. Palm 2 technical report. arXiv preprint arXiv:2305.10403, 2023. 1
- [5] Anurag Arnab, Mostafa Dehghani, Georg Heigold, Chen Sun, Mario Lučić, and Cordelia Schmid. Vivit: A video vision transformer. In *ICCV*, pages 6836–6846, 2021. 2
- [6] Jinze Bai, Shuai Bai, Shusheng Yang, Shijie Wang, Sinan Tan, Peng Wang, Junyang Lin, Chang Zhou, and Jingren Zhou. Qwen-vl: A frontier large vision-language model with versatile abilities. arXiv preprint arXiv:2308.12966, 2023. 1
- [7] Max Bain, Arsha Nagrani, Gül Varol, and Andrew Zisserman. Frozen in time: A joint video and image encoder for end-to-end retrieval. In *ICCV*, pages 1728–1738, 2021. 2, 4, 6
- [8] Gedas Bertasius, Heng Wang, and Lorenzo Torresani. Is space-time attention all you need for video understanding? In *ICML*, page 4, 2021. 2
- [9] Tom Brown, Benjamin Mann, Nick Ryder, Melanie Subbiah, Jared D Kaplan, Prafulla Dhariwal, Arvind Neelakantan, Pranav Shyam, Girish Sastry, Amanda Askell, et al. Language models are few-shot learners. *NeurIPS*, 33:1877– 1901, 2020. 1, 2
- [10] Fabian Caba Heilbron, Victor Escorcia, Bernard Ghanem, and Juan Carlos Niebles. Activitynet: A large-scale video benchmark for human activity understanding. In *CVPR*, pages 961–970, 2015. 5
- [11] David Chen and William B Dolan. Collecting highly parallel data for paraphrase evaluation. In ACL, pages 190–200, 2011. 5
- [12] Honglie Chen, Weidi Xie, Andrea Vedaldi, and Andrew Zisserman. Vggsound: A large-scale audio-visual dataset. In *ICASSP*, pages 721–725. IEEE, 2020. 4, 5, 6
- [13] Jiawei Chen and Chiu Man Ho. Mm-vit: Multi-modal video transformer for compressed video action recognition. In WACV, pages 1910–1921, 2022. 2
- [14] Ke Chen, Xingjian Du, Bilei Zhu, Zejun Ma, Taylor Berg-Kirkpatrick, and Shlomo Dubnov. Hts-at: A hierarchical token-semantic audio transformer for sound classification and detection. In *ICASSP*, pages 646–650. IEEE, 2022. 5
- [15] Sihan Chen, Xingjian He, Longteng Guo, Xinxin Zhu, Weining Wang, Jinhui Tang, and Jing Liu. Valor: Vision-audio-

language omni-perception pretraining model and dataset. arXiv preprint arXiv:2304.08345, 2023. 2, 6

- [16] Wei-Lin Chiang, Zhuohan Li, Zi Lin, Ying Sheng, Zhanghao Wu, Hao Zhang, Lianmin Zheng, Siyuan Zhuang, Yonghao Zhuang, Joseph E. Gonzalez, Ion Stoica, and Eric P. Xing. Vicuna: An open-source chatbot impressing gpt-4 with 90%* chatgpt quality, 2023. 3, 5
- [17] Tri Dao, Dan Fu, Stefano Ermon, Atri Rudra, and Christopher Ré. Flashattention: Fast and memory-efficient exact attention with io-awareness. *NeurIPS*, 35:16344–16359, 2022.
 5
- [18] Alexey Dosovitskiy, Lucas Beyer, Alexander Kolesnikov, Dirk Weissenborn, Xiaohua Zhai, Thomas Unterthiner, Mostafa Dehghani, Matthias Minderer, Georg Heigold, Sylvain Gelly, Jakob Uszkoreit, and Neil Houlsby. An image is worth 16x16 words: Transformers for image recognition at scale. In *ICLR*, 2021. 5
- [19] Konstantinos Drossos, Samuel Lipping, and Tuomas Virtanen. Clotho: An audio captioning dataset. In *ICASSP*, pages 736–740. IEEE, 2020. 5
- [20] Zhengxiao Du, Yujie Qian, Xiao Liu, Ming Ding, Jiezhong Qiu, Zhilin Yang, and Jie Tang. Glm: General language model pretraining with autoregressive blank infilling. In ACL, pages 320–335, 2022. 1
- [21] Christoph Feichtenhofer, Yanghao Li, Kaiming He, et al. Masked autoencoders as spatiotemporal learners. *NeurIPS*, 35:35946–35958, 2022. 2
- [22] Tsu-Jui Fu, Linjie Li, Zhe Gan, Kevin Lin, William Yang Wang, Lijuan Wang, and Zicheng Liu. Violet: End-to-end video-language transformers with masked visual-token modeling. arXiv preprint arXiv:2111.12681, 2021. 2, 6
- [23] Peng Gao, Jiaming Han, Renrui Zhang, Ziyi Lin, Shijie Geng, Aojun Zhou, Wei Zhang, Pan Lu, Conghui He, Xiangyu Yue, et al. Llama-adapter v2: Parameter-efficient visual instruction model. arXiv preprint arXiv:2304.15010, 2023. 6
- [24] Yuying Ge, Yixiao Ge, Xihui Liu, Jinpeng Wang, Jianping Wu, Ying Shan, Xiaohu Qie, and Ping Luo. Miles: Visual bert pre-training with injected language semantics for videotext retrieval. In *ECCV*, pages 691–708. Springer, 2022. 2
- [25] Mariana-Iuliana Georgescu, Eduardo Fonseca, Radu Tudor Ionescu, Mario Lucic, Cordelia Schmid, and Anurag Arnab. Audiovisual masked autoencoders. In *ICCV*, pages 16144– 16154, 2023. 2
- [26] Rohit Girdhar, Alaaeldin El-Nouby, Zhuang Liu, Mannat Singh, Kalyan Vasudev Alwala, Armand Joulin, and Ishan Misra. Imagebind: One embedding space to bind them all. In *CVPR*, pages 15180–15190, 2023. 1, 2
- [27] Rohit Girdhar, Alaaeldin El-Nouby, Mannat Singh, Kalyan Vasudev Alwala, Armand Joulin, and Ishan Misra. Omnimae: Single model masked pretraining on images and videos. In CVPR, pages 10406–10417, 2023. 2
- [28] Yuan Gong, Andrew Rouditchenko, Alexander H Liu, David Harwath, Leonid Karlinsky, Hilde Kuehne, and James Glass. Contrastive audio-visual masked autoencoder. *arXiv preprint arXiv:2210.07839*, 2022. 2
- [29] Tanmay Gupta, Amita Kamath, Aniruddha Kembhavi, and Derek Hoiem. Towards general purpose vision systems: An

end-to-end task-agnostic vision-language architecture. In *Proceedings of the IEEE/CVF Conference on Computer Vision and Pattern Recognition*, pages 16399–16409, 2022. 1, 2

- [30] Kaiming He, Xinlei Chen, Saining Xie, Yanghao Li, Piotr Dollár, and Ross Girshick. Masked autoencoders are scalable vision learners. In *CVPR*, pages 16000–16009, 2022. 2
- [31] Edward J. Hu, Yelong Shen, Phillip Wallis, Zeyuan Allen-Zhu, Yuanzhi Li, Shean Wang, Lu Wang, and Weizhu Chen. Lora: Low-rank adaptation of large language models. In *ICLR*, 2022. 9, 10
- [32] Jingjia Huang, Yinan Li, Jiashi Feng, Xinglong Wu, Xiaoshuai Sun, and Rongrong Ji. Clover: Towards a unified video-language alignment and fusion model. In *CVPR*, pages 14856–14866, 2023. 6
- [33] Rongjie Huang, Mingze Li, Dongchao Yang, Jiatong Shi, Xuankai Chang, Zhenhui Ye, Yuning Wu, Zhiqing Hong, Jiawei Huang, Jinglin Liu, et al. Audiogpt: Understanding and generating speech, music, sound, and talking head. arXiv preprint arXiv:2304.12995, 2023. 2
- [34] Jianwen Jiang, Ziqiang Chen, Haojie Lin, Xibin Zhao, and Yue Gao. Divide and conquer: Question-guided spatiotemporal contextual attention for video question answering. In AAAI, pages 11101–11108, 2020. 6
- [35] Chris Dongjoo Kim, Byeongchang Kim, Hyunmin Lee, and Gunhee Kim. Audiocaps: Generating captions for audios in the wild. In *NAACL*, pages 119–132, 2019. 2, 5
- [36] Sangho Lee, Jiwan Chung, Youngjae Yu, Gunhee Kim, Thomas Breuel, Gal Chechik, and Yale Song. Acav100m: Automatic curation of large-scale datasets for audio-visual video representation learning. In *ICCV*, pages 10274–10284, 2021. 2, 4, 6
- [37] Jie Lei, Linjie Li, Luowei Zhou, Zhe Gan, Tamara L Berg, Mohit Bansal, and Jingjing Liu. Less is more: Clipbert for video-and-language learning via sparse sampling. In *CVPR*, pages 7331–7341, 2021. 1, 2, 6
- [38] Jie Lei, Tamara L Berg, and Mohit Bansal. Revealing single frame bias for video-and-language learning. *arXiv preprint arXiv:2206.03428*, 2022. 6
- [39] Bo Li, Yuanhan Zhang, Liangyu Chen, Jinghao Wang, Jingkang Yang, and Ziwei Liu. Otter: A multi-modal model with in-context instruction tuning. arXiv preprint arXiv:2305.03726, 2023. 1, 2
- [40] Dongxu Li, Junnan Li, Hongdong Li, Juan Carlos Niebles, and Steven CH Hoi. Align and prompt: Video-and-language pre-training with entity prompts. In *CVPR*, pages 4953– 4963, 2022. 1
- [41] Guangyao Li, Yake Wei, Yapeng Tian, Chenliang Xu, Ji-Rong Wen, and Di Hu. Learning to answer questions in dynamic audio-visual scenarios. In *CVPR*, pages 19108– 19118, 2022. 5
- [42] Junnan Li, Dongxu Li, Caiming Xiong, and Steven Hoi. Blip: Bootstrapping language-image pre-training for unified vision-language understanding and generation. In *ICML*, pages 12888–12900. PMLR, 2022. 4
- [43] Junnan Li, Dongxu Li, Silvio Savarese, and Steven Hoi. BLIP-2: bootstrapping language-image pre-training with

frozen image encoders and large language models. In *ICML*, 2023. 1

- [44] KunChang Li, Yinan He, Yi Wang, Yizhuo Li, Wenhai Wang, Ping Luo, Yali Wang, Limin Wang, and Yu Qiao. Videochat: Chat-centric video understanding. *arXiv preprint arXiv:2305.06355*, 2023. 1, 2, 6
- [45] Linjie Li, Yen-Chun Chen, Yu Cheng, Zhe Gan, Licheng Yu, and Jingjing Liu. Hero: Hierarchical encoder for video+ language omni-representation pre-training. In *EMNLP*, pages 2046–2065, 2020. 1, 2
- [46] Linjie Li, Zhe Gan, Kevin Lin, Chung-Ching Lin, Zicheng Liu, Ce Liu, and Lijuan Wang. Lavender: Unifying video-language understanding as masked language modeling. arXiv preprint arXiv:2206.07160, 2022. 6
- [47] Valerii Likhosherstov, Anurag Arnab, Krzysztof Choromanski, Mario Lucic, Yi Tay, Adrian Weller, and Mostafa Dehghani. Polyvit: Co-training vision transformers on images, videos and audio. arXiv preprint arXiv:2111.12993, 2021. 2
- [48] Haotian Liu, Chunyuan Li, Qingyang Wu, and Yong Jae Lee. Visual instruction tuning. arXiv preprint arXiv:2304.08485, 2023. 1, 2
- [49] Siqi Liu, Zhenhai Zhu, Ning Ye, Sergio Guadarrama, and Kevin Murphy. Improved image captioning via policy gradient optimization of spider. In *ICCV*, pages 873–881, 2017.
- [50] Ze Liu, Yutong Lin, Yue Cao, Han Hu, Yixuan Wei, Zheng Zhang, Stephen Lin, and Baining Guo. Swin transformer: Hierarchical vision transformer using shifted windows. In *ICCV*, pages 10012–10022, 2021. 5
- [51] Ilya Loshchilov and Frank Hutter. Decoupled weight decay regularization. arXiv preprint arXiv:1711.05101, 2017. 5
- [52] Huaishao Luo, Lei Ji, Botian Shi, Haoyang Huang, Nan Duan, Tianrui Li, Jason Li, Taroon Bharti, and Ming Zhou. Univl: A unified video and language pre-training model for multimodal understanding and generation. arXiv preprint arXiv:2002.06353, 2020. 1
- [53] Ruipu Luo, Ziwang Zhao, Min Yang, Junwei Dong, Minghui Qiu, Pengcheng Lu, Tao Wang, and Zhongyu Wei. Valley: Video assistant with large language model enhanced ability. arXiv preprint arXiv:2306.07207, 2023. 1, 2, 6
- [54] Chenyang Lyu, Minghao Wu, Longyue Wang, Xinting Huang, Bingshuai Liu, Zefeng Du, Shuming Shi, and Zhaopeng Tu. Macaw-llm: Multi-modal language modeling with image, audio, video, and text integration. *arXiv preprint arXiv:2306.09093*, 2023. 1, 2, 6
- [55] Muhammad Maaz, Hanoona Rasheed, Salman Khan, and Fahad Shahbaz Khan. Video-chatgpt: Towards detailed video understanding via large vision and language models. *arXiv* preprint arXiv:2306.05424, 2023. 1, 2, 5, 6
- [56] Xinhao Mei, Chutong Meng, Haohe Liu, Qiuqiang Kong, Tom Ko, Chengqi Zhao, Mark D Plumbley, Yuexian Zou, and Wenwu Wang. Wavcaps: A chatgpt-assisted weaklylabelled audio captioning dataset for audio-language multimodal research. arXiv preprint arXiv:2303.17395, 2023. 4, 5, 6
- [57] Antoine Miech, Dimitri Zhukov, Jean-Baptiste Alayrac, Makarand Tapaswi, Ivan Laptev, and Josef Sivic.

Howto100m: Learning a text-video embedding by watching hundred million narrated video clips. In *ICCV*, pages 2630–2640, 2019. 2, 6

- [58] Arsha Nagrani, Paul Hongsuck Seo, Bryan Seybold, Anja Hauth, Santiago Manen, Chen Sun, and Cordelia Schmid. Learning audio-video modalities from image captions. In *ECCV*, pages 407–426. Springer, 2022. 2, 6
- [59] OpenAI. GPT-4 technical report. CoRR, abs/2303.08774, 2023. 2, 4, 5
- [60] Long Ouyang, Jeffrey Wu, Xu Jiang, Diogo Almeida, Carroll Wainwright, Pamela Mishkin, Chong Zhang, Sandhini Agarwal, Katarina Slama, Alex Ray, et al. Training language models to follow instructions with human feedback. *NeurIPS*, 35:27730–27744, 2022. 2
- [61] Alec Radford, Karthik Narasimhan, Tim Salimans, Ilya Sutskever, et al. Improving language understanding by generative pre-training. 2018. 2
- [62] Alec Radford, Jeffrey Wu, Rewon Child, David Luan, Dario Amodei, Ilya Sutskever, et al. Language models are unsupervised multitask learners. *OpenAI blog*, 1(8):9, 2019. 2
- [63] Alec Radford, Jong Wook Kim, Chris Hallacy, Aditya Ramesh, Gabriel Goh, Sandhini Agarwal, Girish Sastry, Amanda Askell, Pamela Mishkin, Jack Clark, et al. Learning transferable visual models from natural language supervision. In *ICML*, pages 8748–8763. PMLR, 2021. 2, 5, 10
- [64] Alec Radford, Jong Wook Kim, Tao Xu, Greg Brockman, Christine McLeavey, and Ilya Sutskever. Robust speech recognition via large-scale weak supervision. In *ICML*, pages 28492–28518, 2023. 8, 10
- [65] Samyam Rajbhandari, Jeff Rasley, Olatunji Ruwase, and Yuxiong He. Zero: Memory optimizations toward training trillion parameter models. In SC20, pages 1–16. IEEE, 2020.
- [66] Aditya Ramesh, Mikhail Pavlov, Gabriel Goh, Scott Gray, Chelsea Voss, Alec Radford, Mark Chen, and Ilya Sutskever. Zero-shot text-to-image generation. In *ICML*, pages 8821– 8831. PMLR, 2021. 2
- [67] Piyush Sharma, Nan Ding, Sebastian Goodman, and Radu Soricut. Conceptual captions: A cleaned, hypernymed, image alt-text dataset for automatic image captioning. In ACL, pages 2556–2565, 2018. 6
- [68] Fangxun Shu, Biaolong Chen, Yue Liao, Shuwen Xiao, Wenyu Sun, Xiaobo Li, Yousong Zhu, Jinqiao Wang, and Si Liu. Masked contrastive pre-training for efficient video-text retrieval. arXiv preprint arXiv:2212.00986, 2022. 1, 2
- [69] Yixuan Su, Tian Lan, Huayang Li, Jialu Xu, Yan Wang, and Deng Cai. Pandagpt: One model to instruction-follow them all, 2023. 1, 2, 6
- [70] Chen Sun, Austin Myers, Carl Vondrick, Kevin Murphy, and Cordelia Schmid. Videobert: A joint model for video and language representation learning. In *ICCV*, pages 7464– 7473, 2019. 2
- [71] Zhan Tong, Yibing Song, Jue Wang, and Limin Wang. Videomae: Masked autoencoders are data-efficient learners for self-supervised video pre-training. *NeurIPS*, 35:10078– 10093, 2022. 2

- [72] Hugo Touvron, Thibaut Lavril, Gautier Izacard, Xavier Martinet, Marie-Anne Lachaux, Timothée Lacroix, Baptiste Rozière, Naman Goyal, Eric Hambro, Faisal Azhar, et al. Llama: Open and efficient foundation language models. arXiv preprint arXiv:2302.13971, 2023. 1, 3, 5, 10
- [73] Ramakrishna Vedantam, C Lawrence Zitnick, and Devi Parikh. Cider: Consensus-based image description evaluation. In *CVPR*, pages 4566–4575, 2015. 5
- [74] Alex Jinpeng Wang, Yixiao Ge, Rui Yan, Yuying Ge, Xudong Lin, Guanyu Cai, Jianping Wu, Ying Shan, Xiaohu Qie, and Mike Zheng Shou. All in one: Exploring unified video-language pre-training. arXiv preprint arXiv:2203.07303, 2022. 6
- [75] Jianfeng Wang, Zhengyuan Yang, Xiaowei Hu, Linjie Li, Kevin Lin, Zhe Gan, Zicheng Liu, Ce Liu, and Lijuan Wang. Git: A generative image-to-text transformer for vision and language. arXiv preprint arXiv:2205.14100, 2022. 6
- [76] Rui Wang, Dongdong Chen, Zuxuan Wu, Yinpeng Chen, Xiyang Dai, Mengchen Liu, Yu-Gang Jiang, Luowei Zhou, and Lu Yuan. Bevt: Bert pretraining of video transformers. In *CVPR*, pages 14733–14743, 2022. 2
- [77] Yi Wang, Kunchang Li, Yizhuo Li, Yinan He, Bingkun Huang, Zhiyu Zhao, Hongjie Zhang, Jilan Xu, Yi Liu, Zun Wang, et al. Internvideo: General video foundation models via generative and discriminative learning. *arXiv preprint arXiv:2212.03191*, 2022. 2, 6
- [78] Yusong Wu, Ke Chen, Tianyu Zhang, Yuchen Hui, Taylor Berg-Kirkpatrick, and Shlomo Dubnov. Large-scale contrastive language-audio pretraining with feature fusion and keyword-to-caption augmentation. In *ICASSP*, pages 1–5. IEEE, 2023. 3, 5, 10
- [79] Hu Xu, Gargi Ghosh, Po-Yao Huang, Dmytro Okhonko, Armen Aghajanyan, Florian Metze, Luke Zettlemoyer, and Christoph Feichtenhofer. Videoclip: Contrastive pre-training for zero-shot video-text understanding. In *EMNLP*, pages 6787–6800, 2021. 2
- [80] Jun Xu, Tao Mei, Ting Yao, and Yong Rui. Msr-vtt: A large video description dataset for bridging video and language. In *CVPR*, pages 5288–5296, 2016. 5, 8, 10
- [81] Shen Yan, Tao Zhu, Zirui Wang, Yuan Cao, Mi Zhang, Soham Ghosh, Yonghui Wu, and Jiahui Yu. Video-text modeling with zero-shot transfer from contrastive captioners. arXiv preprint arXiv:2212.04979, 2022. 2, 6
- [82] Antoine Yang, Antoine Miech, Josef Sivic, Ivan Laptev, and Cordelia Schmid. Just ask: Learning to answer questions from millions of narrated videos. In *ICCV*, pages 1686– 1697, 2021. 6
- [83] Antoine Yang, Antoine Miech, Josef Sivic, Ivan Laptev, and Cordelia Schmid. Zero-shot video question answering via frozen bidirectional language models. *NeurIPS*, 35:124–141, 2022. 6
- [84] Rowan Zellers, Ximing Lu, Jack Hessel, Youngjae Yu, Jae Sung Park, Jize Cao, Ali Farhadi, and Yejin Choi. Merlot: Multimodal neural script knowledge models. *NeurIPS*, 34:23634–23651, 2021. 2
- [85] Rowan Zellers, Ximing Lu, Jack Hessel, Youngjae Yu, Jae Sung Park, Jize Cao, Ali Farhadi, and Yejin Choi. Mer-

lot: Multimodal neural script knowledge models. *NeurIPS*, 34:23634–23651, 2021. 6

- [86] Hang Zhang, Xin Li, and Lidong Bing. Video-Ilama: An instruction-tuned audio-visual language model for video understanding. *arXiv preprint arXiv:2306.02858*, 2023. 1, 2, 6
- [87] Deyao Zhu, Jun Chen, Xiaoqian Shen, Xiang Li, and Mohamed Elhoseiny. Minigpt-4: Enhancing vision-language understanding with advanced large language models. arXiv preprint arXiv:2304.10592, 2023. 1, 2