## Subject-Based Domain Adaptation for Facial Expression Recognition

Muhammad Osama Zeeshan<sup>1</sup>, Muhammad Haseeb Aslam<sup>1</sup>, Soufiane Belharbi<sup>1</sup>, Alessandro

Lameiras Koerich<sup>1</sup>, Marco Pedersoli<sup>1</sup>, Simon Bacon<sup>2</sup>, Eric Granger<sup>1</sup>

<sup>1</sup> LIVIA, Dept. of Systems Engineering, ETS Montreal, Canada

<sup>2</sup> Dept. of Health, Kinesiology & Applied Physiology, Concordia University, Montreal, Canada

muhammad-osama.zeeshan.1@ens.etsmtl.ca, eric.granger@etsmtl.ca

Abstract—Adapting a deep learning model to a specific target individual is a challenging facial expression recognition (FER) task that may be achieved using unsupervised domain adaptation (UDA) methods. Although several UDA methods have been proposed to adapt deep FER models across source and target data sets, multiple subject-specific source domains are needed to accurately represent the intra- and inter-person variability in subject-based adaption. This paper considers the setting where domains correspond to individuals, not entire datasets. Unlike UDA, multi-source domain adaptation (MSDA) methods can leverage multiple source datasets to improve the accuracy and robustness of the target model. However, previous methods for MSDA adapt image classification models across datasets and do not scale well to a more significant number of source domains. This paper introduces a new MSDA method for subject-based domain adaptation in FER. It efficiently leverages information from multiple source subjects (labeled source domain data) to adapt a deep FER model to a single target individual (unlabeled target domain data). During adaptation, our subject-based MSDA first computes a betweensource discrepancy loss to mitigate the domain shift among data from several source subjects. Then, a new strategy is employed to generate augmented confident pseudo-labels for the target subject, allowing a reduction in the domain shift between source and target subjects. Experiments<sup>1</sup> performed on the challenging BioVid heat and pain dataset with 87 subjects and the UNBC-McMaster shoulder pain dataset with 25 subjects show that our subject-based MSDA can outperform state-of-the-art methods yet scale well to multiple subject-based source domains.

#### I. INTRODUCTION

Facial expression recognition (FER) techniques have gained popularity in several applications, such as pain estimation in health care, detecting suspicious or criminal behavior, and sleep or stress estimation [10], [18]. In ehealth, automatic detection of facial activity linked to, e.g., pain is essential for people with communication problems, those who suffer from severe illnesses, or those who have brain injuries [28], [30].

Deep learning (DL) models provide state-of-the-art performance in many computer vision tasks, such as object detection [32], image classification [12], [37], and semantic segmentation [20]. However, these tasks typically rely on large-scale datasets and supervised learning to train an accurate model. Moreover, the model is assumed to be trained and tested on data sampled from the same underlying distribution. When a model is applied to test data that diverges from the training set, its performance can decline significantly. Unsupervised domain adaptation (UDA) [9], [21], [38], [43] techniques have been developed to address the domain shift problem [2] between training (source) and testing (target) domain data. Given the cost of annotating data collected from an operational target domain, researchers have proposed many UDA methods to find a common representation space between data distributions of a labeled source domain and an unlabeled target domain. Facial expressions vary significantly depending on the individual (e.g., their expressiveness) and capture conditions, which decreases the performance of FER systems. Recently, UDA models have gained significant popularity in FER tasks [10], [18], [49] to detect emotions such as happiness or sadness to deal with the problem of domain-gap among distinct distributions.

UDA methods focus on a single source to adapt to the target domain. However, in a more realistic scenario, data can come from various sources with varying distributions. One way is to combine all the sources to create a single domain space and adapt to the target domain, but that does not consider the domain shift between the sources that led to the decline in models' performance. MSDA methods [43], [6], [31], [13] allow for the creation of a robust model by integrating information from a variety of source domains that can adapt to an unlabeled target domain. However, in FER task defining a dataset per domain such as RAF-DB [19], AffWild [15], SEWA [16], FER2013 [8], or AffectNet [23] in a UDA or MSDA setting as shown in Fig. 1 (left-side) does not consider each subject variability which is important in developing a subject-specific model. These FER datasets comprise uncontrolled, in-the-wild data that lack subjectspecific information. Instead, they confine diverse samples from random individuals, offering valuable data variety but not emphasizing creating a model that generalizes well to a single individual. This limitation arises from the absence of subject-based variations within the database, a crucial aspect of developing subject-specific models.

Research in psychology and neuroscience [1], [14], [25] have shown that facial expressions can vary considerably from person to person. For instance, in pain estimation applications, each person has a distinct way of expressing their pain. When dealing with subject-based data, it is therefore important to learn subject-specific representations of expressions to model the intra- and inter-person variability. Moreover, the current MSDA methods are trained on generic classification benchmark datasets [17], [34], where domains correspond to entire datasets, and the number of domains is

<sup>&</sup>lt;sup>1</sup>Our code: https://github.com/osamazeeshan/ Subject-Based-Domain-Adaptation-for-FER

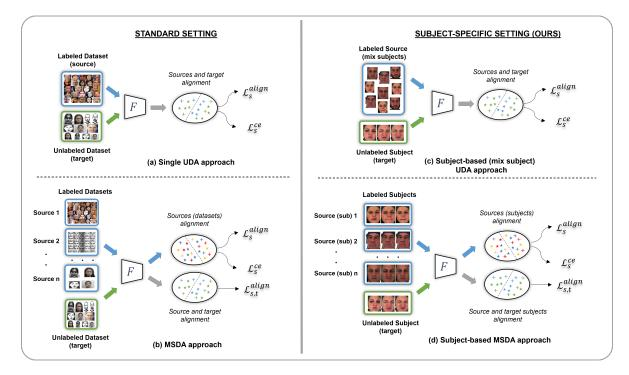


Fig. 1. The settings for domain adaptation of a deep FER model. On the left side, we have the standard setting that includes two approaches (a) single UDA approach, where one labeled dataset is adapted to a single unlabeled dataset. (b) The MSDA approach aligns multiple source datasets and adapts to the single target domain. On the right side, we have the subject-specific settings with two approaches. (c) The mix-subject UDA approach considers a single labeled source with different subject identities (IDs) aligned with unlabeled target subjects. (d) Subject-based multi-source domain adaptation considers each subject as a separate domain, mitigating the domain shift among the sources, and aligns data from selected sources with the target subject. Blue indicates labeled source data, green color indicates unlabeled target data, and grey color indicates data from both domains.

limited. This limits their ability to scale to a large number of source domains.

This paper focuses on leveraging a larger number of source domains, where each domain consists of a distinct subject rather than datasets. We proposed an MSDA method for Subject-Based Domain Adaptation that can adapt a deep FER model to an individual by defining each subject as a distinct domain - labeled data from multiple subjects (source domains) and unlabeled data from a target individual (target domain). The subject-specific setting is illustrated in Fig. 1 (right). The subject-based UDA approach (Fig. 1c) relies on a single source and target, where the source domain comprises different persons, and the model is adapted to a single target subject. In the subject-based MSDA approach (Fig. 1d), each subject is linked to a distinct domain, thus multiple sources and a single target subject. The target domain consists of samples that belong to a single person, where the data is captured in a stationary environment and incorporates less effective diversity.

In this paper, we propose an MSDA method for subjectbased domain adaptation that allows including distinct subjects as source domain data to explicitly leverage their diversity, and thereby provide better adaptation to the target subject. Aligning subject class distributions between source and target domains bridges the gap between diverse individuals. However, aligning the class representation of multiple individuals to a common domain-agnostic feature space raises several challenges during MSDA, especially when the target is unlabeled. Therefore, generating the target pseudo-labels (PLs) is an important step in the alignment process. The most common approach in MSDA for image classification [35], [40], [45], [47] predicts a target PL from a source classifier combined with a confidence threshold. Still, this approach often results in noisy labels that impact the domain alignment procedure. To address this issue, we introduce the Augmented Confident Pseudo Label (ACPL) strategy that generates PLs based on augmented thresholding, producing highly reliable target PLs before training the target adaption model. Our contributions are summarized as follows. (1) A novel Subject-based Domain Adaptation method is introduced to leverage the diversity of data from multiple subjects (each one considered as a source domain) for adapting to an unlabeled target subject. (2) An ACPL strategy is proposed to generate highly reliable pseudo-labels before the target adaptation without adding complexity to the training procedure. (3) Our experimental results and ablations show that the proposed subject-based domain adaptation method can outperform source-only and state-of-the-art MSDA methods on the Biovid and UNBC-McMaster datasets and scales well to a large number of source domains. Results also indicate that selecting the relevant source subjects (domains) drastically improves the model performance on an unlabeled target subject.

#### II. RELATED WORK

### A. Unsupervised Domain Adaptation

Adapting visual DL models to operational target domains is a challenging task, commonly achieved using UDA meth-

ods, where labeled data from a single source and unlabeled data from a single target are available for adaptation. Several discrepancy-based [49], [10], reconstruction-based [7], [50], [48], and adversarial-based [5], [44] UDA methods have been proposed in the literature.

**Discrepancy-based:** Zhu et al. [49] seek to minimize the discriminative feature among the domains to diminish the domain shift. The disparity between the means of domains is determined to analyze the difference in both distributions. In [10], a model is personalized for FER using an incremental broad learning system. Maximum mean discrepancy (MMD) and entropy are combined to measure the difference between source and target features.

**Reconstruction-based:** In [7] authors presented a deep reconstruction classification model, which encodes the representation of source and target domains, labeled source data classification via supervised learning, and unlabeled target data reconstruction through unsupervised learning. Zhuang et al. [50] presented a transfer learning-based autoencoder technique containing the embedding and label encoding layers. KL divergence minimizes the distribution distance among the domains in the embedding layer. In contrast, the source domain is calculated in a supervised way. In [48], the author proposed a dual learning approach that transfers a source representation's learning into a target representation. It uses dual generators that learn the image translation mapping with two discriminators, which measure the authenticity of a newly rendered image using an adversarial loss.

Adversarial-based: Barros et al. [5] proposed an adversarial graph representation adaptation approach containing two convolutional graphs stacked together to train local and domain-invariant features across domains. In [3], the proposed method generates target data using an augmentation technique. AC-GAN [26] dealt with the domain shift between newly generated images and the source domain. A dictionary learning approach is proposed in [44].

Although several UDA methods have been proposed to adapt FER models across datasets, several source domains are desirable in subject-based adaption to represent the intraand inter-person diversity. In literature [6], [27], [31], it was found that incorporating multiple source domains would help in the target adaptation process, as the samples collected from diverse sources exhibit diverse affective information.

### B. Multi-Source Domain Adaptation

Unlike UDA, MSDA leverages multiple source datasets to improve the accuracy and robustness of the target model. MSDA models learn from multiple labeled sources to have better generalization on the target domain. Many MSDA methods have been proposed for image classification. Peng et al. [27] present a novel approach for adapting a model trained on a multi-source domain to perform well on the target domain. The proposed moment matching for multisource domain adaptation (M<sup>3</sup>SDA) technique aligns the first and second-order statistics of the feature representations of the source and target data as the objective function for domain adaptation. Similarly, in [13], the author proposed the contrastive adaptation network method, which minimizes contrastive domain discrepancy across domains. It calculates the MMD between domain distributions. K-means clustering was used to assign a PL to the target samples. Adversarial-based methods have also gained popularity in MSDA. Nguyen et al. [24] proposed an adversarial learning student-teacher model. The network comprises a source teacher and a target student model. The ensemble-based approach is applied to achieve the teacher model by taking an average of source models. The generator is trained on the target sample, and the discriminator is with source samples that try to decrease the gap between the target and source distributions. Another similar technique was introduced by Zhao et al. [46] proposed a multi-source adversarial domain aggregation network, which focused on aligning the different sources and a target domain via pixel-level alignment.

Although these methods perform well on classification tasks, they add complexity to the model by adding additional auxiliary losses, which require careful hyperparameter tuning and increase the training time. Venkat et al. [40] present a self-supervised-based approach that does not require additional auxiliary loss to align sources and target domains. The model was first introduced to multiple sources to train a classifier for each source, then presented a target domain to the network to assign a PL based on the source classifiers' agreement rate. In [6], authors propose the bi-level optimization (BORT<sup>2</sup>) method, which does not require training a source domain but instead utilizes any existing single UDA network. BORT<sup>2</sup> uses that model to generate a target PL while eliminating noisy samples that train a robust target model. Scalbert et al. [35] presented contrastive learning to generate weak and strong augmented images of the target domain. It generates target labels, a hard PL is applied for the prediction from the weak augmented image, and a soft label is applied to the strongly augmented image. A cross-entropy loss is calculated among the samples whose probability is above a certain threshold.

Despite the performance of MSDA methods on benchmark classification tasks, few methods have been proposed for FER. Unlike the general MSDA methods that only deal with a small number of source domains (up to 6), our approach is developed to scale well with the increasing number of domains. For the generation process, we introduce the ACPL technique that improves the reliability of target samples.

## III. PROPOSED METHODOLOGY

The overall pipeline of the proposed MSDA method for subject-based domain adaptation is illustrated in Fig. 2. The MSDA two-step training strategy [6], [40] has shown tremendous success in the adaptation process. Inspired by that, we follow the same approach in aligning source and target subjects. In the first step, we align different subjects that are considered as a domain using a discrepancy loss that reduces the domain shift between each individual. A supervised loss is also calculated for every subject, and the model is jointly optimized with both losses. In the next step, we want our model to adapt to the unlabeled target subject. However, we must train it with reliable samples only to have better adaptability. Therefore, we propose an ACPL strategy to minimize the ratio of noisy labels while selecting only the most confident PLs. In ACPL, we create two image versions of each target sample by performing augmentation on every sample, denoted as *Original* and *Augmented* versions. We predict for every set of target samples using a trained source classifier that generates output logits, which were converted into probabilities with a *softmax* layer. Finally, we compute the average probability of the two images and apply a certain threshold ( $\tau$ ). The sample is considered reliable if this average probability exceeds the  $\tau$ . We then assign a PL to each target sample based on the version (either original or augmented) with the higher probability.

After selecting the confident samples, the adapted model is jointly trained using target and source subjects. The network is optimized using cross-entropy and discrepancy losses between source and target subjects, calculated using the MMD [36].

#### A. Notation

Let  $D^S = \{D_1^S, ..., D_s^S\}$  be a multi-labeled source subject domains, and  $D^T$  be an unlabeled target subject domain. We define  $X_i^S = \{x_{i_1}^S, ..., x_{i_n}^S\}$ , where  $i = \{1, ..., s\}$  the number of source domains and n is the number of samples in each domain.  $X_n^T = \{x_1^T, ..., x_n^T\}$  is the input space of samples from  $D^T$ . For  $D^S$  we also define  $Y_i^S = \{y_{i_1}^S, ..., y_{i_n}^S\}$  as the output label space. We also define a feature extractor  $F_{\theta}$  that is common in both source alignment and target adaptation.  $C_S(.)$  is a source classifier that is common in all subject domains, and  $C_T(.)$  is defined as a target classifier.

#### B. Alignment of Source Domains

In the first step, labeled data from the source subjects is considered. The model learns using supervised loss from sources while calculating the MMD [36] to reduce the disparity among subjects. To reduce the domain shift between subjects, we aim to decrease the discrepancy between subject representations. The MMD is estimated in a reproducing kernel Hilbert space, defined as:

$$MMD(P(A), Z(B)) = \sum_{u,v}^{n} \frac{k(a_u, a_v)}{n^2} + \sum_{u,v}^{m} \frac{k(b_u, b_v)}{m^2} - 2\sum_{u,v}^{n,m} \frac{k(a_u, b_v)}{nm}$$
(1)

where P(A) and Z(B) are the features from two different subject domains A and B, and  $a_u$  and  $b_u$  are the  $u^{th}$  sample feature vector extracted with  $F_{\theta}$  from A and B. k(.,.)denotes kernel (such as Gaussian). n and m represent the total number of data samples in P(A) and Z(B). To align the source subjects, the MMD loss is estimated between the two different subject feature vectors. We denote  $F_A^S = F_\theta(X_A^S)$ and  $F_B^S = F_\theta(X_B^S)$ . The MMD estimation is defined as:

$$L_{\text{mmd}}^S = MMD(F_A^S, F_B^S) \tag{2}$$

where  $F_A^S$  and  $F_B^S$  are the extracted features from two distinct source subject domains  $D_A^S$  and  $D_B^S$ . Minimizing the discrepancy loss aligns dissimilar subjects closer to one another in a feature space. We also minimize the categorical cross-entropy loss by using the label information:

$$L_{ce}^{S} = -\frac{1}{D^{S}} \sum_{i=1}^{D^{S}} [(C_{S}(F_{\theta}(X_{i}^{S})), Y_{i}^{S})]$$
(3)

where  $F_{\theta}$  is the feature extractor,  $C_S(.)$  is the source classifier,  $D^S$  is the total number of source domains,  $X_i^S$  and  $Y_i^S$ are the image-label pair for samples in the  $i^{th}$  source subject domain. The overall source subject loss is expressed as:

$$L^S = L^S_{ce} + \lambda L^S_{mmd} \tag{4}$$

where  $L_{ce}^{S}$  is the supervised loss,  $L_{mmd}^{S}$  is the domain discrepancy loss to align source subjects in a common feature space, and  $\lambda$  weights their contributions.

# C. Target Adaptation with Augmented Confident Target Pseudo-Labels

After training the source classifier and aligning the subject domains, the next step is generating PLs for the target domain. However, generating target labels using the trained source classifier  $(C_S)$  produced noisy PLs [6]. Thus, we proposed an ACPL strategy to produce a reliable PL using augmentation thresholding before the adaptation. For each target sample  $x_j^T$ , we apply a single augmentation to produce an augmented version of the sample  $\hat{x}_j^T$ . Using the trained source subject classifier  $C_S$  we make predictions by producing softmax probability  $p_j = \operatorname{softmax}[C_S(x_j^T)]$  and  $\hat{p}_j = \operatorname{softmax}[C_S(\hat{x}_j^T)]$ . The probability dictionary for every example and its augmented version is defined as:

$$\mathbf{P}_{n}^{T} = \{p_{1}, ..., p_{n}\}, \quad \widehat{\mathbf{P}}_{n}^{T} = \{\widehat{p}_{1}, ..., \widehat{p}_{n}\}$$
(5)

where  $\mathbf{P}_n^T$  and  $\hat{\mathbf{P}}_n^T$  are the probabilities of the original and augmented version of every target sample. We calculate the average of these probabilities;  $a_n = \{(p_1 + \hat{p}_1)/2, ..., (p_n + \hat{p}_n)/2\}$ , where  $a_n$  undergo thresholding to consider samples with a value greater than  $\tau$ . To assign a PLs  $\hat{Y}_n^T = \{\hat{y}_1, ..., \hat{y}_n\}$  to the samples, we choose the label of the sample version  $\mathbf{P}^T$  or  $\hat{\mathbf{P}}^T$  which has the highest probability  $p_j^* = max(p_j, \hat{p}_j)$ , where max is an element-wise operator and consider that the label for the target sample defined as:

$$\widehat{\mathbf{Y}}_{n}^{T} = \arg\max_{j \in n} \left\{ (p_{j}^{*}) \cdot \mathbb{I}(a_{j} > \tau) \right\}$$
(6)

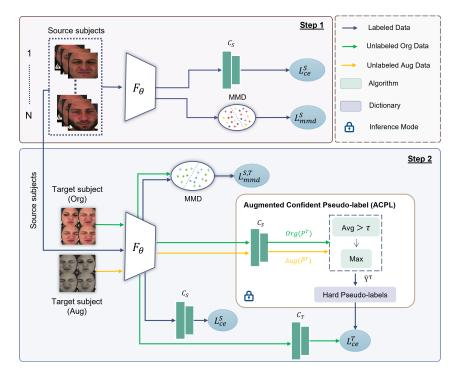


Fig. 2. An illustration of our proposed subject-based MSDA method. In the first step, we align labeled source subjects using discrepancy and supervision losses. In the second step, the augmented confident pseudo-label (ACPL) strategy is applied to generate reliable target PLs and, finally, train the adaptation model using the source subjects and reliable target samples.

where  $p_j^*$  is the max probability and  $a_j$  is the average probability of  $p_j$  and  $\hat{p}_j$ , which is the  $j^{th}$  sample in the target subject. We take the arg max for the samples whose average probability  $a_j$  is greater than  $\tau$  using the I function, assuring that only the confident samples are chosen for the target domain.  $\hat{Y}_n^T$  represents the target PLs, defining the confident target subject domain as:

$$D_{cl}^{T} = (X^{T}, \hat{Y}^{T}) \tag{7}$$

The same source feature extractor  $F_{\theta}$  is now used for the target subject adaptation. Both source  $D^S$  and target subjects  $D_{cl}^T$  are introduced, and for the target, we only include the confident samples. To align the source subjects with the target, the MMD loss is calculated using Eq. 1 between all the aligned subject domains  $(D^S)$  and the target  $(D_{cl}^T)$ , where  $F^S = F_{\theta}(X_i^S)$  and  $F^T = F_{\theta}(X_n^T)$  respectively:

$$L_{\rm mmd}^{S,T} = MMD(F^S, F^T) \tag{8}$$

where  $F^S$  is the combination of all the source subjects we already aligned using Eq. 2, now reducing the discrepancy with  $F^T$  that consists of confident target distributions. The supervised loss is also calculated for the target subject with confident PLs:

$$L_{ce}^{T} = -\frac{1}{D_{cl}^{T}} \sum_{j=1}^{D_{cl}^{T}} C_{T}(F_{\theta}(x_{j}^{T}), \widehat{y}_{j})$$
(9)

where the target classifier  $C_T$  is trained on target confident samples  $x_j^T$  with PLs  $\hat{y}_j$ . The PL is updated after every Mepoch. Finally, we define the overall objective function for the adaptation to the target subject as follows:

$$L_{\text{adapt}}^{T} = L_{\text{ce}}^{S} + L_{\text{ce}}^{T} + L_{\text{mmd}}^{S,T}$$
(10)

Here, we minimize the target adaptation loss  $L_{adapt}^{T}$ , containing discrepancy loss between source and target subjects  $L_{mmd}^{S,T}$  and their supervision losses  $L_{ce}^{S}$  (defined in Eq. 3) and  $L_{ce}^{T}$  respectively.  $L_{adapt}^{T}$  was minimized in a mini-batch manner until the model convergences.

## IV. RESULTS AND DISCUSSION

## A. Experimental Methodology

**Datasets** In our proposed *subject-based domain adaptation* for FER, as we consider each subject as a domain, it is essential to use a dataset that includes comprehensive subject-related information and encompasses a diverse array of individuals. To determine the efficacy of our model, we use the BioVid heat and pain(PartA) [41] and UNBC-McMaster shoulder pain datasets [22]. The BioVid (PartA) consists of 87 subjects captured in a controlled environment, where each subject falls into one of five categories: "no pain" and four distinct pain levels denoted as PA1, PA2, PA3, and PA4, from lower to higher. Previous research [42]

#### TABLE I

ACCURACY OF OUR SUBJECT-BASED MSDA AND STATE-OF-THE-ART METHODS ON BIOVID FOR 10 TARGET SUBJECTS WITH ALL 77 SOURCES. BOLD TEXT SHOWS THE HIGHEST AND *Italic* SHOWS THE SECOND BEST ACCURACY.

Setting	Methods	Sub-1	Sub-2	Sub-3	Sub-4	Sub-5	Sub-6	Sub-7	Sub-8	Sub-9	Sub-10	Avg
Source combined	Source-only	0.62	0.61	0.65	0.55	0.51	0.71	0.70	0.52	0.54	0.55	0.59
	UDA (Ours)	0.73	0.64	0.73	0.59	0.54	0.75	0.76	0.53	0.51	0.58	0.63
Multi-source	M <sup>3</sup> SDA [27]	0.67	0.66	0.61	0.58	0.55	0.50	0.67	0.56	0.54	0.67	0.60
	CMSDA [35]	0.93	0.47	0.81	0.87	0.53	0.84	0.57	0.54	0.74	0.70	0.70
	SImpAI [40]	0.80	0.69	0.55	0.75	0.52	0.81	0.71	0.61	0.59	0.56	0.65
	MSDA (Ours)	0.93	0.69	0.84	0.66	0.60	0.76	0.84	0.55	0.62	0.66	0.71
	MSDA (Ours) <sub>top-k</sub>	0.93	0.71	0.86	0.87	0.88	0.92	0.86	0.77	0.84	0.68	0.83
Oracle	Fully-Supervised	0.99	0.91	0.98	0.97	0.98	0.97	0.96	0.95	0.99	0.98	0.96

has shown that the initial pain intensities failed to show any facial activities and suggested focusing only on no pain and the highest pain intensities. Our experiments consider two classes: no pain and pain level 4 (PA4). Each subject consists of 20 videos per class, and each video lasts 5.5s. Based on [42], PA4 does not show any facial activity in the first 2s of the video. Therefore, we only consider frames after 2s to eliminate the initial part of the sequence that did not indicate any response to the pain. The UNBC-McMaster dataset consists of 25 subjects with 200 video sequences. The pain intensity for each frame in the video is scored using the PSPI scale [29], which ranges from 0 to 15. Due to the significant imbalance between pain intensities, we are following the same quantization strategy as [30], [33] that divides the pain intensities into five discrete levels: 0 (no pain), 1(1), 2(2), 3(3), 4(4-5), 5(6-15).

Experimental Protocol. To evaluate the performance of our method, we define subjects as source and target domains. The first experiment was conducted on the BioVid dataset, where 77 subjects were treated as sources and adapted to the remaining ten target subjects. The following experiment is on the UNBC-McMaster dataset, which includes 20 subjects in the source domain adapted to the remaining five subjects in the target domain. To define a baseline for subject-based domain adaptation for the recognition of pain, we follow the standard protocol defined for MSDA methods [43], [27]. Source-combined: We first define the lower-bound, which is the traditional approach of training a model by using all the sources and testing the target subject. This approach is also known as source-only as it does not adapt to the target data. The second experiment combines all subjects as before and then adapts to a target subject as in standard UDA. Multisource DA: We treat each subject as a separate domain and reduce the domain shift among the different sources before adapting to the target. To the best of our knowledge, this is the first work introducing MSDA to FER. No method is directly comparable. Hence, we evaluate our method with three commonly used MSDA approaches: M<sup>3</sup>SDA [27], contrastive multi-source domain adaptation (CMSDA) [35] and self-supervised implicit alignment (SImpAl) [40]. The M<sup>3</sup>SDA technique was the baseline method for MSDA classification tasks that reduced the discrepancy based on the moment-matching approach between domains. CMSDA and SImpAI methods are based on generating the target PLs. These models used a single feature extractor for the source and target adaptation, which reduces the cost of training multiple networks, avoiding the computational complexity when dealing with many domains. **Oracle:** It is the upper bound where we fine-tune the source model by leveraging labels of every target image in a fully supervised manner. **Implementation Details.** In all experiments, we use the ResNet18 [11] backbone pre-trained on ImageNet by re-

ResNet18 [11] backbone pre-trained on ImageNet by removing the first ReLU and MaxPool layers and the last 2D adaptive average pooling layer. In our experiments, the backbone is shared across all the source domains, followed by the shared classifier. The images are resized to  $100 \times 100$ resolution, and the model is trained with stochastic gradient descent (SGD) with a batch size of 16 and a learning rate of  $10^{-4}$ . We initially set a high threshold value of  $\tau = 0.90$  for the PL selection because, at the start of the training, the samples tended to be more noisy, but as training progressed, we decreased the value by 0.02 after every 20 epochs. For our ACPL technique to generate reliable PLs for the target domain, we experimented with different augmentation techniques such as horizontal flip, rotation 90°, sharpness, and vertical flip. Among them, horizontal flip outperforms other methods and produces the most confident PL. Therefore, we use the horizontal flip as an augmentation technique in all our experiments.

#### B. Comparison with the State-of-the-Art

The experiments on the BioVid dataset are reported in Table I. In the source-combine source-only method, we follow the lower-bound approach without any form of domain adaptation, where a model is trained on training subjects (sources) and evaluated on distinct target subjects. As expected, all the other techniques outperform the source-only approach and verify our hypothesis that there can be an important domain gap between different identities in the same dataset. We then perform UDA on our subject-based approach, where all the subjects are combined, treated as a single source, and then adapted to the target subject. This simple adaptation already improves the method's accuracy by 0.4. However, this is not considered if there is a domain shift between source subjects. For example, if some subjects are similar and others have some dissimilarities based on their cultural or ethnic difference, simply combining them is not optimal. Therefore, MSDA approaches are introduced to deal with the discrepancy between the subjects.

We compare our subject-based MSDA to state-of-theart MSDA methods. The M<sup>3</sup>SDA methods have a slight performance gain over source-only 0.1. The SImpAI and CMSDA have significantly improved over source-only with 0.6 and 0.11, respectively, whereas our approach outperforms all methods with an overall accuracy of 0.71. Nonetheless, it can be observed that there is variability across different target subjects' accuracy in the subject-based MSDA, e.g., Sub-1 has an accuracy of 0.93, and Sub-8 has an accuracy of 0.55. These differences highlight the significance of selecting relevant source subjects for every target domain to achieve higher adaptability. Therefore, the top 30 closest sources were selected for every target domain. Specifically, we calculate MMD distances between each target and every source subject and pick the top 30 closest sources for the respective target subject to utilize in the adaptation process. It improves the results of all target subjects and reaches an average accuracy of 0.83, surpassing all the methods. In a fully-supervised (Oracle) approach, we use ResNet18 as a backbone, performing fine-tuning using labeled target images, achieving an average accuracy of 0.96.

Table II shows the performance of our proposed method on the UNBC-McMaster should pain dataset. Our approach outperforms all methods on each target domain, including source-only and state-of-the-art MSDA methods, achieving an average accuracy of 0.86. More specifically, subjectbased MSDA improves the performance by 0.6 compared to M<sup>3</sup>SDA, and by 0.5 over CMSDA and SImpAI approaches. We did not perform a top-k experiment for this dataset due to a limited number of source subjects, i.e., 20.

#### C. Ablation Studies

**Impact of the number of source subjects.** This section analyzes the impact on model adaptation when the number of subjects grows in the Biovid dataset. The experiments were performed with 10, 30, 50, 60, and 77 source subjects individually adapted to 10 unlabeled target subjects on *Subjectbased MSDA*, SImpAI, CMSDA, and M<sup>3</sup>SDA methods. Fig.

#### TABLE II

ACCURACY OF SUBJECT-BASED MSDA WITH BASELINE METHODS ON UNBC-MCMASTER SHOULDER PAIN BY SELECTING FIVE SUBJECTS AS TARGETS AND THE REMAINING 20 SUBJECTS AS SOURCE DOMAINS.

Methods	Sub-1	Sub-2	Sub-3	Sub-4	Sub-5	Avg
Source-only	0.74	0.84	0.81	0.68	0.83	0.78
UDA (Ours)	0.76	0.87	0.84	0.70	0.85	0.80
M <sup>3</sup> SDA [27]	0.78	0.87	0.92	0.66	0.81	0.80
CMSDA [35]	0.80	0.86	0.83	0.71	0.85	0.81
SImpAI [40]	0.80	0.88	0.81	0.70	0.87	0.81
MSDA (Ours)	0.81	0.91	0.94	0.72	0.92	0.86
Oracle	0.96	0.98	0.97	0.94	0.97	0.96

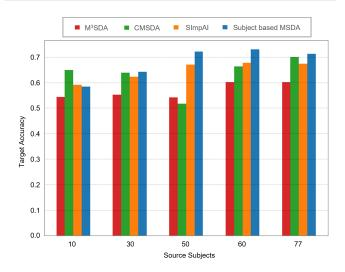


Fig. 3. Performance comparison of *Subject based MSDA*, *SImpAI*, *CMSDA*, and  $M^3SDA$  when the number of source subjects is 10, 30, 50, 60, and 77 adapted to 10 unlabeled target subjects.

3 illustrates the average performance of all target models. We see the trend of increase in target adaptability when more source subjects were added except for CMSDA, whose performance dropped on Sub-30 and Sub-50. Our method outperforms with an increasing number of subjects, which shows that our model is more adaptable with more source domains. By increasing the number of sources, the model tends to learn different variations by adding more diverse subjects that include a variety of individuals with diverse ways of expressing pain. When sources were increased to 77, the model did not improve but had a slight decrease in accuracy Subject-based MSDA and relatively similar performance in SImpAI and M<sup>3</sup>SDA as compared to the model train with 60 subjects. This shows that the model is saturated and does not learn any new subjective variability when more subjects are added beyond 60. Furthermore, we have shown in Section IV (B) that selecting the sources (top-k) that are identical for the given target subject has a much more significant impact on

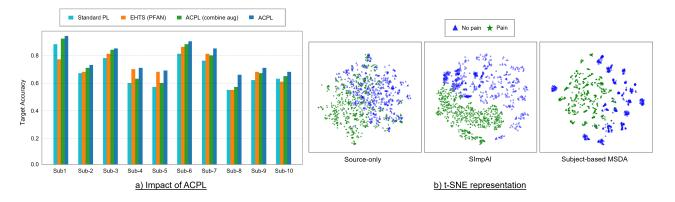


Fig. 4. (a) Comparison between techniques for generating target PLs. The *cyan bar* indicates a standard way of generating PL, while the *orange bar* indicates the EHTS approach. Our ACPL strategy by combining different augmentation, i.e., horizontal-vertical-flip, increase sharpness, and rotation  $90^{\circ}$ , is shown in *green bar*. Finally, the ACPL technique with only horizontal-flip augmentation is indicated by *the blue line*. (b) A t-SNE projection of embeddings from source to target subjects **SUB-1**. a) represents the source-only (baseline) setting without adaptation. b) shows the representation generated from the SImpAI method. c) represents our approach feature embeddings for the target subject. Color and shape represent different classes, Blue for *No-Pain* and green for *Pain*. (Best viewed in color.)

the model convergence. This highlights the need to increase the number of related source subjects.

Impact of augmented confident PL. We compare the effectiveness of our ACPL generation technique with three other methods to generate target PLs on the Biovid dataset. In this experiment, we have to use the target labeled information to estimate the reliability of the generated PLs by comparing them with the ground truth. For this diagnosis, we are considering a model trained on 77 sources and then introducing ten fixed, unlabeled target subjects illustrated in Fig. 4a. First, the standard way to produce the target PL is directly from the source classifier without a confidence threshold. Next, the "Easy-to-Hard Transfer Strategy" [4] applies a PL to the target instance based on the nearest source class cluster, which includes easy examples first and gradually adds more images to the adaptation process as the training progresses. Furthermore, we also evaluated ACPL by combining different augmentations, including horizontalvertical-flip, increased sharpness, and rotation 90° for generating PLs. Finally, the ACPL is applied to each target subject, where we use two versions of each sample, an original and a horizontal flip, as an augmented image. It can be noted in Fig. 4a that ACPL improves the target PL in all subjects with an average accuracy of 0.77, indicating the reliability of target samples before the target adaptation.

## D. Visualization of Feature Distributions

To have a better insight into our proposed method, the target feature embeddings of the Biovid dataset are visualized using a t-SNE [39] graph. Our method is compared with Baseline and SImpAI [40] method, i.e., source-only and STA MSDA method illustrated in Fig. 4b. It can be seen that the feature representation in source-only for pain and no-

pain classes is cluttered, not aligned, and category-unaware. Compared to SImpAI, the categories are much more separable from each other, but still, they were not aligned. However, our *Subject-based MSDA* method takes advantage of discrepancy loss to align the target features of the same video much closer to each other, which shows the benefit of reducing the disparity in the target feature alignment process.

#### V. CONCLUSIONS

In this paper, we proposed the Subject-based MSDA technique to incorporate subjects as multiple domains in FER. As subjects have differences in skin color, facial cues, and facial expressions, it makes sense to consider each subject as a different domain and adapt to that in a multi-domain setting. In addition, we proposed a technique to generate reliable target PLs using ACPL before the target adaptation. Extensive experiments have shown that our approach for dealing with many source subjects in target subject adaptation performs better than source-only (no adaptation), as in regular FER training and single UDA approaches. Furthermore, we also compared our technique with the current MSDA methods and achieved higher performance. Finally, we showed that increasing the number of source subjects improves the target performance. However, selecting the relevant source subjects has a much higher impact on the adaptation process (Biovid). In the future, we aim to include more individuals from different datasets to increase the robustness of the target model and perform cross-corpus evaluation.

Acknowledgments: This work was supported in part by the Fonds de recherche du Québec – Santé (FRQS), the Natural Sciences and Engineering Research Council of Canada (NSERC), Canada Foundation for Innovation (CFI), and the Digital Research Alliance of Canada.

#### REFERENCES

- L. F. Barrett, B. Mesquita, K. N. Ochsner, and J. J. Gross. The experience of emotion. *Annu. Rev. Psychol.*, 58:373–403, 2007.
- [2] S. Ben-David, J. Blitzer, K. Crammer, A. Kulesza, F. Pereira, and J. W. Vaughan. A theory of learning from different domains. *Machine learning*, 79:151–175, 2010.
- [3] B. Bozorgtabar, D. Mahapatra, and J.-P. Thiran. Exprada: Adversarial domain adaptation for facial expression analysis. *Pattern Recognition*, 100:107111, 2020.
- [4] C. Chen, W. Xie, W. Huang, Y. Rong, X. Ding, Y. Huang, T. Xu, and J. Huang. Progressive feature alignment for unsupervised domain adaptation. In *Proceedings of the IEEE/CVF conference on computer vision and pattern recognition*, pages 627–636, 2019.
  [5] T. Chen, T. Pu, H. Wu, Y. Xie, L. Liu, and L. Lin. Cross-domain
- [5] T. Chen, T. Pu, H. Wu, Y. Xie, L. Liu, and L. Lin. Cross-domain facial expression recognition: A unified evaluation benchmark and adversarial graph learning. *IEEE transactions on pattern analysis and machine intelligence*, 2021.
  [6] Z. Deng, D. Li, Y.-Z. Song, and T. Xiang. Robust target training for
- [6] Z. Deng, D. Li, Y.-Z. Song, and T. Xiang. Robust target training for multi-source domain adaptation. arXiv preprint arXiv:2210.01676, 2022.
- [7] M. Ghifary, W. B. Kleijn, M. Zhang, D. Balduzzi, and W. Li. Deep reconstruction-classification networks for unsupervised domain adaptation. In *European conference on computer vision*, pages 597– 613. Springer, 2016.
- [8] I. J. Goodfellow, D. Erhan, P. L. Carrier, A. Courville, M. Mirza, B. Hamner, W. Cukierski, Y. Tang, D. Thaler, D.-H. Lee, et al. Challenges in representation learning: A report on three machine learning contests. In *International conference on neural information* processing, pages 117–124. Springer, 2013.
- [9] A. Gretton, K. M. Borgwardt, M. J. Rasch, B. Schölkopf, and A. Smola. A kernel two-sample test. *The Journal of Machine Learning Research*, 13(1):723–773, 2012.
- [10] J. Han, L. Xie, J. Liu, and X. Li. Personalized broad learning system for facial expression. *Multimedia Tools and Applications*, 79(23):16627–16644, 2020.
- [11] K. He, X. Zhang, S. Ren, and J. Sun. Deep residual learning for image recognition. In *Proceedings of the IEEE conference on computer vision* and pattern recognition, pages 770–778, 2016.
- [12] J. Hu, L. Shen, and G. Sun. Squeeze-and-excitation networks. In Proceedings of the IEEE conference on computer vision and pattern recognition, pages 7132–7141, 2018.
- [13] G. Kang, L. Jiang, Y. Wei, Y. Yang, and A. Hauptmann. Contrastive adaptation network for single-and multi-source domain adaptation. *IEEE transactions on pattern analysis and machine intelligence*, 44(4):1793–1804, 2020.
- [14] S. Kitayama, B. Mesquita, and M. Karasawa. Cultural affordances and emotional experience: socially engaging and disengaging emotions in japan and the united states. *Journal of personality and social psychology*, 91(5):890, 2006.
- [15] D. Kollias, P. Tzirakis, M. A. Nicolaou, A. Papaioannou, G. Zhao, B. Schuller, I. Kotsia, and S. Zafeiriou. Deep affect prediction in-thewild: Aff-wild database and challenge, deep architectures, and beyond. *International Journal of Computer Vision*, 127(6):907–929, 2019.
- [16] J. Kossaifi, R. Walecki, Y. Panagakis, J. Shen, M. Schmitt, F. Ringeval, J. Han, V. Pandit, A. Toisoul, B. Schuller, et al. Sewa db: A rich database for audio-visual emotion and sentiment research in the wild. *IEEE transactions on pattern analysis and machine intelligence*, 43(3):1022–1040, 2019.
- [17] D. Li, Y. Yang, Y.-Z. Song, and T. M. Hospedales. Deeper, broader and artier domain generalization. In *Proceedings of the IEEE international conference on computer vision*, pages 5542–5550, 2017.
- [18] S. Li and W. Deng. Deep emotion transfer network for cross-database facial expression recognition. In 2018 24th International Conference on Pattern Recognition (ICPR), pages 3092–3099. IEEE, 2018.
  [19] S. Li, W. Deng, and J. Du. Reliable crowdsourcing and deep
- [19] S. Li, W. Deng, and J. Du. Reliable crowdsourcing and deep locality-preserving learning for expression recognition in the wild. In *Proceedings of the IEEE conference on computer vision and pattern recognition*, pages 2852–2861, 2017.
- recognition, pages 2852–2861, 2017.
  [20] J. Long, E. Shelhamer, and T. Darrell. Fully convolutional networks for semantic segmentation. In *Proceedings of the IEEE conference on computer vision and pattern recognition*, pages 3431–3440, 2015.

- [21] M. Long, H. Zhu, J. Wang, and M. I. Jordan. Unsupervised domain adaptation with residual transfer networks. *Advances in neural information processing systems*, 29, 2016.
  [22] P. Lucey, J. F. Cohn, K. M. Prkachin, P. E. Solomon, and I. Matthews.
- [22] P. Lucey, J. F. Cohn, K. M. Prkachin, P. E. Solomon, and I. Matthews. Painful data: The unbc-mcmaster shoulder pain expression archive database. In 2011 IEEE International Conference on Automatic Face & Gesture Recognition (FG), pages 57–64. IEEE, 2011.
- [23] A. Mollahosseini, B. Hasani, and M. H. Mahoor. Affectnet: A database for facial expression, valence, and arousal computing in the wild. *IEEE Transactions on Affective Computing*, 10(1):18–31, 2017.
  [24] V.-A. Nguyen, T. Nguyen, T. Le, Q. H. Tran, and D. Phung. Stem:
- [24] V.-A. Nguyen, T. Nguyen, T. Le, Q. H. Tran, and D. Phung. Stem: An approach to multi-source domain adaptation with guarantees. In *Proceedings of the IEEE/CVF International Conference on Computer Vision*, pages 9352–9363, 2021.
   [25] R. E. Nisbett and T. Masuda. Culture and point of view. *Proceedings*
- [25] R. E. Nisbett and T. Masuda. Culture and point of view. *Proceedings of the National Academy of Sciences*, 100(19):11163–11170, 2003.
  [26] A. Odena, C. Olah, and J. Shlens. Conditional image synthesis with
- [26] A. Odena, C. Olah, and J. Shlens. Conditional image synthesis with auxiliary classifier gans. In *International conference on machine learning*, pages 2642–2651. PMLR, 2017.
  [27] X. Peng, Q. Bai, X. Xia, Z. Huang, K. Saenko, and B. Wang. Moment
- [27] X. Peng, Q. Bai, X. Xia, Z. Huang, K. Saenko, and B. Wang. Moment matching for multi-source domain adaptation. In *Proceedings of the IEEE/CVF international conference on computer vision*, pages 1406– 1415, 2019.
- [28] R. G. Praveen, E. Granger, and P. Cardinal. Deep weakly supervised domain adaptation for pain localization in videos. In 2020 15th IEEE International Conference on Automatic Face and Gesture Recognition (FG 2020), pages 473–480. IEEE, 2020.
- (FG 2020), pages 473–480. IEEE, 2020.
  [29] K. M. Prkachin. The consistency of facial expressions of pain: a comparison across modalities. *Pain*, 51(3):297–306, 1992.
- [30] G. P. Rajasekhar, E. Granger, and P. Cardinal. Deep domain adaptation with ordinal regression for pain assessment using weakly-labeled videos. *Image and Vision Computing*, 110:104167, 2021.
- [31] C.-X. Ren, Y.-H. Liu, X.-W. Zhang, and K.-K. Huang. Multi-source unsupervised domain adaptation via pseudo target domain. *IEEE Transactions on Image Processing*, 31:2122–2135, 2022.
   [32] S. Ren, K. He, R. Girshick, and J. Sun. Faster r-cnn: Towards real-time
- [32] S. Ren, K. He, R. Girshick, and J. Sun. Faster r-cnn: Towards real-time object detection with region proposal networks. *Advances in neural information processing systems*, 28, 2015.
  [33] A. Ruiz, O. Rudovic, X. Binefa, and M. Pantic. Multi-instance
- [33] A. Ruiz, O. Rudović, X. Binefa, and M. Pantic. Multi-instance dynamic ordinal random fields for weakly supervised facial behavior analysis. *IEEE transactions on image processing*, 27(8):3969–3982, 2018.
- [34] K. Saenko, B. Kulis, M. Fritz, and T. Darrell. Adapting visual category models to new domains. In *European conference on computer vision*, pages 213–226. Springer, 2010.
- [35] M. Scalbert, M. Vakalopoulou, and F. Couzinié-Devy. Multi-source domain adaptation via supervised contrastive learning and confident consistency regularization. arXiv preprint arXiv:2106.16093, 2021.
- [36] D. Sejdinovic, B. Sriperumbudur, A. Gretton, and K. Fukumizu. Equivalence of distance-based and rkhs-based statistics in hypothesis testing. *The annals of statistics*, pages 2263–2291, 2013.
  [37] K. Simonyan and A. Zisserman. Very deep convolutional networks for
- [37] K. Simonyan and A. Zisserman. Very deep convolutional networks for large-scale image recognition. arXiv preprint arXiv:1409.1556, 2014.
  [38] E. Tzeng, J. Hoffman, N. Zhang, K. Saenko, and T. Darrell. Deep
- domain confusion: Maximizing for domain invariance. *arXiv preprint arXiv:1412.3474*, 2014.
- [39] L. Van der Maaten and G. Hinton. Visualizing data using t-sne. *Journal of machine learning research*, 9(11), 2008.
  [40] N. Venkat, J. N. Kundu, D. Singh, A. Revanur, et al. Your classifier can
- [40] N. Venkat, J. N. Kundu, D. Singh, A. Revanur, et al. Your classifier can secretly suffice multi-source domain adaptation. *Advances in Neural Information Processing Systems*, 33:4647–4659, 2020.
- [41] S. Walter, S. Gruss, H. Ehleiter, J. Tan, H. C. Traue, P. Werner, A. Al-Hamadi, S. Crawcour, A. O. Andrade, and G. M. da Silva. The biovid heat pain database data for the advancement and systematic validation of an automated pain recognition system. In 2013 IEEE international conference on cybernetics (CREQ), pages 128–131. IEEE 2013.
- conference on cybernetics (CYBCO), pages 128–131. IEEE, 2013.
  [42] P. Werner, A. Al-Hamadi, and S. Walter. Analysis of facial expressiveness during experimentally induced heat pain. In 2017 Seventh international conference on affective computing and intelligent interaction workshops and demos (ACIIW), pages 176–180. IEEE, 2017.
- [43] R. Xu, Z. Chen, W. Zuo, J. Yan, and L. Lin. Deep cocktail network: Multi-source unsupervised domain adaptation with category shift. In

Proceedings of the IEEE conference on computer vision and pattern recognition, pages 3964–3973, 2018.
[44] K. Yan, W. Zheng, Z. Cui, Y. Zong, T. Zhang, and C. Tang. Unsu-

- [44] K. Yan, W. Zheng, Z. Cui, Y. Zong, T. Zhang, and C. Tang. Unsupervised facial expression recognition using domain adaptation based dictionary learning approach. *Neurocomputing*, 319:84–91, 2018.
- dictionary learning approach. Neurocomputing, 319:84–91, 2018.
  [45] J. Yuan, F. Hou, Y. Du, Z. Shi, X. Geng, J. Fan, and Y. Rui. Self-supervised graph neural network for multi-source domain adaptation. In Proceedings of the 30th ACM International Conference on Multi-media, pages 3907–3916, 2022.
- [46] S. Zhao, B. Li, P. Xu, X. Yue, G. Ding, and K. Keutzer. Madan: multisource adversarial domain aggregation network for domain adaptation. *International Journal of Computer Vision*, 129(8):2399–2424, 2021.
- [47] S. Zhao, G. Wang, S. Zhang, Y. Gu, Y. Li, Z. Song, P. Xu, R. Hu, H. Chai, and K. Keutzer. Multi-source distilling domain adaptation.

In Proceedings of the AAAI Conference on Artificial Intelligence, volume 34, pages 12975–12983, 2020.
[48] J.-Y. Zhu, T. Park, P. Isola, and A. A. Efros. Unpaired image-to-image

- [48] J.-Y. Zhu, T. Park, P. Isola, and A. A. Efros. Unpaired image-to-image translation using cycle-consistent adversarial networks. In *Proceedings* of the IEEE international conference on computer vision, pages 2223– 2232, 2017.
- [49] R. Zhu, G. Sang, and Q. Zhao. Discriminative feature adaptation for cross-domain facial expression recognition. In 2016 International Conference on Biometrics (ICB), pages 1–7. IEEE, 2016.
- Conference on Biometrics (ICB), pages 1–7. IEEE, 2016.
  [50] F. Zhuang, X. Cheng, P. Luo, S. J. Pan, and Q. He. Supervised representation learning: Transfer learning with deep autoencoders. In Twenty-Fourth International Joint Conference on Artificial Intelligence, 2015.