# CMMD: Contrastive Multi-Modal Diffusion for Video-Audio Conditional Modeling

Ruihan Yang\* University of California, Irvine, CA Hannes Gamper, Sebastian Braun Microsoft Research, Redmond, WA

ruihan.yang@uci.edu

{hannes.gamper, sebastian.braun}@microsoft.com

#### **Abstract**

We introduce a multi-modal diffusion model tailored for the bi-directional conditional generation of video and audio. Recognizing the importance of accurate alignment between video and audio events in multi-modal generation tasks, we propose a joint contrastive training loss to enhance the synchronization between visual and auditory occurrences. Our research methodology involves conducting comprehensive experiments on multiple datasets to thoroughly evaluate the efficacy of our proposed model. The assessment of generation quality and alignment performance is carried out from various angles, encompassing both objective and subjective metrics. Our findings demonstrate that the proposed model outperforms the baseline, substantiating its effectiveness and efficiency. Notably, the incorporation of the contrastive loss results in improvements in audio-visual alignment, particularly in the high-correlation video-to-audio generation task. These results indicate the potential of our proposed model as a robust solution for improving the quality and alignment of multi-modal generation, thereby contributing to the advancement of video and audio conditional generation systems.

#### 1. Introduction

Multi-media generation with diffusion models has attracted extensive attention recently. Following breakthroughs in image [34] and audio generation [26], multi-media generation like video remains challenging due to increased data and content size and the added complexity of dealing with both audio and visual components. Challenges for generating multi-modal content include 1) time variant feature maps leading to computationally expensive architecture and 2) audio and video having to be coherent and synchronized in terms of semantics and temporal alignment.

Existing research has predominantly concentrated on unidirectional cross-modal generation, such as producing audio from video cues [28, 54] and vice versa [14, 23]. These approaches typically employ a conditional diffusion model to learn a conditional data distribution p(x|y). Although these models have shown considerable promise, their unidirectional nature is a limitation; a model trained for p(x|y) is not suited for tasks requiring p(y|x). However, Bayes' theorem elucidates that a joint distribution can be decomposed into p(x,y) = p(x|y)p(y) = p(y|x)p(y), suggesting that the construction of a joint distribution inherently encompasses bi-directional conditional distributions. With the advent of the iterative sampling procedure in diffusion models, classifier guidance [2, 12, 45] has emerged as a viable approach for training an unconditional model capable of conditional generation. This approach has been extensively adopted in addressing the inverse problems associated with diffusion models, such as image restoration [16] and text-driven generation [33].

MM-diffusion [37] represents a groundbreaking foray into the simultaneous modeling of video and audio content. The architecture employs a dual U-Net structure, interconnected through cross-attention mechanisms [48], to handle both video and audio signals. Although MM-diffusion demonstrates impressive results in terms of *unconditional* generation quality, it is not without limitations. Firstly, the model's computational complexity, despite the implementation of a random-shift cross-attention mechanism, poses challenges for scaling to higher-resolution videos without the assistance of a separate super-resolution model. Secondly, there is room for improvement in both the performance and the analysis of conditional generation, which could be achieved through careful dataset selection and the application of appropriate evaluation metrics.

In this study, we introduce an improved multi-modal diffusion architecture with focus on bi-directional *conditional* generation of video and audio. This model incorporates an optimized design that more effectively integrates video and audio data for conditional generation tasks. Furthermore, we leverage a novel joint contrastive diffusion loss to improve alignment between video and audio pairs. Our comprehensive experiments, conducted using two different

<sup>\*</sup>Work done while intern at Microsoft Research

datasets, employ both subjective and objective evaluation criteria. We achieve superior quality than the baseline and stronger synchronization without quality loss.

The key contributions can be summarized as follows:

- We present an optimized version of the multi-modal latent-spectrogram diffusion model, featuring an pretrained autoencoder, vocoder and easy fusion component. This design aims to more effectively integrate crossmodality information between video and audio while also enhancing conditional sampling quality.
- Drawing inspiration from uni-modal contrastive learning, we implement a novel contrastive loss function tailored for the joint model. This function is instrumental in enhancing the alignment accuracy for the conditional generation of video-audio pairs.
- Our extensive experimental evaluations, performed on two distinct datasets, AIST++ [25] and EPIC-Sound [13], cover a variety of video-audio scenarios. The assessments, based on a range of subjective and objective metrics demonstrate that our method outperforms the existing MM-diffusion [37] as well as non-contrastive variants derived from our ablation studies.

#### 2. Related Work

**Diffusion Models:** Demonstrating remarkable efficacy in image generation tasks, probabilistic diffusion models have emerged as a robust alternative to highly-optimized Generative Adversarial Networks (GANs) [8]. The superior performance of diffusion models is attributed to their stability during the training process [2, 11, 18, 44, 44, 45]. These models typically employ a parameter-free diffusion process that degrades the original signal, followed by a denoising process using a trained U-Net like architecture to restore the signal. The optimization objective of the diffusion model can be derived from either the variational inference or stochastic differential equation perspectives [11, 45]. Beyond image generation, there has been increasing interest in leveraging diffusion models for conditional generation tasks, including image compression, translation, and enhancement [32, 38, 39, 50]. Recent advancements in diffusion models [34, 35] incorporate the diffusion-denoising process in the latent space, aiming to enhance the scalability of diffusion models for high-resolution images. In light of their impressive results in image-related tasks, it is a logical progression to extend the application of these models to video and audio signals [1, 12, 20, 49, 51, 53]. To learn the joint distribution of a sequence, these models are further refined to account for the temporal coherence of the signals.

# Advancements in Video-Audio Cross-Modality Models: The domain of deep generative models has recently experienced a significant uptick in interest, particularly in the area

of cross-modal generation—an application that is currently undergoing rapid evolution. Historically, the majority of research in this field has been primarily focused on text-tovisual tasks, as evidenced by various studies [5, 24, 41, 53]. However, a discernible trend towards the more intricate audio-video modality has emerged [3, 6, 22], driven by the potential to create more innovative and engaging content within this sphere. Concurrently, diffusion models have begun to assume a pivotal role in related research. These models, with their unique ability to model complex distributions, have found a natural application in the crossmodal generation task. For example, TPoS [14] and Soundini [23] are two recent models that demonstrate proficiency in audio-to-video generation. Their success underscores the potential of diffusion models in this domain. Other models such as CDCD [54] and Diff-Foley [28] specifically target the video-to-audio problem. These models represent a growing interest in reverse modality tasks, expanding the boundaries of what is possible in the realm of cross-modal generation. Notably, MM-diffusion [37], which emphasizes the simultaneous generation of both video and audio, is, to our knowledge, the first model capable of managing both video-to-audio and audio-to-video generation. Despite its impressive performance in low-resolution unconditional generation, its computational efficiency and conditional generation performance warrant further investigation.

## 3. Method

In this section, we provide an overview of the diffusion model employed, followed by a description of the intricacies of the architecture design of the proposed model. Finally, we introduce the joint contrastive loss that enhances the alignment of video and audio components. The overview figure of our model is available in Fig. 1.

#### 3.1. Video-Audio Joint Diffusion Model

**Diffusion models** represent a category of hierarchical latent variable models used for data generation through a series of iterative stochastic denoising steps [11, 42–44]. These models establish a joint distribution encompassing both the original data, denoted as  $\mathbf{x}_0$ , and its perturbed variants  $\mathbf{x}_{1:N}$ . In this framework, there are two key processes at play: the diffusion process, denoted as q, which progressively erases structural information, and its counterpart,  $p_{\theta}$ , which regenerates the structure. These processes involve Markovian dynamics across a sequence of transitional steps [11], symbolized as n and can be described using the following equations:

$$q(\mathbf{x}_{n}|\mathbf{x}_{n-1}) = \mathcal{N}(\mathbf{x}_{n}|\sqrt{1-\beta_{n}}\mathbf{x}_{n-1}, \beta_{n}\mathbf{I});$$

$$p_{\theta}(\mathbf{x}_{n-1}|\mathbf{x}_{n}) = \mathcal{N}(\mathbf{x}_{n-1}|\mu_{\theta}(\mathbf{x}_{n}, n), \beta_{n}\mathbf{I}).$$
(1)

The variance, denoted as  $\beta_n \in (0,1)$ , typically adheres to a predetermined schedule, such as linear or cosine schedul-

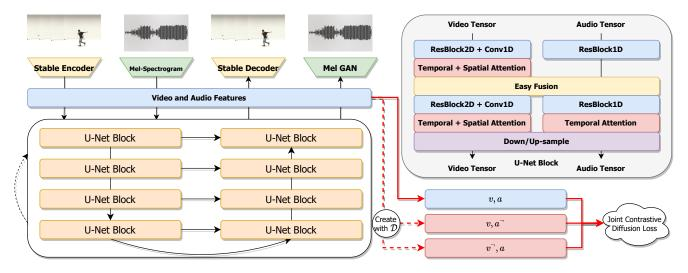


Figure 1. Overview of our proposed architecture and method. The detailed implementation of each U-Net block is depicted in the upper right corner. Training of the diffusion model is performed on latent-spectrogram space.

ing [30]. Notably, the diffusion process is parameter-free, while the denoising process relies on a neural network  $\theta$  to predict the posterior mean.

Denoising diffusion models introduced a practical objective function for training the reverse process [10, 11, 40]:

$$L(\theta, \mathbf{x}_0) = \mathbb{E}_{n,\epsilon}[w(n)||\mathbf{x}_0 - \mathbf{x}_{\theta}(\mathbf{x}_n(\mathbf{x}_0), n)||^2$$
 (2)

where n follows a uniform distribution  $\mathrm{Unif}\{1,...,N\}$ ,  $\epsilon$  is sampled from a standard normal distribution,  $\mathbf{x}_n(\mathbf{x}_0) = \sqrt{\alpha_n}\mathbf{x}_0 + \sqrt{1-\alpha_n}\epsilon$ ,  $\mathbf{x}_\theta(\cdot)$  reconstruct  $\mathbf{x}_0$  and  $\alpha_n = \prod_{i=1}^n (1-\beta_i)$ . This formula characterizes a universal diffusion model loss with an adjustable weighting term, w(n), which connects various parameterizations of the prediction model  $\theta$ :

$$Eq. \mathbf{2} \equiv \mathbb{E}_{n,\epsilon}[||\epsilon - \epsilon_{\theta}(\mathbf{x}_n(\mathbf{x}_0), n)||^2], \text{ when } w(n) = \frac{\alpha_n}{1 - \alpha_n}$$
or  $\mathbb{E}_{n,\epsilon}[||\mathbf{v} - \mathbf{v}_{\theta}(\mathbf{x}_n(\mathbf{x}_0), n)||^2], \text{ when } w(n) = \frac{1}{1 - \alpha_n}$ 
(3)

where  $\epsilon_{\theta}$  represents the most commonly used parameterization in previous works [2, 11, 15, 35, 37, 43], and  $\mathbf{v}_{\theta}$  (velocity) has also shown promising results with a more stable training process [40]. We adopt the latter method to train our model.

**Video-Audio Modeling** Our approach to video-audio joint modeling follows a design analogous to the unimodal diffusion model. Here, the data point  $\mathbf{x}$  comprises two modalities: the video signal  $v_{0..N}$  and audio signal  $a_{0..N}$ . Consequently, the optimization objective resembles the form in Equation 3:

$$\mathcal{L}_{\text{idiff}} = \mathbb{E}_{n,\epsilon}[||\mathbf{v} - \mathbf{v}_{\theta}(v_n, a_n, n)||^2]$$
 (4)

where  ${\bf v}$  represents the velocity parameterization for both video and audio, specifically  ${\bf v}=[\sqrt{\alpha_n}\epsilon_v-\sqrt{1-\alpha_n}v_0,\sqrt{\alpha_n}\epsilon_a-\sqrt{1-\alpha_n}a_0]$ . This implies that the model  ${\bf v}_\theta$  simultaneously predicts two outputs, embodying a joint diffusion model that effectively manages both modalities.

**Guided Conditional Generation** An intriguing aspect of diffusion models is their capacity to enable conditional generation through guidance from a classifier, even in the context of models trained without conditioning [2]. Typically, this guidance method involves an additional classifier,  $p_{\phi}(y|x)$ , and utilizes the gradient term  $\nabla_x p_{\phi}(y|x)$  to adjust the sampling direction during the denoising process.

However, in our model, which considers both video and audio modalities, we can employ a more straightforward *reconstruction guidance* approach [12]. Under a video-to-audio generation scenario, we can formalize conditional generation as follows (audio-to-video shares a similar formulation):

1. 
$$v_n \sim q(v_n|v_0)$$
 with  $\epsilon_v$   
2.  $\mathbf{v}_v, \mathbf{v}_a = \mathbf{v}_\theta(v_n, a_n, n)$   
3.  $\hat{v}_0 = \frac{\sqrt{\alpha_n} \epsilon_v - \mathbf{v}_v}{\sqrt{1 - \alpha_n}}, \bar{a}_0 = \frac{\sqrt{\alpha_n} \epsilon_a - \mathbf{v}_a}{\sqrt{1 - \alpha_n}}$  (5)  
4.  $\hat{a}_0 = \bar{a}_0 - \lambda \sqrt{\alpha_n} \nabla_{a_0} ||v_0 - \hat{v}_0||^2$   
5.  $a_{n-1} = \sqrt{\alpha_{n-1}} \hat{a}_0 + \sqrt{1 - \alpha_{n-1}} \epsilon_a$ 

where the gradient guidance is weighted by  $\lambda$ , and in the case of  $\lambda = 0$ , the generation scheme is equivalent to the *replacement* method [45]. Both  $\epsilon_a$  and  $\epsilon_v$  are drawn from an isotropic Gaussian prior at the start of the iteration. Therefore, these equations depict an intermediate stage of the

conditional generation process using the DDIM sampling method [43]. Although the speed of sampling is not the primary focus of our model, alternative ODE or SDE solvers can be employed to expedite the denoising sampling process [15, 27].

#### 3.2. Architecture

Much like previous works on diffusion models, our architectural framework adheres to the U-Net-based design paradigm [11, 12, 35–37]. However, to effectively process signals originating from dual modalities with distinct dimensionalities, we employ a combination of 2D+1D Residual blocks with Temporal-Spatial attentions for video inputs. For audio inputs, we only use 1D Residual blocks with Temporal Attention. While the foundational structure draws some inspiration from MM-diffusion [37], we have implemented a more efficient feature fusion mechanism tailored to conditional generation requirements.

Latent-Spectrogram Diffusion The training and evaluation of a multi-modal diffusion model can pose significant computational challenges. To address this issue, we adopt a methodology akin to latent diffusion [35] for the purpose of reducing the feature dimensionality. In particular, we employ a pre-trained autoencoder to compress video frames into a concise representation while minimizing the loss of semantic information. This approach not only enables our model to accommodate higher video resolutions within GPU memory limitations but also enhances its ability to capture temporal dependencies in videos [1]. For audio signals, we use a time-frequency representation, specifically the Mel-spectrogram. This transformation yields a more compact representation with frequency channels that closely align with human auditory perception.

**Improved MelGAN Vocoder** The conversion of the generated Mel spectrogram back to an audio waveform was accomplished by training a vocoder on the MelGAN [21] architecture. We incorporated several improvements from the Hifi-GAN [19] model, such as transitioning to a least-squares GAN loss and adjusting the loss weightings, with a particular emphasis on the Mel-spectrogram loss.

Easy Fusion and Implicit Cross-Attention Our model's capacity to handle inputs and outputs from two distinct modalities presents a considerable challenge in terms of aligning feature maps and merging semantic information for cross-modal conditioning. While conventional cross-attention mechanisms [48] offer an approach to bridging these signals, they can become computationally inefficient as the length of time sequences increases. In contrast, MM-Diffusion [37] resorts to randomly truncating time win-

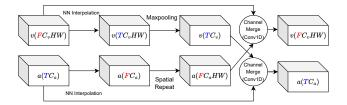


Figure 2. Easy Fusion: For brevity, we use the symbol v to denote video tensors, where F (Frames)  $\times$   $C_v$  (Channels)  $\times$  H (Height)  $\times$  W (Width) represents the shape of the tensor. Similarly, we use the symbol a to represent audio tensors, with T (Timesteps)  $\times$   $C_a$  (Channels) denoting the shape of the audio tensor. v and a tensors are concurrently processed and merged in the final step. NN interpolation represents nearest neighbor interpolation.

dows to alleviate the computational load, yet this method inevitably results in a loss of receptive field.

In response to this challenge, we introduce our easy fusion method, illustrated in Fig. 2. This method incorporates a computationally efficient design, including nearest neighbor, pooling, and repetition, to guarantee that both video and audio tensors maintain consistent temporal/spatial shapes, enabling their concatenation along the channel dimension. Another crucial consideration is that the current most of the U-Net designs for diffusion models incorporates a self-attention module [12, 35, 37], offering the potential to alleviate computational overhead from cross-attention. Within the context of easy fusion, we assume that the attention module can be described by:

$${\sf CrossAttention}(v,a) \cong {\sf SelfAttention}({\sf EasyFusion}(v,a)). \tag{6}$$

We posit that the self-attention operating in this manner implicitly signifies the existence of an inherent cross-attention mechanism, thereby fully leveraging the U-Net architecture without additional attention block.

#### 3.3. Joint Contrastive Training

To improve the synchronization of video and audio in our model, we draw inspiration from the principles of contrastive learning [31]. This approach has proven effective in maximizing the mutual information I(a;v) for video-to-audio conditional generation [28, 54]. The CDCD [54] method seamlessly integrates contrastive loss into the video-to-audio conditional diffusion models, as given by

$$\mathcal{L}_{\text{cont}} := \mathbb{E}_{A} \log \left[ 1 + \frac{p_{\theta}(a_{0:N})}{q(a_{0:N}|v_{0})} M \mathbb{E}_{A'} \left[ \frac{p_{\theta}(a_{0:N}^{\neg}|v_{0})}{q(a_{0:N}^{\neg})} \right] \right]$$

$$\equiv \mathcal{L}_{\text{cdiff}}(a_{0:N}, v_{0}) - \eta \sum_{a_{0}^{\neg} \in A'} \mathcal{L}_{\text{cdiff}}(a_{0:N}^{\neg}, v_{0})$$
(7)

Here,  $L_{\rm cdiff}$  represents the unimodal conditional diffusion loss, where v denotes the conditioning videos, and M and  $\eta$  denote the number of negative samples. Set A encompasses the true corresponding audio samples, and A' denotes the set of mismatched negative samples within one batch.

The above formulation pertains to training a classifier-free conditional diffusion model. To adapt this approach to our joint diffusion loss, as described in Eq. (4), we observe that we are training an implicit conditional diffusion model  $p_{\theta}(a_{n-1}|a_n,v_n)$ . Eq. (5) demonstrates that  $v_n$  can be directly calculated during conditional generation:

$$v_n \sim q(v_n|v_0) = \sqrt{\alpha_n}v_0 + \sqrt{1 - \alpha_n}\epsilon_v \tag{8}$$

which implies that  $v_{1:N}$  is fixed with a given  $\epsilon_v$  and  $v_0$ . Given this deterministic relationship between  $v_n$  and  $v_0$ , we can assume  $p_{\theta}(a_{n-1}|a_n,v_0)\approx p_{\theta}(a_{n-1}|a_n,v_n)$  in Eq. (7). Thus, we can bridge Eq. (7) to our jointly trained multimodal diffusion model. For video-to-audio generation, we can follow the same method above by swapping v and a. Finally, the resulting joint contrastive loss can be represented by the following three terms:

$$\mathcal{L}_{\text{cont}} = \mathcal{L}_{\text{jdiff}}(a_{0:N}, v_{0:N}) - \eta \mathbb{E}_{a_0^{\neg} \sim A'} \mathcal{L}_{\text{jdiff}}(a_{0:N}^{\neg}, v_{0:N}) - \eta \mathbb{E}_{v_0^{\neg} \sim V'} \mathcal{L}_{\text{jdiff}}(a_{0:N}, v_{0:N}^{\neg})$$
(9)

where V' denotes the set of negative samples for  $a_0$  and  $\eta$  adjusts the weight of the contrastive term. It's important to note that, instead of iterating over all the V' and A' samples, we choose to randomly draw a subset from them per gradient descent step to reduce GPU memory consumption.

**Creating Negative Samples** In absence of a pre-existing high-quality dataset for contrastive learning, we can generate negative samples through data augmentation. Specifically, we employ the following methods to create V' and A' in the context of paired positive data a,v. For brevity, we will only outline the generation of negative audio samples  $a^{\neg}$ . The creation of negative videos  $v^{\neg}$  follows a similar formulation:

- Random Temporal Shifts: We apply random temporal shifts to *a*, moving it backward or forward by a random duration within some hundreds of milliseconds.
- Random Segmentation and Swapping: We randomly draw a separate audio segment, denoted as  $a_d$ , with the same length as a. Subsequently, we sample a random split point on both  $a_d$  and a, allowing us to construct  $a^-$  as either concatenate  $(a_d^{\text{left}}, a_d^{\text{right}})$  or concatenate  $(a_d^{\text{left}}, a_d^{\text{right}})$ .
- Random Swapping: In this method, we randomly select a
  different audio segment, a<sub>d</sub>, of the same length as a, and
  substitute a with a<sub>d</sub>.

The detailed training procedure is outlined in Algorithm 1.

**Algorithm 1** Training the joint video-audio diffusion model with a contrastive loss.  $\mathcal{D}$  denotes the training dataset.

```
repeat v_0, a_0 \sim \mathcal{D} Create V' and A' with \mathcal{D} and v_0, a_0 v_0^{\neg}, a_0^{\neg} \sim V', A' \text{ # draw multiple negative samples} n \sim \mathcal{U}(1, 2, ..., N) (\epsilon_a, \epsilon_a^{\neg}, \epsilon_v, \epsilon_v^{\neg}) \sim \mathcal{N}(\mathbf{0}, \mathbf{I}) (a_n, v_n) = \sqrt{\alpha_n}(a_0, v_0) + \sqrt{1 - \alpha_n}(\epsilon_a, \epsilon_v) (a_n^{\neg}, v_n^{\neg}) = \sqrt{\alpha_n}(a_0^{\neg}, v_0^{\neg}) + \sqrt{1 - \alpha_n}(\epsilon_a^{\neg}, \epsilon_v^{\neg}) L = ||\mathbf{v} - \mathbf{v}_{\theta}(v_n, a_n, n)||^2 L^{\neg} = ||\mathbf{v} - \mathbf{v}_{\theta}(v_n^{\neg}, a_n, n)||^2 + ||\mathbf{v} - \mathbf{v}_{\theta}(v_n, a_n^{\neg}, n)||^2 L_{\text{cont}} = L - \eta L^{\neg} \theta = \theta - \varepsilon \nabla_{\theta} L_{\text{cont}} \text{ (learning rate: } \varepsilon\text{)} until converge
```

### 4. Experiments

This section details the comprehensive evaluation of our Contrastive Muldi-Modal Diffusion (CMMD) model, which we conducted using both subjective and objective measures on two distinct datasets. Furthermore, we demonstrate the speedup of our model resulting from its more efficient design. Additional details and results will be available in supplemental material.

**Datasets** Our evaluation leverages two datasets, each offering unique challenges and scenarios within the audiovideo domain: **AIST++** [25] is derived from the AIST Dance Database [46]. This dataset features street dance videos with accompanying music. It serves a dual purpose in our evaluation, being used for both video-to-audio and audio-to-video tasks. The **EPIC-Sound** [13] dataset consists of first-person view video recordings that capture a variety of kitchen activities, such as cooking, that are characterized by a strong audio-visual correlation. Due to the significant motion and camera movement in the videos, which complicates visual learning, we use EPIC-Sound exclusively for video-to-audio evaluation.

**Baselines** The MM-Diffusion model [37] stands as the only known baseline capable of handling both video-to-audio and audio-to-video synthesis tasks. For our comparison, we employed the official MM-Diffusion implementation, utilizing weights trained on the 1.6 s 10fps AIST++ dataset at a resolution of  $64 \times 64$ . Additionally, we present results from nCMMD, a variant of our CMMD model that does not incorporate contrastive loss.

**Feature Extraction & Data Preprocessing** We sampled 18 frames from 10 fps video sequences and the corresponding 1.8s audio at 16kHz. Video frames underwent center




Figure 3. Conditioning video (top) with ground truth spectrogram below. The two bottom spectrograms show the generated audio with CMMD and nCMMD conditioned on the video. Sound events are highlighted with a green circle for matches and a red circle for mismatches.




Figure 4. Generated video with CMMD conditioned on the audio shown as spectrogram above.

cropping and resizing to a  $128 \times 128$  resolution, or optionally downsampling to  $64 \times 64$  for a comparison with the MM-Diffusion baseline. The audio samples represented in a Mel Spectrogram have 80 channels and 112 time steps. During test time, we use twice the training sequence length, i.e., 36 video frames, if not specified otherwise.

As outlined in Section 3.2, we encoded videos using the Gaussian VAE from the Stable Diffusion project [35], which effectively reduces image resolution by a factor of eight in both width and height. We utilized the pre-trained model weights<sup>1</sup> without further fine-tuning.

For audio features, we transformed waveforms sampled at 16 kHz into 80-bin mel spectrograms using a Short-Time Fourier Transform (STFT) with a 32 ms window and 50% overlap, yielding a time resolution of 16 ms. The MelGAN vocoder was improved by the loss weightings from Hifi-GAN [19] and notably improved by training on sequences of 4 s, as opposed to the originally suggested 0.5 s. This adjustment aligns with the MelGAN architecture's receptive field of approximately 1.6 s. The vocoder was trained on the entire AudioSet [7] to ensure a broad sound reconstruction capability.

Model	time	#params	video dim	latent dim	ms/FE
(n)CMMD	1.8s	106M	$128 \times 128$	$16 \times 16$	136
(n)CMMD	1.8s	106M	$512 \times 512$	$64 \times 64$	299
MM-Diff [37]	1.6s	133M	$64 \times 64$	-	721

Table 1. Comparison of model size and computational complexity, where ms/FE represents milliseconds per function evaluation; (n)CMMD operates on a downsampled latent representation.

**Model Hyperparameters** Our nCMMD model was trained over 700,000 gradient steps with a batch size of 8 for versions excluding contrastive loss. For the full-fledged CMMD model, we began fine-tuning from a checkpoint at 400,000 steps of the nCMMD with  $\eta=5\times10^{-5}$  suggested by CDCD [54], continuing until 700,000 steps with a reduced batch size of 2. The Adam optimizer was employed with an initial learning rate of  $1\times10^{-4}$ , which was exponentially annealed every 80,000 steps until  $2\times10^{-5}$ . To create contrastive samples, we applied random shifts of 2-4 frames (equivalent to 200-400 ms) to either video or audio. We employ a cosine variance schedule for  $\alpha_n$ , and utilize 200 DDIM sampling steps for conditional generation.

#### 4.1. Model Efficiency and Size

Before generative performance evaluation, we present a comparative evaluation of the inference efficiency between different backbone U-Net models on RTX Titan, as summarized in Table 1. To ensure a fair comparison, both models were executed on a  $64 \times 64$  resolution space with a batch size of one. Notably, for (n)CMMD, this  $64^2$ -dimensional latent space is equivalent to operating on a  $512 \times 512$  pixel space. For MM-Diffusion, we activated gradient caching for the best performance. Our evaluation involved a series of 100 denoising steps applied to video-to-audio generation tasks, from which we derived the average runtime. Additionally, the (n)CMMD model processed sequences of 1.8 s in length, compared to the 1.6 s sequences used by MM-Diffusion. Despite handling longer sequences, our model demonstrated a significant performance advantage, operating more than twice as fast and requiring 20% fewer parameters than the baseline model.

#### 4.2. Metrics

**Fréchet Distance** Objective metrics to capture the perceived quality of video and audio are often difficult to develop and have many imperfections. Especially in generative tasks, where new content is created and no ground truth is available, such metrics are to be used with care. Popular approaches are statistical metrics, which compare generated and reference distributions in some embedding space, such as the *Fréchet Audio Distance (FAD)* [17] and *Fréchet Video Distance (FVD)* [47]. We assess FVD in a pairwise manne [49, 51]: calculating the score between the condi-

<sup>&</sup>lt;sup>1</sup>https://huggingface.co/stabilityai/sd-vae-ft-mse

	CMMD	nCMMD	MM-Diff [37]
16 frames (64)	623	633	945
18 frames (64)	873	905	1351
32 frames (64)	858	947	1540
18 frames (128)	989	1088	-
36 frames (128)	958	1093	-

Table 2. FVD results (AIST++). Numbers in parentheses indicate the resolution of the evaluated frames.

tional generation results and the corresponding ground truth test sets. To measure audio quality, we calculate FAD using CLAP embeddings [4], which have been shown recently in [9] to represent acoustic quality much better than the widely used VGGish features. FAD scores are calculated using the FAD toolkit [9] both individually for each generated sample and for the entire set of samples generated by one model, using the test set as a reference.

**Temporal Alignment** For the dancing videos from AIST++, to evaluate the temporal alignment of generated music, we use a beat tracking approach similarly as in [37] to measure the rhythmic synchronicity. The music beats are estimated using librosa [29] beat tracker and the hit rate between beats of generated and ground truth audio is computed. We propose to use a tolerance of  $\pm 100$  ms, which corresponds approximately to the average perceivable audio-visual synchronicity thresholds found in literature [52]. For reference, we also use a larger tolerance of  $\pm 500$  ms, to show how significantly this can improve accuracy. Since the beat tracking method is applicable only to musical content, we reserve the alignment assessment for EPIC-Sound to subjective evaluation.

**Subjective Evaluation** We conducted a user study with 14 participants to evaluate the audio-visual quality and synchronicity. For each example, we asked two or three questions about the quality of the generated content and the temporal alignment of video and audio events on MOS scales from 1 (worst) to 5 (best). Specifically, for *generated video*, we asked to rate the *video quality* and the *temporal alignment*. For *audio generation* from AIST++ dance videos, we asked to rate separately the *acoustic* and *musical quality*, and the *temporal synchronization* of the dancer to the music. For the EPIC-Sound cases, we asked to rate the *acoustic* and *semantic quality*, and the *temporal synchronization* of events. Semantic quality refers to whether the type of sounds heard make sense given the scene seen in the video without paying attention to temporal synchronization.

#### 4.3. Objective Evaluation Results

The FVD results for the proposed model and baseline comparisons are presented in Table 2. The results demonstrate

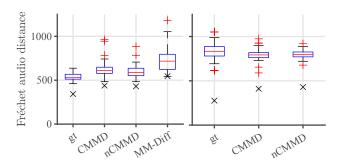


Figure 5. Per-sample (boxes) and per-set (×) Frechet audio distance (FAD) results for AIST++ (left) and EPIC-Sound (right). FAD is calculated using CLAP embeddings with the respective test set as reference. Note that the per-set FAD scores for ground truth (gt) are larger than zero as only the small subset of the test set used in the evaluation is compared to the whole test set used as reference. Comparing FAD scores for identical set sizes avoids sample size bias [9].

that (n)CMMD outperforms MM-Diffusion across various resolutions and sequence lengths, with CMMD showing a slight advantage over nCMMD. Notably, we observed a more noticeable decline in performance for MM-Diffusion when the generation sequence length deviated from the length used during training.

Fig. 5 illustrates the comparison of audio quality in a video-to-audio generation scenario. Our CMMD model surpasses the baseline in AIST++ music audio quality, as demonstrated by both per-sample FAD [9] and batch FAD metrics. However, when compared to nCMMD, the improvement is modest, and this observation holds true for both the AIST++ and EPIC-Sound datasets.

Table 3 presents the beat alignment results for the AIST++ audios. The table compares three different methods: CMMD, nCMMD, and MM-Diffusion. In terms of beat tracking accuracy within a 100 ms tolerance, CMMD performs the best, showing a improvement of 1-4%. For a more lenient tolerance of 500 ms, nCMMD demonstrates slightly higher accuracy with a hit rate of 91%. However, the difference in hit rates between nCMMD and CMMD is not substantial. It's important to note that a larger tolerance window allows for more flexibility in matching the beat timing, which may result in a higher hit rate but potentially less precise alignment with the reference beats.

In the generation processes of audios for EPIC-Sound and videos for AIST++, our primary reliance is on subjective evaluation, given the absence of robust metrics. To supplement this assessment, we present EPIC-Sound audio generation visualization provided in Fig. 3, where we can observe that CMMD has better alignment with the ground truth than nCMMD in terms of sound event matching. Additionally, Fig. 4 presents a qualitative sample showcasing audio-to-video generation in the context of AIST++.

	CMMD	nCMMD	MM-Diff [37]
Hitrate (500 ms)	89%	91%	89%
Hitrate (100 ms)	45%	44%	41%

Table 3. Comparison of Beat Tracking Accuracy (AIST++). The values in parentheses indicate the allowable margin of error for beat timing, with a smaller window representing a stricter standard. Higher hit rates within lower tolerance thresholds signify superior temporal alignment.

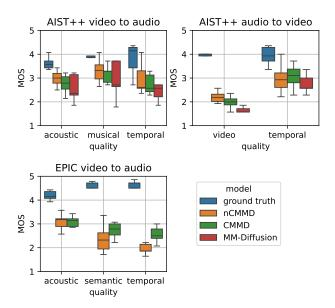


Figure 6. Subjective results from user study for AIST++ dance video conditioned audio generation (top left), audio conditioned video generation (top right), and EPIC-Sound video conditioned audio generation (bottom left).

#### 4.4. Subjective Evaluation Results

In the subjective evaluation we used 85 videos. We used 5 different conditions (audio or video as conditioning), two different sample generations per CMMD and nCMMD model, one sample each per ground truth and baseline. For AIST++ we evaluated audio to video and video to audio generation. For EPIC-Sound, we evaluated only video to audio and there is no MM-Diffusion baseline available.

The Mean Opinion Scores (MOS) are shown as boxplots in Fig. 6. We can see that the raters reliably detected the ground truth samples giving it the highest score, though often the scale was not used fully. For the generated dance visuals from AIST++ audio (Fig. 6 top right), we can observe a significantly higher rating of our proposed models over MM-Diffusion baseline. The nCMMD model has a slightly higher video quality, but the difference is at the border of significance. The CMMD model shows a trending but non-significant better temporal alignment than

nCMMD. We tested statistical significance with Wilcoxon signed-rank test with p-value < 0.05.

For audio generation based on AIST++ dance video conditions (Fig. 6 top left), we can not observe statistically significant differences between the models and the baseline, although also here a slight but insignificant trend of better quality for the non-contrastive loss is observed. The proposed models have a lower quality spread than the baseline.

For audio generation from EPIC-Sound videos (Fig. 6 bottom left), CMMD significantly outperforms nCMMD in terms of semantic quality and temporal alignment due to the use of the contrastive loss.

#### 4.5. Discussion

The results on the EPIC-Sound and AIST++ audio to video show a very clear benefit of the contrastive loss to enforce stronger temporal synchronization and semantic alignment. Some results however indicate that it may be possible that the model trades off a small amount of quality for better synchronization in some cases. This can be seen in minimally better FAD scores for the nCMMD model in Fig. 5 and slightly lower trending acoustic quality and video quality in AIST++ (see Fig. 6). On the other hand, FVD suggests slightly better performance for CMMD. Note that those trends are statistically not significant, so we can conclude a comparable audio and video quality of CMMD and nCMMD, while CMMD significantly improves temporal synchronization. The temporal synchronization results are generally less conclusive for the AIST++ dance data, possibly due to the fact that the alignment of human dancers with music may be harder to judge for several reasons: 1) the dancers may vary in tempo or their internal rhythm may be judged in ambiguous ways. 2) being off by one or two full beats may appear as being in sync again.

#### 5. Conclusion

The multi-modal diffusion model we presented marks an advancement in the field of bi-directional conditional generation of video and audio. The introduction of the more effective and efficient design and the joint contrastive loss were shown to be beneficial improvements. Our experiments across various datasets validate our model's superior performance over existing baselines. The model not only excels in the quality of generation but also shows advantage in alignment performance, especially in scenarios demanding tight audio-visual correlation. This research paves the way for future innovations in video and audio conditional generation. Moving forward, the model can serve as a foundational architecture for subsequent developments aimed at further refining the quality and alignment of generated video-audio contents.

#### References

- [1] Andreas Blattmann, Robin Rombach, Huan Ling, Tim Dockhorn, Seung Wook Kim, Sanja Fidler, and Karsten Kreis. Align your latents: High-resolution video synthesis with latent diffusion models. In *Proceedings of the IEEE/CVF Conference on Computer Vision and Pattern Recognition*, pages 22563–22575, 2023. 2, 4
- [2] Prafulla Dhariwal and Alexander Nichol. Diffusion models beat gans on image synthesis. *Advances in neural information processing systems*, 34:8780–8794, 2021. 1, 2, 3
- [3] Shangzhe Di, Zeren Jiang, Si Liu, Zhaokai Wang, Leyan Zhu, Zexin He, Hongming Liu, and Shuicheng Yan. Video background music generation with controllable music transformer. In *Proceedings of the 29th ACM International Conference on Multimedia*, pages 2037–2045, 2021. 2
- [4] Benjamin Elizalde, Soham Deshmukh, Mahmoud Al Ismail, and Huaming Wang. Clap learning audio concepts from natural language supervision. In ICASSP 2023 - 2023 IEEE International Conference on Acoustics, Speech and Signal Processing (ICASSP), pages 1–5, 2023. 7
- [5] Oran Gafni, Adam Polyak, Oron Ashual, Shelly Sheynin, Devi Parikh, and Yaniv Taigman. Make-a-scene: Scenebased text-to-image generation with human priors. In European Conference on Computer Vision, pages 89–106. Springer, 2022. 2
- [6] Songwei Ge, Thomas Hayes, Harry Yang, Xi Yin, Guan Pang, David Jacobs, Jia-Bin Huang, and Devi Parikh. Long video generation with time-agnostic vqgan and timesensitive transformer. In European Conference on Computer Vision, pages 102–118. Springer, 2022. 2
- [7] Jort F. Gemmeke, Daniel P. W. Ellis, Dylan Freedman, Aren Jansen, Wade Lawrence, R. Channing Moore, Manoj Plakal, and Marvin Ritter. Audio set: An ontology and human-labeled dataset for audio events. In *Proc. IEEE ICASSP* 2017, New Orleans, LA, 2017. 6
- [8] Ian Goodfellow, Jean Pouget-Abadie, Mehdi Mirza, Bing Xu, David Warde-Farley, Sherjil Ozair, Aaron Courville, and Yoshua Bengio. Generative adversarial nets. Advances in neural information processing systems, 27, 2014. 2
- [9] Azalea Gui, Hannes Gamper, Sebastian Braun, and Dimitra Emmanouilidou. Adapting frechet audio distance for generative music evaluation, 2023. 7
- [10] Tiankai Hang, Shuyang Gu, Chen Li, Jianmin Bao, Dong Chen, Han Hu, Xin Geng, and Baining Guo. Efficient diffusion training via min-snr weighting strategy. *arXiv preprint arXiv:2303.09556*, 2023. 3
- [11] Jonathan Ho, Ajay Jain, and Pieter Abbeel. Denoising diffusion probabilistic models. *Advances in Neural Information Processing Systems*, 33:6840–6851, 2020. 2, 3, 4
- [12] Jonathan Ho, Tim Salimans, Alexey Gritsenko, William Chan, Mohammad Norouzi, and David J Fleet. Video diffusion models. In *Advances in Neural Information Processing Systems*, pages 8633–8646. Curran Associates, Inc., 2022. 1, 2, 3, 4
- [13] Jaesung Huh, Jacob Chalk, Evangelos Kazakos, Dima Damen, and Andrew Zisserman. EPIC-SOUNDS: A Large-Scale Dataset of Actions that Sound. In *IEEE Interna-*

- tional Conference on Acoustics, Speech, & Signal Processing (ICASSP), 2023. 2, 5
- [14] Yujin Jeong, Wonjeong Ryoo, Seunghyun Lee, Dabin Seo, Wonmin Byeon, Sangpil Kim, and Jinkyu Kim. The power of sound (tpos): Audio reactive video generation with stable diffusion. In *Proceedings of the IEEE/CVF International Conference on Computer Vision*, pages 7822–7832, 2023. 1,
- [15] Tero Karras, Miika Aittala, Timo Aila, and Samuli Laine. Elucidating the design space of diffusion-based generative models. Advances in Neural Information Processing Systems, 35:26565–26577, 2022. 3, 4
- [16] Bahjat Kawar, Michael Elad, Stefano Ermon, and Jiaming Song. Denoising diffusion restoration models. Advances in Neural Information Processing Systems, 35:23593–23606, 2022.
- [17] Kevin Kilgour, Mauricio Zuluaga, Dominik Roblek, and Matthew Sharifi. Fr\'echet Audio Distance: A Metric for Evaluating Music Enhancement Algorithms, 2019. arXiv:1812.08466 [cs, eess]. 6
- [18] Diederik Kingma, Tim Salimans, Ben Poole, and Jonathan Ho. Variational diffusion models. Advances in neural information processing systems, 34:21696–21707, 2021. 2
- [19] Jungil Kong, Jaehyeon Kim, and Jaekyoung Bae. HiFi-GAN: Generative adversarial networks forefficient and high fidelity speech synthesis. In *Proceedings of 34th Conference on Neural Information Processing Systems*, 2020. 4, 6, 1
- [20] Zhifeng Kong, Wei Ping, Jiaji Huang, Kexin Zhao, and Bryan Catanzaro. Diffwave: A versatile diffusion model for audio synthesis. arXiv preprint arXiv:2009.09761, 2020. 2
- [21] Kundan Kumar, Rithesh Kumar, Thibault De Boissiere, Lucas Gestin, Wei Zhen Teoh, Jose Sotelo, Alexandre De Brebisson, Yoshua Bengio, and Aaron C Courville. Melgan: Generative adversarial networks for conditional waveform synthesis. Advances in neural information processing systems, 32, 2019. 4, 1
- [22] Seung Hyun Lee, Gyeongrok Oh, Wonmin Byeon, Chanyoung Kim, Won Jeong Ryoo, Sang Ho Yoon, Hyunjun Cho, Jihyun Bae, Jinkyu Kim, and Sangpil Kim. Sound-guided semantic video generation. In *European Conference on Computer Vision*, pages 34–50. Springer, 2022. 2
- [23] Seung Hyun Lee, Sieun Kim, Innfarn Yoo, Feng Yang, Donghyeon Cho, Youngseo Kim, Huiwen Chang, Jinkyu Kim, and Sangpil Kim. Soundini: Sound-guided diffusion for natural video editing. arXiv preprint arXiv:2304.06818, 2023. 1, 2
- [24] Bowen Li, Xiaojuan Qi, Thomas Lukasiewicz, and Philip Torr. Controllable text-to-image generation. Advances in Neural Information Processing Systems, 32, 2019. 2
- [25] Ruilong Li, Shan Yang, David A. Ross, and Angjoo Kanazawa. Learn to dance with aist++: Music conditioned 3d dance generation, 2021. 2, 5
- [26] Haohe Liu, Qiao Tian, Yi Yuan, Xubo Liu, Xinhao Mei, Qiuqiang Kong, Yuping Wang, Wenwu Wang, Yuxuan Wang, and Mark D. Plumbley. Audioldm 2: Learning holistic audio generation with self-supervised pretraining, 2023. 1
- [27] Cheng Lu, Yuhao Zhou, Fan Bao, Jianfei Chen, Chongxuan Li, and Jun Zhu. Dpm-solver: A fast ode solver for diffusion

- probabilistic model sampling in around 10 steps. *Advances in Neural Information Processing Systems*, 35:5775–5787, 2022. 4
- [28] Simian Luo, Chuanhao Yan, Chenxu Hu, and Hang Zhao. Diff-foley: Synchronized video-to-audio synthesis with latent diffusion models. *arXiv preprint arXiv:2306.17203*, 2023. 1, 2, 4
- [29] Brian McFee, Matt McVicar, Daniel Faronbi, Iran Roman, Matan Gover, Stefan Balke, Scott Seyfarth, Ayoub Malek, Colin Raffel, Vincent Lostanlen, Benjamin van Niekirk, Dana Lee, Frank Cwitkowitz, Frank Zalkow, Oriol Nieto, Dan Ellis, Jack Mason, Kyungyun Lee, Bea Steers, Emily Halvachs, Carl Thomé, Fabian Robert-Stöter, Rachel Bittner, Ziyao Wei, Adam Weiss, Eric Battenberg, Keunwoo Choi, Ryuichi Yamamoto, CJ Carr, Alex Metsai, Stefan Sullivan, Pius Friesch, Asmitha Krishnakumar, Shunsuke Hidaka, Steve Kowalik, Fabian Keller, Dan Mazur, Alexandre Chabot-Leclerc, Curtis Hawthorne, Chandrashekhar Ramaprasad, Myungchul Keum, Juanita Gomez, Will Monroe, Viktor Andreevitch Morozov, Kian Eliasi, nullmightybofo, Paul Biberstein, N. Dorukhan Sergin, Romain Hennequin, Rimvydas Naktinis, beantowel, Taewoon Kim, Jon Petter Åsen, Joon Lim, Alex Malins, Darío Hereñú, Stef van der Struijk, Lorenz Nickel, Jackie Wu, Zhen Wang, Tim Gates, Matt Vollrath, Andy Sarroff, Xiao-Ming, Alastair Porter, Seth Kranzler, Voodoohop, Mattia Di Gangi, Helmi Jinoz, Connor Guerrero, Abduttayyeb Mazhar, toddrme2178, Zvi Baratz, Anton Kostin, Xinlu Zhuang, Cash TingHin Lo, Pavel Campr, Eric Semeniuc, Monsij Biswal, Shayenne Moura, Paul Brossier, Hojin Lee, and Waldir Pimenta. librosa/librosa: 0.10.1, 2023. 7
- [30] Alexander Quinn Nichol and Prafulla Dhariwal. Improved denoising diffusion probabilistic models. In *International Conference on Machine Learning*, pages 8162–8171. PMLR, 2021. 3
- [31] Aaron van den Oord, Yazhe Li, and Oriol Vinyals. Representation learning with contrastive predictive coding. arXiv preprint arXiv:1807.03748, 2018. 4
- [32] Konpat Preechakul, Nattanat Chatthee, Suttisak Wizadwongsa, and Supasorn Suwajanakorn. Diffusion autoencoders: Toward a meaningful and decodable representation. In *IEEE Conference on Computer Vision and Pattern Recognition (CVPR)*, 2022. 2
- [33] Aditya Ramesh, Mikhail Pavlov, Gabriel Goh, Scott Gray, Chelsea Voss, Alec Radford, Mark Chen, and Ilya Sutskever. Zero-shot text-to-image generation. In *International Conference on Machine Learning*, pages 8821–8831. PMLR, 2021.
- [34] Aditya Ramesh, Prafulla Dhariwal, Alex Nichol, Casey Chu, and Mark Chen. Hierarchical text-conditional image generation with clip latents. arXiv preprint arXiv:2204.06125, 2022. 1, 2
- [35] Robin Rombach, Andreas Blattmann, Dominik Lorenz, Patrick Esser, and Björn Ommer. High-resolution image synthesis with latent diffusion models. In *Proceedings of* the IEEE/CVF Conference on Computer Vision and Pattern Recognition, pages 10684–10695, 2022. 2, 3, 4, 6

- [36] Olaf Ronneberger, Philipp Fischer, and Thomas Brox. Unet: Convolutional networks for biomedical image segmentation. In *International Conference on Medical image computing and computer-assisted intervention*, pages 234–241. Springer, 2015.
- [37] Ludan Ruan, Yiyang Ma, Huan Yang, Huiguo He, Bei Liu, Jianlong Fu, Nicholas Jing Yuan, Qin Jin, and Baining Guo. Mm-diffusion: Learning multi-modal diffusion models for joint audio and video generation. In *Proceedings of the IEEE/CVF Conference on Computer Vision and Pattern Recognition*, pages 10219–10228, 2023. 1, 2, 3, 4, 5, 6, 7, 8
- [38] Chitwan Saharia, William Chan, Huiwen Chang, Chris Lee, Jonathan Ho, Tim Salimans, David Fleet, and Mohammad Norouzi. Palette: Image-to-image diffusion models. In ACM SIGGRAPH 2022 Conference Proceedings, pages 1– 10, 2022. 2
- [39] Chitwan Saharia, Jonathan Ho, William Chan, Tim Salimans, David J Fleet, and Mohammad Norouzi. Image super-resolution via iterative refinement. *IEEE Transactions on Pattern Analysis and Machine Intelligence*, 2022. 2
- [40] Tim Salimans and Jonathan Ho. Progressive distillation for fast sampling of diffusion models. In *International Confer*ence on Learning Representations, 2022. 3
- [41] Uriel Singer, Adam Polyak, Thomas Hayes, Xi Yin, Jie An, Songyang Zhang, Qiyuan Hu, Harry Yang, Oron Ashual, Oran Gafni, et al. Make-a-video: Text-to-video generation without text-video data. arXiv preprint arXiv:2209.14792, 2022. 2
- [42] Jascha Sohl-Dickstein, Eric Weiss, Niru Maheswaranathan, and Surya Ganguli. Deep unsupervised learning using nonequilibrium thermodynamics. In *International Confer*ence on Machine Learning, pages 2256–2265. PMLR, 2015.
- [43] Jiaming Song, Chenlin Meng, and Stefano Ermon. Denoising diffusion implicit models. In *International Conference on Learning Representations*, 2021. 3, 4
- [44] Yang Song and Stefano Ermon. Generative modeling by estimating gradients of the data distribution. Advances in Neural Information Processing Systems, 32, 2019.
- [45] Yang Song, Jascha Sohl-Dickstein, Diederik P Kingma, Abhishek Kumar, Stefano Ermon, and Ben Poole. Score-based generative modeling through stochastic differential equations. In *International Conference on Learning Representations*, 2021. 1, 2, 3
- [46] Shuhei Tsuchida, Satoru Fukayama, Masahiro Hamasaki, and Masataka Goto. Aist dance video database: Multi-genre, multi-dancer, and multi-camera database for dance information processing. In *Proceedings of the 20th International Society for Music Information Retrieval Conference, ISMIR 2019*, Delft, Netherlands, 2019. 5
- [47] Thomas Unterthiner, Sjoerd van Steenkiste, Karol Kurach, Raphael Marinier, Marcin Michalski, and Sylvain Gelly. Towards accurate generative models of video: A new metric & challenges. arXiv preprint arXiv:1812.01717, 2018. 6
- [48] Ashish Vaswani, Noam Shazeer, Niki Parmar, Jakob Uszkoreit, Llion Jones, Aidan N Gomez, Łukasz Kaiser, and Illia Polosukhin. Attention is all you need. *Advances in neural information processing systems*, 30, 2017. 1, 4

- [49] Vikram Voleti, Alexia Jolicoeur-Martineau, and Chris Pal. Mcvd-masked conditional video diffusion for prediction, generation, and interpolation. Advances in Neural Information Processing Systems, 35:23371–23385, 2022. 2, 6
- [50] Ruihan Yang and Stephan Mandt. Lossy image compression with conditional diffusion models. arXiv preprint arXiv:2209.06950, 2022. 2
- [51] Ruihan Yang, Prakhar Srivastava, and Stephan Mandt. Diffusion probabilistic modeling for video generation. arXiv preprint arXiv:2203.09481, 2022. 2, 6
- [52] Audrey C. Younkin and Philip J. Corriveau. Determining the amount of audio-video synchronization errors perceptible to the average end-user. *IEEE Transactions on Broadcasting*, 54(3):623–627, 2008. 7
- [53] Chenshuang Zhang, Chaoning Zhang, Sheng Zheng, Mengchun Zhang, Maryam Qamar, Sung-Ho Bae, and In So Kweon. A survey on audio diffusion models: Text to speech synthesis and enhancement in generative ai. *arXiv preprint arXiv:2303.13336*, 2, 2023. 2
- [54] Ye Zhu, Yu Wu, Kyle Olszewski, Jian Ren, Sergey Tulyakov, and Yan Yan. Discrete contrastive diffusion for cross-modal music and image generation. In *The Eleventh International Conference on Learning Representations*, 2023. 1, 2, 4, 6

# CMMD: Contrastive Multi-Modal Diffusion for Video-Audio Conditional Modeling

# Supplementary Material

#### 6. Additional Details On Model Structure

Configurable Components	Diffusion U-Net	
Base channel	128	
Channel scale multiply	1,2,3,4	
Video downsample scale	H/2, W/2	
Audio downsample scale	T/2	
Attention dimension	64	
Attention heads	Channel // Attention Dim	
Diffusion noise schedule	cosine	
Diffusion steps	1000 for training	
Prediction target	v	
Sample method	DDIM	
Sample step	200	
$\eta$	5	

Table 4. Supplemental Diffusion U-Net configuration details.

#### 6.1. MelGAN vocoder

We used the official *MelGAN* architecture<sup>2</sup> [21] with only modifications in training procedure and loss weightings. We found that the proposed architecture form HiFi-GAN [19] did not work better, but the loss weights provide a significant improvement. We noticed that the receptive field of the convolutional net is around 1.6 s, but training sequences are proposed to 8192 samples, which is even less than 0.5 s at the used sampling rate of 22.5 kHz. We noticed a large performance improvement by simply increasing our training sequence lengths to 4 s.

We trained on full Audioset data ( $\sim \! 5000$  h) in 16 kHz and augmentation by random biquad filtering to ensure generalization to arbitrary sounds.

Configurable Components	MelGAN	
Mel bins Sampling rate Trainable parameters	80 16 kHz 4.27 M	
Training sequence length Feature loss weight Mel spectrum loss weight	65536 samples 2 10	

Table 5. MelGAN Configuration

# 7. Subjective Evaluation Details

In this section, we show the set of questions employed in our subjective evaluation. Participants are tasked with assigning a numerical rating on a scale ranging from 1(worst) to 5(best) for each question.

### AIST++ video-to-audio generation.

- 1. Please rate the **acoustic quality** of the music, **independent of the visual aspect**.
  - Low quality might be pure noise, heavily distorted sound or non-musical audio.
  - Penalize any acoustic degradations like distortions, thin or muffled sound or other artifacts.
  - High quality is a good sounding dance music without severe artifacts.
- 2. Please rate the **musical quality**. Consider the following attributes in your judgement:
  - Does the music have a fluid rhythm or does the beat change randomly?
  - Does the music have a melodical theme or does it not sound appealing?
- 3. Please rate the **temporal synchronization** between dancer and the music.
  - Do the movements of the dancer seem to fit and be in sync with the music?

#### AIST++ audio-to-video generation.

- Please rate the quality of the video, independent of the sound.
  - Very low quality might be very blurry or unrecognizable content.
  - Penalize artifacts like strange appearing body parts, separating bodies, physically impossible movements, etc.
  - High quality is a naturally looking video of a dancer. Required to answer. Single choice.
- 2. Please rate the **temporal synchronization** between dancer and the music: Do the movements of the dancer seem to fit and be in sync with the music?

#### EPIC-Sound video-to-audio generation.

- 1. Please rate the **quality** of the sound, **independent of the visual aspect**.
  - Low quality might be pure noise or heavily distorted sound.

<sup>&</sup>lt;sup>2</sup>https://github.com/descriptinc/melgan-neurips

- Penalize any acoustic degradations like distortions, thin or muffled sound or other artifacts.
- High quality is a naturally and realistic sounding recording with a POV camera.
- 2. Please rate the semantic relevance of audio, independent of the visual temporal alignment:
  - Could the audio you hear appear in the environment you see (something out of the field of view could make this sound)?
  - Penalize sounds that would not appear in this kitchen scene.
  - Give a high rating, if the sounds you hear could appear in this kitchen scene, regardless of the video.
- 3. Please rate the **temporal correlation** between the audio and video events.
  - Do the audio events you hear occur at the same time as in the video?

# 8. Additional Qualitative Examples

We offer .mp4 files as supplementary qualitative samples. Kindly utilize any video player to access the attached .mp4 files.