# All Rivers Run to the Sea: Private Learning with Asymmetric Flows

Yue Niu<sup>1</sup> Ramy E. Ali<sup>2\*</sup> Saurav Prakash<sup>3</sup> Salman Avestimehr<sup>1</sup>

<sup>1</sup> University of Southern California <sup>2</sup> Samsung <sup>3</sup> University of Illinois Urbana-Champaign

yueniu@usc.edu ramy.ali@samsung.com sauravp2@illinois.edu avestime.usc.edu

# **Abstract**

Data privacy is of great concern in cloud machinelearning service platforms, when sensitive data are exposed to service providers. While private computing environments (e.g., secure enclaves), and cryptographic approaches (e.g., homomorphic encryption) provide strong privacy protection, their computing performance still falls short compared to cloud GPUs. To achieve privacy protection with high computing performance, we propose Delta, a new private training and inference framework, with comparable model performance as non-private centralized training. Delta features two asymmetric data flows: the main informationsensitive flow and the residual flow. The main part flows into a small model while the residuals are offloaded to a large model. Specifically, Delta embeds the informationsensitive representations into a low-dimensional space while pushing the information-insensitive part into high-dimension residuals. To ensure privacy protection, the low-dimensional information-sensitive part is secured and fed to a small model in a private environment. On the other hand, the residual part is sent to fast cloud GPUs, and processed by a large model. To further enhance privacy and reduce the communication cost, Delta applies a random binary quantization technique along with a DP-based technique to the residuals before sharing them with the public platform. We theoretically show that Delta guarantees differential privacy in the public environment and greatly reduces the complexity in the private environment. We conduct empirical analyses on CIFAR-10, CIFAR-100 and ImageNet datasets and ResNet-18 and ResNet-34, showing that Delta achieves strong privacy protection, fast training, and inference without significantly compromising the model utility.

## 1. Introduction

In the current machine learning (ML) era, cloud ML services with high-end GPUs have become indispensable. On the other hand, ensuring data privacy is one of the most critical

challenges in the ML platforms. During training, privacy breaches may occur if training data is exposed to ML service providers, increasing vulnerability to potential attacks. Additionally, users' inference queries can also be susceptible to attacks when accessing ML services with sensitive data [36, 44]. In particular, an untrusted ML platform can cache, learn, and leak queries without users' awareness [45].

**Related Works Overview**. While prior privacy-preserving machine learning (PPML) frameworks [1, 7, 35, 39, 42, 51] mitigate privacy concerns in training and inference, they also come with different tradeoffs. Differential privacy (DP) based methods perturb the data before outsourcing to an untrusted cloud [38, 61] to ensure privacy, but they usually result in degraded model utility even under moderate privacy constraints [8]. On the other hand, crypto-based techniques [39, 51], that provide data protection with encryption schemes, have not yet proved efficient and scalable to large models due to their prohibitive complexities.

PPML with private environments (e.g., trusted execution environments (TEEs), local environments) presents a promising solution by physically isolating the running computing environments. Such private environments are, however, usually resource-constrained compared to public cloud services with high-end GPUs, resulting in lower computing performance [19, 47]. However, the prior works based on leveraging these private environments along with the public GPUs also incur high complexity [20, 40, 41, 55]. One reason for these methods being inefficient is the heavy communication between the private and the public environments.

**Proposed Solution Overview.** In this paper, we *consider a private training and inference setting where users can access both private and public environments*, as shown in Figure 1a. We propose a new private training and inference framework, Delta, that achieves strong privacy protection with high model utility and low complexity. The core idea of Delta originates from an observation that the intermediate representations (IRs) in ML models exhibit an *asymmetric* structure. Specifically, the primary sensitive information is usually encoded in a low-dimensional space, while the high-dimensional residuals contain very little information. Inspired by such an observation, we design a two-way train-

<sup>\*</sup>R.E. Ali was with the University of Southern California.

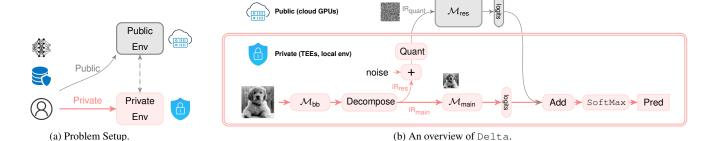


Figure 1. Overview of Delta: the backbone  $\mathcal{M}_{bb}$  acts as a feature extractor. The features are decomposed into low-dimensional (information-sensitive) and high-dimensional (residual) parts:  $IR_{main}$  and  $IR_{res}$ .  $IR_{main}$  is fed to a small model  $\mathcal{M}_{main}$ , while  $IR_{res}$  are outsourced to a large model  $\mathcal{M}_{res}$ .  $\mathcal{M}_{bb}$  and  $\mathcal{M}_{main}$  run in a resource-constrained private environment, whereas  $\mathcal{M}_{res}$  is offloaded to a public environment while ensuring privacy through a DP scheme. While only the forward pass is shown, backpropagation is also private (See Sec 4.4).

ing framework that respectively learns low-dimensional but information-sensitive features IR<sub>main</sub> with a small model  $\mathcal{M}_{main}$ , and learns the high-dimensional residuals IR<sub>res</sub> with a large model  $\mathcal{M}_{res}$ , as illustrated in Figure 1b. Given a model, Delta selects a few front layers as a backbone  $(\mathcal{M}_{bb})$  for extracting features and generating intermediate representations. Delta uses singular value decomposition (SVD) and discrete cosine transformation (DCT) to extract the low-dimensional information-sensitive representation IR<sub>main</sub> and the residuals IR<sub>res</sub>. We design a new low-dimensional model ( $\mathcal{M}_{main}$ ) to learn the informationsensitive IR<sub>main</sub>. While  $\mathcal{M}_{bb}$  and  $\mathcal{M}_{main}$  run in a private environment, the rest of the model ( $\mathcal{M}_{res}$ ) learns residuals in a public environment. Delta further applies DP perturbation and binary quantization on the residuals, leading to further privacy protection and a communication reduction. Owing to the asymmetric structure in IR, Delta guarantees differential privacy on IR<sub>res</sub> with much smaller noise added compared to the naive scheme that directly adds noise to IR (naive-DP), leading to much-improved model utility. In both training and inference phases. Delta ensures that only the residual part is public, while the information-sensitive part is secured in private environments.

Delta is a generic PPML solution that can be flexibly deployed in several scenarios. For instance, in a cloud ML platform with private TEEs and public GPUs [5, 6],  $\mathcal{M}_{bb}$  and  $\mathcal{M}_{main}$  can run inside TEEs to preserve privacy, while  $\mathcal{M}_{res}$  runs in GPUs to speed up the computations. In general distributed settings, Delta can let clients train  $\mathcal{M}_{bb}$  and  $\mathcal{M}_{main}$  locally, while a cloud server performs side training with  $\mathcal{M}_{res}$ . In summary, our contributions are as follows.

- 1. We propose a PPML framework for training and inference with a much-improved privacy-utility trade-off compared to the naive-DP methods, a low computing complexity in the private environments and a low communication cost.
- 2. We design an asymmetric decomposition layer that extracts the low-dimensional information-sensitive representations using SVD and DCT, and design a low-complexity model for resource-constrained computing environments.

- 3. We provide a formal differential privacy analysis for the proposed framework. In addition, we show empirically that Delta provides strong privacy protection against model inversion and membership inference attacks.
- 4. We conduct comprehensive evaluations, showing that Delta leads to a better privacy-utility trade-off than the naive DP-based method that directly adds noise to IR. Specifically, under the same privacy budget, Delta improves the accuracy by up to 31%. Moreover, Delta greatly reduces the running time compared to other PPML solutions.

# 2. System Model

We start by describing the problem setting, the threat model, and our notations.

**Problem Setting.** We consider a setting where users have private resource-constrained environments (e.g., cloud TEEs, local CPUs/GPUs), but they can also access public, untrusted, and high-end services (e.g., cloud GPUs) to accelerate training and inference. The goal is to protect users' training and inference data, while maintaining computing performance and high model utility. Note that this setting differs from DP-SGD [1, 30, 60], where the goal is to protect the training data from attacks on gradients or models.

Threat Model. Our threat model is similar to the model considered in prior works leveraging private environments [41, 47, 55]. Specifically, we assume that the private environment is protected against all untrusted, unauthorized access to data and models inside. However, denial-of-service and side-channel attacks are out of our scope. On the other hand, the untrusted, public environment is semi-honest (honest-but-curious). That is, the untrusted public server follows the training and inference protocol faithfully but may attempt to learn as much as possible from what it receives.

Remark 1. While we only consider the semi-honest model in our work, verifiable computing techniques [3, 18, 52] can be incorporated to enhance Delta against malicious parties.

**Notations.** We denote tensors by capital bold letters as X, matrices by capital letters as X, and vectors by small

bold letters as x.  $X^i$  denotes a tensor slice  $\mathbf{X}(i,:)$ .  $\|.\|_F$  denotes the Frobenius norm or in general the square root of the sum of squares of elements in a tensor. "·" denotes matrix multiplication or in general batch matrix multiplication. " $\circledast$ " denotes a convolution operation.  $X^*$  indicates a transpose.

## 3. Asymmetric Structure in IRs

We first observe that intermediate representations (IRs) in neural networks (NNs) exhibit highly asymmetric structures in multiple dimensions. These asymmetric structures are essential for an asymmetric decomposition that embeds the privacy-sensitive information into low-dimensional space.

## 3.1. Asymmetric Structure in Channel Dimension

In NNs such as convolutional neural networks (CNNs), each layer's input and output consists of multiple channels, denoted as  $\mathbf{X} \in \mathbb{R}^{c \times h \times w}$ , where c is the number of channels and h and w denote the height and the width.

We analyze the channel correlation by first flattening **X** as  $X \in \mathbb{R}^{c \times hw}$  and then performing singular value decomposition (SVD) on the flattened tensor X as

$$X = \sum_{i=1}^{c} s_i \cdot \boldsymbol{u}_i \cdot \boldsymbol{v}_i^*,$$

where  $s_i$  is the *i*-th singular value,  $u_i \in \mathbb{R}^c$  and  $v_i \in \mathbb{R}^{hw}$  are the *i*-th left and right singular vectors, respectively. We reshape  $v_i$  to the original dimensions as a *principal channel*  $V^i \in \mathbb{R}^{h \times w}$ , and  $u_i$  as a tensor  $U^i \in \mathbb{R}^{c \times 1 \times 1}$ .

We then obtain a low-rank representation of **X** as follows

$$\mathbf{X}_{\mathrm{lr}} = \sum_{i=1}^{r} s_i \cdot \mathbf{U}^i \cdot V^i,$$

where r denotes the number of principal channels in  $\mathbf{X}_{\mathrm{lr}} \in \mathbb{R}^{c \times h \times w}$ . Figure 2a shows the normalized error  $\frac{\|\mathbf{X} - \mathbf{X}_{\mathrm{lr}}\|}{\|\mathbf{X}\|}$  versus r after the first convolutional layer in ResNet-18 (based on ImageNet). We observe that  $\mathbf{X}_{\mathrm{lr}}$  with a small r is sufficient to approximate  $\mathbf{X}$ . That is, most information in  $\mathbf{X}$  can be embedded into  $\mathbf{X}_{\mathrm{lr}}$  in a low-dimensional space. We notice that 3 LegRace [41] also investigated such a property. However, unlike 3 LegRace, we leverage the low-rank property to design a new low-complexity model (See Sec. 4.3).

## 3.2. Asymmetric Structure in Spatial Dimension

The asymmetric structure of the IR also exists over the spatial dimension due to correlations among pixels in each channel  $X^i \in \mathbb{R}^{h \times w}$ . We use discrete cosine transform (DCT) to analyze the spatial correlation. Specifically, we obtain frequency components using  $t \times t$  block-wise DCT [25] as,

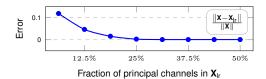
$$\mathbf{C}^i = \mathrm{DCT}(\mathbf{X}^i, T) = \left\{ \begin{array}{l} \mathbf{C}^i_{k,j} = T \cdot \mathbf{X}^i_{k,j} \cdot T^* \end{array} \right\}_{k,j=1}^{h/t, w/t},$$

where  $C_{k,j}^i \in \mathbb{R}^{t \times t}$ ,  $X_{k,j}^i = X^i (kt - t : kt, jt - t : jt)$  and  $T \in \mathbb{R}^{t \times t}$  is the DCT transformation matrix.  $C^i \in$ 

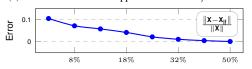
 $\mathbb{R}^{h \times w}$  is obtained by simply concatenating  $C^i_{k,j}$  for  $k \in 1,...,h/t,j \in 1,...,w/t$ . Then, we obtain a low-frequency representation,  $X^i_{lf}$ , using inverse  $t' \times t'$  block-wise DCT as,

$$\mathbf{\textit{X}}_{\mathrm{lf}}^{i} = \mathrm{IDCT}(\mathbf{\textit{C}}_{\mathrm{lf}}^{i}, T_{\mathrm{lf}}) = \left\{ \ \mathbf{\textit{X}}_{\mathrm{lf},k,j}^{i} = T_{\mathrm{lf}}^{*} \cdot \mathbf{\textit{C}}_{\mathrm{lf},k,j}^{i} \cdot T_{\mathrm{lf}} \ \right\}_{k,j=1}^{h/t,w/t},$$

where t' < t,  $X_{\mathrm{lf}}^i \in \mathbb{R}^{\frac{h}{t}t' \times \frac{w}{t}t'}$ ,  $C_{\mathrm{lf},k,j}^i = C_{k,j}^i(0:t',0:t')$ , and  $T_{\mathrm{lf}} \in \mathbb{R}^{t' \times t'}$  is the DCT matrix. Note that  $t'^2$  represents the number of low-frequency components in  $X_{\mathrm{lf},k,j}^i$ .



(a) Error of the low-rank approximation vs.  $r/c \times 100\%$ .



Fraction of low-freq components in X

(b) Error of the low-frequency approximation vs.  $(t'/t)^2 \times 100\%$ .

Figure 2. Asymmetric structures along channel and spatial dimension (based on ResNet-18 on ImageNet). Most information in **X** can be embedded into low-rank and low-frequency representations.

Owing to the spatial correlation,  $\mathbf{X}_{lf}$  can sufficiently approximate  $\mathbf{X}$  using a few low-frequency components. Figure 2b shows the error  $\frac{\|\mathbf{X}-\mathbf{X}_{lf}\|}{\|\mathbf{X}\|}$  versus the number of low-frequency components in  $\mathbf{X}_{lf}$  after the first convolution layer in ResNet-18. We can also observe that most information in  $\mathbf{X}$  can be embedded into  $\mathbf{X}_{lf}$  with low-frequency components.

The asymmetric structure also exists in other tasks, such as language models (See Appendix 10.1). Observing the asymmetric structures in different dimensions, we aim to design an *asymmetric learning* framework that learns privacy-sensitive low-dimensional IR with a low-complexity model in a private environment, while sending residuals to a larger model trained on an untrusted platform.

## 4. Delta: Private Asymmetric Learning

Overview. At a high level, as shown in Fig. 1, given a model, Delta keeps the first few layers in a private environment as a backbone model  $\mathcal{M}_{bb}$  and a main model  $\mathcal{M}_{main}$ . Delta then offloads all remaining layers to a public environment as residual model  $\mathcal{M}_{res}$ . Specifically, Delta uses the backbone model  $\mathcal{M}_{bb}$  as a feature extractor to compute intermediate representations (IRs). Delta then asymmetrically decomposes the IRs, obtaining a low-dimensional information-sensitive part (IR<sub>main</sub>) and residuals IR<sub>res</sub>. Delta designs a new low-dimensional model  $\mathcal{M}_{main}$  for IR<sub>main</sub> to reduce computation complexity in the private environment. On the other hand, the residuals IR<sub>res</sub> are

perturbed and quantized before being outsourced to the untrusted public environment that hosts  $\mathcal{M}_{res}.$  At last, output logits from  $\mathcal{M}_{main}$  and  $\mathcal{M}_{res}$  are added in the private environment, leading to the final predictions. These final predictions are not disclosed to the public environment. Hence, during training and inference, <code>Delta</code> allows only minimal residual information to be leaked to the public environment.

## 4.1. Asymmetric IR Decomposition

As observed in Section 3, IRs after  $\mathcal{M}_{bb}$  exhibit asymmetric structures in multiple dimensions. Hence, we can decompose IRs such that most information is encoded in the low-dimensional IR denoted as  $IR_{main}$ .

**Singular Value Decomposition (SVD).** Given an IR  $\mathbf{X} \in \mathbb{R}^{c \times h \times w}$  obtained from the backbone model  $\mathcal{M}_{bb}$ , we first apply SVD as explained in Sec. 3.1 to obtain the principal channels  $\left\{V^i \in \mathbb{R}^{h \times w}\right\}_{i=1}^c$  and the corresponding coefficients  $\left\{U^i \in \mathbb{R}^{c \times 1 \times 1}\right\}_{i=1}^c$ . We then select the r most principal channels as a low-rank representation of  $\mathbf{X}$  as in Sec. 3.1. The rest of the channels are saved as SVD residuals as

$$\mathbf{X}_{\text{SVD res}} = \mathbf{X} - \mathbf{X}_{\text{lr}} = \sum_{i=r+1}^{c} s_i \cdot U^i \cdot V^i.$$
 (1)

**Discrete Cosine Transform (DCT).** After the decomposition along channels, we further decompose  $V^i$  over the spatial dimension using DCT.

Specifically, for each principal channel  $V^i$ , we first obtain the frequency-domain coefficients as  $C^i = \mathrm{DCT}(V^i, T)$ . Then, we only use the low-frequency component to reconstruct a representation as  $V^i_{\mathrm{lf}} = \mathrm{IDCT}(C^i_{\mathrm{lf}}, T_{\mathrm{lf}}) \in \mathbb{R}^{\frac{h}{t}t' \times \frac{w}{t}t'}$  as in Sec 3.2.  $C^i_{\mathrm{lf}}$  has a reduced dimension and keeps only top-left low-frequency coefficients in  $C^i$  (as shown in Figure 3).  $T_{\mathrm{lf}} \in \mathbb{R}^{t' \times t'}$  corresponds to DCT transformation matrix with reduced spatial dimension. The rest of the high-frequency components are saved as DCT residuals as

$$V_{\text{DCT res}}^{i} = \text{IDCT}(C_{\text{res}}^{i}, T),$$
 (2)

where  $C_{\mathrm{res}}^i$  denotes  $C^i$  with zeros on the top-left corner.

After SVD and DCT, we obtain the privacy-sensitive lowdimensional features as

$$IR_{main} = \sum_{i=1}^{r} s_i \cdot U^i \cdot V_{lf}^i.$$
 (3)

On the other hand, the residuals to be offloaded to the untrusted public environment are given as

$$IR_{res} = \mathbf{X} - IR_{main} = \mathbf{X}_{SVD res} + \mathbf{X}_{DCT res}$$

$$= \sum_{i=r+1}^{c} s_i \cdot U^i \cdot V^i + \sum_{i=1}^{r} s_i \cdot U^i \cdot V_{DCT res}^i.$$
(4)

IR<sub>res</sub> is further normalized as

$$IR_{res,norm} = IR_{res} / \max(1, ||IR_{res}||_2 / C), \tag{5}$$

where C is a scaling parameter for  $\ell_2$  normalization. The normalization is necessary to bound *sensitivity* for DP. For simplification, we denote the normalized residuals as  $IR_{res}$ .

Hence,  $IR_{main}$  has fewer principal channels and smaller spatial dimensions but contains most information in IR. The non-principal channels and high-frequency components, on the other hand, are saved in  $IR_{res}$ .  $IR_{main}$  and  $IR_{res}$  are then respectively fed into a small model  $\mathcal{M}_{main}$  in a private environment and a large model  $\mathcal{M}_{res}$  in a public environment.

# 4.2. Residuals Perturbation and Quantization

While the low-dimensional representation IR<sub>main</sub> has the most important information in the IR, IR<sub>res</sub> might still contain some information such as a few high-frequency components. Furthermore, as the communication from a private environment (e.g., TEEs) to a public environment (e.g., GPUs) is usually slow, sending floating-point high-dimensional residuals can significantly increase the communication overhead and prolong the total running time.

In this section, we perturb  $IR_{res}$  with a Gaussian mechanism and then apply binary quantization on the perturbed  $IR_{res}$  to reduce the inter-environment communication cost. Given a DP budget  $\epsilon$ , we consider the Gaussian mechanism, and compute the corresponding noise parameter  $\sigma$  (See Section 5). For each tensor  $IR_{res}$ , we generate a noise tensor  $\mathbf{N} \in \mathbb{R}^{c \times h \times w} \sim \mathcal{N}(0, \sigma^2 \cdot \mathbf{I})$ , and add it to  $IR_{res}$  in the private environment. With noisy residuals,  $IR_{noisy} = IR_{res} + \mathbf{N}$ , we apply a binary quantizer as follows

$$IR_{quant} = BinQuant(IR_{noisy}) = \begin{cases} 0 & IR_{noisy} < 0, \\ 1 & IR_{noisy} \ge 0. \end{cases}$$
 (6)

As a result, the tensor to be offloaded to the public environment is a binary representation of the residuals. Compared to floating-point values, such a binary representation reduces communication by  $32\times$ . Owing to the asymmetric decomposition, the values in IR<sub>res</sub> are usually close to zero. Hence, a small noise is sufficient to achieve strong privacy protection (See formal analysis in Section 5). Further ablation studies can be found in Section 9.3.

## 4.3. Model Design for Low-Dimensional IR<sub>main</sub>

Knowing that  $IR_{main}$  has a low-rank as given in Equation (3), in this section, we show that developing an efficient  $\mathcal{M}_{main}$  with low computation complexity is attainable.

In linear layers such as convolutional layer, low-rank inputs lead to low-rank outputs [41]. Assuming inputs and outputs have rank r and q, we split the convolution layer into two sub-layers as shown in Figure 4 (right). The first layer has q ( $k \times k$ ) kernels to learn the principal features,

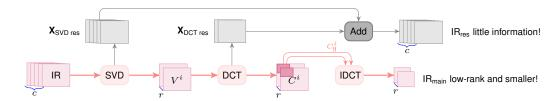


Figure 3. The asymmetric IR decomposition is shown (See Figure 1 for the whole pipeline). We use SVD and DCT to encode channel and spatial information into a low-dimensional representation, and offload the residuals to public environments. The low-dimensional IR $_{main}$  has fewer channels and smaller sizes but still encode most sensitive information. The residuals IR $_{res}$  have the same dimension as the original IR.

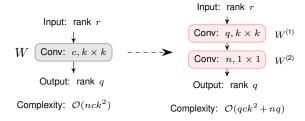


Figure 4. Model design for the low-dimensional  $IR_{main}$ . Knowing the rank in data, the number of channels in convolution layers can be reduced, leading to a reduction in computation complexity.

whereas the second layer has c (1 × 1) kernels to combine the principal channels. We further add a kernel orthogonality regularization [59] to the first layer to enhance the orthogonality of the output channels.

Such a design comes with fundamental reasoning. Theorem 1 shows that, with knowledge of the ranks of inputs and outputs in a convolutional layer, it is possible to optimize a low-dimensional layer as in Figure 4 (right) such that it results in the same output as the original layer.

**Theorem 1.** For a convolution layer with weight  $\mathbf{W} \in \mathbb{R}^{n \times c \times k \times k}$  with an input  $\mathbf{X}$  with rank r and output  $\mathbf{Y}$  with rank q, there exists an optimal  $\mathbf{W}^{(1)} \in \mathbb{R}^{q \times c \times k \times k}, \mathbf{W}^{(2)} \in \mathbb{R}^{n \times q \times 1 \times 1}$  in the low-dimensional layer such that the output of this layer denoted as  $\mathbf{Y}'$  satisfies

$$\min_{\mathbf{W}^{(1)},\mathbf{W}^{(2)}} \left\| \mathbf{Y} - \mathbf{Y}^{'} \right\| = 0. \tag{7}$$

The proof is deferred to Appendix 8.1.

Remark 2. While the low-dimensional layer in Figure 4 (right) shares similar architecture as low-rank compression methods [23, 24, 63], low-rank compression inevitably incurs information loss in outputs. However, the layer in Figure 4 (right) can theoretically preserve all information given low-rank inputs and outputs.

#### 4.4. Private Backpropogation

While the asymmetric IR decomposition together with the randomized quantization mechanism ensures privacy in forward passes, information of  $IR_{main}$  can still be leaked through backpropagation on logits. In this section, we further pro-

pose a private backpropagation that removes the logits of  $\mathcal{M}_{main}$  from the gradients to  $\mathcal{M}_{res}$ .

In detail, the gradients to  $\mathcal{M}_{main}$  are calculated through a standard backpropagation algorithm that uses logits from both  $\mathcal{M}_{main}$  and  $\mathcal{M}_{res}$ . While gradients to  $\mathcal{M}_{res}$  are calculated solely using  $\mathcal{M}_{res}$  logits. Hence, the logits from  $\mathcal{M}_{main}$  will not be revealed to the outside. Specifically, given the output logits from  $\mathcal{M}_{main}$  and  $\mathcal{M}_{res}$ :  $z_{main}$  and  $z_{res}$ , we compute Softmax for i-th label  $\mathcal{M}_{main}$  and  $\mathcal{M}_{res}$  as

$$\begin{split} \mathcal{M}_{\text{main}}: \boldsymbol{o}_{\text{tot}}(i) &= e^{\boldsymbol{z}_{\text{main}}(i) + \boldsymbol{z}_{\text{res}}(i)} / {\sum}_{j=1}^{L} e^{\boldsymbol{z}_{\text{main}}(j) + \boldsymbol{z}_{\text{res}}(j)}, \\ \mathcal{M}_{\text{res}}: \boldsymbol{o}_{\text{res}}(i) &= e^{\boldsymbol{z}_{\text{res}}(i)} / {\sum}_{j=1}^{L} e^{\boldsymbol{z}_{\text{res}}(j)}, \end{split}$$

where L denotes the number of labels in the current task. Following the backpropagation in Softmax, we compute gradients to  $\mathcal{M}_{\text{main}}$  and  $\mathcal{M}_{\text{res}}$ :  $g_{\text{main}}$ ,  $g_{\text{res}}$ , as

$$g_{\text{main}} = o_{\text{tot}} - y, \quad g_{\text{res}} = o_{\text{res}} - y,$$

where y denotes one-hot encoding for labels.

With the separate backpropagation on gradients,  $\mathcal{M}_{main}$  avoids revealing its logit to  $\mathcal{M}_{res}$ , while still using  $\mathcal{M}_{res}$ 's logits for its own backpropagation.

## 4.5. Training Procedure

The model training using Delta consists of two stages.

**Stage 1.** We train the backbone,  $\mathcal{M}_{bb}$ , and the main model,  $\mathcal{M}_{main}$ , with  $IR_{main}$  only.  $IR_{res}$  is ignored and not shared with the public. Therefore, there is no privacy leakage at this stage, as all data and model parameters are kept in the private environment. After stage 1, we cache all residual data  $IR_{res}$  from SVD and DCT decomposition, and apply the randomized quantization mechanism once on  $IR_{res}$ .

**Stage 2.** We freeze the backbone model,  $\mathcal{M}_{bb}$ , and continue to train the main model,  $\mathcal{M}_{main}$ , and the residual model,  $\mathcal{M}_{res}$ . As  $\mathcal{M}_{bb}$  is frozen, we directly sample residual inputs for  $\mathcal{M}_{res}$  from the cached residual data. While for  $\mathcal{M}_{bb}$  and  $\mathcal{M}_{main}$ , we fetch data from the raw datasets, apply SVD and DCT decomposition, and send  $IR_{main}$  to  $\mathcal{M}_{main}$ .

The training procedure is provided in algorithm 1.

## 5. Privacy Analysis

This section provides the differential privacy analysis for Delta. As the backbone model  $\mathcal{M}_{bb}$ , the low-dimensional

### Algorithm 1 Delta training procedure

**Require:** ep<sub>1</sub>: #epochs at stage 1, ep<sub>2</sub>: #epochs at stage 2 **Require:**  $\epsilon$ : privacy constraint

1: Initialize  $\mathcal{M}_{bb}$ ,  $\mathcal{M}_{main}$ ,  $\mathcal{M}_{res}$ 

2: **for**  $t = 1, \dots, ep_1$  **do** 

3: **for** a batch from the dataset **do** 

4: Train  $\mathcal{M}_{bb}$  and  $\mathcal{M}_{main}$ .

5: Freeze  $\mathcal{M}_{bb}$  and cache all residual data  $IR_{res}$ .

6: Apply the randomized quantization based on Eq (6).

7: **for**  $t = 1, \dots, ep_2$  **do** 

8: **for** a batch from the dataset, cached residuals **do** 

9: Train  $\mathcal{M}_{\text{main}}$  and  $\mathcal{M}_{\text{res}}$ .

model  $\mathcal{M}_{main}$  and final predictions remain private, the only public information are the residuals and the residual model  $\mathcal{M}_{res}$  at stage 2 during training. Therefore, we analyze the privacy leakage of the perturbed residuals at stage 2.

Given neighboring datasets  $\mathcal{D} = \left\{X^1, \cdot, X^i, \cdot, X^N\right\}$  and  $\mathcal{D}' = \left\{X^1, \cdot, 0, \cdot, X^N\right\}$  with *i*-th record removed, the global  $\ell_2$ -sensitivity is defined as  $\Delta_2 = \sup_{\mathbf{X}_{\text{res}}, \mathbf{X}'_{\text{res}}} \left\|\mathbf{X}_{\text{res}} - \mathbf{X}'_{\text{res}}\right\|_F \leq C$ , where  $\mathbf{X}_{\text{res}}, \mathbf{X}'_{\text{res}}$  denote residuals obtained from  $\mathcal{D}$  and  $\mathcal{D}'$ .

We provide our DP guarantee in Theorem 2.

**Theorem 2.** Delta ensures that the perturbed residuals and operations in the public environment satisfy  $(\epsilon, \delta)$ -DP given noise  $\mathbf{N} \sim \mathcal{N}(0, 2C^2 \cdot \log{(2/\delta')}/\epsilon')$  given sampling probability p, and  $\epsilon = \log{(1 + p(e^{\epsilon'} - 1))}, \delta = p\delta'$ .

The proof of Theorem 2 relies on the analysis of Gaussian mechanism in and the post-processing rule of DP [17, 28], and is provided in Appendix 8.2 for completeness.

Remark 3. (Training with Cached Residual Improves DP). Sampling an image multiple times does not incur additional privacy leakage. As described in Sec. 4.5, the perturbation is only performed once before training the residual model  $\mathcal{M}_{res}$ . When training the residual model  $\mathcal{M}_{res}$ , Delta directly samples input for  $\mathcal{M}_{res}$  from the perturbed cached residuals, with no need to perform perturbation on the fly [48].

## 6. Empirical Evaluations

In this section, we evaluate Delta in terms of model accuracy, running time, and resilience against attacks. We conduct further ablation studies on different ways of merging logits and effects of perturbation in Appendix 9.

**Datasets and Models.** We use CIFAR10/100 [29] and ImageNet [15]. For models, we choose ResNet-18 and ResNet-34 [21]. Hyperparameters are provided in Appendix 11.2

**Model Configuration.** For ResNet models,  $\mathcal{M}_{bb}$  consists of the first convolution layer, while all ResBlocks [21] and the fully-connected layer are offloaded in  $\mathcal{M}_{res}$ . On the other

hand,  $\mathcal{M}_{\text{main}}$ 's details are deferred to Appendix 11.1. **Asymmetric Decomposition**. For the SVD, based on [41], we keep r=8 principal channels in IR<sub>main</sub> for CIFAR-10/100 and 12 for ImageNet to keep >95% information in the private environment. For the DCT, we set t,t'=16,8 on CIFAR, and 14,7 on ImageNet to avoid noticeable information leakage in the residuals. Note that while decomposition with larger r and t' leads to less information leakage, it also incurs more computations in the private environment. Therefore, we choose the parameters to maintain a reasonable trade-off between privacy leakage and complexity.

### **6.1. Model Accuracy**

In this section, we evaluate model accuracy. We train ResNet-18 on CIFAR-10/100, and ResNet-18/34 on ImageNet. We first compare the accuracy of the following schemes.

- $\mathcal{M}_{main}$ : Train  $\mathcal{M}_{bb}$ + $\mathcal{M}_{main}$  with no residuals.
- $\mathcal{M}_{main}+\mathcal{M}_{res}$ : Train  $\mathcal{M}_{bb}+(\mathcal{M}_{main},\mathcal{M}_{res})$  with DP.
- Orig: Train the original model without Delta.

Figure 5 and 6 show the final accuracy on CIFAR-10/100 and ImageNet. First, owing to the effective asymmetric IR decomposition and the low-dimensional model,  $\mathcal{M}_{main}$  already gives an accuracy that is close to the original model on both CIFAR-10/100 and ImageNet datasets. With adding  $\mathcal{M}_{res}$ , Delta achieves a comparable accuracy as the original model. With the residual information further protected by Gaussian noise, we observe that Delta strikes a much improved privacy-utility trade-off, with slight performance degradation under a low privacy budget (small  $\epsilon$ ).

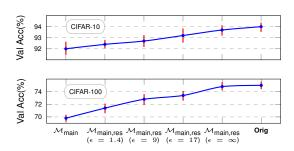


Figure 5. Val acc of ResNet-18 on CIFAR-10, CIFAR-100.  $\mathcal{M}_{main}$  gives accuracy close to the original model. With adding  $\mathcal{M}_{res}$ , Delta achieves comparable accuracy as the original model. By adding noise to IR<sub>res</sub>, Delta achieves strong DP while still preserving the model performance.

To further study the privacy-utility trade-off, we compare Delta with a scheme that directly adds noise to IR of the original model (naive-DP) under the same privacy guarantee. As in Equation (5), we perform normalization on IR before perturbation. As shown in Table 1, training with noise added to IR incurs significant performance degradation given the same  $\epsilon$ . With the asymmetric IR decomposition, Delta offers a much better privacy-utility trade-off.

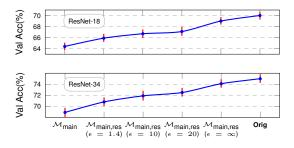


Figure 6. Val acc of ResNet-18 and ResNet-34 on ImageNet. Table 1. Model accuracy of ResNet-18 by perturbing IR and IR<sub>res</sub> under the same privacy budget ( $\epsilon = 1.4$ ).

Dataset	Delta: perturb IR <sub>res</sub>	naive-DP: perturb IR
CIFAR-10	92.4%	$69.6\% (\downarrow -22.8)$
CIFAR-100	71.4%	$48.3\% (\downarrow -23.1)$
ImageNet	65.9%	$34.4\% \ (\downarrow -31.5)$

## 6.2. Running Time Analysis

In this section, we compare running time using Delta with a private training framework 3LegRace [41] and private inference framework Slalom [55]. As a reference, we also include the time of running the original model solely in a private environment (Priv-only).

Theoretical Complexity. Table 2 lists the theoretical computational complexities by MACs (i.e., multiplyaccumulate) of ResNet-18 on CIFAR-10/100, and ResNet-34 on ImageNet during the inference phase with a batch of size 1. For SVD, we use an approximation algorithm [41] that only computes the first r principal channels. First, we can see that SVD and DCT only account for a very small fraction of the total computations, which aligns with the real running time in Table 4. On the other hand, compared to MACs in  $\mathcal{M}_{res}$ , the computation complexity of  $\mathcal{M}_{bb}+\mathcal{M}_{main}$  is much smaller, only accounting for  $\sim 10\%$  of MACs in  $\mathcal{M}_{res}$ . This shows that, with the asymmetric decomposition that embeds most information into a low-dimensional representation, the low-dimensional model effectively reduces the computation cost of the resource-constrained private environments.

Table 2. MACs of ResNet-18 and ResNet-34 during forward passes with batch size 1. Compared to the residual model, the complexity of the backbone and the main model is much smaller.

Model	$\mathcal{M}_{bb}$ + $\mathcal{M}_{main}$	SVD	DCT	$\mathcal{M}_{\mathrm{res}}$
ResNet-18	48.3 M	0.52 M	0.26 M	547M
ResNet-34	437 M	1.6 M	0.7 M	3.5G

**Real Running Time.** We test ResNet-18 on CIFAR-100 with batch size 32 and average per-iteration time across one epoch. We use Intel SGX [14] as a private environment, and Nvidia RTX 5000 as an untrusted public environment.

Table 3 shows the per-iteration training and inference time

Table 3. Running time of Delta and other baselines (ResNet-18/CIFAR-100, b=32). Delta achieves significant speedup compared to 3LegRace, and Slalom. Each cell denotes (time (ms), speedup)

Task	Priv-only	3LegRace	Slalom	Delta
Train	1372	237 (6×)	-	62 (22×)
Infer.	510	95 (5×)	84 (6×)	20 (25×)

Table 4. Time breakdown on ResNet-18/CIFAR-100. Delta significantly shrinks the time gap between the private and public environments.

	$\mathcal{M}_{\mathrm{bb}}$	Decomp.	Parallel $\mathcal{M}_{main}/\mathcal{M}_{res}$
Forward	1 ms	3 ms	5/16 ms
Backward	2 ms	1 ms	11/39 ms

for Delta and the baselines. In both phases, owing to the effective asymmetric decomposition, the required computation in the private environment is greatly reduced. Hence, Delta achieves significant speedups compared to running a model solely in the private environment (Priv-only). Moreover, unlike the existing private inference method Slalom and training method 3Legrace, Delta obviates the need for frequent and costly inter-environment communication. Hence, Delta offers much faster training and inference. Table 4 further lists the running time breakdown for Delta. We observe that the time on  $\mathcal{M}_{bb}$  and IR decomposition is marginal compared to  $\mathcal{M}_{main}$  and  $\mathcal{M}_{res}$ . While the theoretical computation complexity in  $\mathcal{M}_{main}$  is much lower than  $\mathcal{M}_{res}$ , the real running time of  $\mathcal{M}_{main}$  still dominates the forward and backward passes. Nevertheless, compared to Slalom and 3LegRace, the time gap between the private and public environments is significantly shrunk.

## 6.3. Protection against Attacks

This section evaluates Delta against two privacy attacks: a model inversion attack called SecretRevealer[62], and a membership inference attack called ML-Leaks [49].

**Model Inversion Attacks.** SecretRevealer can leverage prior knowledge, such as blurred images, when reconstructing training samples. In our case, we allow the attack to use the quantized residuals as the prior knowledge when reconstructing images. Other model inversion attacks [4, 12, 27, 50] need confidence scores/predicted labels from the whole model, hence they do not apply to our setting.

Following the attack protocol, we first take quantized residuals as a prior knowledge and train a generative model G. Then, we optimize the latent inputs z to minimize the loss on the residual model and the discriminator used to penalize unrealistic images  $(L_D)$ :  $z^* = \arg\min_z L_D(G(z)) + \lambda L_{\mathcal{M}_{\text{res}}}(G(z))$ , where  $\lambda$  controls the weights of  $L_{\mathcal{M}_{\text{res}}}$ .

Table 5 shows Delta's performance against the model inversion attack on ResNet-18/CIFAR-100. We use the structural similarity index (SSIM) to measure the similarity be-

Table 5. Delta's performance against SecretRevealer on ResNet-18/CIFAR-100. Without DP, the attacker gains some prior information. With noise added, the quality of reconstruction degrades significantly.

No	No DP		DP with $\epsilon = 1.4$		siduals
SSIM 0.18	$Acc_{\mathcal{M}}$ 6.75%	SSIM 0.09	$Acc_{\mathcal{M}}$ 2.13%	SSIM 0.08	$Acc_{\mathcal{M}}$ 1%

tween the reconstructed and the original images [58]. We also measure the target model's accuracy  $Acc_{\mathcal{M}}$  given the reconstructed images as inputs. High  $Acc_{\mathcal{M}}$  indicates the target model regarding the reconstructed images by the attacker close to the original training samples. First, we observe that given quantized residuals without noise added, the attack can generate images that have slightly high accuracy on the target model. This indicates that the attacker can leverage the residual information during attacks. The observation is also visually reflected in reconstructed samples in Figure 7. Compared to the original training samples, some reconstructed images reveal the outline of objects (e.g., row 1, col 3). However, with DP, the attacker fails to use the residual information to generate images similar to the training samples. In particular, the accuracy of generated images on the target model is significantly reduced and also SSIM between the reconstructed and the original samples. As a result, the attacker behaves like the case that generates images without prior knowledge of the residuals (col 3 in Table 5).







(a) Original samples

(b) Recon. (no noise)

(no noise) (c) Recon. ( $\epsilon = 1.4$ )

Figure 7. Visualization of reconstructed images compared to the original training samples. With no DP, the model inversion attack recovers certain features ((b), row 1, col 3). However, when adding noise to the residual, the generated images are drastically affected.

Membership Inference Attacks. We choose ML-Leaks, a strong membership inference attack that infers membership based on confidence scores [49]. In our case, we allow the attack to use confidence scores from  $\mathcal{M}_{res}$ . Other membership inference attacks either required labels [13, 33, 34] or susceptible to noise [10]. As the predicted labels are secure with Delta and residuals are perturbed, these methods do not apply to our setting. Following the procedure in [49], we feed private and public samples to the shadow model, and obtain confidence score vectors from the residual model  $\mathcal{M}_{res}$ . We then use the vectors from public and private datasets to train an attacker model, which learns to classify whether the confidence score vector comes from public or private datasets.

Table 6 lists the attack performance on CIFAR-100 with ResNet-18. To align with ML-Leaks's protocol, we use 5k and 10k samples from the training dataset as a public dataset. The rest of the samples are used as a private dataset to train

Table 6. Membership inference attack on Delta (ResNet-18, CIFAR-100). The DP mechanism is essential to provide further protection for the residual.

	$\mid$ Attack w. $5k$ samples $\mid$ Attack w. $10k$ samples			
	No DP 0.56	$\epsilon = 1.4$	$\begin{array}{c} \epsilon = \infty \\ 0.60 \end{array}$	$\epsilon = 1.4$
Acc	0.56	0.52	0.60	0.55
F1	0.68	0.57	0.73	0.68

the target model (using Delta). We train the attack model for 50 epochs, with an initial learning rate of 0.1.

We observe that with perturbed residuals, attacks through  $\mathcal{M}_{res}$ 's outputs result in a poor performance compared to training without noise added. It indicates the DP mechanism provides further protection for the residuals, and prevents attackers from inferring membership. Furthermore, as the number of public samples reduces, the attack performance degrades further, implying the attack also heavily depends on prior knowledge via accessing a subset of the target dataset. Such an observation reveals one critical limitation of the attacks. That is, they need to get access to a subset of the target data to obtain a good estimate of the target data distributions. Otherwise, the attack performance collapses. However, in real scenarios, private data can be completely out of attackers' reach, rendering the target distribution's estimation impossible. As a result, the attacks can easily fail.

#### 7. Conclusion

We proposed a generic private training and inference framework, Delta, with strong privacy protection, high model accuracy, and low complexity. Delta decomposes the intermediate representations into asymmetric flows: informationsensitive and residual flows. We design a new lowdimensional model to learn the information-sensitive part in a private environment, while outsourcing the residual part to a large model in a public environment. A DP mechanism and binary quantization scheme further protect residuals and improve inter-environment communication efficiency. Our evaluations show that Delta achieves strong privacy protection while maintaining model accuracy and computing performance. While we evaluate Delta in a TEE-GPU environment, Delta can be generalized to other setups such as federated settings, with resource-constrained client side as a private environment, and the server as a public environment.

#### Acknowledgments

This material is based upon work supported by ONR grant N00014-23-1-2191, ARO grant W911NF-22-1-0165, Defense Advanced Research Projects Agency (DARPA) under Contract No. FASTNICS HR001120C0088 and HR001120C0160. The views, opinions, and/or findings expressed are those of the author(s) and should not be interpreted as representing the official views or policies of the Department of Defense or the U.S. Government.

## References

- [1] Martin Abadi, Andy Chu, and et al. Deep learning with differential privacy. In *Proceedings of the 2016 ACM SIGSAC conference on computer and communications security*, pages 308–318, Vienna Austria, 2016. ACM. 1, 2
- [2] Ahmad Al Badawi and et al. Demystifying bootstrapping in fully homomorphic encryption. *Cryptology ePrint Archive*, 2023, 2023. 4
- [3] Ramy E Ali, Jinhyun So, and A Salman Avestimehr. On polynomial approximations for privacy-preserving and verifiable relu networks. arXiv preprint arXiv:2011.05530, 2020.
- [4] Shengwei An, Guanhong Tao, and et al. Mirror: Model inversion for deep learning network with high fidelity. In Proceedings of the 29th Network and Distributed System Security Symposium, 2022. 7
- [5] Amazon AWS. Aws aws nitro enclaves. https://aws.amazon.com/ec2/nitro/nitro-enclaves/, Accessed: 2023-11-09. 2
- [6] Microsoft Azure. Azure confidential computing enclaves. https://learn.microsoft.com/en-us/azure/confidential - computing / confidential - computing-enclaves, Accessed: 2023-11-09.
- [7] Sara Babakniya, Souvik Kundu, Saurav Prakash, Yue Niu, and Salman Avestimehr. Revisiting sparsity hunting in federated learning: Why does sparsity consensus matter? *Transactions on Machine Learning Research*, 2023.
- [8] Eugene Bagdasaryan, Omid Poursaeed, and Vitaly Shmatikov. Differential privacy has disparate impact on model accuracy. In Advances in Neural Information Processing Systems, Vancouver, Canada, 2019. Curran Associates, Inc. 1
- [9] Borja Balle and et al. Privacy amplification by subsampling: Tight analyses via couplings and divergences. Advances in Neural Information Processing Systems, 31, 2018.
- [10] Nicholas Carlini and et al. Membership inference attacks from first principles. In 2022 IEEE Symposium on Security and Privacy (SP), pages 1897–1914. IEEE, 2022. 8
- [11] Kumar Chellapilla, Sidd Puri, and et al. High performance convolutional neural networks for document processing. In *Tenth international workshop on frontiers in handwriting recognition*. Suvisoft, 2006. 1
- [12] Si Chen, Mostafa Kahla, and et al. Knowledge-enriched distributional model inversion attacks. In *Proceedings of* the *IEEE/CVF international conference on computer vision*, pages 16178–16187, Virtual, 2021. IEEE. 7
- [13] Christopher A Choquette-Choo and et al. Label-only membership inference attacks. In *International conference on machine learning*, pages 1964–1974, Virtual, 2021. PMLR. 8
- [14] Victor Costan and Srinivas Devadas. Intel sgx explained. *Cryptology ePrint Archive*, 2016. 7, 4
- [15] Jia Deng, Wei Dong, and et al. Imagenet: A large-scale hierarchical image database. In 2009 IEEE conference on computer vision and pattern recognition, pages 248–255, Florida, US, 2009. IEEE. 6
- [16] Jacob Devlin, Ming-Wei Chang, and et al. Bert: Pre-training of deep bidirectional transformers for language understanding. *arXiv preprint arXiv:1810.04805*, 2018. 3

- [17] Cynthia Dwork, Aaron Roth, et al. The algorithmic foundations of differential privacy. *Foundations and Trends*® *in Theoretical Computer Science*, 9(3–4):211–407, 2014. 6, 1
- [18] Zahra Ghodsi, Tianyu Gu, and Siddharth Garg. Safetynets: Verifiable execution of deep neural networks on an untrusted cloud. Advances in Neural Information Processing Systems, 30, 2017.
- [19] Lucjan Hanzlik, Yang Zhang, and et al. Mlcapsule: Guarded offline deployment of machine learning as a service. In *Proceedings of the IEEE/CVF conference on computer vision and pattern recognition*, pages 3300–3309, 2021. 1, 4
- [20] Hanieh Hashemi, Yongqin Wang, and Murali Annavaram. Darknight: An accelerated framework for privacy and integrity preserving deep learning using trusted hardware. In MICRO-54: 54th Annual IEEE/ACM International Symposium on Microarchitecture, pages 212–224, 2021. 1
- [21] Kaiming He, Xiangyu Zhang, and et al. Deep residual learning for image recognition. In *Proceedings of the IEEE conference on computer vision and pattern recognition*, pages 770–778. IEEE, 2016. 6
- [22] Ehsan Hesamifard, Hassan Takabi, and et al. Privacypreserving machine learning as a service. Proc. Priv. Enhancing Technol., 2018(3):123–142, 2018. 4
- [23] Yani Ioannou and et al. Training CNNs with low-rank filters for efficient image classification. *International Conference on Learning Representations (ICLR)*, 2016. 5
- [24] Max Jaderberg, Andrea Vedaldi, and et al. Speeding up convolutional neural networks with low rank expansions. *British Machine Vision Conference (BMVC)*, 2014. 5
- [25] Anil K Jain. Fundamentals of digital image processing. Prentice-Hall, Inc., 1989. 3
- [26] Patrick Jauernig, Ahmad-Reza Sadeghi, and Emmanuel Stapf. Trusted execution environments: properties, applications, and challenges. *IEEE Security & Privacy*, 18(2):56–60, 2020. 4
- [27] Mostafa Kahla, Si Chen, Hoang Anh Just, and Ruoxi Jia. Label-only model inversion attacks via boundary repulsion. In Proceedings of the IEEE/CVF Conference on Computer Vision and Pattern Recognition, pages 15045–15053, 2022. 7
- [28] Gautam Kamath. Approximate differential privacy. http://www.gautamkamath.com/CS860notes/lec5.pdf, Accessed: 2024-03-29. 6, 1
- [29] Alex Krizhevsky, Geoffrey Hinton, et al. Learning multiple layers of features from tiny images, 2009. 6
- [30] Jaewoo Lee and et al. Scaling up differentially private deep learning with fast per-example gradient clipping. *Proceedings on Privacy Enhancing Technologies*, 2021(1), 2021. 2
- [31] Joon-Woo Lee and et al. Privacy-preserving machine learning with fully homomorphic encryption for deep neural network. *IEEE Access*, 10:30039–30054, 2022. 4
- [32] Ping Li, Jin Li, Zhengan Huang, and et al. Multi-key privacypreserving deep learning in cloud computing. *Future Generation Computer Systems*, 74:76–85, 2017. 4
- [33] Zheng Li and Yang Zhang. Membership leakage in label-only exposures. In Proceedings of the 2021 ACM SIGSAC Conference on Computer and Communications Security, pages 880–895, 2021. 8

- [34] Zhaobo Lu, Hai Liang, and et al. Label-only membership inference attacks on machine unlearning without dependence of posteriors. *International Journal of Intelligent Systems*, 37 (11):9424–9441, 2022. 8
- [35] Brendan McMahan, Eider Moore, and et al. Communicationefficient learning of deep networks from decentralized data. In Artificial intelligence and statistics, pages 1273–1282. PMLR, 2017.
- [36] Midjourney. Midjourney. https://www.midjourney. com/home, Accessed: 2023-04-21. 1
- [37] Tomas Mikolov, Kai Chen, Greg Corrado, and Jeffrey Dean. Efficient estimation of word representations in vector space. arXiv preprint arXiv:1301.3781, 2013. 3
- [38] Fatemehsadat Mireshghallah, Mohammadkazem Taram, and et al. Shredder: Learning noise distributions to protect inference privacy. In *Proceedings of the Twenty-Fifth International Conference on Architectural Support for Programming Languages and Operating Systems*, pages 3–18, 2020. 1
- [39] Fan Mo, Ali Shahin Shamsabadi, and et al. Darknetz: towards model privacy at the edge using trusted execution environments. In *Proceedings of the 18th International Conference* on Mobile Systems, Applications, and Services, pages 161– 174, 2020.
- [40] Krishna Giri Narra, Zhifeng Lin, and et al. Origami inference: Private inference using hardware enclaves. In 2021 IEEE 14th International Conference on Cloud Computing (CLOUD), pages 78–84. IEEE, 2021. 1
- [41] Yue Niu, Ramy E Ali, and Salman Avestimehr. 3legrace: Privacy-preserving dnn training over tees and gpus. *Proceedings on Privacy Enhancing Technologies*, 4:183–203, 2022. 1, 2, 3, 4, 6, 7
- [42] Yue Niu, Saurav Prakash, Souvik Kundu, Sunwoo Lee, and Salman Avestimehr. Overcoming resource constraints in federated learning: Large models can be trained with only weak clients. *Transactions on Machine Learning Research*, 2023.
- [43] Nvidia. Nvidia confidential computing. https://www.nvidia.com/en-us/data-center/solutions/confidential-computing/, Accessed: 2023-04-21.
- [44] OpenAI. Introducing chatgpt. https://openai.com/ blog/chatgpt, Accessed: 2023-04-21. 1
- [45] OpenAI. March 20 chatgpt outage: Here's what happened. https://openai.com/blog/march-20-chatgpt-outage, Accessed: 2023-04-21. 1
- [46] Saurav Prakash, Hanieh Hashemi, and et al. Secure and fault tolerant decentralized learning. *arXiv preprint arXiv:2010.07541*, 2020. 4
- [47] Do Le Quoc, Franz Gregor, and et al. Securetf: A secure tensorflow framework. In *Proceedings of the 21st International Middleware Conference*, pages 44–59, 2020. 1, 2, 4
- [48] Sina Sajadmanesh, Ali Shahin Shamsabadi, Aurélien Bellet, and Daniel Gatica-Perez. Gap: Differentially private graph neural networks with aggregation perturbation. In USENIX Security 2023-32nd USENIX Security Symposium, 2023. 6
- [49] Ahmed Salem, Yang Zhang, and et al. Ml-leaks: Model and data independent membership inference attacks and defenses

- on machine learning models. In Network and Distributed Systems Security (NDSS) Symposium 2019, 2019. 7, 8
- [50] Lukas Struppek, Dominik Hintersdorf, and et al. Plug and play attacks: Towards robust and flexible model inversion attacks. In *International Conference on Machine Learning*, pages 20522–20545. PMLR, 2022. 7
- [51] Hassan Takabi, Ehsan Hesamifard, and Mehdi Ghasemi. Privacy preserving multi-party machine learning with homomorphic encryption. In 29th Annual Conference on Neural Information Processing Systems (NIPS), 2016. 1, 4
- [52] Justin Thaler. Time-optimal interactive proofs for circuit evaluation. In *Annual Cryptology Conference*, pages 71–89. Springer, 2013. 2
- [53] Chandra Thapa, Mahawaga Arachchige Pathum Chamikara, and Seyit A Camtepe. Advancements of federated learning towards privacy preservation: from federated learning to split learning. Federated Learning Systems: Towards Next-Generation AI, pages 79–109, 2021. 4
- [54] Chandra Thapa, Pathum Chamikara Mahawaga Arachchige, and et al. Splitfed: When federated learning meets split learning. In *Proceedings of the AAAI Conference on Artificial Intelligence*, pages 8485–8493, 2022. 4
- [55] Florian Tramer and Dan Boneh. Slalom: Fast, verifiable and private execution of neural networks in trusted hardware. In *International Conference on Learning Representations*, 2019. 1, 2, 7
- [56] Aravind Vasudevan, Andrew Anderson, and David Gregg. Parallel multi channel convolution using general matrix multiplication. In 2017 IEEE 28th international conference on application-specific systems, architectures and processors (ASAP), pages 19–24. IEEE, 2017. 1
- [57] Praneeth Vepakomma, Otkrist Gupta, and et al. Split learning for health: Distributed deep learning without sharing raw patient data. *arXiv preprint arXiv:1812.00564*, 2018. 4
- [58] Zhou Wang, Alan C Bovik, Hamid R Sheikh, and Eero P Simoncelli. Image quality assessment: from error visibility to structural similarity. *IEEE transactions on image processing*, 13(4):600–612, 2004. 8
- [59] Di Xie, Jiang Xiong, and Shiliang Pu. All you need is beyond a good init: Exploring better solution for training extremely deep convolutional neural networks with orthonormality and modulation. In Proceedings of the IEEE Conference on Computer Vision and Pattern Recognition, pages 6176–6185, 2017.
- [60] Da Yu, Huishuai Zhang, and et al. Do not let privacy overbill utility: Gradient embedding perturbation for private learning. arXiv preprint arXiv:2102.12677, 2021. 2
- [61] Tianwei Zhang, Zecheng He, and Ruby B Lee. Privacy-preserving machine learning through data obfuscation. *arXiv* preprint arXiv:1807.01860, 2018. 1
- [62] Yuheng Zhang, Ruoxi Jia, Hengzhi Pei, Wenxiao Wang, Bo Li, and Dawn Song. The secret revealer: Generative modelinversion attacks against deep neural networks. In *Proceed*ings of the IEEE/CVF conference on computer vision and pattern recognition, pages 253–261, 2020. 7
- [63] Wei Zhou, Yue Niu, and et al. Sensitivity-oriented layer-wise acceleration and compression for convolutional neural network. *IEEE Access*, 7:38264–38272, 2019. 5

# All Rivers Run to the Sea: Private Learning with Asymmetric Flows

# Supplementary Material

#### 8. Proofs of Theorem 1 and Theorem 2

In this appendix, we provide our proofs. We start with the proof of Theorem 1 in Appendix 8.1. Then, we provide the proof of Theorem 2 in Appendix 8.2.

#### 8.1. Proof of Theorem 1

We now prove Theorem 1 showing the feasibility of designing a low-dimensional layer.

**Theorem 1.** For a convolution layer with weight  $\mathbf{W} \in \mathbb{R}^{n \times c \times k \times k}$  with an input  $\mathbf{X}$  with rank r and output  $\mathbf{Y}$  with rank q, there exists an optimal  $\mathbf{W}^{(1)} \in \mathbb{R}^{q \times c \times k \times k}, \mathbf{W}^{(2)} \in \mathbb{R}^{n \times q \times 1 \times 1}$  in the low-dimensional layer such that the output of this layer denoted as  $\mathbf{Y}'$  satisfies

$$\left\| \mathbf{Y} - \mathbf{Y}' \right\| = 0. \tag{8}$$

*Proof.* Given an input tensor  $\mathbf{X} \in \mathbb{R}^{c \times h \times w}$  with rank r,  $\mathbf{W} \in \mathbb{R}^{n \times c \times k \times k}$ , and output  $\mathbf{Y} \in \mathbb{R}^{n \times h \times w}$  with rank q, we can write the convolution  $\mathbf{Y} = \mathbf{W} \circledast \mathbf{X}$  in a matrix form as

$$Y = W \cdot X,\tag{9}$$

where  $W \in \mathbb{R}^{n \times ck^2}$ ,  $X \in \mathbb{R}^{ck^2 \times hw}$  [11, 41, 56]. Similarly for the low-dimensional convolution layer, we can write its output  $\mathbf{Y}'$  as follows

$$Y' = W^{(2)} \cdot W^{(1)} \cdot X.$$

where  $W^{(2)} \in \mathbb{R}^{n \times q}$  and  $W^{(1)} \in \mathbb{R}^{q \times ck^2}$ .

According to Theorem 2 in [41], the output's rank is decided by the rank of X. Therefore, we can decompose X using SVD as

$$X = U \cdot V$$
,

where  $U \in \mathbb{R}^{ck^2 \times q}$  is a matrix with orthogonal columns, and  $V \in \mathbb{R}^{q \times hw}$  is a matrix with orthogonal rows. With the low-rank decomposition, we can express the difference between the outputs Y and Y' as

$$Y - Y' = W \cdot U \cdot V - W^{(2)} \cdot W^{(1)} \cdot U \cdot V$$
$$= (W \cdot U - W^{(2)} \cdot W^{(1)} \cdot U) \cdot V.$$

Let  $Z=W\cdot U-W^{(2)}\cdot W^{(1)}\cdot U$ , owing to the low-rank of the matrix U, the original kernel matrix W is reduced to a low-dimensional form. Therefore, we can express the kernel matrix W as follows

$$W = W^U + R, (10)$$

where  $W^U = W \times UU^*$  is a low-rank matrix obtained based on the principal components of U, while R is a residual matrix based on the principal components that are orthogonal to U. That is,  $R \cdot U = 0$ .

Then the difference  $Z = W \cdot U - W^{(2)} \cdot W^{(1)} \cdot U$  can be written as follows

$$Z = \left[ (W^U + R) - W^{(2)} \cdot W^{(1)} \right] \cdot U$$
$$= (W^U - W^{(2)} \cdot W^{(1)}) \cdot U.$$

Since Rank  $(W^U) \le q$ , then there is a solution such that

$$\min_{W^1, W^2} \left\| W^U - W^{(2)} \cdot W^{(1)} \right\| = 0,$$

where the pair  $W^{(1)}, W^{(2)}$  is one of the rank-q decompositions of  $W^U$ . Hence,  $\min_{W^1, W^2} \left\| \mathbf{Y} - \mathbf{Y}' \right\| = 0$ .

## 8.2. Proof of Theorem 2

Next, we provide the proof of Theorem 2.

**Theorem 2.** Delta ensures that the perturbed residuals and operations in the public environment satisfy  $(\epsilon, \delta)$ -DP given noise  $\mathbf{N} \sim \mathcal{N}(0, 2C^2 \cdot \log{(2/\delta')}/\epsilon' \cdot \mathbf{I})$  given sampling probability p, and  $\epsilon = \log{(1 + p(e^{\epsilon'} - 1))}, \delta = p\delta'$ .

*Proof.* The proof relies on Theorem 6 in [28], the subsampling Theorem in [9] (Theorem 9) (replicated in Theorem 3 and 4), and the post-processing rule of DP.

First, we show that the mechanism is  $(\epsilon, \delta)$ -DP if  $\sigma^2 = 2C^2 \cdot \log{(2/\delta')}/\epsilon'$ . Since the mechanism of obtaining  $IR_{noisy}$  is a Gaussian mechanism, and the variance is  $2C^2 \cdot \log{(2/\delta')}/\epsilon'$ , then it follows that the mechanism ensures  $(\epsilon, \delta)$ -DP by Theorem 3 and Theorem 4.

The residual model  $\mathcal{M}_{res}$  in the public environment and outputs after  $\mathcal{M}_{res}$  are the post-processing of  $IR_{noisy}$ . Since the post-processing does not affect the DP budget [17], any operation in the public environment has the same privacy budget as the Gaussian mechanism.

**Theorem 3.** (Theorem 6 in [28]) Given noise with  $\sigma^2 = 2C^2 \cdot \log(2/\delta)/\epsilon$ , the Gaussian mechanism is  $(\epsilon, \delta)$ -DP.

**Theorem 4.** (Theorem 9 [9]) Given a randomized mechanism  $\mathcal{M}'$  with privacy parameter  $(\epsilon', \delta')$ , and  $\mathcal{M}$  with sampling probability p, for any  $\epsilon' > 0, \delta' > 0$ , we have  $\epsilon = \log(1 + p(e^{\epsilon'} - 1))$ , and  $\delta = p\delta'$ .

# 9. Ablation Study

In this section, we conduct three important ablation studies. The first one explores merging logits with scaling factor, whereas the second investigates more perturbation effects on the overall model performance and finally the third one investigates the effects of the binary quantization.

## 9.1. Logits Merging with Scaling

In the main paper, we directly add the logits from  $\mathcal{M}_{main}$  and  $\mathcal{M}_{res}$  to obtain the final prediction (See Figure 1b). In this appendix, we explore a different way of merging logits. Specifically, given logits vector from  $\mathcal{M}_{main}$  and  $\mathcal{M}_{res}$ :  $z_{main}$ ,  $z_{res}$ , we add a scaling coefficient  $\alpha$  during merging as

$$z_{\text{tot}} = z_{\text{main}} + \alpha \cdot z_{\text{res}}.$$

The scaling factor controls the weight of  $\mathcal{M}_{res}$ 's prediction. Since  $\mathcal{M}_{res}$  only contains residual information, its prediction might conflict with  $\mathcal{M}_{main}$  when residuals contain little information. With the scaling factor, potential conflicts between  $\mathcal{M}_{main}$  and  $\mathcal{M}_{res}$  can be mitigated.

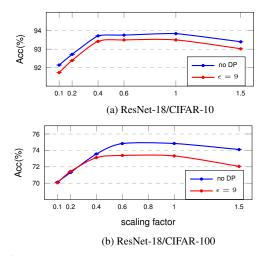


Figure 8. Ablation study on merging logits with scaling. Logits merging with a small  $\alpha$  limits the useful information from the residual model, incurring accuracy drops. Merging with a large  $\alpha(>1)$  also incurs accuracy drop as  $\mathcal{M}_{\text{res}}$  can overshadow  $\mathcal{M}_{\text{main}}$  in the final prediction.

Figure 8 shows the accuracy versus  $\alpha$  for ResNet-18 on CIFAR-10/100. We next make the following observations.

- With small α, there is a noticeable accuracy drop. The reason is that small α reduces the weight of M<sub>res</sub>'s logits, limiting information from the residual path. As a result, M<sub>res</sub> barely provides performance improvements.
- As  $\alpha$  increases,  $\mathcal{M}_{res}$ 's prediction weighs more, thereby boosting the performance of the overall model. We can also observe that there is a large adjustment space for  $\alpha$ , which leads to optimal performance.
- With further large  $\alpha$  ( $\alpha$  > 1),  $\mathcal{M}_{res}$  becomes more and more dominant and dominates the main model's prediction. The overall performance again decreases.

Therefore, the weight of  $\mathcal{M}_{res}$ 's logits affects the overall model performance. Delta in the main paper assigns equal weights for  $\mathcal{M}_{main}$  and  $\mathcal{M}_{res}$  ( $\alpha=1$ ), which strikes an optimal balance between predictions from those two models.

#### 9.2. More Effects of Perturbation

In this ablation study, we investigate the potential adverse effects of the perturbed residuals on overall performance. As we add very large noise on residuals, information in residuals is significantly perturbed. As a result, the residual model  $\mathcal{M}_{res}$  can cause conflicts with the main model, rather than provide additional beneficial information for the final prediction.

Figure 9 shows the accuracy of ResNet-18 on CIFAR-10/100 with small privacy budgets. With small  $\epsilon$ , the noise for perturbation is very large, thereby making the residual model  $\mathcal{M}_{res}$  unable to extract useful information from residuals. And it further affects the overall model accuracy. In particular, the final model accuracy can be even lower than without  $\mathcal{M}_{res}$  (red dashed line in Figure 9). Note that this ablation study mainly aims to investigate more effects of perturbation under very small  $\epsilon$ , but such strong privacy constraints are usually not considered in real scenarios. Furthermore, even in this case, with very strict privacy constraints, users can train  $\mathcal{M}_{bb}$  and  $\mathcal{M}_{main}$  only. Owing to the effective asymmetric decomposition,  $\mathcal{M}_{bb}$  and  $\mathcal{M}_{main}$  still give reasonable accuracy without incurring prohibitive costs in the private environment.

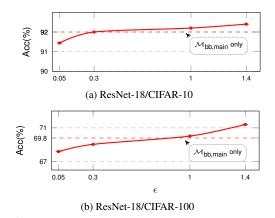


Figure 9. Effects of large perturbation on overall performance.  $\mathcal{M}_{res}$  under strict privacy constraints can result in an overall accuracy even lower than without  $\mathcal{M}_{res}$ . In this case, users can train  $\mathcal{M}_{bb}$  and  $\mathcal{M}_{main}$  only, which achieves reasonable accuracy owing to the asymmetric decomposition.

## 9.3. Effects of Binary Quantization

This ablation study analyzes how the binary quantization affects the final model's performance. As elaborated in Section 4.2, the binary quantization reduces the communication cost when sending residuals to the public environment. We train ResNet-18 on CIFAR-10 and CIFAR-100 with and without binary quantization, and report their results in Table

7. The results show that binary quantization does not significantly affect the accuracy of the final model under different privacy budgets.

# 10. Experiment for Asymmetric Structure

In this appendix, we provide the experimental details for the asymmetric structure of the IRs in Section 3.

We train ResNet-18 with ImageNet and the hyperparameters listed in Table 8. When the training is complete, we analyze the asymmetric structures in the validation dataset.

Specifically, we extract the intermediate features after the first convolutional layer in ResNet-18, then use SVD and DCT to analyze the channel and spatial correlation as in Section 3. For DCT, since the feature size after the convolutional layer is  $56 \times 56$ , we use  $14 \times 14$  block-wise DCT.

We compute the relative error  $\frac{\|\mathbf{X} - \mathbf{X}_{lr}\|}{\|\mathbf{X}\|}$  and  $\frac{\|\mathbf{X} - \mathbf{X}_{lr}\|}{\|\mathbf{X}\|}$  for each input, and average the ratio across the entire validation datasets. By varying the number of principal channels in  $\mathbf{X}_{lr}$ , and the number of low-frequency components in  $\mathbf{X}_{lf}$ ,  $t'^2$ , we obtain the results in Figure 2.

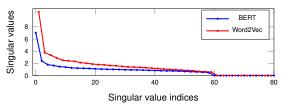
### 10.1. Asymmetric Structure in Language Models

The asymmetric structure of the intermediate representations is not only observed in computer vision models but also in language models. In this appendix, we show the asymmetric structure of word embedding vectors in language models.

We use Word2Vec [37] and the word embedding layer in BERT [16] to generate embedding vectors. Figure 10b shows an example text with 80 words. We feed the text to Word2Vec and BERT word embedding layer, obtaining embedding vectors. We group the embedding vectors as a matrix with each one stored in one row. With the embedding matrix obtained from Word2Vec and BERT, we respectively apply SVD to the matrix and compute their singular values, as shown in Figure 10a. We can easily observe that the decay of the singular values follows an exponential manner for both Word2Vec and the BERT embedding layer, indicating high correlations among the embedding vectors. With the principal vector after SVD, we further use the first 16 principal vectors (1/5 of the total vectors) from Word2Vec embedding and reconstruct an approximated matrix, where each row approximates the original embedding vector. Then, we reconstruct the text using Vec2Word, as shown in Figure 10b. We observe that the approximated text is almost the same as the original one even with only 1/5 principal vectors (difference highlighted in bold red).

## 11. Model and Training Details

In this appendix, we provide the model architectures and the hyperparameters of the experiments presented in Section 6.



(a) Singular values in word embedding vectors from BERT and Word2Vec.

Large Language Models are foundational machine learning models that use deep learning algorithms to process and understand natural language. These models are trained on massive amounts of text data to learn patterns and entity relationships in the language. Large Language Models can perform many types of language tasks, such as translating languages, analyzing sentiments, chatbot conversations, and more. They can understand complex textual data, identify entities and relationships between them, and generate new text that is coherent and grammatically accurate.

#### (b) Original text

Large Language Models are foundational machine learning models that use deep learning algorithms to process and understand natural language. These models are trained on massive amounts of text data to learn patterns and entity relationships in the language. Large Language Models can perform many types of language tasks, such as translating languages, analyzing sentiments, chatbot conversations, and more. They can understand complex textual data, identify entities and relationships between them, and generate new text that are coherent and grammatically accurate.

(c) approximated text with 1/5 principal vectors from Word2Vec.

Figure 10. Asymmetric structure in language models. Embeddings in language models also have a highly asymmetric structure. An approximated text with only 1/5 principal vectors is almost the same as the original.

#### 11.1. Model Architectures

Since the backbone model  $\mathcal{M}_{bb}$  and high-dimensional model  $\mathcal{M}_{res}$  combined is just the original model, in this section, we omit their architecture details and only provide the architecture of  $\mathcal{M}_{main}$ .

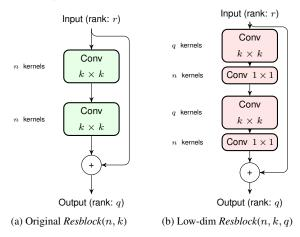


Figure 11. The original *Resblock* and low-dimensional *Resblock*. Nonlinear activation functions and batchnorm are not shown for simplicity.

The original and low-dimensional *Resblocks* are shown in Figure 11. The design of the low-dimensional *Resblock* follows Figure 4 and Theorem 1.

Table 9 lists the details of model parameters of  $\mathcal{M}_{\text{main}}$ 

	CIFAR10: $\epsilon = 1.4$	$\epsilon = \infty$	CIFAR100: $\epsilon = 1.4$	$\epsilon = \infty$
With Quantization No Quantization	$92.4 \pm 0.3$ $92.8 \pm 0.2$	$93.7 \pm 0.3   94 \pm 0.2$	$71.4 \pm 0.1$ $72 \pm 0.4$	$74.8 \pm 0.3$ $75.1 \pm 0.2$

Table 7. Ablation study w/ and w/o quantization with ResNet-18. This demonstartes that the quantization does not significantly reduce model performance.

Table 8. Hyperparameters in investigating asymmetric structures in CNNs

batch size	epochs	lr	wd	momem.	lr scheduler
128	100	0.1	1e-4	0.9	cosine anneal

Table 9. Model parameters of  $\mathcal{M}_{main}$  for ResNet-18 and ResNet-34 with 8 principal channels in IR<sub>main</sub>.

ResNet-18				Re	sNet-3	4	
Resblock	n	k	q	Resblock	n	k	q
1,2	64	3	16	1-3	64	3	16
3,4	256	3	32	4-9	256	3	32
5,6	512	3	64	10-11	512	3	64

for ResNet-18 and ResNet-34. Given a *Resblock* with  $3 \times 3$  kernels and input rank r, an output with rank 2r is sufficient to preserve most information in the principal channels [41]. Hence, for ResNet-18 and ResNet-34, we let q = 2r.

## 11.2. Hyperparameters in the Main Experiments

For the privacy parameters, we set  $\delta$  as  $10^{-6}$  for all datasets. Table 10 and 11 list hyperparameters in training ResNet-18 on CIFAR-10/100, and ResNet-18/34 on ImageNet<sup>1</sup>.

Table 10. Hyperparameters in training ResNet-18 on CIFAR-10/100.

epochs	b	lr	wd	orth reg	r	t/t'
150	64	0.1	2e-4	8e-4	8	16/8

b: batch size, lr: initial learning rate, wd: weight decay. r: #principal channels in IR<sub>main</sub>, t/t': DCT/IDCT block sizes. orth reg: kernel orthogonalization regularization.

Table 11. Hyperparameters in training ResNet-18/34 on ImageNet.

epochs	b	lr	wd	orth reg	r	t/t'
100	256	0.1	2e-5	0	12	14/7

## 12. More Related Works

In addition to the prior privacy-preserving machine learning works mentioned in the main paper, there are other related works in the current literature.

**Split Learning.** Split learning [53, 54, 57] is another training framework targeting data protection when sharing

data with other parties. It splits and distributes a full model between private clients and untrusted public servers. During training, the clients learn a few front layers and send intermediate representations (rather than raw inputs) to the server, relieving computation and memory pressure on clients.

However, even the intermediate representations still contain substantial sensitive information about the raw input data, which gives way to adversaries who can infer training data, especially using a model inversion attack (Section 6.3). While split learning can be combined with DP to ensure privacy of the intermediate representations as in [54], unfortunately, this leads to a significant accuracy drop.

Crypto-based Private Learning. Privacy-preserving machine learning enhanced by crypto techniques provides strong data protection [22, 31, 32, 51]. These approaches first encrypt the input data and directly train a model in the encrypted domain, preventing any untrusted parties from obtaining raw data. However, the encryption/decryption and bootstrapping [2] operations add tremendous complexities during training and inference, limiting their use for large-scale models. Moreover, as non-linear activation functions are usually not supported by current encryption schemes, the crypto based solutions need to approximate these functions, which inevitably causes performance degradation.

**TEE-based Private Learning.** Trusted execution environments (TEEs) provide a secure hardware enclave for sensitive data, which makes it a practical option for privacypreserving machine learning [14, 19, 26, 46, 47]. TEE-based solutions encapsulate the data and the models in a secure environment and perform forward and backward passes. Throughout the whole process, the private information is always secured in TEEs. Therefore, such solutions achieve strong privacy protection for both data and the model. One critical concern of using TEEs for machine learning, however, is the relatively low computing performance compared to GPUs. Due to the low parallelism and low communication efficiency, training/inference time with TEEs differs from that with GPUs by a factor of about 100 [41]. While the most advanced GPUs also come with trusted environment [43], it still remains to see how this can be applied in real large-scale applications.

<sup>&</sup>lt;sup>1</sup>The DCT block size is chosen by trading off DCT computation complexity and the effectiveness of the low-frequency approximation. DCT with too small blocks does not effectively extract the low-frequency components, whereas larger block sizes are computationally-intensive.