CYCLING SIGNATURES: IDENTIFYING CYCLING MOTIONS IN TIME SERIES USING ALGEBRAIC TOPOLOGY

ULRICH BAUER^{1,2}, DAVID HIEN¹, OLIVER JUNGE¹ AND KONSTANTIN MISCHAIKOW³

ABSTRACT. Recurrence is a fundamental characteristic of dynamical systems with complicated behavior. Understanding the inner structure of recurrence is challenging, especially if the system has many degrees of freedom and is subject to noise. We develop algebraic topological notions for identifying and classifying elementary recurrent motions – called *cycling* – and the transitions between those. Statistics on these cycling motions can be computed from sampled trajectories (time series data), providing coarse global information on the structure of the recurrent behavior. We demonstrate this through three examples; in particular, we identify and analyze six cycling motions in a four-dimensional system with a hyperchaotic attractor. We see this as a promising approach to reveal coarse-grained dynamical information on high-dimensional systems.

1. INTRODUCTION

Time series data is ubiquitous in applied dynamical systems [14]. In this paper, we focus on multivariate time series that exhibit recurrent behavior. Recurrence is a fundamental characteristic of complex dynamical systems: typical trajectories repeatedly attain states close to previously visited states. A natural approach to characterizing this recurrence is to identify trajectories which return to their initial state, i.e., periodic orbits. In fact, simple chaotic dynamics are often described in terms of a scaffolding based on periodic orbits [12]. The advantage of periodic orbits is that, at least abstractly, they are simple objects – closed trajectories that have the topology of a circle.

The contribution of this paper (see Section 2 for details) is to employ notions from algebraic topology to automatically and robustly detect and classify time series segments that are almost periodic in a topological sense: A time series segment is called *cycling* if it is 'non-trivially' almost-closed and its *cycling signature* captures the types of 'cycling' dynamics that the segment contains.

More precisely, to a given time series Γ , we assign a vector space of possible 'cycling motions', with the property that for any segment γ of Γ , we get a subspace $\operatorname{Cyc}(\gamma)$ of this vector space which we call the cycling signature. Intuitively, the cycling signatures classify the segments of Γ according to the holes that γ 'wraps' around. The construction of these vector spaces is based on the degree 1 homology of a suitable cell complex constructed from the data.

The advantage of this approach is that algebraic topology provides well established, robust, dimension independent tools to identify and quantify the required 'holes' in the time series data [11, 9, 5, 23]. In particular, they allow us to compute degree 1 homology (with coefficients in a field), i.e., a vector space whose dimension can loosely be interpreted as 'the number of holes' in the data set. While the dimension of a vector space equals the number of basis elements, in general, there is no unique or canonical choice of basis. This is the case in our context: given a segment γ of the time series Γ , the dimension of $\text{Cyc}(\gamma)$, called the *cycling rank* of γ , indicates the number of linearly independent 'holes' that γ wraps around, but an identification of the specific 'holes' would still depend on a choice of basis.

Insight into the structure of recurrence of a dynamical system can be gained, without making any choice of basis, by analyzing $\operatorname{Cyc}(\gamma)$ of a large number of segments γ . For example, the distribution of cycling ranks allows us to infer the number of holes that typical segments 'wrap' around. Segments with cycling rank 1 are of particular interest since two segments with the same 1 dimensional signature wrap around the same holes. In particular, any typical rank 1 signature corresponds to a type of cycling motion in the data set Γ . Higher rank signatures can be used to analyze the relations of and transition between signatures of lower rank.

Even though the analysis of nonlinear time series data has a long history [14, 4, 16, 7, 8], to the best of our knowledge, cycling signatures are a complementary tool with two distinguishing features: First, they can be applied to general time series data without the need for visualizations or prior analysis, e.g., a Poincare section, identification of dominant frequencies, etc. Second, the characterization is global in the sense that it detects the topologically different cycling motions and the transitions between them. In this sense, the information that we obtain provides information on the internal structure of some recurrent invariant set of the underlying (unknown) dynamical system. The resulting statistics can be interpreted without detailed knowledge of algebraic topology. In particular, the computational results in Section 3 can be interpreted with the informal description provided thus far.

2. Cycling segments and their classification

Consider a time-continuous dynamical system given by a smooth flow $\Phi \colon \mathbb{R} \times X \to X$ on a state space $X \subset \mathbb{R}^d$. Assume that we do not know Φ but only have access to some (possibly perturbed) sample from this system. This means that we are given a time series $\Gamma = (x_i)_{i=1,\dots,N}$ together with sample times $T = (t_i)_{i=1,\dots,N}$ such that

$$x_i \approx \Phi(t_i - t_{i-1}, x_{i-1}), \qquad i = 1, \dots, N,$$

where $x_0 \in X$ is an initial point, the sample times are assumed to satisfy $t_0 < t_1 < \cdots < t_N$, and x_i are measurements from the underlying flow that may be perturbed by e.g. measurement errors or numerical integration. A segment γ of Γ is a consecutive subsequence $x_k, x_{k+1}, \ldots, x_\ell$ for some $k < \ell$. The time span of a segment is $\tau(\gamma) = t_\ell - t_k$.

If Γ is sampled from a recurrent set with complicated dynamics, then, given a sufficiently long time span and sampling density of Γ , the time series will closely return to certain states, i.e., there are tuples (i, j) such that $x_i \approx x_j$, but also points x_ℓ with $i < \ell < j$ far away from both x_i and x_j . We will later define certain segments containing such a 'recurrence point' x_i as cycling. A time series may have an abundance of cycling segments. However, often these cycling segments can be structured into a small number of different qualitative classes. We first illustrate these concepts using the classical Lorenz system before we show how homology can be used to identify cycling segments and classify them.

Example 2.1 (Lorenz system). We consider a time series Γ sampled from the Lorenz system with classical parameters (see Appendix A.1 for details). Figure 1 shows segments, colored in orange, blue and green, together with Γ which is shown in black.

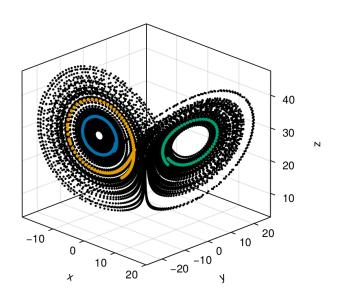


Figure 1. Cycling segments in the classical Lorenz attractor. The black points come from numerical integration of the system over a large time span. Three segments are highlighted. The orange and blue segments belong to the same cycling class which should be different from the cycling class of the green segment.

Each highlighted segment traces an almost-closed path, these are precisely the type of segments that the notion of cycling is supposed to capture. Both the orange and blue segments wrap around the left 'hole' of the attractor while the green segment wraps around the right 'hole'. Using our concept of cycling spaces, we will detect that the orange segment is qualitatively similar to the blue segment and different from the green segment. $\hfill \Box$

2.1. Cycling Segments. Our definition of cycling is motivated by the observation that homology can be used to identify periodic orbits. Consider a fragment $\zeta = \Phi([a, b], x) \subset X$ of the orbit through some $x \in X$. Then ζ contains a full periodic orbit if and only if it is a circle, which in turn is the case if and only if $H_1(\zeta) \neq 0$. This holds for homology with coefficients in an arbitrary ring, and from now on we consider homology with coefficients in a fixed finite field \mathbb{F} .

For time series segments $\gamma = (x_k, x_{k+1}, \dots, x_\ell)$, this criterion cannot be applied directly, even if $x_\ell = x_k$, since a finite sample carries the discrete topology. Furthermore, we are not only interested in periodic segments, but also in segments that are almostperiodic. For example, if the underlying deterministic dynamical system is subject to noise, a periodic segment might be perturbed into an almost-periodic segment by the noise.

Using ideas from topological data analysis, we now derive a meaningful generalization of the criterion $H_1(\zeta) \neq 0$. For this, we consider *thickenings* of γ . In general the *rthickening* of a subset G of a metric space (M, d) is defined by

(1)
$$O_r(G) = \{x \in M \mid d(x, G) < r\}, \quad 0 \le r.$$

The thickened set $O_r(\gamma)$ in X can be interpreted as the set that contains all segments $\tilde{\gamma}$ that are 'r-perturbations' of γ with respect to the metric d.

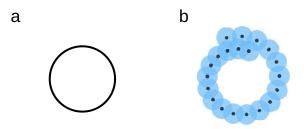


Figure 2. a) A periodic orbit is a topological circle. b) Almost periodic time series segment (black) with thickening (blue). Only the thickening has nontrivial H_1 .

Example 2.2. Let γ be the time series segment shown as black dots in Fig. 2b. This segment represents what we want to detect as cycling. Clearly, $H_1(\gamma) = 0$. However, thickening γ with respect to the Euclidean metric (indicated by the blue balls in Fig. 2b), we detect nontrivial homology $H_1(O_r(\gamma)) \neq 0$ for r in some interval (r_0, r_1) .

The example demonstrates how thickening almost-periodic segments generalizes the criterion $H_1(\gamma) \neq 0$. However, in general, a metric which incorporates only spatial information may not be able to distinguish relevant homological features of a time series from features that arise due to sampling. This is illustrated in the following example.

Example 2.3 (Squished periodic orbit). Suppose we have an ellipse-shaped periodic orbit $E = \{x \in \mathbb{R}^2 \mid (x_1/a)^2 + (x_2/b)^2 = 1\}$ with b < a, as the grey curve in Fig. 3.

Using the metric space \mathbb{R}^2 with the metric induced by the Euclidean norm, we have

$$H_1(O_r(E)) = \begin{cases} \mathbb{F}, & \text{if } 0 \le r < b, \\ 0, & \text{else.} \end{cases}$$

Even though we consider a periodic orbit, for b much smaller than a only correspondingly small thickening radii r lead to nontrivial H_1 since the center of the ellipse quickly closes up with increasing r. This poses a problem when passing to a time series Γ sampled from the periodic orbit (black points in Fig. 3), as it may not be possible to distinguish a relevant homological feature from a feature induced by sampling. Many thickened segments γ of Γ have holes and thus fulfill the criterion $H_1(O_r(\gamma)) \neq 0$. For example, we would erroneously detect the segment consisting of the seven leftmost points in the sampling as 'cycling'. This should be regarded as sampling artifact, since, in this time series, only segments that wrap around the whole ellipse should be detected as 'cycling'.




Figure 3. Periodic segment (black) with thickening (blue) sampled from a squished periodic orbit (gray).

In order to be able to detect the relevant homological features, we lift the sampling data to the unit tangent bundle.

The tangent bundle T(X) of $X \subset \mathbb{R}^d$ is the set of all tuples $(x, v) \in X \times \mathbb{R}^d$, where x is a point in X and v is the velocity of some curve through x. Any point $x \in X$ that is not an equilibrium point of Φ has an associated nonzero tangent vector $v(x) = \frac{d}{dt} \Phi(t, x)|_{t=0}$.

For our purpose, it is more appropriate to consider the direction of motion at each non-equilibrium point (and ignore the speed), thus we normalize the second component and pass to the *unit tangent bundle*

$$\mathrm{UT}(X) = X \times S_2^{d-1} = \{(x, v) \in \mathrm{T}(X) \mid \|v\|_2 = 1\}.$$

Let X_0 be the set of equilibria of Φ and consider the section

(2)
$$\rho: X \setminus X_0 \to \mathrm{UT}(X \setminus X_0), \quad x \mapsto (x, v(x)/\|v(x)\|_2)$$

of the unit tangent bundle induced by the flow. For time series data, we recover v through finite differences (which imposes a condition on the sampling density). We use the (approximated) section ρ in order to lift the time series data x_0, \ldots, x_N from X to $\mathrm{UT}(X \setminus X_0) \subset \mathrm{UT}(X)$, i.e., we consider the lifted time series $\rho(\Gamma) := \{\rho(x_0), \ldots, \rho(x_N)\}$ in $\mathrm{UT}(X)$. Then, instead of considering distances between points $x, y \in X$ directly, we measure the distance between $\rho(x)$ and $\rho(y)$ in $\mathrm{UT}(X)$, which incorporates spatial as well as directional information. To this end we introduce a metric in $\mathrm{UT}(X)$,

(3)
$$d_C((x,v),(y,w)) = \max\left\{ \|x-y\|_2, C\|v-w\|_2 \right\}$$

which is parameterized by a weighting factor C > 0. The following example demonstrates that by this lifting to the unit tangent bundle, we recover natural dynamical features of segments.




Figure 4. Periodic segment (black) with unit tangent vectors (blue) sampled from a squished periodic orbit.

Example 2.4 (Squished periodic orbit revisited). The situation in Example 2.3 changes if we lift to the unit tangent bundle (see Fig. 4). Again, we first consider the periodic orbit E. Consider the lifts (x, v) and (y, w) of two points that are opposite on the ellipse. Their distance d_C is the maximum of $||x - y||_2$ and $C||v - w||_2 = 2C$. While the first term may be small if $x \approx (0, \pm a)$, the second term is independent of a, therefore any thickening radius r < 2C leads to nontrivial H_1 .

This change has important consequences for the sampled segment. Now, the distance between two consecutive points is small compared to the distance between points opposite on the ellipse. A computation shows that suitable C yields

$$H_1(O_r(\gamma)) = \begin{cases} \mathbb{F}, & \text{if } s/2 \le r < 2C, \\ 0, & \text{else,} \end{cases}$$

where s is the smallest distance such that two consecutive balls intersect. In particular, we obtain a robust criterion for detecting 'cycling' segments. Furthermore, no segments that wrap around less than half the ellipse are detected.

6 ULRICH BAUER, DAVID HIEN, OLIVER JUNGE AND KONSTANTIN MISCHAIKOW

The importance of the lift to the unit tangent bundle is further illustrated in the Lorenz data set.

Example 2.5 (Cycling segments in the Lorenz system). Consider segments in the time series in Fig. 1 that wrap around the left wing and can be thickened, using the Euclidean distance, to have nontrivial degree 1 homology. Segments that come close to the equilibrium at the center of the left wing have nontrivial H_1 only for a small range of thickening parameters. Moreover, one can generate cycling segments close to the equilibrium with an arbitrarily small range of parameters where H_1 is nontrivial.

In contrast, thickenings in the unit tangent bundle take into account the different tangent directions close to the equilibrium. This allows robust detection of segments that cycle around the two equilibria at the center of the wings of the Lorenz attractor.

The lift to UT(X) and the metric d_C on UT(x) for some suitable C > 0 allow us to make the following definition.

Definition 2.6. A segment γ is *r*-cycling if $H_1(O_r(\rho(\gamma))) \neq 0$, where $\rho(\gamma)$ is the *r*-thickening of $\rho(\gamma)$ in UT(X) with respect to the metric d_C .

2.2. Classification of Cycling Segments. While the highlighted segments in Fig. 1 are detected to be r-cycling for suitable r, we have not yet identified the qualitative similarity and dissimilarity of these segments. In the following, we explain how a comparison space can be used to classify cycling segments.

Definition 2.7. A comparison space for a time series $\Gamma \subset X$ is a neighborhood $Y \subset UT(X)$ of $\rho(\Gamma)$ where ρ is the section of UT(X) defined in (2).

Note that there exists an $r_0 = r_0(Y) > 0$ such that for any $r < r_0$ and for any segment γ of Γ , we have an inclusion map $i_{\gamma,r} : O_r(\rho(\gamma)) \to Y$. By functoriality of homology, the map $i_{\gamma,r}$ induces a linear map

$$H_1(i_{\gamma,r}): H_1(O_r(\rho(\gamma))) \to H_1(Y)$$

in homology. The image of this map is a subspace im $H_1(i_{\gamma,r})$ of $H_1(Y)$. We compare different cycling segments by their induced subspaces of the vector space $H_1(Y)$.

Definition 2.8. The *r*-cycling space of a segment γ with respect to the comparison space Y is the subspace

$$\operatorname{Cyc}_r(\gamma, Y) = \operatorname{im} H_1(i_{\gamma,r})$$

of $H_1(Y)$. We write $\operatorname{Cyc}_r(\gamma)$ for $\operatorname{Cyc}_r(\gamma, Y)$ in case the comparison space is clear from the context. The *r*-cycling rank is the dimension of $\operatorname{Cyc}_r(\gamma)$. We call $H_1(Y)$ the homological comparison space.

In the following, we illustrate the concept of comparison spaces and the cycling space using a time series from a stochastically perturbed double well system.

Example 2.9 (Double well system without unit tangent bundle). To illustrate this idea, consider the time series in Fig. 5. For clarity, we initially disregard the unit tangent bundle (i.e., C = 0 in the metric (3)) and let the union of the boxes, denoted by Z, take the role of the comparison space. Since Z has two holes, we have dim $H_1(Z) = 2$.

Three segments of the times series (black) are highlighted: a green segment γ_g and a purple one γ_p which only loop around the left hole, as well as a blue one γ_b which orbits the right and the left hole.

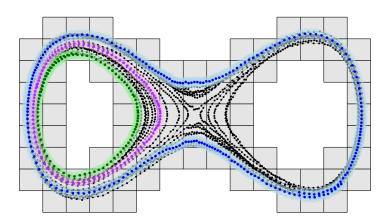


Figure 5. Time series with (simplified) comparison space. The time series (black dots) is covered with boxes, the union of the boxes is the comparison space Y. Three cycling segments are highlighted (dark blue, dark green dark purple) together with a thickening (light blue, light green, light purple). The comparison space classifies these into two different classes, one containing the blue, the other containing the green and purple segments.

For a suitable range of r, the thickenings of these segments have the topology of a circle and therefore one-dimensional H_1 , where the homology is generated by a curve that loops exactly once around the circle. By inclusion, these curves also give rise to homology classes in Z and, with slight abuse of notation, we have

$$\operatorname{Cyc}_r(\gamma_g, Z) = \operatorname{Cyc}_r(\gamma_p, Z) \neq \operatorname{Cyc}_r(\gamma_b, Z),$$

Therefore, we detect that the green and purple segments are qualitatively similar while the blue segment is qualitatively different. $\hfill \Box$




Figure 6. Comparison space in the unit tangent bundle. We use the S_{∞}^1 unit tangent bundle instead of S_2^1 in this figure (and for computations), since S_{∞}^1 is easier to cover with boxes than S_2^1 . Each cluster of boxes corresponds to the cover of $Q \times S_{\infty}^1$ where Q is a box in Fig. 5. The comparison space is the union all the black boxes.

Example 2.10 (Double well system with unit tangent bundle). We now consider the same time series in Fig. 5, but lifting the time series to the unit tangent bundle before

constructing a cubical cover. In the tangent space, we then consider boxes centered on a grid and take these to cover the lifted data. In our example, we consider boxes of the form $\overline{B_{\infty}(p, r/2)} \times \overline{B_{\infty}(q, 1/2)}$, where $p \in r\mathbb{Z}^d$ and $q \in \mathbb{Z}^d$.

The resulting comparison space Y in the tangent bundle is visualized in Fig. 6. Every black box in this figure is to be understood as the product of a box from Fig. 5 with a box in the tangent component. As we can see, over all but one of the boxes from Fig. 5, a contractible segment of the sphere is covered. Only in the center of the picture, the entire sphere is covered with boxes, since the center box in Fig. 5 contains points moving in all directions. This additional "hole" leads to dim $H_1(Y) = 3$. The double well system (without perturbation) has a hyperbolic equilibrium at the origin, which is precisely where this extra 'hole' in the comparison spaces Y is located. The appearance of this extra 'hole' is therefore expected, since close to a hyperbolic equilibrium, all tangent directions occur. Having explained the difference between Y and Z, we now use Y to compare the three highlighted segments. Writing γ_g , γ_p and γ_b as in the previous example, we have three 1-dimensional cycling spaces with

$$\operatorname{Cyc}_r(\gamma_q, Y) = \operatorname{Cyc}_r(\gamma_p, Y) \neq \operatorname{Cyc}_r(\gamma_b, Y).$$

As expected, the segments are classified in accordance with our intuition.

In the previous example, we only considered one-dimensional cycling spaces. In general, the dimension of a cycling space may be as large as the dimension of the homological comparison space.

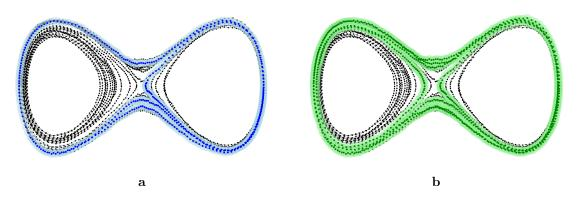


Figure 7. Segments with higher-dimensional cycling spaces.

Example 2.11 (Higher-dimensional cycling space). We consider the segments shown in blue and green in Fig. 7, which we denote by γ_{b2} and γ_{g2} , respectively.

For exposition, we again start in the simplified setting where the union of boxes Z in Fig. 5 takes the role of the comparison space. In this case, the cycling spaces of both segments in Fig. 7 are two-dimensional and we have

$$\operatorname{Cyc}_r(\gamma_{b2}, Z) = \operatorname{Cyc}_r(\gamma_{g2}, Z) = H_1(Z)$$

Note that we do not detect the qualitative difference of the segments: γ_{b2} does not contain a subsegment which wraps only around the left hole in the dataset, while γ_{g2} does. This is an instance of the general fact that a vector spaces does not have a canonical decomposition into lower-dimensional subspaces.

Using the comparison space Y in the unit tangent bundle, the cycling space $\operatorname{Cyc}_r(\gamma_{b2}, Y)$ has dimension 2 while dim $\operatorname{Cyc}_r(\gamma_{g2}, Y) = 3$. Indeed, the cycling space of γ_{b2} does not

contain the cycling space of segment γ_p from Fig. 5 as a subspace since no curve in the blue set wraps around the left hole but not the center hole.

While the cycling spaces alone do not allow us to conclude that γ_{g2} contains a subsegment with cycling space $\operatorname{Cyc}_r(\gamma_p, Y)$, we can conclude from $\operatorname{Cyc}_r(\gamma_p, Y) \not\subset \operatorname{Cyc}_r(\gamma_{2b}, Y)$ that γ_{b2} does not contain a subsegment with that cycling space.

Remark 2.12 (Comparison Space for the Lorenz time series). We return to the Lorenz time series from Fig. 1. A comparison space to detect and distinguish the cycling segments on the wings should have a hole at the center of each wing. Covering the time series directly, i.e., without lifting to the unit tangent bundle, would require impractically small boxes that result in a box cover with a very large amount of boxes. Such a cover would furthermore form a hole on the outside of the right wing as an artifact of the time series not reaching this part of the attractor.

In contrast, the lifted data set can be covered with rather coarse boxes without losing the holes at the centers of the wings. This is because a closed curve can have arbitrarily small length in space, while its length in the unit tangent bundle is bounded from below by $2\pi C$ (as a consequence of Fenchel's theorem [10], which states that the total curvature of any closed curve is at least 2π). The unit tangent bundle is therefore crucial in order to construct a comparison space that allows us to distinguish the different classes of cycling segments.

2.3. The Cycling Signature. A priori, it is not clear how to appropriately choose the thickening radius r in the construction of the cycling space. Clearly, the cycling spaces of the segments under consideration will depend on r, and different choices of r may be relevant depending on the scales in the system. We adopt the viewpoint of persistent homology [11, 9, 5, 23] and argue that we should be interested in the entire range of possible thickening radii. To formalize this, we recall the following notion.

Definition 2.13. Let $I \subset \mathbb{R}$. A filtered vector space V is a collection of vector spaces $(V_r)_{r \in I}$ such that $V_r \subset V_s$ for $r \leq s$, together with inclusion maps $V_{r,s} \colon V_r \to V_s$.

As we show next, the family of r-cycling spaces $\operatorname{Cyc}_r(\gamma, Y)$, $r \in [0, r_0(Y))$, forms a filtered vector space. For this, let γ be a segment of Γ and Y a comparison space for Γ . If $r \leq s < r_0(Y)$, we have the inclusions $O_r(\rho(\gamma)) \subset O_s(\rho(\gamma)) \subset Y$. Thus, the inclusion map $i_{\gamma,r}: O_r(\rho(\gamma)) \to Y$ factorizes as $i_{\gamma,r} = i_{\gamma,s} \circ O_{r,s}(\rho(\gamma))$, where $O_{r,s}(\rho(\gamma))$ is the inclusion map $O_r(\rho(\gamma)) \to O_s(\rho(\gamma))$. We thus have

$$\operatorname{Cyc}_r(\gamma, Y) = \operatorname{im} H_1(i_{\gamma,r}) = \operatorname{im} H_1(i_{\gamma,s} \circ O_{r,s}(\rho(\gamma))) \subset \operatorname{im} H_1(i_{\gamma,s}) = \operatorname{Cyc}_s(\gamma, Y).$$

Therefore, the cycling spaces form a filtered vector space, and we can give the following definition.

Definition 2.14. The cycling signature of a segment γ of Γ in Y is the filtered vector space

$$\operatorname{Cyc}(\gamma, Y) = (\operatorname{Cyc}_r(\gamma, Y))_{r \in I},$$

where $I = [0, r_0(Y))$ is the interval of admissible radii. The cycling rank function of γ is the function

$$r \mapsto \dim \operatorname{Cyc}_r(\gamma, Y).$$




Figure 8. Segment with different thickenings. The light green set in **a** has rank 0, and the one in **b** has rank 1.

Example 2.15 (Rank and thickening radius). Consider the segment in Fig. 8 and the comparison space Y from Example 2.11. From the figure, it is clear that small thickenings lead to rank 0, while larger thickenings lead to rank 1. This is captured in the cycling rank: there is a threshold \bar{r} such that

$$\dim \operatorname{Cyc}_r(\gamma, Y) = \begin{cases} 0, & \text{if } r < \bar{r}, \\ 1, & \text{if } \bar{r} \le r < r_0(Y). \end{cases}$$

3. STATISTICS OF CYCLING: COMPUTATIONAL EXPERIMENTS

The notions on cycling introduced in Section 2 apply to a single segment $\gamma = (x_k, \ldots, x_\ell)$ of a given time series $\Gamma \subset \mathbb{R}^d$. In order to obtain an overview on the cycling properties of different segments from a (long) time series Γ , we carry out the following sampling approach: We choose a (finite) set of time spans $\mathcal{T} \subset [0, \infty)$, a sample size $N \in \mathbb{N}$ and randomly sample N segments of time span τ for each $\tau \in \mathcal{T}$. We then compute the cycling signature for these $N \cdot |\mathcal{T}|$ segments as described in Section 4 and analyze the resulting collection of signatures.

In the following, we perform this experiment on three examples (for details see Appendix A): the Lorenz system with the classical parameters [15], a perturbed Hamiltonian system derived from a scalar potential with two local minima (the *double well system*) and the Dadras system [6], a four-dimensional ordinary differential equation with a hyperchaotic attractor.

For each system, we generate a time series Γ by numerical integration, cf. Fig. 9, and compute a comparison space. This yields a 2d, 3d and 5d homological comparison space for the Lorenz, double well, and Dadras systems, respectively. We then sample N = 1000 segments of time spans $\tau \in \{10, 20, \ldots, 1000\}$ and compute their cycling signatures.

It is not necessary to know the precise construction of the comparison space (which will be described in detail in Section 4.4) to understand the content of this section. However, we do mention that we take boxes of a certain size (p, k), where for Lorenz (p, k) = (8, 2), for double well (p, k) = (0.2, 2) and for Dadras (p, k) = (4, 3). With C = p/k, our heuristics (see Section 5.5) suggest $r_0(Y) = p$ as maximal filtration value for the cycling signatures. The different choices of box size are due to the different scales present in the three example systems.




Figure 9. Time series for the Lorenz system (left), a stochastically perturbed Hamiltonian system with a double well potential (center) and the Dadras system projected to the first three coordinates (right). The color of the x_i changes gradually with time t_i to visualize time evolution.

3.1. Analysis of Cycling Spaces for a Fixed Thickening Radius. As mentioned in Section 2, the cycling space of a segment depends on the thickening radius. In this section, for each experiment, we fix a thickening radius r (r = 6 for Lorenz, r = 1.8for double well and r = 3.8 for Dadras) and analyze the collection of cycling spaces resulting from evaluating the cycling signatures of the sampled segments at that radius, i.e. the collection of 10000 vector spaces $Cyc_r(\gamma, Y)$.

Fixing a thickening radius corresponds to fixing a scale of interest. In Section 3.2, we will explain our choice of thickening radii and how the results depend on them.

Cycling rank. The distribution of cycling ranks as a function of the time span τ is shown in Fig. 10. In all three plots, any sufficiently long segment has positive cycling rank, i.e., any sufficiently long segment of the time series is cycling. Furthermore, the time span at which the number of rank 0 segments begins to decrease suggests the minimal time span of a cycling segment (Lorenz ~ 60; double well ~ 80; Dadras ~ 40) and the time span at which there are no rank 0 segments left indicates how long segments can be at most before they exhibit cycling (Lorenz ~ 300; double well ~ 230; Dadras ~ 200).

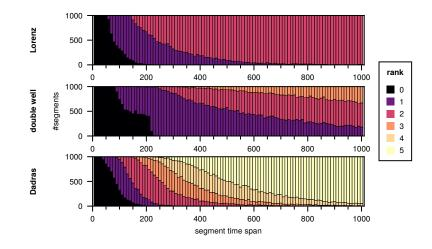


Figure 10. Distribution of cycling ranks for segments of different time spans. Each plot consists of stacked barplots (one for each value of τ) showing the distribution of cycling ranks for the sampled segments. In all three plots, rank zero dominates for short time spans while long segments eventually attain the maximal possible cycling rank of the system.

Rank 1 signatures. Segments of rank 1 are of particular interest as they exhibit a single type of cycling, which is uniquely identified by its cycling space. Fig. 11 shows the distributions of rank 1 segments in the example time series. We observe three different rank 1 cycling spaces in the Lorenz system, three in the double well system, and six in the Dadras system. Note that this observation does not conflict with the fact that the comparison spaces for the Lorenz and the Dadras system have dimensions 2 and 5, respectively, as the rank 1 signatures may be linearly dependent.

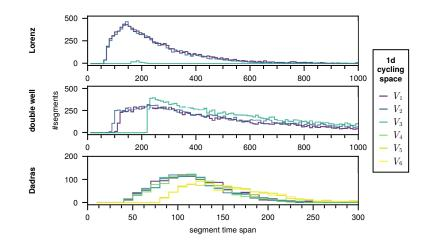


Figure 11. Distribution of rank 1 segments for different time spans. For the double well and Dadras systems, some infrequent signatures are omitted.

The smallest time span $\tau_{min}(V)$ for which a particular one-dimensional cycling space V is sampled is an upper bound on the minimal time span of any cycling segment in this space. Both the Lorenz and the double well system possess two cycling spaces V_1, V_2 with small τ_{min} compared to a third cycling space V_3 (Lorenz: $\tau_{min}(V_1) \approx \tau_{min}(V_2) \approx 70$, $\tau_{min}(V_3) \approx 160$; double well: $\tau_{min}(V_1) \approx 70$, $\tau_{min}(V_2) \approx 90$, $\tau_{min}(V_3) \approx 210$), whereas in Dadras, four spaces V_1, V_2, V_3, V_4 have small τ_{min} compared to V_5, V_6 .

In the Lorenz system this is expected, since the third type of cycling, the longer one, is the "sum" of the two shorter ones on the individual wings and traces out both wings as shown in Fig. 12.

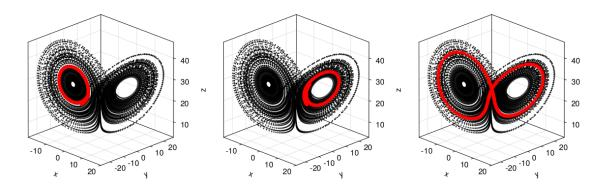


Figure 12. Rank 1 segments in the Lorenz system. The full time series Γ is shown in black. The red points in each plot highlight a segment with cycling space V_1 , V_2 and V_3 , respectively.

Higher rank segments. More complicated cycling behavior is captured by segments with r-cycling rank greater than one. As mentioned in Example 2.11, the cycling space itself does not reveal which rank 1 cycling spaces give rise to it, since vector spaces do not canonically decompose into one-dimensional subspaces. However, higher dimensional cycling spaces can still be used to relate lower dimensional cycling spaces with each other via subspace inclusion.

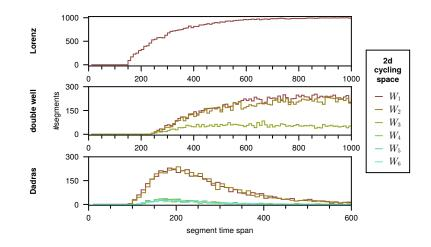


Figure 13. Distribution of rank 2 signatures in the example systems.

Of particular interest is the case of rank 2 segments. In Fig. 13 we show the distribution of rank 2 segments as a function of the segment time span. A segment which consecutively visits exactly two different 1d cycling spaces has a 2d cycling space which is the direct sum of the two 1d spaces. Conversely, there cannot be direct transitions between two specific 1d cycling spaces if there is no segment with a 2d cycling space that contains these two 1d spaces. This allows us to rule out direct transitions between certain cycling spaces.

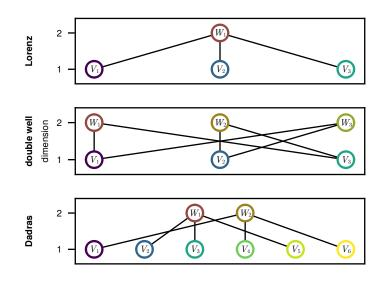


Figure 14. Inclusion graphs. In each plot, the nodes in the bottom and top rows correspond to frequent rank 1 and 2 signatures, respectively. Node colors correspond to the ones in Fig. 11 and Fig. 13. An edge indicates that the rank 1 signature is a subspace of the rank 2 signature.

In the Lorenz system, the homological comparison space is two-dimensional, therefore all rank 2 segments have the same cycling space, and all three of the frequent 1d cycling spaces are subspaces of this space (see Fig. 14). Algebraically, the longer cycling space V_3 is therefore the span of the two shorter ones V_1 and V_2 , cf. Fig. 12.

In the other two systems, rank 2 segments provide deeper insight into the transitions between cycling spaces: We cannot rule out any transition between the three prominent cycling spaces in the double well system. To see this, note that the statistics of the 2d cycling spaces, depicted in Fig. 13, reveal three prominent 2d cycling spaces. It can be seen in Fig. 14 that any pair of 1d cycling spaces is contained in a 2d cycling space (for example V_1 and V_2 are contained in W_3).

For transitions that occur we obtain quantitative statements: As can be seen from Fig. 13, the spaces W_1 and W_2 appear much more frequently than W_3 . The inclusion graph in Fig. 14 (center) reveals that W_1 and W_2 contain V_3 , the space with large τ_{min} , and one of the others V_1 and V_2 , whereas W_3 contains both of the spaces with small τ_{min} . An interpretation of this is that transitions between V_1 and V_2 are less likely than transitions involving V_3 .

In the Dadras system, we detect two prominent 2d cycling spaces which organize the six 1d cycling spaces into two clusters. These are defined by W_1 and W_2 , and consist of $V_1, V_4, V_6 \subset W_1$ and $V_2, V_3, V_5 \subset W_2$, i.e., each contains two subspaces with smaller, and one with larger τ_{min} . Note that W_1 and W_2 are disjoint, therefore direct transitions between cycling spaces in the same cluster are frequent while direct transitions between cycling spaces from different clusters are rare.

Distinguishing the three systems via cycling. Visually, there are similarities between the time series of the Lorenz and the double well system (see Fig. 9); they both have two centers ('holes') around which trajectories cycle. The dimensions of the comparison cycling spaces differ (2 for Lorenz, 3 for double well), but in and of itself this

CYCLING SIGNATURES

does not necessarily imply significant differences in the dynamics. However, we can quantify differences using the statistics of cycling signatures.

Fig. 11 shows that the Lorenz system has two prominent 1d cycling spaces with similar statistics, suggesting both cycling motions occur with similar frequency. The double well system also has two prominent 1d cycling spaces, albeit with different τ_{min} . In both systems, there is a third 1d cycling space with τ_{min} approximately twice as large as the others. In the Lorenz system, this third space is observed infrequently, whereas in the double well system, it dominates in frequency once it appears at a time scale of $\tau_{min} \approx 210$.

As indicated in Fig. 10, the Dadras system possesses six cycling motions while the other two systems only have three. In addition, the statistics of 1d cycling spaces in Fig. 11 show that both Lorenz and double well have clear thresholds where 1d cycling spaces appear, while in Dadras no such threshold can be determined.

Cycling Signatures in the Dadras system. The Dadras system is a 4d system of ordinary differential equations, which appears to exhibit a (hyper)chaotic attractor [6]. As the system is four-dimensional, visualization is limited to projections that necessarily omit some spatial information. Cycling signatures allow us to analyze the dynamics in the Dadras system without visualizations.

As stated above, Fig. 11 indicates six 1d cycling spaces. Our analysis of rank two segments (in particular Fig. 14) reveals that these 1d cycling spaces are organized in two Lorenz-like clusters, each of which comprises two spaces with smaller τ_{min} than the third which they span.

Together, the V_i , i = 1, ..., 6, span a four-dimensional subspace of the homological comparison space. Similar to the double well system, there is a hyperbolic equilibrium at the origin that generates a nontrivial homology class in the homological comparison space. This generator, together with the four 1d cycling spaces V_1, V_2, V_3, V_4 , generates the 5 dimensional homological comparison space.

3.2. Analysis of Cycling Signatures. In the previous section, we analyzed the collection of cycling spaces that arises by evaluating the computed cycling signatures at a fixed evaluation radius. In the following we discuss visualizations which take the radius into account and discuss our choice of evaluation radius.

The collection of cycling ranks is visualized in Fig. 15, the distribution of 1d cycling spaces in Fig. 16. The figures in the previous section arise from these heat maps by considering a fixed horizontal slice at a fixed thickening radius.

Qualitatively, not much changes in the top half of the heat maps, which means that there is a large interval of thickening radii that produce similar statistics. This justifies our choice of a fixed radius for each system for the discussion in the previous section.

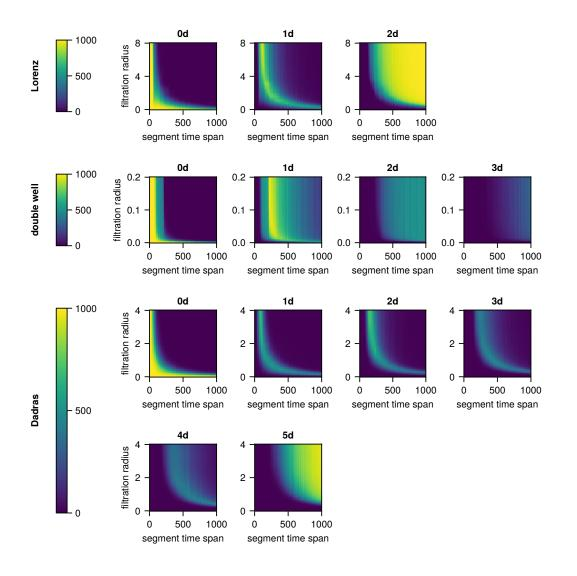


Figure 15. Distribution of cycling ranks for different segment lengths and evaluation radii. Each column corresponds to a dimension, each row to one of the example systems, i.e. the top left heat map corresponds to rank 0 segments in Lorenz.

CYCLING SIGNATURES

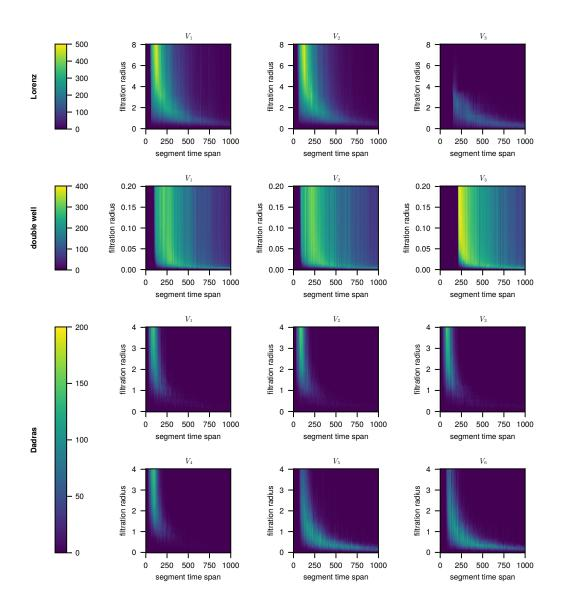


Figure 16. Distribution of the most frequent 1d cycling spaces for different segment lengths and filtration radii.

4. Computation of Cycling Signatures

In this section, we describe an algorithm to compute the cycling signature of a segment γ of a time series Γ . The cycling signature is a filtered vector space over a fixed finite field \mathbb{F} . We thus compute a basis in the following sense.

Definition 4.1. Let $V = (V_r)_{r \in I}$ be a filtered vector space. A basis B of V is a collection of subsets $B_r \subset V_r$, $r \in I$, such that

- $B_r \subset B_s$ for $r \leq s$, and
- B_r is a basis for V_r for all $r \in I$.

To compute such a basis, we first express the cycling signature as a morphism of persistence modules (Section 4.1), which is used for computation. A more detailed overview on the algorithm is then given at the end of Section 4.1.

4.1. Persistent Homology and the Cycling Signature. We start by recalling some basic notions from persistent homology. For a more detailed exposition, see [9].

Definition 4.2. A filtered topological space X indexed by $I \subset \mathbb{R}$ is a collection of topological spaces $(X_r)_{r \in I}$ such that $X_r \subset X_s$ for $r \leq s$. The corresponding inclusion maps are denoted by $X_{r,s} : X_r \to X_s, r, s \in I$.

This definition is analogous to the definition of a filtered vector space. Importantly, metric thickenings $O(G) = (O_r(G))_{r \in I}$ yield a filtered topological space. In the following, we will also use the notions of filtered simplicial complexes and filtered chain complexes without explicitly defining them.

Definition 4.3. A morphism $\phi: X \to Y$ between filtered topological spaces indexed by I is a collection of maps $\phi_r: X_r \to Y_r$ for each $r \in I$ such that the ϕ_r commute with the inclusions, i.e. $\phi_s \circ X_{r,s} = Y_{r,s} \circ \phi_r$ for all $r \leq s$.

We will furthermore make use of the following notions for filtrations.

Definition 4.4. Let X be an *I*-filtered object (i.e. a vector space, simplicial complex, etc.). The *birth* of an element $v \in X_r$ for some $r \in I$ is the infimum of all $s \in I$ such that $v \in X_s$. A point $p \in I$ is called a regular point for X, if there is a neighborhood U of p such that $X_{r,s}$ is an isomorphism for any $r, s \in U$. Otherwise, p is called a critical point.

The homology functor maps filtered topological spaces to persistence modules.

Definition 4.5. A persistence module indexed by $I \subset \mathbb{R}$ is a collection of vector spaces $(V_r)_{r\in I}$ together with linear maps $V_{r,s} \colon V_r \to V_s$ for $r \leq s$ such that $V_{r,t} = V_{s,t} \circ V_{r,s}$ for $r \leq s \leq t$. The linear maps $V_{r,s}$ are called *structure maps*.

Definition 4.6. Let V and W be persistence modules. A morphism of persistence modules $\phi: V \to W$ is a collection of linear maps $\phi_r: V_r \to W_r$ that commute with the structure maps, i.e.

$$\phi_s \circ V_{r,s} = W_{r,s} \circ \phi_r, \quad \text{for all } r, s \in I, r \leq s.$$

It is an *isomorphism of persistence modules* if all ϕ_r are isomorphisms. The *image* im ϕ of ϕ is the persistence module given by $(\operatorname{im} \phi_r)_{r \in I}$ with structure maps $(\operatorname{im} \phi)_{r,s} = W_{r,s}|_{\operatorname{im} \phi_r}$ being the appropriate restrictions of the $W_{r,s}$.

We are now ready to give a more conceptual description of the cycling signature $\operatorname{Cyc}(\gamma, Y) = (\operatorname{im} H_1(i_{\gamma,r}))_{r \in I}$. By collecting the maps $i_{\gamma,r}$ for $r \in I = [0, r_0(Y))$, we obtain a morphism

$$i_{\gamma} \colon O(\rho(\gamma)) \to \Delta Y$$

of *I*-filtered topological spaces, where $\Delta Y = (\Delta Y_r)_{r \in I}, \Delta Y_r = Y$ for all $r \in I$, is the constant filtration of Y. Passing to homology induces a morphism

(4)
$$H_1(i_{\gamma}) \colon H_1(O(\rho(\gamma))) \to H_1(\Delta Y)$$

of persistence modules. The cycling signature is the image of this morphism, i.e., the morphism on the top row of the diagram

(5)
$$\begin{array}{c} H_1(O(\rho(\gamma))) \xrightarrow{H_1(i_{\gamma})} H_1(\Delta Y) \\ \approx \uparrow & \qquad \uparrow \\ H_1(\check{C}(\rho(\gamma))) \xrightarrow{H_1(\phi)} H_1(\Delta Y_{\infty}) \end{array}$$

The bottom row of this diagram is a discretization of the top row and will be introduced in the following. We use Čech complexes to discretize thickenings of segments (Section 4.3), cubical complexes Y_{∞} to construct comparison spaces (Section 4.4) and acyclic carriers to obtain the chain map on the bottom of this diagram (Section 4.5). The problem of computing a basis for a cycling signature then reduces to computing the image of a map of filtered vector spaces which is treated in Section 4.6.

4.2. Background: Čech filtration and a nerve theorem. We start by recalling some notions from algebraic topology, for a general introduction see [18]. Given a simplicial complex K, we denote its geometric realization by |K|. Note that 'geometric realization' is functorial, i.e. it also applies to simplicial maps. We will furthermore make use of the barycentric subdivision sd K of a simplicial complex K.

A standard method to construct a simplicial complex from a point cloud is the Cech complex.

Definition 4.7. The *Čech complex* $\check{C}_r(P)$ of a finite set of points $P \subset M$ at radius r in a metric space (M, d) is the abstract simplicial complex

$$\check{\mathbf{C}}_r(P) = \left\{ Q \subset P \mid \bigcap_{q \in Q} \overline{B(q,r)} \neq \emptyset \right\},\$$

where B(q,r) is the ball with center q and radius r in that space. We sometimes write $\check{C}_r(P, M, d)$ to highlight the metric space. The *Čech filtration* of P is the filtered simplicial complex $\check{C}(P) = (\check{C}_r(P))_{r \in [0,\infty)}$.

Given a finite set of points $P \subset \mathbb{R}^d$, there are now two filtrations associated to it: the filtration of metric thickenings O(P) and the Čech filtration $\check{C}(P)$. In the following we state a nerve theorem from [2] that guarantees topological equivalence of these two filtrations. We will furthermore use the explicit description of the homotopy equivalence for computations.

In the following, we denote the filtration of the barycentric subdivisions of the Čech filtration by $K = (K_r)_{r \in [0,\infty)} = (\operatorname{sd} \check{C}_r(P))_{r \in [0,\infty)}$. We now define a map $f : |K| \to O(P)$ from this filtration to the filtered topological space O(P). We start by defining f on the 0-skeleton of K, i.e., the filtration of 0-skeleta. For this, fix any vertex v in $\bigcup_r K_r$. Since v is in the barycentric subdivision of $\check{C}_r(P)$, it corresponds to a simplex $\sigma = \{x_0, \ldots, x_n\}$ spanned by vertices x_0, \ldots, x_n in P. In particular, the birth radius of v in K is equal to the birth radius of σ in $\check{C}(P)$ which, by definition of the Čech complex, is the smallest radius $r_b > 0$ such that

$$\bigcap_{i=0}^{n} \overline{B(x_i, r_b)} \neq \emptyset$$

Fix any point x in this intersection. We set $f_r(v) = x$ for all $r \ge r_b$, see Fig. 17. After repeating this for the entire 0-skeleton, we extend f_r via linear interpolation to all of $|K_r|$, i.e., for any simplex $\sigma = \{x_0, \ldots, x_n\}$ in K_r , we set, in barycentric coordinates,

(6)
$$f_r(\lambda_0 x_0 + \dots + \lambda_n x_n) = \lambda_0 f(x_0) + \dots + \lambda_n f(x_n).$$

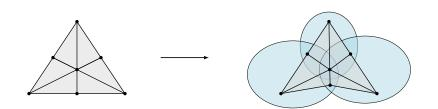


Figure 17. Illustration of the map f_r (cf. [2]).

Theorem 4.8. For any point cloud $P \subset \mathbb{R}^d$, the map $f : |K| \to O(P)$ constructed above is a morphism of filtered topological spaces such that each f_r is a homotopy equivalence.

Proof. For any fixed r, the map f_r is precisely the map Γ from [2] Theorem 3.1, therefore it is a homotopy equivalence. Furthermore, by Theorem 3.11 in the same paper, this homotopy equivalence is natural with respect to morphisms of pointed covered spaces. By Example 1.6 therein, these include the setting of barycentric subdivisions of Čech complexes.

Corollary 4.9. For any finite point cloud $P \subset \mathbb{R}^d$, there is an isomorphism $H_1(\check{C}(P)) \cong H_1(O(P))$ of persistence modules.

4.3. Internal and External Thickenings. We now treat the left vertical arrow of the diagram (5). Thus far, the thickenings of segments γ were taken internally in the unit tangent bundle, i.e. we considered

$$O_r^{I,C}(\rho(\gamma)) := O_r(\rho(\gamma)) = \{ p \in \mathrm{UT}(X) \mid d_C(p,\rho(\gamma)) \le r \}$$

where I indicates that the thickening is internal and C is the metric parameter. To apply Theorem 4.8, we want to work with external thickenings, where the balls are taken in $T(\mathbb{R}^d) = \mathbb{R}^{2d}$, i.e.

$$O_r^{E,D}(\rho(\gamma)) = \{ p \in \mathcal{T}(X) \mid d_D(p,\rho(\gamma)) \le r \}$$

As it turns out, with a suitable rescaling of the metric, these two thickenings are equivalent (see Appendix G for details).

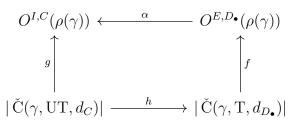
Proposition 4.10. Let $\gamma \subset \mathbb{R}^d$ be finite. With $C \ge 0$, $r \in [0, C)$ and $D_r = r/(C\theta(r/C))$, the map

$$\alpha_r \colon O_r^{E,D_r}(\rho(\gamma)) \to O_r^{I,C}(\rho(\gamma)), \quad (p,v) \mapsto (p,v/\|v\|_2)$$

is a homotopy equivalence. The collection of maps α is furthermore a map of filtered topological spaces.

Proof. See Proposition G.1.

Corollary 4.11. Let $\gamma \subset \mathbb{R}^d$ finite, $C \geq 0$ and $D_r = r/(C\theta(r/C))$. There is a commutative diagram of [0, C)-indexed filtered topological spaces



where for fixed filtration value all maps are homotopy equivalences. We write D_{\bullet} to emphasize that the parameter depends on r.

Proof. Note that $\check{C}_r(\gamma, UT, d_C) = \check{C}_r(\gamma, T, d_{D_r})$ for $r \in [0, C)$, since intersections of internal balls with radius r and metric d_C are nonempty if and only if external balls with radius r and metric $d_{D(r)}$ are nonempty (see Corollary G.2). Thus, we can choose the same geometric realization for both of them.

Since $O^{E,D_{\bullet}}(\rho(\gamma))$ is a family of subsets of \mathbb{R}^{2d} , by Theorem 4.8, the right vertical map can be chosen to be a map $f = (f_r)_r$ of filtered topological spaces where each component is a homotopy equivalence. For the map α , this follows from Proposition 4.10.

We can thus construct the left vertical map as $g_r = \alpha_r \circ f_r \circ id_r$.

Applying homology to the map g from the corollary, we get an isomorphism for the left vertical arrow in diagram (5).

4.4. Cubical Comparison Spaces. We now treat the right vertical arrow in diagram (5) and explain how we construct the comparison space Y. For this, we introduce the unit tangent bundle with respect to the l_{∞} -norm

$$\mathrm{UT}_{\infty}(\mathbb{R}^d) = \{(p, v) \in \mathrm{T}(\mathbb{R}^d) : \|v\|_{\infty} = 1\}$$

and note that there is a homeomorphism $\eta \colon \mathrm{UT}_2(\mathbb{R}^d) \to \mathrm{UT}_\infty(\mathbb{R}^d), (p, v) \mapsto (p, v/||v||_\infty)$. We can thus obtain a comparison space Y by finding a neighborhood U of $\eta(\rho(\Gamma))$ and then taking $Y = \eta^{-1}(U)$. Computationally, this is convenient, since spheres S^d_∞ are much easier to cover with boxes than spheres S^d_2 .

Given a point $p \in \mathbb{R}^d$ and a radius $r \in \mathbb{R}_{>0}$, we write $Q_r(p) = \prod_{i=1}^d \left[p_i - \frac{r}{2}, p_i + \frac{r}{2} \right]$ for the box with side lengths r centered at p. To construct the comparison space, we use boxes of the form $Q_{r,k}(p,q) = Q_r(p) \times Q_{1/k}(q) \subset T_{\infty}(\mathbb{R}^d)$ where $r, k \in \mathbb{R}_{>0}, p \in r\mathbb{Z}^d$ and $q \in 1/k\mathbb{Z}^d$.

Note that the collection of these boxes covers \mathbb{R}^{2d} . To cover the unit tangent bundle we fix two parameters: the space box size $r \in \mathbb{R}_{>0}$ and the sphere box size 1/k, where $k \in \mathbb{N}_{>0}$, and consider the following cover of $\mathrm{UT}_{\infty}(\mathbb{R}^d)$

$$\mathcal{Q}_{r,k}^{d} = \{ Q_{r,k}(p,q) \mid p \in r\mathbb{Z}^{d}, \ q \in 1/k\mathbb{Z}^{d}, \ \|q\|_{\infty} = 1 \}.$$

We can obtain comparison spaces by covering a neighborhood of $\eta(\rho(\Gamma))$, e.g.

$$Y_{\infty} = \{ Q \in \mathcal{Q}_{r,k}^{d} \mid Q \cap \eta(O_{\epsilon}(\rho(\Gamma))) \neq \emptyset \}, \text{ for some } \epsilon \ge 0,$$

and then taking $\eta^{-1}(p_{\infty}(|Y_{\infty}|))$, where $p_{\infty} \colon \mathrm{T}(\mathbb{R}^{d}) \setminus (\mathbb{R}^{d} \times \{0\}) \to \mathrm{UT}_{\infty}(\mathbb{R}^{d}), (p, v) \mapsto (p, v/||v||_{\infty})$ and we write $|Y_{\infty}| = \bigcup Y_{\infty}$.

Definition 4.12. A cubical comparison space is a set $Y_{\infty} \subset \mathcal{Q}_{r,k}^d$ for some r > 0 and $k \in \mathbb{N}$ such that $Y = \eta^{-1}(p_{\infty}(|Y_{\infty}|))$ is a comparison space for $\Gamma \subset \mathbb{R}^d$.

Proposition 4.13. For any $K \subset \mathcal{Q}_{r,k}^d$, where r > 0 and $k \in \mathbb{N}_{>0}$ we have a homotopy equivalence $p_{\infty}(|K|) \simeq |K|$.

Proof. See Proposition D.6

Any $Q \in \mathcal{Q}_{r,k}^d$ is a polytope and thus has faces of all dimensions $\leq d$, we denote the collection of all faces by $\downarrow Q$. Given $K \subset \mathcal{Q}_{r,k}^d$, we write $\downarrow K = \bigcup_{Q \in K} \downarrow Q$.

4.5. Discretization of the Cycling Signature. In this section, we introduce the map on the bottom row of the diagram (5).

Throughout this section, let $\Gamma \subset \mathbb{R}^d$ be a time series, γ a segment of Γ and Y_{∞} a cubical comparison space for Γ with respect to d_C and admissible radii $I \subset [0, C)$. We furthermore denote by $R \in I$ the largest critical point of $(\check{C}_r(\rho(\gamma)))_{r \in I}$ in I.

Proposition 4.14. Consider the map

$$\Theta \colon |\operatorname{sd} \check{\operatorname{C}}(\rho(\gamma))| \to \Delta Y_{\infty}, \quad \Theta = \eta \circ \alpha \circ f,$$

where $\alpha \circ f$ is as in Corollary 4.11 and η as in Definition 4.12. There is a subdivision K_R of sd $\check{C}_R(\rho(\gamma))$ such that

$$F(\sigma) = \downarrow \{ Q \in Y_{\infty} \mid Q \cap \Theta_R(\sigma) \neq \emptyset \}$$

is an acyclic carrier (see [18], Theorem 13.3) from K_R to Y_{∞} .

Proof. Step 1: We claim that there is a subdivision K_R of sd $\check{C}_R(\rho(\gamma))$ with the property that for any face H of the l_{∞} unit ball $B_{\infty}(0,1) \subset \mathbb{R}^d$, the set $\Theta_R^{-1}(\mathbb{R}^d \times H)$ is a subcomplex of K_R .

The set $\gamma_E^R := O_R^{E,D_R}(\rho(\gamma))$ is compact and does not intersect the zero section $\mathbb{R}^d \times \{0\} \subset \mathrm{T}(X)$ since, with respect to d_C , the distance between $\mathbb{R}^d \times \{0\}$ and $\mathrm{UT}(\mathbb{R}^d)$ is exactly C while R < C by assumption. Thus there are constants r_1, r_2, r_3 such that

$$\gamma_E^R \subset \overline{B_\infty(0,r_1)} \times (\overline{B_\infty(0,r_2)} \setminus B_\infty(0,r_3)) =: A \subset \mathrm{T}(X).$$

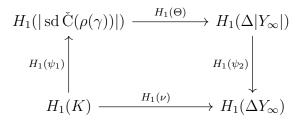
We claim that A is the geometric realization of a simplicial complex L. In fact, the set A can be decomposed into sets $A_H = A \cap (\mathbb{R}^d \times \{rH \mid r > 0\})$ where H is a face of $B_{\infty}(0,1) \subset \mathbb{R}^d$. Each of the A_H is a convex polyhedron since, pictorially, it is the product of the cube $B_{\infty}(0,r_1)$ with the pyramid $\{rH \mid r > 0\}$ that has the corner at the origin chopped off. Furthermore, the intersection of two such sets is either empty, or a face of either of the polyhedra. Therefore, A has a natural cell structure that can be subdivided into a simplicial complex L such that A = |L|, see e.g. Prop. 2.9 in [20].

By (6), $f_R: |\operatorname{sd} \check{C}_R(\rho(\gamma))| \to \gamma_E^R \subset |L|$ is a linear map on each simplex. Thus, there are simplicial subdivisions K_R of $\operatorname{sd} \check{C}_R(\rho(\gamma))$ and L' of L such that f_R is a simplicial map with respect to these simplicial complexes (Lemma 2.13 in [20]). We turn K_R into a filtered simplicial complex in the obvious way, i.e. by $K_r = \{\sigma \in K_R \mid |\sigma| \subset |\check{C}_r(\rho(\gamma))|\}$.

Step 2: We need to show that $F(\sigma)$ is nonempty and acyclic, and that $F(\hat{\sigma}) \subset F(\sigma)$ if $\hat{\sigma}$ is a face of σ . Since the latter property is clear by definition, we now focus on the former.

Let $\sigma \in K_R$ and set $\tau = \Theta_R(\sigma)$. By above subdivision, we have $\tau \subset \mathbb{R}^d \times H$ for a facet H of $B_{\infty}(0,1)$. Therefore, restricted to σ , the map Θ_R is given by the composition of the linear map f_R with $\eta \circ \alpha_R$, which in the tangent component is the radial projection onto H. Both of these maps preserve compactness and convexity, thus τ is compact and convex. It thus follows from Corollary C.4 that $F(\sigma)$ is acyclic.

Corollary 4.15. There is a commutative diagram



where K is a subdivision of sd $C(\rho(\gamma))$ and ψ_1 and ψ_2 are chain maps that induce the isomorphism between singular and cellular homology.

Proof. Let K be the subdivision and F be the acyclic carrier from Proposition 4.14. We get an algebraic acyclic carrier by setting $G(\sigma) = C(F(\sigma))$ to be the cellular chain complex of $F(\sigma)$. By the acyclic carrier theorem, there is a chain map $\phi_R \colon C(K_R) \to C(Y_\infty)$ carried by G. We turn this into a filtered map by the appropriate restrictions.

Let $C(\Theta_R)$ denote the chain map induced by Θ_R . We now claim that the chain map $\psi_2 \circ C(\Theta_R) \circ \psi_1$ is also carried by G. To see this, recall that the isomorphism between singular and cellular homology has the property that for any subcomplex L_R of K_R , and any subcomplex Z of Y_∞ we have $\psi_1(L_R) \subset \psi_1(|L_R|), \psi_2(|Z|) \subset \psi_2(Z)$. By construction, we have $\Theta_R(|\sigma|) \subset |F(\sigma)|$ for any simplex $\sigma \in K_R$ and thus

$$\psi_2 \circ C(\Theta_R) \circ \psi_1(C(\sigma)) \subset \psi_2 \circ C(\Theta_R)(C(|\sigma|)) \subset \psi_2(\Theta_R(|\sigma|)) \subset \psi_2(|F(\sigma)|) \subset C(F(\sigma)).$$

Thus, $\psi_2 \circ C(\Theta_R) \circ \psi_1$ is chain homotopic to ϕ_R . We can turn $\psi_2 \circ C(\Theta_R) \circ \psi_1$ into a filtered chain map using the appropriate restrictions to obtain the top map of the diagram. Furthermore, we note that the chain homotopy between $\psi_2 \circ C(\Theta_R) \circ \psi_1$ and ϕ_R respects the acyclic carrier, which implies that appropriate restrictions of those give a chain homotopy between $\psi_2 \circ C(\Theta_r) \circ \psi_1$ and ϕ_r for every r. Therefore, the above diagram is a commutative diagram of persistence modules.

Corollary 4.16. Let $Y = \eta^{-1}(p_{\infty}(|Y_{\infty}|))$. There is a commutative diagram

$H_1(O(\rho(\gamma)))$	$\xrightarrow{H_1(i_{\gamma})} H_1(\Delta Y)$
\uparrow	
\simeq	\simeq
 $H_1(\check{\mathrm{C}}(\rho(\gamma))) $	$\xrightarrow{H_1(\phi)} H_1(\Delta Y_\infty)$

Proof. Each space in this diagram is isomorphic to the corresponding space in the preceding corollary. For the top left and top right spaces, this follows from Theorem 4.8 and Proposition 4.13. For the bottom row, this follows from topological invariance of barycentric subdivision. \Box

4.6. Maps of Filtered Vector Spaces. We now explain how to compute a basis for the image of a map from a persistence module into a filtered vector space. Throughout this section, all persistence modules are pointwise finite dimensional (i.e. all V_i are finite dimensional) and indexed by $T = \{0, 1, \ldots, q\}$.

Definition 4.17 (c.f. [3]). Let V be a persistence module. Its *immortal part* is the persistence module $V^{\infty} = (V_i^{\infty})_{i \in T}$ where

$$V_i^{\infty} = \{ v \in V_i \mid v = 0 \text{ or } V_{i,q}(v) \neq 0 \}$$

its mortal part is the persistence module $V^{\dagger} = (V_i^{\dagger})_{i \in T}$ where

$$V_i^{\dagger} = \{ v \in V_i \mid V_{i,q}(v) = 0 \},\$$

and the structure maps are the appropriate restrictions.

A filtered vector space is equal to its immortal part and has trivial mortal part. More generally, the immortal part of any persistence module V is isomorphic to a filtered vector space.

The cycling signature is expressed as the image of a morphism form a persistence module into a filtered vector space. In the following, we show that, computationally, it is enough to consider the case of a map between filtered vector spaces.

Proposition 4.18. Let $\phi: V \to W$ be a morphism of persistence modules. If W is a filtered vector space, then

- (1) im ϕ is a filtered vector space, and
- (2) $\operatorname{im} \phi = \operatorname{im} \phi|_{V^{\infty}}$.

Proof. For the first claim, we need to show $\operatorname{im} \phi_i \subset \operatorname{im} \phi_j$ for $i \leq j$. Note that postcomposition with an inclusion $W_{i,j}$ does not change the image, thus $\operatorname{im} \phi_i = \operatorname{im} W_{i,j} \circ \phi_i$. The claim now follows from

$$\operatorname{im} \phi_i = \operatorname{im} W_{i,j} \circ \phi_i = \operatorname{im} \phi_j \circ V_{i,j} \subset \operatorname{im} \phi_j.$$

For the second claim, note that a persistence module is a direct sum of its mortal and immortal part. It is therefore enough to show that im $\phi_{|V^{\dagger}} = 0$. For this, fix $i \in T$ and note that for an arbitrary $v \in V_i^{\dagger}$

$$\phi_i(v) = W_{i,q} \circ \phi_i(v) = \phi_q \circ V_{i,q}(v) = 0$$

where we again use that $W_{i,q}$ is an inclusion map.

As a consequence of the above proposition, the image of a morphism $\phi: V \to W$ of a persistence module into a filtered vector space can be computed by considering the restriction $\phi|_{V^{\infty}}$ which is a map of filtered vector spaces. In the setting of vector spaces, the image of a linear map can be computed using matrix reduction as described in the following. Recall that \mathbb{F} is some fixed field.

Definition 4.19. The pivot $pivot(v) \in \mathbb{N}$ of a vector $v \in \mathbb{F}^m$ is the largest $i \in 1 : m$ such that $v_i \neq 0$ or zero if no such *i* exists. A matrix is called *reduced* if all non-zero pivots of its columns are distinct.

Any matrix $M \in \mathbb{F}^{m \times n}$ can be reduced, i.e. there is an invertible and upper triangular matrix $U \in \operatorname{Gl}_n(\mathbb{F})$ such that $R = MU \in \mathbb{F}^{m \times n}$ is reduced (see e.g. [9]). Suppose we have a decomposition R = MU. Since R is reduced, a basis for im M is given by $\{R_i \mid \text{pivot } R_i \neq 0\}$. A different basis can be obtained from the columns of M.

Lemma 4.20. Suppose R = MU with $M \in \mathbb{F}^{m \times n}$, $R \in \mathbb{F}^{m \times n}$ reduced and $U \in Gl_n(\mathbb{F})$ upper triangular. Then a basis of im M is given by $\{M_i \mid \text{pivot}(R_i) \neq 0\}$.

Proof. Let $R_{1:i}$ and $M_{1:i}$ be the matrices consisting of the first *i* columns of *R* and M, respectively. Since U is invertible and upper triangular, im $R_{1:i} = \operatorname{im} M_{1:i}$ for all *i*. In particular, a column R_{i+1} is linearly independent from im $R_{1:i}$ if and only if a column M_{i+1} is linearly independent from im $M_{1:i}$. The claim now follows, since $\{R_i \mid \text{pivot}(R_i) \neq 0\}$ is a basis for im M.

Given a linear map $\phi: V \to W$ of (unfiltered) vector spaces, a basis v_1, \ldots, v_n of V and a basis $\alpha_1, \ldots, \alpha_m$ of the dual space W^* of W, a basis of im ϕ can be computed by reducing the matrix $M = [\alpha_i(\phi(v_i))]_{i,j}$. If R = MU as above, a basis for im ϕ is given by

 $\{\phi(v_i) \mid \operatorname{pivot}(R_i) \neq 0\},\$

since the map $w \mapsto (\alpha_1(w), \ldots, \alpha_m(w))$ induces an isomorphism $W \cong \mathbb{F}^m$.

This algorithm readily generalizes to the setting of a map $\phi: V \to W$ of filtered vector spaces by reducing the matrix of $\phi_q: V_q \to W_q$, i.e. at the final index. The only added requirement is that the basis elements need to be ordered by birth.

Proposition 4.21. Let $\phi: V \to W$ be a map of filtered vector spaces. Let furthermore B^V and B^{W^*} be bases for V and the dual space W^* of W, respectively, and suppose

- (1) $B_q^V = \{v_1, \ldots, v_n\}$, with $\operatorname{birth}(v_i) \leq \operatorname{birth}(v_j)$ for $i \leq j$, (2) $B_q^{W^*} = \{\alpha_1, \ldots, \alpha_m\}$, with $\operatorname{birth}(\alpha_i) \leq \operatorname{birth}(\alpha_j)$ for $i \leq j$.

Let $M = [\alpha_i(\phi_q(v_i))]_{i,j}$ and suppose R = MU with R reduced and U invertible and upper triangular. Then, a basis B for $\operatorname{im} \phi$ is given by

$$B_i = \{\phi_i(v_j) \mid j \le i \text{ and } R_j \neq 0\}.$$

Proof. Clearly, $B_i \subset B_j$ for $i \leq j$. Now fix $i \in T$ and let $R_{1:i}$ and $M_{1:i}$ be the matrices consisting of the first i columns of R and M, respectively. Since the map $w \mapsto (\alpha_1(w), \ldots, \alpha_m(w))$ induces an isomorphism $W \cong \mathbb{F}^m$, it is enough to show that $B_i = \{M_j \mid j \leq i \text{ and } R_j \neq 0\}$ is a basis of im $M_{1:i}$. This follows from Lemma 4.20 since we have $R_{1:i} = M_{1:i}U_{1:i,1:i}$.

We can now use this result in order to compute the cycling signature in the following way: Let Γ be a time series, Y a comparison space for Γ and γ a segment of Γ . Consider the Cech filtration $C(\gamma)$. Since γ is a finite point cloud, there is a finite number of critical points $0 = r_0 \le r_1 \le r_2 \le \ldots$ where the filtration changes. Let q be the largest integer with $r_q < r_0(Y)$ and define a filtered vector space via

$$V_k = \left(H_1(\check{\mathcal{C}}(\gamma))^\infty \right)_{r_k}$$

i.e. by evaluating the filtered vector space $H_1(\check{C}(\gamma))^{\infty}$ at the critical point r_k . We then get a map $\phi: V \to \Delta H_1(Y)$ of filtered vector spaces indexed over $T = \{0, 1, \dots, q\}$ to which we can apply Proposition 4.21 to get a basis B of $\operatorname{im} \phi = \operatorname{Cyc}(\gamma, Y)$. We then set $B_r = B_i$, where i is the largest integer such that $r_i \leq r$. This yields a basis B of $\operatorname{Cyc}_r(\gamma, Y).$

5. Algorithm and Implementation

To compute a cycling signature $Cyc(\gamma, Y_{\infty})$ using Proposition 4.21, we need to compute and reduce the matrix $M_{i,j} = [\alpha_i(\phi(v_j))]_{i,j}$ where

• the α_i are a basis of $H^1(Y_\infty)$ for some cubical comparison space Y_∞ of Γ , and

26 ULRICH BAUER, DAVID HIEN, OLIVER JUNGE AND KONSTANTIN MISCHAIKOW

• the v_i are a basis for $H_1(\check{C}(\rho(\gamma)))$.

In the following, we explain how we these steps are implemented in [13]. The computation furthermore requires a choice of metric d_C and knowledge of the maximal filtration radius r_0 which determines the interval of admissible radii $I = [0, r_0)$. In Section 5.5 we provide heuristics for choosing these two values.

5.1. Computation of Cubical Comparison Spaces and their Cohomology. In practice, we construct the cubical comparison space Y_{∞} by fixing parameters $r, k \in \mathbb{N}$ and collecting all boxes in $\mathcal{Q}_{r,k}$ that contain a point from Γ . While this does not guarantee that the map Θ_r from Proposition 4.14, and thus also the chain map ϕ from Corollary 4.16, is well-defined for r > 0, we have implemented computational heuristics that enable us to construct the necessary map in homology (see Section 5.6). We then compute a basis $\alpha_1, \ldots, \alpha_m$ of $H^1(Y_{\infty})$ using a version of the coreduction algorithm [17]. Since the computation of the basis only depends on Γ , but not on any specific segment, we can do this once and reuse it for all segments in Γ .

5.2. Computing the Persistent Homology of Segments. Instead of the Čech filtration, it is common practice in computational topology, to compute using the Vietoris-Rips filtration

 $\operatorname{VR}_r(P) = \{ \sigma \subset P \mid \operatorname{diam} \sigma \leq r \}.$

We adopt this heuristic in the following way. First, a standard persistence code (in our case Ripserer [24], a Julia implementation of Ripser [1]) is used to compute a barcode $(b_i, d_i)_i$ and generators $G = (g_i)_i$ for $H_1(\operatorname{VR}(\rho(\gamma)))$. Second, we make use of the fact that the 1-skeleta of Čech and Vietoris-Rips complexes are identical. Therefore, any chain in G is also a chain in $C_1(\check{C}(\rho(\gamma)))$. We can thus regard the set G as an approximate generating set for $H_1(\check{C}(\rho(\gamma)))$. We note that this is a heuristic, since in general the map $C_1(\operatorname{VR}(\rho(\gamma))) \to C_1(\check{C}(\rho(\gamma)))$ does not induce a well-defined map in homology.

We then let G_{∞} to be all generators in G that correspond to bars $(b_i, d_i]$ that contain the maximal filtration radius r_0 , i.e. with $b_i < r_0 < d_i$, to obtain an 'approximate basis' for the immortal part of $H_1(\check{C}(\rho(\gamma)))$.

5.3. Computation of the Map in Homology. We now explain how we compute $\phi(c)$ for some chain $c \in C_1(\check{C}(\rho(\gamma)))$ where ϕ is the map from Corollary 4.16. By definition, $c = \sum_k \lambda_k e_k, \ \lambda_k \in \mathbb{F}$, for some edges e_k in $\check{C}(\rho(\gamma))$. By linearity, it is thus sufficient to compute the images $\phi(e_k)$ for all k.

So, fix some edge $e \in \hat{C}(\rho(\gamma))$. Formally, the map ϕ is the composition of a subdivision and the map induced by the acyclic carrier from Proposition 4.14. Computationally, we subdivide e such that two consecutive vertices of the subdivision lie in adjacent boxes and each segment lies on the same face of $\partial B_{\infty}(0, 1)$ in the unit tangent component. We note that this takes care of the subdivision that is necessary because of the nerve theorem 4.8. We then construct a 1-chain as follows: each vertex in the subdivision is mapped to a distinguished point of a box in Y_{∞} that contains it. Each edge e = [v, w]in the subdivision is then mapped to a chain that is contained in the union of the boxes and has $\phi(w) - \phi(v)$ as its boundary (this is how a chain map is induced by an acyclic carrier, see [18]). The sum of all these chains is then the image of the edge in $C_1(Y_{\infty})$.

5.4. Computation of the Image Barcode. Both, the previously computed basis $\alpha_1, \ldots, \alpha_m$ of $H^1(Y_{\infty})$ and the chains $\phi(c_1), \ldots, \phi(c_n)$, where $G_{\infty} = \{c_1, \ldots, c_n\}$, are represented as vectors in \mathbb{F}^k where k is the number of edges in Y_{∞} . The entries of

 $M_{i,j} = [\alpha_i(\phi(v_j))]_{i,j}$ are then computed simply by taking the inner product of the previously computed vectors corresponding to α_i and $\phi(v_j)$. In our examples, the matrix dimensions of M are less than 5, thus we reduce M using a basic implementation of the standard reduction algorithm and then read off a basis of the cycling signature as explained in Proposition 4.21 and the paragraph following it.

5.5. Heuristics for the metric d_C and the maximal filtration radius r_0 . To compute a cycling signature, we need to specify values for the constant C of d_C and the maximal filtration radius $r_0(Y)$. Given a cubical comparison space $Y_{\infty} \subset Q_{r,k}$, we suggest C = rk and $r_0 = r$ as default values. We now give a heuristic explanation for these choices. Our choices are motivated by Proposition E.1 which states that a cubical complex consisting of radius R cubes can be thickened by r < R without changing its homotopy type.

Suppose Y_{∞} is constructed as above, i.e. consists of all boxes in $\mathcal{Q}_{r,k}^d$ that intersect with $\rho(\Gamma)$. Similar to Proposition E.1, we can consider

$$Y^{s,C}_{\infty} = \{ O_s(Q, d_C) \mid Q \in Y_{\infty} \}$$

where all the individual cubes are thickened with respect to d_C . Recall, that the cubes in $\mathcal{Q}_{r,k}^d$ are of the form $Q_r(p) \times Q_{1/k}(q)$. Thus, to have a thickening that preserves the nerve, the first component should be thickened less than r, the second component should be thickened by less than 1/k. For the two components of the metric d_C from Eq. (3), this yields the equations s < r and Cs < 1/k. Thus, with C = rk, we have that any thickening with s < r preserves the nerve of $Y_{\infty}^{s,C}$. Furthermore, any other thickening that has this guarantee is contained in $|Y_{\infty}^{s,C}|$, in this sense our choices are therefore optimal.

5.6. Heuristics for the Map in Homology. As described in Section 4, the construction of the chain selector does not take into account the thickened boxes but only works with the original box cover. It thus may happen in the computation of the map in homology that a segment e of an edge in $\check{C}(\rho(\gamma))$ is contained in a box that is not contained in Y_{∞} . By out choice of parameters, this segment is contained in the union of the thickened boxes. As a heuristic, we then use the collection of these boxes in the chain map construction.

6. DISCUSSION

Cyclic signatures provide a novel framework in which to identify coarse clusters of cycling motions and transitions between these coarse clusters from time series data generated by an ODE. Furthermore, we claim that there is a natural association with our construction and fundamental structure of dynamics of ODEs. Fixed points are trivial examples of recurrent dynamics. The flow box theorem states that a point in phase space $x \in X$ is either a fixed point or that in a neighborhood N of x the dynamics is diffeomorphic to parallel flow, i.e., there is no local recurrence. Our insistence that the comparison space be a subset of a unit tangent bundle naturally enforces the condition that cycling signatures do not identify trivial recurrence. Again, citing the flow box theorem, non-trivial recurrent dynamics can only arise if some point in the neighborhood N of x the definition a nontrivial cycling signature captures this phenomenon. Of course, this does not imply that all recurrence will be captured by cycling signatures; the Hopf fibration provides an

example for which a sufficiently long noisy trajectory will result in only trivial cycling signatures. Though we do not have a precise statement about the extent of applicability of cycling signatures, the examples of this paper show that it can provide useful information and a heuristic as to its applicability is as follows.

The cycling signature is an invariant that can be assigned to any time series segment. Statistics of these signatures provide a qualitative and quantitative description of cycling motions in the data. The resulting analysis is global in nature; clusters of cycling motions are detectable and transitions between cycling motions can be analyzed.

Our approach reduces the identification of cycling behavior to linear algebra; cycling signatures are linear subspaces of $H_1(Y)$. While a canonical basis would facilitate a more direct correspondence between cycling signatures and cycling motions, this does not seem to be possible. Furthermore, the linear dependence among cycling motions (cf. Fig. 14) suggests that this might not be desirable. For example, the dimension of $H_1(Y)$ in the Dadras system is 5, while we observe 6 different cycling classes which are all contained in a 4-dimensional subspace of $H_1(Y)$. With this in mind, our pipeline was developed to analyze cycling motions without the need for a canonical basis.

In this work, we define the cycling signature as the image of a map in degree 1 homology and make use of 1d and 2d cycling spaces to analyze cycling dynamics in the example systems. We do believe, however, that higher rank signatures can contain useful information. Investigating this is topic of further work. We furthermore did not investigate the natural generalization of cycling to higher homology groups in this work even though this may be necessary to analyze high-dimensional time series data.

Cycling signatures depend on several inputs: the time series Γ , the choice of comparison space Y and the metric d_C on the unit tangent bundle. A rigorous understanding of how cycling signatures change as function of these inputs exceeds the scope of this paper. From an empirical perspective, cycling signatures appear to be robust (see Appendix B).

A key ingredient in computing $H_1(Y)$ is the construction of the comparison space Y. Here, we constructed Y from an extrinsic cubical covering of a thickening of the given time series. The advantage of this is that typically the number of cubes is much smaller than the number of points in the given time series so that the computation of $H_1(Y)$ becomes feasible. Furthermore, this construction is applicable to general time series data and provides a certain amount of flexibility through the box size parameters. Of course, other constructions are possible. Potentially, a different construction of Y could lead to a simplified computational pipeline. Furthermore, for some applications of our technique it may be necessary to design other types of comparison spaces that are adapted to the system and data of interest.

Our new tool is particularly useful for higher dimensional systems for which visualizations are of limited use. At first glance it appears challenging to compute cycling signatures in a higher dimensional system (the complexity of homology computations depends on the number of elementary cells whose number in general scales exponentially in the dimension of state space). However, cycling signatures only require knowledge of homology in degree 1. Therefore, we only need to consider 0-, 1- and 2-dimensional cells. What is more, our approach is flexible with respect to the type of cell complex we use. We thus believe that, by a suitable improvement of our computational pipeline, the treatment of systems of considerably higher dimension should be possible.

CYCLING SIGNATURES

Acknowledgments

This research has been supported by the German Research Foundation (DFG – Deutsche Forschungsgemeinschaft TRR109 Project ID 195170736). K.M. was partially supported by the National Science Foundation under awards DMS-1839294 and HDR TRIPODS award CCF-1934924, DARPA contract HR0011-16-2-0033, National Institutes of Health award R01 GM126555, and Air Force Office of Scientific Research under award number FA9550-23-1-0011 and FA9550-23-1-0400. K.M. was also supported by a grant from the Simons Foundation.

References

- U. Bauer. Ripser: efficient computation of vietoris-rips persistence barcodes. Journal of Applied and Computational Topology, 5(3):391–423, June 2021.
- [2] U. Bauer, M. Kerber, F. Roll, and A. Rolle. A unified view on the functorial nerve theorem and its variations. *Expositiones Mathematicae*, 41(4):125503, 2023.
- U. Bauer and M. Schmahl. Lifespan functors and natural dualities in persistent homology. Homology, Homotopy and Applications, 25(2):297–327, 2023.
- [4] E. Bradley and H. Kantz. Nonlinear time-series analysis revisited. Chaos: An Interdisciplinary Journal of Nonlinear Science, 25(9), Apr. 2015.
- [5] G. Carlsson. Topology and data. Bull. Amer. Math. Soc. (N.S.), 46(2):255–308, 2009.
- [6] S. Dadras, H. R. Momeni, G. Qi, and Z.-l. Wang. Four-wing hyperchaotic attractor generated from a new 4d system with one equilibrium and its fractional-order form. *Nonlinear Dynamics*, 67(2):1161–1173, 2012.
- [7] V. de Silva, D. Morozov, and M. Vejdemo-Johansson. Persistent cohomology and circular coordinates. Discrete Comput. Geom., 45(4):737–759, 2011.
- [8] V. de Silva and M. Vejdemo-Johansson. Persistent cohomology and circular coordinates. In Proceedings of the twenty-fifth annual symposium on Computational geometry, SoCG '09. ACM, June 2009.
- H. Edelsbrunner and J. Harer. Persistent homology—a survey. In Surveys on discrete and computational geometry, volume 453 of Contemp. Math., pages 257–282. Amer. Math. Soc., Providence, RI, 2008.
- [10] W. Fenchel. über Krümmung und Windung geschlossener Raumkurven. Math. Ann., 101(1):238– 252, 1929.
- [11] R. Ghrist. Barcodes: The persistent topology of data. Bulletin of the American Mathematical Society, 45:61–75, 2007.
- [12] J. Guckenheimer and P. Holmes. Nonlinear oscillations, dynamical systems, and bifurcations of vector fields, volume 42 of Appl. Math. Sci. Springer, Cham, 1983.
- [13] D. Hien. CyclingSignatures.jl. https://github.com/davidhien/CyclingSignatures.jl, 2024.
- [14] H. Kantz and T. Schreiber. Nonlinear time series analysis, volume 7. Cambridge University Press, 2004.
- [15] E. N. Lorenz. Deterministic nonperiodic flow. J. Atmos. Sci., 20(2):130–141, 1963.
- [16] N. Marwan, M. Carmen Romano, T. Marco, and J. Kurths. Recurrence plots for the analysis of complex systems. *Physics Reports*, 438(5–6):237–329, Jan. 2007.
- [17] M. Mrozek and B. Batko. Coreduction homology algorithm. Discrete & Computational Geometry, 41(1):96–118, Apr. 2008.
- [18] J. R. Munkres. *Elements of Algebraic Topology*. Addison Wesley Publishing Company, 1984.
- [19] C. Rackauckas and Q. Nie. DifferentialEquations.jl-a performant and feature-rich ecosystem for solving differential equations in Julia. *Journal of Open Research Software*, 5(1):15, 2017.
- [20] C. P. Rourke and B. J. Sanderson. Introduction to Piecewise-Linear Topology. Springer Berlin Heidelberg, 1972.
- [21] A. Rößler. Runge-Kutta methods for the strong approximation of solutions of stochastic differential equations. SIAM Journal on Numerical Analysis, 48(3):922–952, Jan. 2010.

30 ULRICH BAUER, DAVID HIEN, OLIVER JUNGE AND KONSTANTIN MISCHAIKOW

- [22] C. Tsitouras. Runge–Kutta pairs of order 5(4) satisfying only the first column simplifying assumption. Computers & Mathematics with Applications, 62(2):770–775, 2011.
- [23] A. Zomorodian and G. Carlsson. Computing persistent homology. Discrete Comput. Geom., 33(2):249–274, 2005.
- [24] M. Čufar. Ripserer.jl: flexible and efficient persistent homology computation in julia. Journal of Open Source Software, 5(54):2614, Oct. 2020.

CYCLING SIGNATURES

Appendix A. Generation of the time series data

The computational results in Section 3 were obtained using our Julia implementation CyclingSignatures.jl [13], differential equations were integrated using the Julia package DifferentialEquations.jl [19].

A.1. Lorenz System. The classical Lorenz system [15] is a system of differential equations which exhibits a characteristic chaotic attractor. The equations are

$$\begin{aligned} \dot{x} &= \sigma(y - x), \\ \dot{y} &= x(\rho - z) - y, \\ \dot{z} &= xy - \beta z. \end{aligned}$$

and we consider the system at the classical values $\sigma = 10$, $\rho = 28$ and $\beta = \frac{8}{3}$. The time series was generated by numerically integrating the system using the Tsit5 scheme [22] with initial condition (0, 10, 0) and step size control such that two subsequent time series points have distance less than 1.

A.2. Perturbed Double Well. We consider a stochastic differential equation

(7)
$$dx = f(x)dt + \sigma dW,$$

 $x = (q, p) \in \mathbb{R}^2$, with W denoting the Wiener process. The vector field $f : \mathbb{R}^2 \to \mathbb{R}^2$ is an asymmetric double well Hamiltonian system with two homoclinic orbits, given by

$$f(x) = \begin{pmatrix} H_p(x) \\ -H_q(x) \end{pmatrix} - ah(H(x)) \begin{pmatrix} H_q(x) \\ H_p(x) \end{pmatrix}$$

where $h(z) = (z^3 - z)/2$ and

$$H(q, p) = p^{2}/2 + q^{4}/8 - q^{2}/2 - q^{3}/15 - q/10.$$

For the experiments in Section 3, we used a = 0.02, for the time series in Fig. 5, we set a = 0. The time series were generated by integrating (7) using the SRIW1 scheme [21] with the initial value x = (1, 0.75), step size 0.01 and noise level $\sigma = 0.015$.

A.3. **Dadras System.** In [6], the authors consider a 4d system of differential equations with a single equilibrium at the origin and a 4 wing hyperchaotic attractor. The equations are

$$\begin{aligned} \dot{x} &= ax - yz + w, \\ \dot{y} &= xz - by, \\ \dot{z} &= xy - cz + xw \\ \dot{w} &= -y, \end{aligned}$$

where we set (a, b, c) = (8, 40, 14.9) as suggested in the original article. In order to confine the system to a neighborhood of the origin, we use the nonlinear rescaling $x \mapsto x/\sqrt{||x||_2}$ for all time series points. The time series was generated by numerically integrating the equation using the Tsit5 scheme [22] with initial condition (10, 1, 10, 1) and step size control such that two subsequent time series points have distance less than 0.8.

APPENDIX B. LORENZ STABILITY EXPERIMENTS

The computation of cycling signatures depends on the choice of comparison space and unit tangent bundle metric. From a practical point of view it is important that the computation of cycling signatures is stable with respect to these choices. Lacking a thorough theoretical understanding of the stability of cycling signatures, we experimentally investigate the effect of small parameter changes on the presented results.

We consider the Lorenz time series that we already investigated in Section 3. There, we chose the cover parameter (r, k) to be (8, 2) and the metric constant C to be 16. To demonstrate stability of our results, we repeat the experiment with different parameters. More precisely, we vary the parameters r, k, C as follows:

- r = 7, 8, 9 with k = 1 and C = 16,
- k = 1, 2, 3 with r = 8 and C = 16,
- C = 16, 17, 18 with r = 8 and k = 2.

For each parameter combination, we sample 1000 segments for segment time spans $\{10, 20, \ldots, 500\}$. Thus, changes in the cycling signatures arise not only from changes in parameters but also due to sampling. As we can see in Fig. 18 and Fig. 19, changes in the statistics of rank distribution and are small in the tested range of parameters.

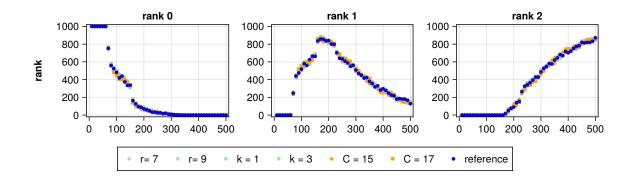


Figure 18. Rank distribution versus segment time span for a variety of parameter choices. All cycling signatures are evaluated at r = 4.

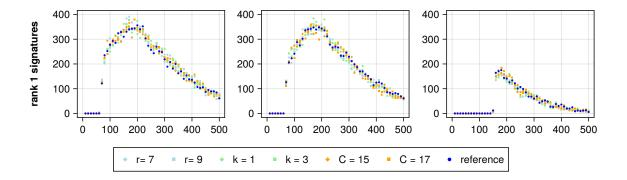


Figure 19. Rank 1 signature distribution versus segment time span for a variety of parameter choices. All cycling signatures are evaluated at r = 4.

Appendix C. Covers of Convex Compact Sets

We consider the set

$$\mathcal{Q}^k(\mathbb{R}^d) = \left\{ \prod_{i=1}^d [v_i, v_i + w_i] \mid v \in \mathbb{Z}^d, \ w \in \{0, 1\}^d, \text{ such that } \sum_i w_i = k \right\}$$

of all k-dimensional unit cubes in \mathbb{R}^d that have vertices in the integer lattice. We furthermore set $\mathcal{Q}(\mathbb{R}^d) = \bigcup_{k=0}^d \mathcal{Q}^k(\mathbb{R}^d)$. Given $P, Q \in \mathcal{Q}(\mathbb{R}^d)$, we call P a face of Q if $P \subset Q$ and write $\downarrow Q$ for the set of all faces of Q. For $K \subset \mathcal{Q}(\mathbb{R}^d)$ we set $\downarrow K = \bigcup_{Q \in K} \downarrow Q$ and write $|K| = \bigcup_{Q \in K} Q$. A set $K \subset \mathcal{Q}(\mathbb{R}^d)$ is called a *cubical (grid) complex* if $K = \downarrow K$. The outer cubical cover of a set $X \subset \mathbb{R}^d$ is the cubical complex

$$K(X) = \downarrow \left\{ Q \in \mathcal{Q}^d(\mathbb{R}^d) \mid Q \cap X \neq \emptyset \right\}.$$

Proposition C.1. The outer cubical cover $K(\sigma)$ of a convex compact set σ is acyclic.

Before the proof, we state two corollaries. For this, let $A \in \operatorname{GL}(d)$ and set $\mathcal{Q}_A^k(\mathbb{R}^d) = \{AQ \mid Q \in \mathcal{Q}^k\}$ and $\mathcal{Q}_A(\mathbb{R}^d) = \bigcup_{k=0}^d \mathcal{Q}_A^k(\mathbb{R}^d)$ where $AQ = \{Aq \mid q \in Q\}$.

Definition C.2. The outer cubical cover of $X \subset \mathbb{R}^d$ with respect to $\mathcal{Q}_A(\mathbb{R}^d)$ is the cubical complex

$$K_A(X) = \downarrow \left\{ Q \in \mathcal{Q}_A^d(\mathbb{R}^d) \mid Q \cap X \neq \emptyset \right\}.$$

Corollary C.3. Let $A \in GL(d)$ and suppose σ is convex and compact. Then $K_A(\sigma)$ is acyclic.

Proof. Linear automorphisms preserve compactness, convexity and homology. By Proposition C.1, the outer cubical cover $K(A^{-1}\sigma)$ is acyclic. The claim now follows from $|K_A(\sigma)| = A|K(A^{-1}\sigma)|$.

The following is the corollary that is used in the construction of the acyclic carrier in Proposition 4.14. Recall the notation $Q_{r,k}^d$ from Section 4.4.

Corollary C.4. Let $\sigma \subset UT_{\infty}(\mathbb{R}^d)$ be compact and convex. For any $r \in \mathbb{R}, k \in \mathbb{Z}$, the set

$$L = \downarrow \{ Q \in \mathcal{Q}_{r,k}^d \mid Q \cap \sigma \neq \emptyset \}$$

is acyclic.

Proof. Let $v \in \mathbb{R}^{2d}$ be the vector with first d entries r followed by d entries $\frac{1}{k}$. Let furthermore $A \in \mathbb{R}^{2d \times 2d}$ be the diagonal matrix with v on the diagonal. Define $\tau = \{w - v/2 \mid w \in \sigma\}$. By Corollary C.3, the outer cubical cover $K_A(\tau)$ is acyclic.

We now claim that |L| and $|K_A(\tau)|$ differ only by a translation by v/2. For this, fix $Q \in K_A(\tau)$ and set $\tilde{Q} = \{w + v/2 \mid w \in Q\}$. Clearly, $\tilde{Q} \cap \sigma \neq \emptyset$. We thus only need to show that \tilde{Q} is contained in $\mathcal{Q}_{r,k}^d$. It is easy to see that $\tilde{Q} = Q_r(p) \times Q_{1/k}(q)$ for some $p \in r\mathbb{Z}^d$ and $q \in 1/k\mathbb{Z}^d$, thus it is only left to show that $||q||_{\infty} = 1$. To see this, it is enough to show that whenever $||q||_{\infty} \neq 1$, we have $Q_{1/k}(q) \cap S_{\infty}^1 = \emptyset$. Pictorially, the box $Q_{1/k}(q)$ is a box of side length 1/k centered at $q \in 1/k\mathbb{Z}^d$, thus we have $q - 1/(2k) \leq ||x||_{\infty} \leq q + 1/(2k)$ for all $x \in Q_{1/k}(q)$. In particular, $||x||_{\infty} \neq 1$ if $q \in 1/k\mathbb{Z}^d$ with $||q||_{\infty} \neq 1$.

Since translation is a homeomorphism, it now follows that |L| is acyclic.

The proof of Proposition C.1 will proceed by induction on the number of maximal cubes in $K(\sigma)$. In the induction step, a layer of cubes will be cut off via a Mayer-Vietoris argument.

We need several lemmas in preparation for proving the proposition.

Definition C.5. A convex, compact set $\sigma \subset \mathbb{R}^d$ is in general position with respect to $\mathcal{Q}^k(\mathbb{R}^d)$ if $\sigma \cap \operatorname{Int} Q \neq \emptyset$ for all $Q \in K_d(\sigma)$.

As an example, $\sigma = \{0\} \subset \mathbb{R}$ is not in general position, since it does not intersect the interior of the interval $[0, 1] \in K(\sigma)$. As it turns out, any compact convex set can be enlarged slightly to another compact convex set that is in general position and has the same outer cover. We prove this in the next two lemmas.

Lemma C.6. Let $\sigma \subset \mathbb{R}^d$ be convex and compact. Then there is $\bar{\epsilon} > 0$ such that for all $\epsilon \in [0, \bar{\epsilon})$,

$$K(\sigma) = K(\sigma^{\epsilon}),$$

Proof. Let $L = \downarrow (K(\mathbb{R}^d) \setminus K(\sigma))$ be the cubical complex of all boxes that do not intersect σ . Any box $Q \in L$ has positive distance from σ , i.e., it is $d_2(Q, \sigma) > 0$. Furthermore, given any C > 0, there are only finitely many boxes with $d(Q, \sigma) < C$. In particular, there is a minimal distance from σ to L, i.e. the minimum

$$\bar{\epsilon} = \min\{\operatorname{dist}(\sigma, Q) \mid Q \in L\}$$

exists. Let $\epsilon \in [0, \bar{\epsilon})$. By the triangle inequality, any box in L has positive distance to σ^{ϵ} , thus $K(\sigma) = K(\sigma^{\epsilon})$.

Lemma C.7. Let $\sigma \subset \mathbb{R}^d$ be convex and compact. Then there is an $\epsilon > 0$ such that

(1) $K(\sigma) = K(\sigma^{\epsilon})$, and

(2) σ^{ϵ} is in general position.

Proof. The previous lemma implies the existence of a $\overline{\epsilon}$ such that the first condition is satisfied for all $\epsilon \in [0, \overline{\epsilon})$. We now fix any such ϵ .

For the second condition, let $Q \in K(\sigma)$ be arbitrary. We pick any point $x \in \sigma \cap Q \neq \emptyset$ and note that $\emptyset \neq B(x, \epsilon) \cap \operatorname{Int} Q \subset \sigma^{\epsilon} \cap \operatorname{Int} Q$. Thus, σ^{ϵ} is in general position.

Proof of Proposition C.1. By Lemma C.7, we can assume that σ is in general position.

We prove the claim by induction on the number of top-dimensional cubes in $K(\sigma)$. The case n = 1 is simple, since a single cube is contractible. Now suppose $K(\sigma)$ contains n+1 top-dimensional cubes. Let d denote the dimension of the top-dimensional cubes. Since n > 1, there must be a $k \in \mathbb{N}$ such that projection on the k-th coordinate satisfies $p_k(K(\sigma)) = [m_1, m_2]$ with $m_2 - m_1 \ge 2$. Now let $l = m_2 - 1$.

We will now 'cut' $K(\sigma)$ at the hyperplane $H = p_k^{-1}(\{l\})$. Setting $A = \downarrow \{Q \in K_d(\sigma) \mid p_k(Q) \subset (-\infty, l]\}$ and $B = \downarrow \{Q \in K_d(\sigma) \mid p_k(Q) \subset [l, \infty)\}$, we have the short exact sequence of chain complexes

$$0 \to C(A \cap B) \to C(A) \oplus C(B) \to C(A \cup B) \to 0$$

where the last term is equal to $C(K(\sigma))$. Its long exact sequence is the Mayer-Vietoris sequence in homology. It thus suffices to show that the left and middle term in this sequence are acyclic.

We start by showing that A and B are acyclic. In order to apply the induction hypothesis, we argue that A and B are outer covers of compact convex sets. By general

position, for any $Q \in K_d(\sigma)$, we can fix a point $x_Q \in \sigma \cap \operatorname{Int} Q$. Define

$$\delta_A = \frac{1}{2} \max\{l - p_k(x_Q) \mid Q \in A\}, \text{ and } \delta_B = \frac{1}{2} \min\{p_k(x_Q) - l \mid Q \in B\}.$$

Since the x_Q are contained in the interior of maximal cubes, we have $p_k(x_Q) \notin \mathbb{Z}$ and thus $\delta_A, \delta_B > 0$. We set $\sigma_A = \sigma \cap p_k^{-1}((-\infty, l - \delta_A])$ and $\sigma_B = \sigma \cap p_k^{-1}([l + \delta_B, \infty))$ and claim $A = K(\sigma_A)$ and $B = K(\sigma_B)$.

To show $A \subset K(\sigma_A)$, fix a d-dimensional cube $Q \in A$. We have previously fixed a point $x_Q \in \sigma \cap$ Int Q. An elementary estimate shows $p_k(x_Q) < l - \delta_A$, thus we have $x_Q \in \sigma_A$. Since Q is the unique cube with x_Q in its interior, we must have $Q \in K(\sigma_A)$. Conversely, if $Q \in K(\sigma_A)$, we have $Q \in K(\sigma)$, by the definition of outer cubical covers. Since $\sigma_A \subset p_k^{-1}((-\infty, l - \delta_A])$, we must have $Q \subset p_k^{-1}((-\infty, l])$ and thus $Q \in A$. This shows that also $A \supset K(\sigma_A)$. Similar arguments work to show $B = K(\sigma_B)$.

We now have that A and B are outer covers of compact convex sets. As we show next, both sets have less than n + 1 top-dimensional cubes. To see this, note that any d-dimensional cube $Q \in K(\sigma)$ is either contained in A or in B and that, by the definition of l, both sets contain at least one d-dimensional cube. By induction, C(A)and C(B) are therefore acyclic.

It is left to show that $A \cap B$ is acyclic. For this, note that $\hat{\sigma} = \sigma \cap H$ is compact and convex. Furthermore, $\hat{\sigma} \subset A \cap B$. Now let

$$\pi_k \colon \mathbb{R}^d \to \mathbb{R}^{d-1}, \quad (x_1, x_2, \dots, x_d) \mapsto (x_1, \dots, \hat{x}_k, \dots, x_d)$$

be the projection omitting the k-th component. Then $\pi(\hat{\sigma})$ is compact, convex, and covered by

$$C = \{ \pi_k(Q) \mid Q \in A \cap B \}.$$

We claim $C = K(\pi(\hat{\sigma}))$. This follows from convexity of σ as follows: Fix $Q \in K(C)$. To it corresponds a unique d-1-dimensional elementary cube P in \mathbb{R}^d that is in $A \cap B$. In particular there are d-dimensional elementary cubes $Q_A \in A$ and $Q_B \in B$ that have P as their face. This means that there are points $x_A \in Q_A \cap \sigma$ and $x_B \in Q_B \cap \sigma$. By convexity of σ , the line segment between them lies in σ and intersects P at some point x. This point satisfies $\pi_k(x) \in Q$. Thus the claim follows.

Furthermore, since any d-1 cube of K(C) is adjacent to a *d*-dimensional cube in each of A and B, we have that $2\#K_{d-1}(C) \leq n$. Thus, by induction, C is acyclic, and since C and $A \cap B$ are homeomorphic, so is $A \cap B$. With the Mayer-Vietoris argument from above, this finishes the proof.

APPENDIX D. CUBICAL COMPARISON SPACE INDUCES COMPARISON SPACE

Throughout this section, fix $d, k \in \mathbb{N}_{>0}$ and let $\pi_{\infty} \colon \mathbb{R}^d \setminus \{0\} \to S^1_{\infty}, x \mapsto x/||x||_{\infty}$. The goal of this appendix is to prove Proposition 4.13. The proof will make use of the following cover of the relevant cubes. For any cube $Q = Q_{1/k}(p)$, where $p \in \mathbb{Z}^d$ with $||k||_{\infty}$, and any $i = 1, \ldots, d$, we define

$$\operatorname{Dec}_{i}(Q) = \begin{cases} \{ \{ x \in Q \mid |x_{i}| \ge |x_{j}| \text{ for } j \neq i \} \} & \text{if } |p_{i}| = k, \\ \emptyset & \text{else.} \end{cases}$$

and $\operatorname{Dec}(Q) = \bigcup_{i=1}^{d} \operatorname{Dec}_{i}(Q).$

Lemma D.1. For any cube $Q = Q_{1/k}(p) \subset \mathbb{R}^d$, where $p \in \mathbb{Z}^d$ with $||p||_{\infty} = k$, we have $Q \subset |\operatorname{Dec}(Q)|$.

Proof. Note that any $x \in Q$ can be written as x = p/k + v with $||v||_{\infty} = \frac{1}{2k}$. Thus, if $|p_i| = k$, it is $|x_i| = |p_i/k + v_i| \ge 1 - \frac{1}{2k}$. Otherwise, $|p_i| \ne k$ and we have $|x_i| = |p_i/k + v_i| \le (k-1)/k + \frac{1}{2k} = 1 - \frac{1}{2k}$.

Thus, for any $x \in Q$, there is an *i* such that $|x_i| \ge |x_j|$ for $j \ne i$ and $|p_i| = k$. For this index, we have $x \in |\operatorname{Dec}_i(Q)|$.

Definition D.2. Let $H = \{x \in \mathbb{R}^d \mid x_i = a\}$ with $a \neq 0$ be a hyperplane. The radial projection (from the origin) to H is the map

$$p \colon \mathbb{R}^d \setminus \{ x \in \mathbb{R}^d \mid x_i = 0 \} \to H, \quad x \mapsto a \frac{x}{x_i}.$$

Lemma D.3. Let $H = \{x \in \mathbb{R}^d \mid x_i = a\}$ with $a \neq 0$ be a hyperplane and p the radial projection from the origin onto H. Let K be a convex set with $K \cap H = \emptyset$. Then p(K) is convex.

Proof. Fix $x, y \in \mathbb{R}^d$ and note that for $\lambda \in [0, 1]$

$$p(\lambda x + (1 - \lambda)y) = \frac{\lambda x_i}{\lambda x_i + (1 - \lambda)y_i} \frac{ax}{x_i} + \frac{(1 - \lambda)y_i}{\lambda x_i + (1 - \lambda)y_i} \frac{ay}{y_i} =: a(\lambda)p(x) + b(\lambda)p(y),$$

where we define $a(\lambda)$ and $b(\lambda)$. Note that a and b are well-defined, since either $x_i, y_i > 0$ or $x_i, y_i < 0$. Furthermore, $a(\lambda) + b(\lambda) = 1$ and a(0) = b(1) = 0, a(1) = b(0) = 1. The image of $\lambda \mapsto p(\lambda x + (1 - \lambda)y)$ is thus the straight line between p(x) and p(y). From this observation, we see that p(K) is convex.

Lemma D.4. For any cube $Q = Q_{1/k}(p) \subset \mathbb{R}^d$, where $p \in \mathbb{Z}^d$ with $||p||_{\infty} = k$, and any $i = 1, \ldots, d$, such that $\text{Dec}_i(Q) \neq \emptyset$, it is

- (1) $R_i \in \text{Dec}_i(Q)$ is compact and convex,
- (2) $\pi_{\infty}(R_i) \subset \{x \in \mathbb{R}^d \mid x_i = p_i / |p_i|\}, and$
- (3) $\pi_{\infty}(R_i)$ is compact convex.

Proof. (1): R_i is compact since it is the intersection of a compact cube with a (closed) halfspace. Convexity follows from the observation that r_i is the intersection of the convex sets Q and $\{x \mid |x_i| \ge |x_j| \text{ for } j \ne i\}$.

(2): Let $x = \pi(y) \in \pi_{\infty}(R_i)$. We need to show that $x_i = p_i/|p_i|$. We have

$$x = \pi_{\infty}(y) = \frac{y}{\|y\|_{\infty}} = \frac{y}{|y_i|}$$

Note that y = p/k + v for a $v \in [-1/2k, 1/2k]^d$. Furthermore, since $\text{Dec}_i(Q) \neq \emptyset$, we have $|p_i| = k$. Therefore, $x_i = (p_i + v_i)/|p_i + v_i| = p_i/|p_i|$.

(3): By (2), the restriction of p_{∞} to R_i is a radial projection onto a hyperplane. Thus, convexity is preserved and R_i is compact as the image of a compact set. \Box

Lemma D.5. Let $P \subset \{p \in \mathbb{Z}^d \mid ||p||_{\infty} = k\}$. Then

- (1) $\bigcap_{p \in P} Q_{1/k}(p) \neq \emptyset$ if and only if $||p q||_{\infty} \leq 1$ for all $p, q \in P$,
- (2) If $\bigcap_{p \in P} Q_{1/k}(p) \neq \emptyset$, then $\bigcap_{A \in \mathcal{A}} A \neq \emptyset$ for any $\mathcal{A} \subset \bigcup_{p \in P} \text{Dec}(Q_{1/k}(p))$,
- (3) For any $\mathcal{A} \subset \bigcup_{p \in P} \operatorname{Dec}(Q_{1/k}(p))$ it is

$$\bigcap_{A \in \mathcal{A}} A = \emptyset \implies \bigcap_{A \in \mathcal{A}} p_{\infty}(A) = \emptyset$$

Proof. (1): This is a simple calculation.

(2): Set $a_i = \min\{p_i \mid p \in P\}$ and $b_i = \max\{p_i \mid p \in P\}$. By (1), either $a_i = b_i$ or $a_i = b_i - 1$. Define

$$x_i = \begin{cases} \frac{a_i + b_i}{2k} & \text{if } a_i \neq b_i \text{ and } |b_i| \neq k, \\ \frac{2b_i - \operatorname{sign}(b_i)}{2k} & \text{else.} \end{cases}$$

We claim that $x \in A$ for every $A \in \mathcal{A}$. To see this, note that $|x_i - p_i| \leq 1/(2k)$ for any $p \in P$. Therefore $x \in Q_{1/k}(p)$. Furthermore, if $|p_i| = k$, it is $|x_i| = 1 - \frac{1}{2k}$ and if $|p_i| < k$ it is $|x_i| \leq 1 - \frac{1}{2k}$. Thus, $x \in R$ for any $R \in \text{Dec}(Q_{1/k}(p))$. In particular, $x \in \bigcap_{A \in \mathcal{A}} A$.

(3): Suppose $\bigcap_{A \in \mathcal{A}} A = \emptyset$. By (1) and (2), there are $A, B \in \bigcap_{A \in \mathcal{A}} A$ with $A \in \text{Dec}(Q_{1/k}(p))$ and $A \in \text{Dec}(Q_{1/k}(q))$ such that $p, q \in P$ and $\|p - q\|_{\infty} > 1$.

Fix i such that $|p_i - q_i| \ge 2$. We will show

(8)
$$\max\{a_i \mid a \in \pi_{\infty}(A)\} < \min\{b_i \mid b \in \pi_{\infty}(B)\}$$

which implies $\pi_{\infty}(A) \cap \pi_{\infty}(B) = \emptyset$.

For $x \in Q_{1/k}(p)$ and $y = \pi_{\infty}(x) = x/||x||_{\infty}$, elementary estimates yield

$$y_i \in \begin{cases} \left[\frac{2p_i - 1}{2k + 1}, \frac{2p_i + 1}{2k - 1}\right] & \text{if } p_i \ge 1, \\ \left[\frac{-1}{2k - 1}, \frac{1}{2k + 1}\right] & \text{if } p_i = 0, \\ \left[\frac{2p_i + 1}{2k - 1}, \frac{2p_i - 1}{2k + 1}\right] & \text{if } p_i \le -1. \end{cases}$$

Without loss of generality, we assume $p_i + 2 \leq q_i$. After substituting the relevant interval bounds into Eq. (8), we check that the inequality is satisfied for all relevant values of p_i and q_i : See here if $p_i, q_i \geq 1$ (or, by symmetry, if $p_i, q_i \leq -1$), here if $p_i = 0$ (or, by symmetry, $q_i = 0$). In case $p_i < 0$ and $0 < q_i$, the inequality can easily seen to be true by comparing signs.

We are finally able to prove the relevant proposition.

Proposition D.6. For any $K \subset \mathcal{Q}^d_{r,k}$, where r > 0 and $k \in \mathbb{N}_{>0}$ we have a homotopy equivalence $p_{\infty}(|K|) \simeq |K|$.

Proof. Let $S = \{(p,k) \mid Q_r(p) \times Q_{1/k}(q) \in K\}$. We let $\mathcal{C} = \{Q_r(p) \times A \mid (p,q) \in S, A \in \text{Dec}(Q_{1/k}(q))\}$. By Lemma D.1, each cube in K is covered by its corresponding elements in \mathcal{C} . Thus, the union of these cubes |K| is covered by \mathcal{C} . This implies that $\mathcal{D} = \{\pi_{\infty}(X) \mid X \in \mathcal{C}\}$ is a cover of $\pi_{\infty}(|K|)$. By Lemma D.4, the covers \mathcal{C} and \mathcal{D} consist of compact convex sets.

We now claim that these two covers have the same Nerve. For this, we need to show for any $X_i, \ldots, X_n \in \mathcal{C}$

$$\bigcap_{i} X_{i} \neq \emptyset \iff \bigcap_{i} p_{\infty}(X_{i}) \neq \emptyset$$

The implication ' \Rightarrow ' is obvious. The implication ' \Leftarrow ' follows from (3) in Lemma D.5 together with the observation that the product of two cubes intersects if and only if the component cubes intersect.

We want to apply the Nerve theorem from [2], Theorem 3.11 to above covers. For this, we turn the covers into pointed covers by choosing any point in x_A for $A \in \mathcal{C}$ and the point $p_{\infty}(x_A)$ for $p_{\infty}(A)$. We then have that p_{∞} induces a morphism of pointed covers, each of which satisfies the assumptions of the Nerve theorem. This yields that p_{∞} is a homotopy equivalence between the covered spaces.

Appendix E. Thickenings of Cubical Complexes

Proposition E.1. Let A be a positive multiple of the identity matrix, i.e. $A = rI_d$ for some r > 0, and $K \subset \mathcal{Q}^d_A(\mathbb{R}^d)$. Set

$$K^s = \{O_s(Q) \mid Q \in K\}$$

where 0 < s < r and the thickening is with respect to the Euclidean metric. Then $\bigcup_{Q \in K^s} Q \simeq |K|$.

Proof. Note that two non-adjacent boxes in $\mathcal{Q}^d_A(\mathbb{R}^d)$ can only intersect if $s \geq r$. Thus, for s < r, we have that $Q_0, \ldots, Q_k \in K$ have nonempty intersection if and only if $O_s(Q_0), \ldots, O_s(Q_k) \in K^s$ have nonempty intersection. Therefore, the nerves of the covers K^s of $\bigcup_{Q \in K^s} Q$ and K of |K| are isomorphic. By the nerve theorem for closed convex sets, the spaces are therefore homotopy equivalent. \Box

Appendix F. Internal and External Covers of Spheres

Let $X \subset S_2^{d-1}$ be a point cloud on the ℓ^2 -unit sphere in \mathbb{R}^d . Any point $p \in S_2^{d-1}$ has an external (closed) ball

$$B(p,r) = \{x \in \mathbb{R}^d \mid ||x - p||_2 \le r\}$$

and an internal (closed) ball

$$B^{S}(p,r) = \{ x \in S_{2}^{d-1} \mid ||x - p||_{2} \le r \}.$$

The goal of this section is to show that the external and internal thickenings of X are equivalent, or more precisely, that we have

(9)
$$\bigcup_{p \in X} B^{S}(p,r) \simeq \bigcup_{p \in X} B(p,\theta(r)), \text{ where } \theta(r) = \sqrt{1 - \left(1 - \frac{r^2}{2}\right)^2}.$$

Proposition F.1. Let $0 \le r < 1$. The maps

(10)
$$\pi \colon \bigcup_{p \in X} B(p, \theta(r)) \to \bigcup_{p \in X} B^S(p, r), \quad x \mapsto \frac{x}{\|x\|_2}$$

and

(11)
$$\psi \colon \bigcup_{p \in X} B^S(p, r) \to \bigcup_{p \in X} B(p, \theta(r)), \quad y \mapsto \frac{2 - r^2}{2} y.$$

are homotopy equivalences and homotopy inverses to each other.

Proof. We first consider the setting of a single ball, i.e., $X = \{p\}$ with $p \in S_2^{d-1}$. **Claim:** π is well-defined: Fix $x \in B(p, \theta(r))$. Let $\lambda = \langle x, p \rangle / ||x||_2^2$ and note that $\langle x, p - \lambda x \rangle = 0$. This implies

$$||x - p||_2^2 = ||(1 - \lambda)x + \lambda x - p||_2^2$$

= $||(1 - \lambda)x||_2^2 - 2\langle (1 - \lambda)x, \lambda x - p \rangle + ||\lambda x - p||_2^2$
= $||(1 - \lambda)x||_2^2 + ||\lambda x - p||_2^2 \ge ||\lambda x - p||_2^2$.

Using $||p||_2 = 1$ and again $\langle x, p - \lambda x \rangle = 0$, we furthermore have

 $\|\lambda x - p\|_2^2 = \|\lambda x\|_2^2 - 2\langle\lambda x, p\rangle + \|p\|_2^2 = \|\lambda x\|_2^2 - 2\langle\lambda x, p - \lambda x + \lambda x\rangle + 1 = 1 - \|\lambda x\|_2^2.$ Combining the last two calculations, we get

$$\|\lambda x\|_{2}^{2} = 1 - \|\lambda x - p\|_{2}^{2} \ge 1 - \|x - p\|_{2}^{2} \ge 1 - \theta(r)^{2} = \left(1 - \frac{r}{2}\right)^{2}$$

We estimate the distance of $\pi(x)$ to p using the preceding inequality

$$\begin{aligned} \|\pi(x) - p\|_2^2 &= \|\pi(x)\|_2^2 - 2\langle \pi(x), p \rangle + \|p\|_2^2 = 1 - 2\frac{\langle x, p \rangle}{\|x\|_2} + 1 \\ &= 2 - \lambda \|x\|_2 \le 2 - 2\left(1 - \frac{r^2}{2}\right) = r^2 \end{aligned}$$

which implies $\pi(x) \in B^S(p, r)$.

Claim: ψ is well-defined. Fix $y \in B^{S}(p, r)$. Note that

$$||y - p||_2^2 = ||y||_2^2 - 2\langle y, p \rangle + ||p||_2^2 = 2 - 2\langle y, p \rangle$$

We calculate

$$\begin{split} \left\|\psi(y) - p\right\|_{2}^{2} &= \left\|\frac{2 - r^{2}}{2}y - p\right\|_{2}^{2} = \left(\frac{(2 - r^{2})}{2}\right)^{2} \|y\|_{2}^{2} - (2 - r^{2})\langle y, p \rangle + \langle p, p \rangle \\ &= \frac{(2 - r^{2})^{2}}{4} - (2 - r^{2})\langle y, p \rangle + 1 = \frac{(2 - r^{2})^{2}}{4} - (2 - r^{2})\frac{(2 - \|y - p\|_{2}^{2})}{2} + 1 \\ &\leq \frac{(2 - r)^{2}}{4} - (2 - r^{2})\frac{2 - r^{2}}{2} + 1 = 1 + \frac{(2 - r^{2})^{2}}{4} - \frac{(2 - r^{2})^{2}}{2} = 1 - \frac{(2 - r^{2})^{2}}{4} \\ &= \theta(r)^{2}. \end{split}$$

Claim: $\pi \circ \psi$ is the identity. It is clear by definition that $\pi \circ \psi = \text{id}$. Claim: $\psi \circ \pi \cong \text{id}$. The straight-line homotopy $H \colon B(p, \theta(r)) \times [0, 1] \to B(p, \theta(r))$

$$H(x,t) = (1-t)x + t\psi \circ \pi(x) = (1-t)x + t\frac{2-r^2}{2\|x\|_2}x$$

is well-defined since Euclidean balls are convex.

The general case: All constructions so far extend to the setting of multiple balls. \Box

Appendix G. Internal and External Covers of the Unit Tangent Bundle

To construct the cycling signature, we consider metric thickenings of segments γ in the unit tangent bundle $UT(\mathbb{R}^d)$. These thickenings are with respect to a metric

$$d_C((p,v),(q,w)) = \max\{\|p-q\|_2, C\|v-w\|_2\}.$$

With an internal cover, we mean the sets $O_r(\gamma)^r$. This is comprised of *internal balls* of the form $\overline{B_C^I(x,r)} = \{y \in \mathrm{UT}(\mathbb{R}^d) \mid d_C(y,x) \leq r\}$ and has the form

$$O_r(\gamma) = \bigcup_{x \in \gamma} \overline{B_C^I(x, r)}.$$

The external cover consists of balls $\overline{B_D^E(x,r)} = \{y \in T(\mathbb{R}^d) \mid d_D(y,x) \leq r\}$ and has the form

$$\bigcup_{x \in \gamma} \overline{B_D^E(x, r)}$$

The goal of this section is to show that internal and external covers are equivalent. This will use the results from the previous appendix. Recall the definition of θ in Eq. (9).

Proposition G.1. Let C > 0, $r \in [0, C)$ and $D = r/(C\theta(r/C))$. Then for $\gamma \in UT(\mathbb{R}^d)$ finite, the map

$$\alpha \colon \bigcup_{x \in \gamma} \overline{B_D^E(x, r)} \to \bigcup_{x \in \gamma} \overline{B_C^I(x, r)}, \quad (p, v) \mapsto (p, v/\|v\|_2)$$

is a homotopy equivalence.

Proof. Recall the maps π and ψ from Eqs. (10) and (11). Using these, we have $\alpha((p, v)) = (p, \pi(v))$. Define furthermore

$$\beta \colon \bigcup_{x \in \gamma} \overline{B_C^E(x, r)} \to \bigcup_{x \in \gamma} \overline{B_D^I(x, r)}, \quad (p, v) \mapsto (p, \psi(v))$$

We now claim that α and β are well-defined and homotopy inverse to each other. By definition of the d_C , we have

$$\overline{B_D^E((p,v),r)} = \overline{B(p,r)} \times \overline{B(v,r/D)} = \overline{B(p,r)} \times \overline{B(v,\theta(r/C))}$$

and similarly

$$\overline{B_C^I((p,v),r)} = \overline{B(p,r)} \times \overline{B^S(v,r/C)}$$

Thus, by Proposition F.1, both maps are well-defined. We furthermore have $\beta \circ \alpha(p, v) = (p, \pi \circ \psi(v)) = (p, v)$ and $\psi \circ \pi \cong$ id where a homotopy is given by the straight line homotopy in the second component, i.e.

$$H((p,v)), t) = (p, (1-t)v + t\psi \circ \pi(v)).$$

Corollary G.2. Let C > 0, $r \in [0, C)$ and $D = r/(C\theta(r/C))$. Then for $\gamma \in UT(\mathbb{R}^d)$ finite,

$$\bigcap_{x \in \gamma} \overline{B_D^E(x,r)} \neq \emptyset \iff \bigcap_{x \in \gamma} \overline{B_C^I(x,r)} \neq \emptyset$$

Proof. Fix $x \in \gamma$. It follows from the proposition and its proof that

$$y \in \overline{B_D^E(x,r)} \implies \alpha(y) \in \overline{B_C^I(x,r)}, \text{ and } y \in \overline{B_C^I(x,r)} \implies \beta(y) \in \overline{B_D^E(x,r)}.$$

The equivalence now follows by mapping the intersection points using α and β .

 1 School of Computation, Information and Technology, Technical University of Munich, 85748 Garching, Germany

 2 Munich Data Science Institute, Technical University of Munich, 85748 Garching, Germany

 3 Department of Mathematics, Rutgers, The State University of New Jersey, 110 Frelinghusen Rd., Piscataway, NJ 08854-8019, USA