

SingingHead: A Large-scale 4D Dataset for Singing Head Animation

Sijing Wu Yunhao Li Weitian Zhang Jun Jia Yucheng Zhu Yichao Yan Guangtao Zhai
Shanghai Jiao Tong University

{wusijing, lyhsjtu, weitianzhang, jiajun0302, zyc420, yanyichao, zhaiguangtao}@sjtu.edu.cn

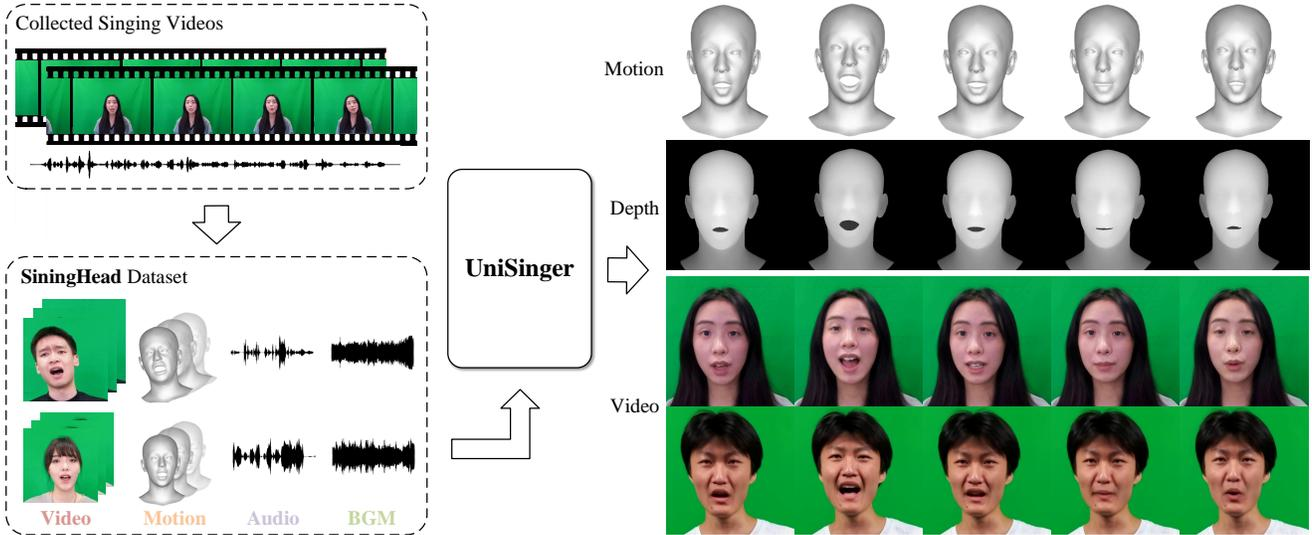


Figure 1. We present a new facial animation dataset, **SingingHead**, which contains more than 27 hours’ synchronized singing video, 3D facial motion, singing audio, and background music (BGM) collected from 76 subjects. Along with the SingingHead dataset, we propose a unified framework, UniSinger, to generate both 3D facial motion and 2D singing portrait video according to the input singing audio.

Abstract

Singing, as a common facial movement second only to talking, can be regarded as a universal language across ethnicities and cultures, plays an important role in emotional communication, art, and entertainment. However, it is often overlooked in the field of audio-driven facial animation due to the lack of singing head datasets and the domain gap between singing and talking in rhythm and amplitude. To this end, we collect a high-quality large-scale singing head dataset, **SingingHead**, which consists of more than 27 hours of synchronized singing video, 3D facial motion, singing audio, and background music from 76 individuals and 8 types of music. Along with the SingingHead dataset, we argue that 3D and 2D facial animation tasks can be solved together, and propose a unified singing facial animation framework named **UniSinger** to achieve both singing audio-driven 3D singing head animation and 2D singing portrait video synthesis. Extensive comparative experiments with both SOTA 3D facial animation and

2D portrait animation methods demonstrate the necessity of singing-specific datasets in singing head animation tasks and the promising performance of our unified facial animation framework. The dataset and codes will be released for research purposes at: <https://wsj-sjtu.github.io/SingingHead/>.

1. Introduction

Audio-driven facial animation is a challenging task with numerous applications in virtual avatars, extended reality (XR), entertainments, etc. Recently, impressive progress has been made in speech-driven talking head animation [12, 30, 53, 58] thanks to the release of a variety of talking head datasets [8, 13, 36, 50, 59]. Singing, as another common facial movement, plays a significant role in art and entertainment. People like to express themselves or celebrate through singing on various occasions such as social media and gala, which can be seen as a universal language

across ethnicities and cultures. However, how to animate a virtual avatar to sing has been rarely explored.

Singing is quite different from speaking in rhythm, expression and amplitude. Therefore, existing methods trained on talking head datasets encounter difficulties when directly applied to the singing task. To solve this problem, it is necessary to collect a singing-specific dataset. Almost all previous works related to audio-driven facial animation focus on talking, and can be divided into two branches: (1) 2D portrait animation, which aims at synthesizing a realistic talking video from a reference portrait image and a driven audio [30, 40, 44, 53, 56, 60, 62]; (2) 3D facial animation, *i.e.* generate 3D facial motion given speech audio [8, 12, 38, 42, 53]. Only a few works focused on singing [20, 28], however, the datasets they presented are either small in size or of low quality, and none of them provides 2D portrait singing videos (see Tab.1), which seriously limits the performance of singing-audio-driven facial animation and the use of these datasets. The aforementioned limitations severely hinder the development of singing head animation and the flourishing of the automatic virtual avatar singing industry for entertainment.

To solve the problem of the scarcity of singing head datasets and few studies on singing head animation tasks, we present **SingingHead**, a lab-collected large-scale singing head animation dataset, which contains synchronized singing video, 3D facial motion, singing audio, and background music. Concretely, the design of our dataset considers the following two aspects. (1) **Data quality**. We recruited volunteers to collect singing videos in our laboratory rather than collect in-the-wild videos from the internet to ensure the acquisition of synchronized high-resolution (3840×2160) singing video and dry singing audio, together with an accurate 3D face scan of each volunteer for accurate 3D shape estimation. The captured videos are cropped out the facial region and serialized to portrait videos with a resolution of 1024×1024 , which form the 2D video part of our SingingHead dataset. Moreover, accurate 3D facial motion represented by FLAME [27] parameters are estimated from the portrait videos with the help of the 3D face scan of each individual. (2) **Data diversity**. To ensure the diversity of our dataset, we collected singing data from as many as 76 individuals including professional singers and amateur singers. We carefully picked out 8 common music classes, *i.e.* art music, country music, hip-hop, rock music, folk music, rhythm and blues, theater and drama, and march. We asked the volunteers to choose songs they are familiar with in these classes. In summary, our SingingHead dataset is the first high-quality dataset that contains both 2D portrait videos and 3D facial motion for singing head animation, which is also comparable in size to the latest 2D and 3D facial animation datasets, as illustrated in Tab. 1.

Along with the SingingHead dataset, we propose a uni-

Dataset	Task	Subj.	Dura.	BGM	2D	3D
MEAD [50]	talking	60	40h	-	✓	-
HDTF [59]	talking	300+	15.8h	-	✓	-
VOCASET [8]	talking	12	0.5h	-	-	✓
MeshTalk [42]	talking	250	13h	-	-	✓
3D-ETF [38]	talking	200+	6.5h	-	-	✓
Song2Face [20]	singing	7	2h	✓	-	✓
Musicface [28]	singing	6	40h	✓	-	✓
Ours	singing	76	27h	✓	✓	✓

Table 1. **Comparison of Talking/Singing Datasets.** “Subj.”, “BGM”, “2D”, and “3D” represent subjects, background music, 2D videos, and 3D facial motions, respectively.

fied framework named **UniSinger** to solve both the 3D singing head animation and 2D singing portrait animation tasks, as shown in Fig. 1. For 3D singing head animation, we propose a transformer-based VAE model [25, 39, 49] to generate diverse 3D facial motion according to the input audio and FLAME [27] shape parameter. For 2D singing portrait animation, given a single portrait image and singing audio, UniSinger can synthesize singing videos of the person in the reference image which is synchronized with the input. Specifically, we first estimate the shape and camera parameters of the input image. Then the input audio and estimated shape parameter are fed to the VAE-based 3D facial animation module to generate 3D facial motion represented by FLAME expression and pose parameters, which is further rendered to depth video using the estimated camera parameter. The depth video together with the input image are fed into the face rendering module to generate the final singing portrait video.

To summarize, the main contributions of this paper are:

- A large-scale singing head animation dataset, which contains 76 subjects’ more than 27 hours’ synchronized singing video, 3D facial motion, singing audio, and background music.
- A unified framework, UniSinger, to solve both 3D and 2D singing head animation tasks, *i.e.*, singing audio-driven 3D facial animation and singing audio-driven single portrait image animation.
- The proposed framework achieves superior performance on 3D singing facial motion generation and 2D singing portrait video synthesizing compared with SOTA methods.

2. Related Work

2.1. Audio-driven 3D Facial Animation

In the past few years, audio-driven 3D facial animation [5, 23, 48, 61] has attracted increasing popularity which can be used to animate various 3D face models [3, 18?]. According to the input audio, researchers attempt to obtain animation results with realistic expressions and synchronized

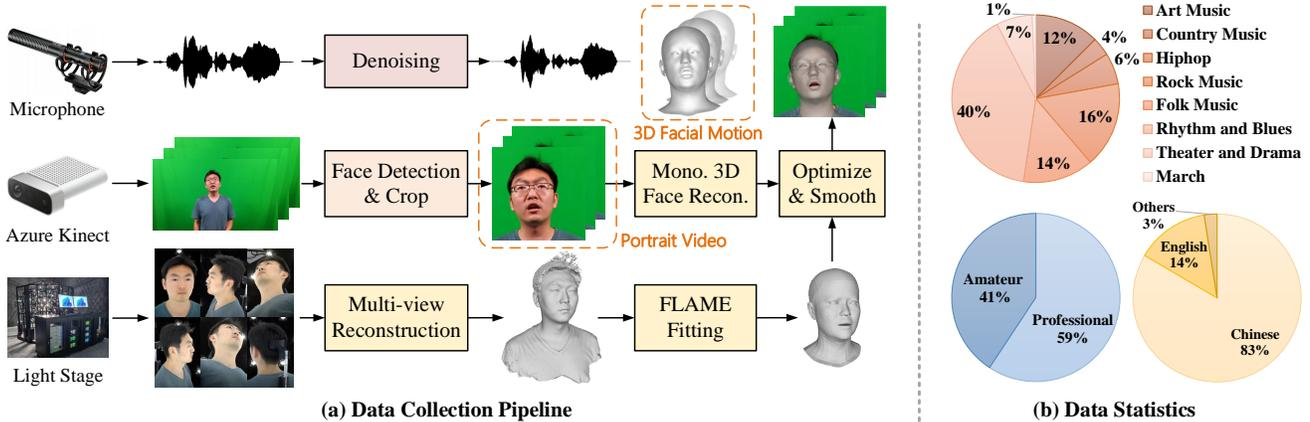


Figure 2. **Data collection pipeline and data statistics.** (a) We use microphone, Azure Kinect camera and light stage to collect raw data including singing audio, video and 3D scan. Then, we process the raw data to obtain the cleaned singing audio, portrait video and 3D facial motion, which make up our SingingHead dataset. (b) We show the pie charts of the song category, the professional distribution of volunteers, and the language, respectively.

mouth movements. Benefiting from VOCASET Dataset, VOCA [8] proposes a speaker-dependent facial animation pipeline that enables generalization across subjects. FaceFormer [12] introduces transformer [49] to capture long-term audio context and achieve temporary consistent animation performance. However, both of these two works lack attention to upper-face motions. To alleviate this problem, Meshtalk [42] learns a categorical latent space via a dedicated cross-modality loss. To further enhance the realism, Codetalker [53] utilizes a discrete codebook method which successfully avoids over-smoothed animation results, while Emotalk [38] focuses on the disentanglement of emotion and content of the audio.

2.2. Audio-driven 2D Portrait Animation

In recent years, there has been a growing interest in 2D portrait animation task [11, 26, 46, 63] which aims to generate lifelike videos synchronized with the provided audio. Through the integration of a pre-trained Lip-Sync expert [7], Wav2Lip [40] enhances synchronization accuracy of the generated results. Then MekeIttalk [62] improves the realism via a speaker-aware audio encoder that enables personalized head pose movement. To enable natural head pose movement, Zhou *et al.* [60] propose a low-dimensional pose code to disentangle and control head poses. With the development in generation and reconstruction tasks, many methods [16, 29, 44, 47, 55, 56] introduce Neural Radiance fields [35] or diffusion model [17] to refine the quality of the generated videos. However, these methods typically suffer from less efficient generation processes due to the time-consuming volume rendering or diffusion sampling procedures. Moda [30] proposes a dual-attention module to estimate dense facial landmarks of deterministic and proba-

bilistic movements to generate natural and detailed results.

All these methods mentioned above mainly focus on speech audio, while other common types of audio such as songs still lack exploration. Since singing audio has a different rhythm than speech audio, and the expressions when singing are more extreme, it is challenging for current methods to directly generalize to the singing head generation task. Therefore, we propose a large singing head dataset to enable diverse types of audio-driven generation.

2.3. 2D and 3D Talking Head Datasets

The talking head datasets can be divided into 2D and 3D domains with numerous applications on face modeling and animation [22, 32, 34, 41, 54]. 2D datasets [4, 21, 31, 36, 40, 50, 59] focus on collecting more diverse and higher quality photorealistic data. LRW dataset [40] contains 173 hours of low-resolution videos. To enlarge the data scale, Voxceleb dataset [36] collected more than 2k hours of videos from YouTube. In addition, several works [4, 31, 50] explore collecting emotional talking head data with emotion labels. The SAVEE [21] dataset is the first emotional dataset with only 4 actors. Mead [50] dataset builds a high-resolution dataset with various video clips and viewpoints, covering a large number of large emotional audio-visual corpus. Numerous datasets [8, 13, 42] have also been proposed for 3D talking head, MeshTalk dataset [42] contains detailed meshes topology and proposes a convolution neural network based method. Vocaset dataset [8] constructs dataset by registering meshes to the FLAME [27] topology. Recently, 3D-ETF dataset is proposed by collecting emotional 3D data. Considering numerous datasets, however, almost all the datasets are collected for general talking, there are only a few datasets for 2D/3D singing heads. MusicFace

[28] constructs a 2D dataset with only 6 singers by collecting the audio and videos separately. Song2Face dataset [20] collects a 2-hour dataset with background music, and 3D blend shapes from 7 singers. Different from them, our SingingHead dataset is the first singing head dataset containing both 2D videos and accurate 3D face motions with the largest scale (27 hours) and diversity (76 singers).

3. SingingHead Dataset

Since there is no publicly available face animation dataset focus on singing, we devise a data collection pipeline and collect a singing head dataset, as illustrated in Fig. 2.

3.1. Data Acquisition

Design policy. We design the collection of SingingHead dataset by considering the following three points. (1) **Variety of songs.** For the diversity of the singing dataset, we carefully selected 8 common music categories, *i.e.*, art music, country music, hip-hop, rock music, folk music, rhythm and blues, theater and drama, march, and asked the volunteers to choose 5 to 10 songs they were familiar with and fall to these categories. The pie chart at the top of Fig. 2 (b) illustrates the categories and distributions of the songs we have finally collected. (2) **Professionalism of volunteers.** Different from talking, singing is a form of art that requires practice, which means that there is a great difference in singing skills between those who practice singing frequently and those who sing less. To this end, we select 50 professional singers and 26 amateurs as our volunteers, and recorded a total of 265 songs performed by professional volunteers and 182 songs performed by amateur volunteers, as illustrated at the bottom of Fig. 2 (b). (3) **Acquisition of dry sound.** In normal circumstances, singers need to listen to the accompaniment or the original song when singing. In order to record the dry sound of singing, we equipped the volunteers with small Bluetooth earphones to play the accompaniment, and then recorded their voices via another microphone.

Equipment and process. We leverage Azure Kinect Camera to capture RGB video at 30 fps with a resolution of 3840×2160 . We record audio using COMICA VM20 microphone. To supplement our sequential data with high-quality shape information, we further use light stage cameras to synchronously capture photos of the volunteers up to $6K$ resolution in nature expression from 51 different views and then reconstruct fine-gained 3D scans using Metashape [1]. Concretely, we played the original song (in Bluetooth earphones), and subtitles (on the screen), and recorded the volunteers' singing video and audio simultaneously. It is worth mentioning that all the four operations are fully synchronized, and we record song by song. After a volunteer finishes all his songs, we capture his multi-view photos using the light stage.

3.2. Data Processing

The raw data includes RGB videos, singing dry sounds, accompaniments, and 3D scans. We processed the raw data as illustrated in Fig. 2 (a) to get our final dataset **SingingHead**, which consists of singing audio, portrait video, and 3D facial motion sequence.

Video cropping and serialization. Since the video we collected has a wide field of view, including the entire upper body, and the volunteers routinely wiggled as they recorded the song, it is necessary to crop out the facial region and serialize the long recording to ensure the face remains in a stable bounding box. To this end, we first detect the bounding box of the facial region using MTCNN [57], then leave a margin around the bounding box to determine the crop box and crop the original video into square portrait video, finally the portrait video is resized to 1024×1024 . During the cropping process, we use Dlib [24] to detect the 68 landmarks every 6 frames, and calculate whether the landmarks on the edge are too close to the bounding box, if so, we cut the video at this frame, and start a new video sequence with a newly detected bounding box.

3D facial motion reconstruction. We utilize the cropped portrait videos and the corresponding 3D scans to obtain accurate 3D singing facial motion sequences. Specifically, the 3D facial motion is represented using the expression and pose parameters of the commonly used parametric head model FLAME [27]. To estimate accurate FLAME parameters of the singing head, we first estimate the shape, expression, pose, and camera parameters separately for each frame in the portrait video with a SOTA monocular 3D face reconstruction method EMOCA v2 [9, 14, 15], and average the estimated shape parameters of all frames of a person as his/her shape parameter. Considering that estimating 3D shape from the 2D image is an ill-posed problem, and it is hard to obtain very accurate results, we further use the collected fine-gained 3D scans to fit a more accurate FLAME model by minimizing the 3D landmark loss and mesh-to-scan distance with the shape parameter initialized as the monocular estimated shape. Finally, we use the fitted FLAME shape as the final shape parameter, and reproject the estimated FLAME head back to the original portrait video to optimize the expression, pose, and camera parameters via landmark reprojection loss and smoothing loss (see Sup. Mat. for details). After these steps, we can get the highly accurate 3D singing facial motion represented by FLAME [27] parameters.

4. Method

Along with the SingingHead dataset, we argue that 3D and 2D facial animation tasks can be solved together in one pipeline. To this end, we propose a unified framework called **UniSinger** to generate diverse 3D facial motion ac-

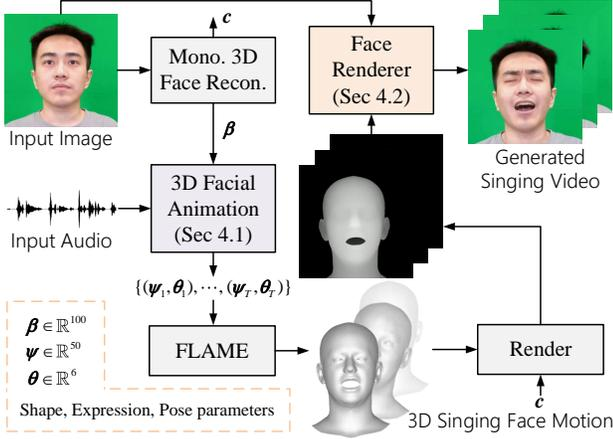


Figure 3. **Overview of the UniSinger framework.** Given singing audio and shape parameter, the 3D facial animation module can generate diverse singing facial motions synchronized with the input singing signal. The generated 3D facial motion can be further rendered to 2D singing video through the face renderer module.

According to the input singing audio (Sec.4.1), which can be further rendered into 2D portrait singing videos (Sec.4.2). At inference time, given a single image and singing audio, we first reconstruct the FLAME [27] shape parameters β and camera parameter c from the input image through a monocular 3D reconstruction method [9]. Then, we feed the audio and shape parameter into the 3D facial animation module to get the 3D singing motion represented by a sequence of FLAME expression ψ and pose θ parameters. The generated 3D facial can be directly used for virtual avatar animation, or further rendered to depth video and fed into our face renderer together with the single input image to get a 2D portrait singing video. The overview of our pipeline is illustrated in Fig. 3.

4.1. VAE-based 3D Facial Animation

Given audio $A_{1:T} = \{a_1, \dots, a_T\}$ and FLAME shape parameter $\beta \in \mathbb{R}^{100}$, our VAE-based 3D facial animation module can generate diverse 3D facial motion $M_{1:T} = \{m_1, \dots, m_T\}$, where $m_i = (\psi_i, \theta_i)$ denotes the motion of i -th frame which is represented by FLAME expression $\psi \in \mathbb{R}^{50}$ and pose $\theta \in \mathbb{R}^{50}$ parameters. Concretely, we utilize a conditional variational autoencoder (CVAE) model [45] inspired by [39] to construct our 3D facial animation module, which is built on transformer layers [49] and conditioned on shape and audio embeddings (Fig. 4).

Transformer-based VAE encoder. The VAE encoder takes a facial motion sequence and the corresponding shape parameter and singing audio as input, and outputs the distribution parameters μ and σ of the singing facial motion space. Then a d -dimensional latent vector $z \in \mathbb{R}^d$ is sampled from the Gaussian distribution using reparameteriza-

tion [25], which will be fed to the VAE decoder. To be specific, the facial motion sequence is first projected into a d -dimensional space via a linear projection layer. To model the style of facial motion of different people during singing, the FLAME shape parameter, which varies from person to person, is embedded to a d -dimensional feature vector via the shape embedding layer. As for the input audio, we build an audio encoder using the structure of a SOTA speech model, wav2vec 2.0 [2] followed by a linear projection layer to project the output audio feature to the d dimension following [12, 53], and initialize our audio encoder using the pre-trained wav2vec 2.0 weights. Since the number of tokens of remains unchanged across multiple transformer layers, we add two additional learnable tokens $[\mu]$ and $[\sigma]$ to extract the distribution parameters μ and σ inspired by [10, 39]. After these steps, all feature dimensions are unified to a d -dimensional format. We add shape embedding to the projected motion sequence, and then feed them together with the learnable tokens into a transformer decoder [49] after applying a periodic positional encoding (PPE) [12] to all the input tokens. At the same time, the audio feature is fed into the transformer decoder through cross-attention layers with a diagonal attention mask to align the audio with facial motion sequence. Please refer to the Sup. Mat. for more details. Finally, the first two tokens of the transformer outputs are picked out as the distribution parameters μ and σ .

Transformer-based VAE decoder. Given T latent vectors $\{z, \dots, z\}$, together with shape parameter and audio, the VAE decoder generates a T -frames 3D facial motion sequence according to the input audio. Concretely, the shape parameter and audio are embedded to the same way as in the VAE encoder, and PPE [12] is applied to the shape embedding and T latent vectors. Then, the output of PPE is fed into another transformer decoder together with the audio feature through cross-attention layers similar to the VAE encoder. The transformer outputs without the first token is finally fed to a linear projection layer to get the generated 3D facial motion $\hat{M}_{1:T} = \{\hat{m}_1, \dots, \hat{m}_T\}$.

Training and inference. We train the VAE-based 3D facial animation module using the audio, shape parameter, and facial motion pairs in our SingingHead Dataset. We use the loss function $\mathcal{L} = \lambda_r \mathcal{L}_{re} + \lambda_v \mathcal{L}_{vel} + \lambda_k \mathcal{L}_{kl}$ to train our model, where \mathcal{L}_{re} , \mathcal{L}_{vel} , \mathcal{L}_{kl} stands for reconstruction loss, velocity loss and KL loss, respectively. Specifically, reconstruction loss measures the distance between the generated facial motion $\hat{M}_{1:T}$ and the ground truth facial motion $M_{1:T}$, which is written as:

$$\mathcal{L}_{re} = \|\hat{M}_{1:T} - M_{1:T}\|_2^2. \quad (1)$$

Velocity loss measures the velocity difference between $\hat{M}_{1:T}$ and $M_{1:T}$, which is written as:

$$\mathcal{L}_{vel} = \|(\hat{M}_{2:T} - \hat{M}_{1:T-1}) - (M_{2:T} - M_{1:T-1})\|_2^2. \quad (2)$$

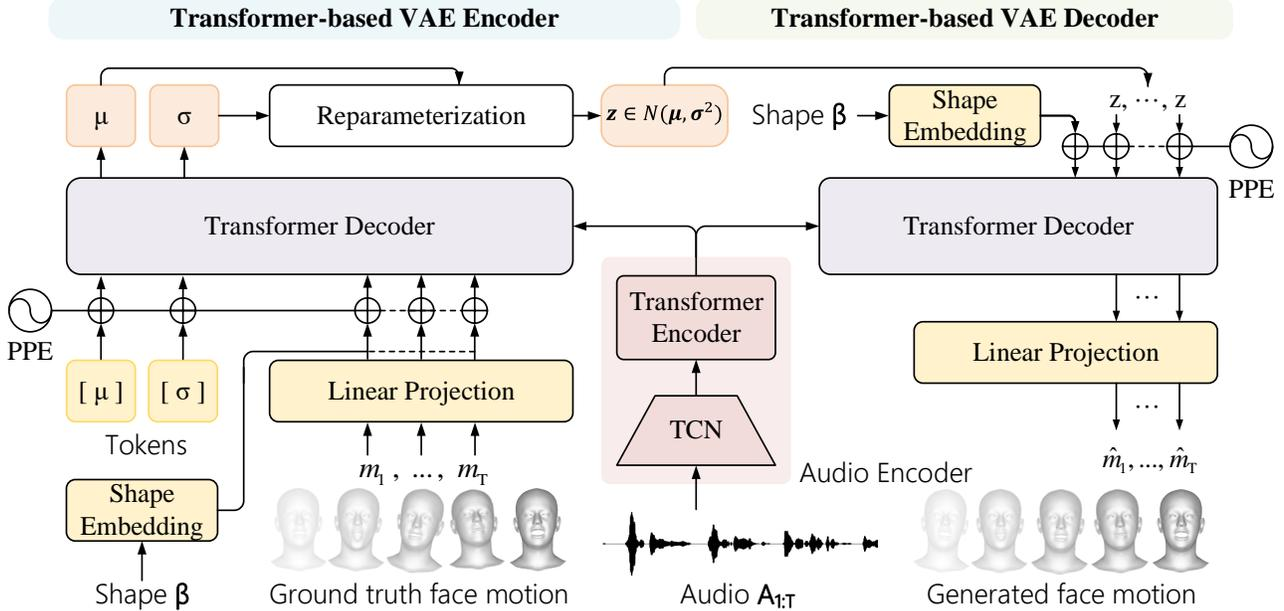


Figure 4. **VAE-based 3D facial animation.** Given the 3D facial motion sequence $\{m_1, \dots, m_T\}$, FLAME shape parameter β and singing audio $A_{1:T}$, the transformer-based VAE encoder outputs the distribution parameters μ and σ . By sampling from the distribution, latent vector z is obtained and fed into the transformer-based VAE decoder together with the shape parameter and input audio, and output the generated facial motion sequence $\{\hat{m}_1, \dots, \hat{m}_T\}$. During inference time, we can generate diverse facial motion sequences according to the input audio and shape parameter by sampling the learned distribution via the VAE decoder.

KL loss \mathcal{L}_{kl} aims at regularizing the latent distribution to a standard Gaussian distribution.

During inference time, only the VAE decoder is used. Concretely, given audio, FLAME shape parameter, and the latent vector z randomly sampled from Gaussian distribution, our VAE decoder can generate realistic and accurate 3D singing facial motion synchronized with the input audio. Moreover, our model can generate diverse facial motions with the different sampling results of z .

4.2. Face Renderer

Take the FLAME depth image sequence and a reference image as input, our face renderer can render it to a portrait singing video with the same identity as the reference image. Specifically, the face renderer is actually a generator constructed based on a U-Net structure with skip connections following [30, 33]. Inspired by [30], temporally positional embedding (TPE) is concatenated with the input depth image sequence and reference image and fed into the generator to improve temporal stabilization. The generator is trained together with a PatchGAN [19] based discriminator through generative adversarial training strategy and multiple losses including GAN loss, photo loss, perceptual loss, and feature matching loss similar to [30].

5. Experiments

5.1. Experimental Setup

Implementation details. We train the proposed UniSinger framework on our SingingHead dataset. Specifically, we cut the sequences in the dataset into equal-length 8s segments, and delete the cropped segments less than 8s in length, which leads to a set of data containing 12196 sequences. Then, the dataset is split into training, validation, and test sets with a ratio of 80% : 5% : 15%. We use all the 9758 sequences in the training set to train the VAE-based 3D facial animation module, and test it on the whole test set which contains 1829 sequences. The training process takes about 9 hours on 4 NVIDIA 3090 GPUs. As for the face renderer, we train a separate network for each person similar to [16, 30, 56]. We select 10 identities for evaluation. For each identity, the training of the face renderer takes about 10 hours on a single NVIDIA 3090 GPU.

Evaluation metrics. We evaluate the 3D singing head animation and 2D singing portrait animation respectively using the following metrics. For 3D singing head animation, we define three metrics to measure the accuracy and variety of the generated 3D facial motion:

- **Minimum distance (MinDist)**, *i.e.*, the minimum value of the distances between multiple generated facial motions and the ground truth, which is computed as




Figure 5. **Qualitative comparison with 3D facial animation methods.** We show the generated facial motion sequences according to two input audios. UniSinger can generate more accurate and natural sequences compared with the other two methods.

$\min_{M \in X} \|\hat{M} - M\|_2^2$, where $X = \{M_1, \dots, M_n\}$ includes all the generated faces and n is the sampling number.

- **Mean distance (MeanDist)**, *i.e.*, the average of the distances between multiple generated facial motions and the ground truth, computed as $\frac{1}{n} \sum_{i=1}^n \|\hat{M}_i - M_i\|_2^2$.
- **Average Pairwise Distance (APD)**. Inspired by yuan2020dlow, we use the average L2 distance between all pairs from the generated n samples of facial motions to measure the diversity within samples, which is computed as $\frac{1}{n(n-1)} \sum_{i=1}^n \sum_{j \neq i}^n \|M_i - M_j\|_2^2$.

For 2D singing portrait animation, we evaluate the quality of the generated video and whether the facial movements are synchronized with the input audio. We use Fréchet Inception Distance (FID) [37, 43] and SSIM [52] to evaluate the quality of the generated video frames. As for the correctness of the generated video, we use landmark distance (LMD) [6] of the mouth region between the generated and the ground truth video frames to evaluate whether the mouth is animated correctly according to the input audio.

5.2. Compare with 3D Facial Animation Methods

Our Unisinger framework can achieve audio-driven 3D facial animation through the VAE-based 3D facial animation module as shown in Fig. 4. To demonstrate the superiority of the 3D facial animation module of UniSinger, we compare it with two SOTA 3D facial animation methods: FaceFormer [12] and CodeTalker [53]. Note that all the methods are trained on the SingingHead training set and tested on the whole SingingHead testing set using its 3D facial motion data. The qualitative results and qualitative results are

Method	MinDist ↓	MeanDist ↓	APD ↑
FaceFormer [12]	4.064	4.064	-
CodeTalker [53]	6.876	6.876	-
Ours (n=1)	2.859	2.859	-
Ours (n=10)	2.677	2.862	10.366
Ours (n=30)	2.640	2.860	10.369

Table 2. **Comparison with 3D facial animation methods.** We report the minimum distance, mean distance, and average pairwise distance of the generated 3D facial motion on the SingingHead testing set. Note that only the generation results with diverse samples have the APD value.

shown in Fig. 5 and Tab. 2 respectively. We can see that our method achieves significantly lower MinDist and MeanDist, which shows its powerful ability to generate accurate and synchronized 3D facial motions according to the input audio, which can also be seen from Fig. 5. Specifically, our method can generate more accurate facial movements especially in the mouth region, while other methods can hardly model the facial motions and tend to produce static results or meaningless shaking.

Furthermore, previous methods model the audio-driven 3D facial animation as a deterministic regression task, which can only generate one results given a input audio. In contrast, our method models it as a generation task, which can generate diverse facial motions according to one input audio. We generate n samples of result for each testing audio by sampling the latent gaussian distribution of our model for n times, and report the evaluation results under




Figure 6. **Qualitative comparison with 2D talking head methods.** Our method can generate singing videos with higher quality and accuracy in terms of facial movements especially in the mouth region, identity preservation, and video quality.

1, 10, 30 samples. The outstanding performance of our method on the average pairwise distance (APD) illustrates the diversity of 3D facial motion generated by our method.

5.3. Compare with 2D Talking Head Methods

In addition to 3D facial motion generation, our framework UniSinger can also render the generated 3D facial motion to 2D singing video given an additional reference image. The whole process is to take audio and a reference image as input and synthesize a singing portrait video, which consists of the 2D talking head task. Therefore, we evaluate our method by comparing it to several SOTA 2D talking head methods [51, 58, 60].

To prove the necessity of a singing-specific dataset in the task of singing head animation, we need to show that talking head methods trained on a large-scale talking head dataset can not generalize well to the singing scenario. For this purpose, we select two typical talking head methods: PC-AVS [60] and SadTalker [58], and use their pre-trained models which are trained on large-scale talking head videos to directly make inferences on our SingingHead test set. We show the qualitative results and quantitative results in Fig. 6 and Tab. 3 respectively. We can see that our method achieves the best performance on accuracy and amplitude of facial movements, especially on the mouth region, which demonstrates the importance and necessity of a singing-specific dataset in singing head animation. Moreover, we choose an additional one-shot talking head generation method Au-

Method	LMD ↓	FID ↓	SSIM ↑
PC-AVS [60]	7.372	114.7	0.580
Audio2Head [51]	5.353	51.13	0.681
SadTalker [58]	5.895	19.54	0.727
Ours	3.996	13.33	0.717

Table 3. **Comparison with 2D talking head methods.** We report the landmark distance of the mouth region, FID, and SSIM of the generated singing videos of the selected 10 identities.

dio2Head [51] to show the superiority of our approach itself. As shown in Fig. 6 and Tab. 3, our method achieves promising performance on the accuracy and quality of the generated portrait singing video.

6. Conclusion

In this paper, we focus on the task of singing head animation, and collect the first large-scale high-quality 4D facial animation dataset specialized for singing, named **SingingHead**. This dataset contains more than 27 hours’ synchronized portrait video, 3D facial motion sequence, singing audio, and background music from 76 subjects. Along with the dataset, we propose a unified framework called **UniSinger** to solve both the 3D and 2D singing head animation tasks. Compared with SOTA methods, our framework achieves superior performance on both 3D singing facial motion generation and 2D singing portrait video synthesizing.

References

- [1] Agisoft. 2023. metashape. <https://www.agisoft.com/>. 4
- [2] Alexei Baevski, Yuhao Zhou, Abdelrahman Mohamed, and Michael Auli. wav2vec 2.0: A framework for self-supervised learning of speech representations. *Advances in neural information processing systems*, 33:12449–12460, 2020. 5
- [3] Chen Cao, Tomas Simon, Jin Kyu Kim, Gabe Schwartz, Michael Zollhoefer, Shun-Suke Saito, Stephen Lombardi, Shih-En Wei, Danielle Belko, Shoou-I Yu, et al. Authentic volumetric avatars from a phone scan. *ACM Transactions on Graphics (TOG)*, 41(4):1–19, 2022. 2
- [4] Houwei Cao, David G Cooper, Michael K Keutmann, Ruben C Gur, Ani Nenkova, and Ragini Verma. Crema-d: Crowd-sourced emotional multimodal actors dataset. *IEEE transactions on affective computing*, 5(4):377–390, 2014. 3
- [5] Yong Cao, Wen C Tien, Petros Faloutsos, and Frédéric Pighin. Expressive speech-driven facial animation. *ACM Transactions on Graphics (TOG)*, 24(4):1283–1302, 2005. 2
- [6] Lele Chen, Zhiheng Li, Ross K Maddox, Zhiyao Duan, and Chenliang Xu. Lip movements generation at a glance. In *Proceedings of the European conference on computer vision (ECCV)*, pages 520–535, 2018. 7
- [7] Joon Son Chung and Andrew Zisserman. Out of time: Automated lip sync in the wild. In *Computer Vision - ACCV 2016 Workshops - ACCV 2016 International Workshops, Taipei, Taiwan, November 20-24, 2016, Revised Selected Papers, Part II*, pages 251–263, 2016. 3
- [8] Daniel Cudeiro, Timo Bolkart, Cassidy Laidlaw, Anurag Ranjan, and Michael J Black. Capture, learning, and synthesis of 3d speaking styles. In *Proceedings of the IEEE/CVF Conference on Computer Vision and Pattern Recognition*, pages 10101–10111, 2019. 1, 2, 3
- [9] Radek Daněček, Michael J Black, and Timo Bolkart. Emoca: Emotion driven monocular face capture and animation. In *Proceedings of the IEEE/CVF Conference on Computer Vision and Pattern Recognition*, pages 20311–20322, 2022. 4, 5
- [10] Alexey Dosovitskiy, Lucas Beyer, Alexander Kolesnikov, Dirk Weissenborn, Xiaohua Zhai, Thomas Unterthiner, Mostafa Dehghani, Matthias Minderer, Georg Heigold, Sylvain Gelly, et al. An image is worth 16x16 words: Transformers for image recognition at scale. *arXiv preprint arXiv:2010.11929*, 2020. 5
- [11] Pif Edwards, Chris Landreth, Eugene Fiume, and Karan Singh. Jali: an animator-centric viseme model for expressive lip synchronization. *ACM Transactions on graphics (TOG)*, 35(4):1–11, 2016. 3
- [12] Yingruo Fan, Zhaojiang Lin, Jun Saito, Wenping Wang, and Taku Komura. Faceformer: Speech-driven 3d facial animation with transformers. In *Proceedings of the IEEE/CVF Conference on Computer Vision and Pattern Recognition*, pages 18770–18780, 2022. 1, 2, 3, 5, 7
- [13] Gabriele Fanelli, Juergen Gall, Harald Romsdorfer, Thibaut Weise, and Luc Van Gool. A 3-d audio-visual corpus of affective communication. *IEEE Transactions on Multimedia*, 12(6):591–598, 2010. 1, 3
- [14] Yao Feng, Haiwen Feng, Michael J. Black, and Timo Bolkart. Learning an animatable detailed 3D face model from in-the-wild images. *ACM Transactions on Graphics (ToG), Proc. SIGGRAPH*, 40(8), 2021. 4
- [15] Panagiotis P. Filntisis, George Retsinas, Foivos Paraperas-Papantoniou, Athanasios Katsamanis, Anastasios Roussos, and Petros Maragos. Visual speech-aware perceptual 3d facial expression reconstruction from videos. *arXiv preprint arXiv:2207.11094*, 2022. 4
- [16] Yudong Guo, Keyu Chen, Sen Liang, Yong-Jin Liu, Hujun Bao, and Juyong Zhang. Ad-nerf: Audio driven neural radiance fields for talking head synthesis. In *Proceedings of the IEEE/CVF International Conference on Computer Vision*, pages 5784–5794, 2021. 3, 6
- [17] Jonathan Ho, Ajay Jain, and Pieter Abbeel. Denoising diffusion probabilistic models. *Advances in neural information processing systems*, 33:6840–6851, 2020. 3
- [18] Yang Hong, Bo Peng, Haiyao Xiao, Ligang Liu, and Juyong Zhang. Headnerf: A real-time nerf-based parametric head model. In *Proceedings of the IEEE/CVF Conference on Computer Vision and Pattern Recognition*, pages 20374–20384, 2022. 2
- [19] Phillip Isola, Jun-Yan Zhu, Tinghui Zhou, and Alexei A Efros. Image-to-image translation with conditional adversarial networks. In *Proceedings of the IEEE conference on computer vision and pattern recognition*, pages 1125–1134, 2017. 6
- [20] Shohei Iwase, Takuya Kato, Shugo Yamaguchi, Tsuchiya Yukitaka, and Shigeo Morishima. Song2face: Synthesizing singing facial animation from audio. In *SIGGRAPH Asia 2020 Technical Communications*, pages 1–4. 2020. 2, 4
- [21] Philip Jackson and SJUoSG Haq. Surrey audio-visual expressed emotion (savee) database. *University of Surrey: Guildford, UK*, 2014. 3
- [22] Amin Jourabloo, Fernando De la Torre, Jason Saragih, Shih-En Wei, Stephen Lombardi, Te-Li Wang, Danielle Belko, Autumn Trimble, and Hernan Badino. Robust egocentric photo-realistic facial expression transfer for virtual reality. In *Proceedings of the IEEE/CVF conference on computer vision and pattern recognition*, pages 20323–20332, 2022. 3
- [23] Tero Karras, Timo Aila, Samuli Laine, Antti Herva, and Jaakko Lehtinen. Audio-driven facial animation by joint end-to-end learning of pose and emotion. *ACM Transactions on Graphics (TOG)*, 36(4):1–12, 2017. 2
- [24] Davis E King. Dlib-ml: A machine learning toolkit. *The Journal of Machine Learning Research*, 10:1755–1758, 2009. 4
- [25] Diederik P Kingma and Max Welling. Auto-encoding variational bayes. *arXiv preprint arXiv:1312.6114*, 2013. 2, 5
- [26] Avisek Lahiri, Vivek Kwatra, Christian Frueh, John Lewis, and Chris Bregler. Lipsync3d: Data-efficient learning of personalized 3d talking faces from video using pose and lighting normalization. In *Proceedings of the IEEE/CVF conference on computer vision and pattern recognition*, pages 2755–2764, 2021. 3

- [27] Tianye Li, Timo Bolkart, Michael J Black, Hao Li, and Javier Romero. Learning a model of facial shape and expression from 4d scans. *ACM Trans. Graph.*, 36(6):194–1, 2017. [2](#), [3](#), [4](#), [5](#)
- [28] Pengfei Liu, Wenjin Deng, Hengda Li, Jintai Wang, Yinglin Zheng, Yiwei Ding, Xiaohu Guo, and Ming Zeng. Music-face: Music-driven expressive singing face synthesis. *arXiv preprint arXiv:2303.14044*, 2023. [2](#), [4](#)
- [29] Xian Liu, Yinghao Xu, Qianyi Wu, Hang Zhou, Wayne Wu, and Bolei Zhou. Semantic-aware implicit neural audio-driven video portrait generation. In *European Conference on Computer Vision*, pages 106–125. Springer, 2022. [3](#)
- [30] Yunfei Liu, Lijian Lin, Fei Yu, Changyin Zhou, and Yu Li. Moda: Mapping-once audio-driven portrait animation with dual attentions. In *Proceedings of the IEEE/CVF International Conference on Computer Vision*, pages 23020–23029, 2023. [1](#), [2](#), [3](#), [6](#)
- [31] Steven R Livingstone and Frank A Russo. The ryerson audio-visual database of emotional speech and song (ravdess): A dynamic, multimodal set of facial and vocal expressions in north american english. *PLoS one*, 13(5): e0196391, 2018. [3](#)
- [32] Stephen Lombardi, Tomas Simon, Gabriel Schwartz, Michael Zollhoefer, Yaser Sheikh, and Jason Saragih. Mixture of volumetric primitives for efficient neural rendering. *ACM Transactions on Graphics (ToG)*, 40(4):1–13, 2021. [3](#)
- [33] Yuanxun Lu, Jinxiang Chai, and Xun Cao. Live speech portraits: real-time photorealistic talking-head animation. *ACM Transactions on Graphics (TOG)*, 40(6):1–17, 2021. [6](#)
- [34] Shugao Ma, Tomas Simon, Jason Saragih, Dawei Wang, Yuecheng Li, Fernando De La Torre, and Yaser Sheikh. Pixel codec avatars. In *Proceedings of the IEEE/CVF Conference on Computer Vision and Pattern Recognition*, pages 64–73, 2021. [3](#)
- [35] Ben Mildenhall, Pratul P Srinivasan, Matthew Tancik, Jonathan T Barron, Ravi Ramamoorthi, and Ren Ng. Nerf: Representing scenes as neural radiance fields for view synthesis. *Communications of the ACM*, 65(1):99–106, 2021. [3](#)
- [36] Arsha Nagrani, Joon Son Chung, and Andrew Zisserman. Voxceleb: a large-scale speaker identification dataset. *arXiv preprint arXiv:1706.08612*, 2017. [1](#), [3](#)
- [37] Gaurav Parmar, Richard Zhang, and Jun-Yan Zhu. On aliased resizing and surprising subtleties in gan evaluation. In *CVPR*, 2022. [7](#)
- [38] Ziqiao Peng, Haoyu Wu, Zhenbo Song, Hao Xu, Xiangyu Zhu, Jun He, Hongyan Liu, and Zhaoxin Fan. Emotalk: Speech-driven emotional disentanglement for 3d face animation. In *Proceedings of the IEEE/CVF International Conference on Computer Vision*, pages 20687–20697, 2023. [2](#), [3](#)
- [39] Mathis Petrovich, Michael J Black, and Gül Varol. Action-conditioned 3d human motion synthesis with transformer vae. In *Proceedings of the IEEE/CVF International Conference on Computer Vision*, pages 10985–10995, 2021. [2](#), [5](#)
- [40] KR Prajwal, Rudrabha Mukhopadhyay, Vinay P Namboodiri, and CV Jawahar. A lip sync expert is all you need for speech to lip generation in the wild. In *Proceedings of the 28th ACM international conference on multimedia*, pages 484–492, 2020. [2](#), [3](#)
- [41] Yuda Qiu, Xiaojie Xu, Lingteng Qiu, Yan Pan, Yushuang Wu, Weikai Chen, and Xiaoguang Han. 3dcaricshop: A dataset and a baseline method for single-view 3d caricature face reconstruction. In *Proceedings of the IEEE/CVF Conference on Computer Vision and Pattern Recognition*, pages 10236–10245, 2021. [3](#)
- [42] Alexander Richard, Michael Zollhöfer, Yandong Wen, Fernando De la Torre, and Yaser Sheikh. Meshtalk: 3d face animation from speech using cross-modality disentanglement. In *Proceedings of the IEEE/CVF International Conference on Computer Vision*, pages 1173–1182, 2021. [2](#), [3](#)
- [43] Maximilian Seitzer. pytorch-fid: FID Score for PyTorch. <https://github.com/mseitzer/pytorch-fid>, 2020. Version 0.3.0. [7](#)
- [44] Shuai Shen, Wenliang Zhao, Zibin Meng, Wanhua Li, Zheng Zhu, Jie Zhou, and Jiwen Lu. Diftalk: Crafting diffusion models for generalized audio-driven portraits animation. In *Proceedings of the IEEE/CVF Conference on Computer Vision and Pattern Recognition*, pages 1982–1991, 2023. [2](#), [3](#)
- [45] Kihyuk Sohn, Honglak Lee, and Xinchen Yan. Learning structured output representation using deep conditional generative models. *Advances in neural information processing systems*, 28, 2015. [5](#)
- [46] Joon Son Chung, Andrew Senior, Oriol Vinyals, and Andrew Zisserman. Lip reading sentences in the wild. In *Proceedings of the IEEE conference on computer vision and pattern recognition*, pages 6447–6456, 2017. [3](#)
- [47] Michal Stypulkowski, Konstantinos Vougioukas, Sen He, Maciej Zieba, Stavros Petridis, and Maja Pantic. Diffused heads: Diffusion models beat gans on talking-face generation. *arXiv preprint arXiv:2301.03396*, 2023. [3](#)
- [48] Sarah Taylor, Taehwan Kim, Yisong Yue, Moshe Mahler, James Krahe, Anastasio Garcia Rodriguez, Jessica Hodgins, and Iain Matthews. A deep learning approach for generalized speech animation. *ACM Transactions On Graphics (TOG)*, 36(4):1–11, 2017. [2](#)
- [49] Ashish Vaswani, Noam Shazeer, Niki Parmar, Jakob Uszkoreit, Llion Jones, Aidan N Gomez, Łukasz Kaiser, and Illia Polosukhin. Attention is all you need. *Advances in neural information processing systems*, 30, 2017. [2](#), [3](#), [5](#)
- [50] Kaisiyuan Wang, Qianyi Wu, Linsen Song, Zhuoqian Yang, Wayne Wu, Chen Qian, Ran He, Yu Qiao, and Chen Change Loy. Mead: A large-scale audio-visual dataset for emotional talking-face generation. In *European Conference on Computer Vision*, pages 700–717. Springer, 2020. [1](#), [2](#), [3](#)
- [51] Suzhen Wang, Lincheng Li, Yu Ding, Changjie Fan, and Xin Yu. Audio2head: Audio-driven one-shot talking-head generation with natural head motion. *arXiv preprint arXiv:2107.09293*, 2021. [8](#)
- [52] Zhou Wang, Alan C Bovik, Hamid R Sheikh, and Eero P Simoncelli. Image quality assessment: from error visibility to structural similarity. *IEEE transactions on image processing*, 13(4):600–612, 2004. [7](#)

- [53] Jinbo Xing, Menghan Xia, Yuechen Zhang, Xiaodong Cun, Jue Wang, and Tien-Tsin Wong. Codetalker: Speech-driven 3d facial animation with discrete motion prior. In *Proceedings of the IEEE/CVF Conference on Computer Vision and Pattern Recognition*, pages 12780–12790, 2023. [1](#), [2](#), [3](#), [5](#), [7](#)
- [54] Yuelang Xu, Hongwen Zhang, Lizhen Wang, Xiao Chen Zhao, Han Huang, Guojun Qi, and Yebin Liu. Latentavatar: Learning latent expression code for expressive neural head avatar. *arXiv preprint arXiv:2305.01190*, 2023. [3](#)
- [55] Shunyu Yao, RuiZhe Zhong, Yichao Yan, Guangtao Zhai, and Xiaokang Yang. Dfa-nerf: Personalized talking head generation via disentangled face attributes neural rendering. *arXiv preprint arXiv:2201.00791*, 2022. [3](#)
- [56] Zhenhui Ye, Ziyue Jiang, Yi Ren, Jinglin Liu, JinZheng He, and Zhou Zhao. Geneface: Generalized and high-fidelity audio-driven 3d talking face synthesis. *arXiv preprint arXiv:2301.13430*, 2023. [2](#), [3](#), [6](#)
- [57] Kaipeng Zhang, Zhanpeng Zhang, Zhifeng Li, and Yu Qiao. Joint face detection and alignment using multitask cascaded convolutional networks. *IEEE signal processing letters*, 23(10):1499–1503, 2016. [4](#)
- [58] Wenxuan Zhang, Xiaodong Cun, Xuan Wang, Yong Zhang, Xi Shen, Yu Guo, Ying Shan, and Fei Wang. Sadtalker: Learning realistic 3d motion coefficients for stylized audio-driven single image talking face animation. In *Proceedings of the IEEE/CVF Conference on Computer Vision and Pattern Recognition*, pages 8652–8661, 2023. [1](#), [8](#)
- [59] Zhimeng Zhang, Lincheng Li, Yu Ding, and Changjie Fan. Flow-guided one-shot talking face generation with a high-resolution audio-visual dataset. In *Proceedings of the IEEE/CVF Conference on Computer Vision and Pattern Recognition*, pages 3661–3670, 2021. [1](#), [2](#), [3](#)
- [60] Hang Zhou, Yasheng Sun, Wayne Wu, Chen Change Loy, Xiaogang Wang, and Ziwei Liu. Pose-controllable talking face generation by implicitly modularized audio-visual representation. In *Proceedings of the IEEE/CVF conference on computer vision and pattern recognition*, pages 4176–4186, 2021. [2](#), [3](#), [8](#)
- [61] Yang Zhou, Zhan Xu, Chris Landreth, Evangelos Kalogerakis, Subhansu Maji, and Karan Singh. Visemenet: Audio-driven animator-centric speech animation. *ACM Transactions on Graphics (TOG)*, 37(4):1–10, 2018. [2](#)
- [62] Yang Zhou, Xintong Han, Eli Shechtman, Jose Echevarria, Evangelos Kalogerakis, and Dingzeyu Li. Makeltalk: speaker-aware talking-head animation. *ACM Transactions On Graphics (TOG)*, 39(6):1–15, 2020. [2](#), [3](#)
- [63] Hao Zhu, Huaibo Huang, Yi Li, Aihua Zheng, and Ran He. Arbitrary talking face generation via attentional audio-visual coherence learning. *arXiv preprint arXiv:1812.06589*, 2018. [3](#)