Analyzing the Impact of Fake News on the Anticipated Outcome of the 2024 Election Ahead of Time

Shaina Raza*

Mizanur Rahman[†]

Shardul Ghuge[‡]

January 9, 2024

Abstract

Despite increasing awareness and research around fake news, there is still a significant need for datasets that specifically target racial slurs and biases within North American political speeches. This is particulary important in the context of upcoming North American elections. This study introduces a comprehensive dataset that illuminates these critical aspects of misinformation. To develop this fake news dataset, we scraped and built a corpus of 40,000 news articles about political discourses in North America. A portion of this dataset (4000) was then carefully annotated, using a blend of advanced language models and human verification methods. We have made both these datasets openly available to the research community and have conducted benchmarking on the annotated data to demonstrate its utility. We release the best-performing language model along with data. We encourage researchers and developers to make use of this dataset and contribute to this ongoing initiative.

1 Introduction

The term "fake news" denotes misinformation or disinformation, which often disguises as legitimate news[14, 23]. The fake news content often spread swiftly through social media and other online platforms and leads to negative consequences in the real world. The implications of fake news are far-reaching, impacting public opinion, influencing policy decisions, and potentially altering the course of democratic processes [24].

Fake news has been a factor in many events such as elections, where it has been known to influence voter perceptions and decisions [22]. A prominent

^{*}Vector Institute for Artificial Intelligence, Toronto, ON, Canada. Email: shaina.raza@vectorinstitute.ai, ORCID: 0000-0003-1061-5845

[†]Royal Bank of Canada, Toronto, ON, Canada. Email: mizanur.york@gmail.com

[‡]Vector Institute for Artificial Intelligence, Toronto, ON, Canada. Email: shardul-ghuge07@gmail.com, ORCID: 0000-0001-0728-0733

example is the 2016 United States presidential election, which saw an influx of false stories potentially affecting the electorate's views [4]. Similar instances have been observed in US Elections 2020 [20], where fabricated news has been employed to sway voter opinion and impacted the outcomes.

Artificial Intelligence (AI) and Natural Language Processing (NLP) are crucial in countering fake news by analyzing and detecting misinformation [21] in bulk of news. The machine learning algorithms (ML) can easily sift through vast data to identify fake news patterns [22]. NLP can also analyzes text for authenticity, bias, and source credibility [23]. The incorporation of these advanced methods into news media portals has the potential to cultivate a truth-centric information ecosystem [15].

In preparation for the *upcoming 2024 elections in North America*, including the US presidential and Canadian federal elections, it is important to construct a targeted dataset specifically focused on fake news. This dataset will fill a significant void by capturing the evolving tactics of contemporary misinformation and digital media trends, which have developed since previous elections. Our goal with this work is to safeguard democratic integrity and promotes well-informed public discourse.

Previous Works "Fake news" encompasses various forms of misleading information, including misinformation, clickbait, and disinformation [4, 23]. Advances in ML and DL have led to significant progress in fake news detection, with a range of datasets [27, 7, 10, 3, 25, 1, 2] developed for this purpose. These datasets, however, face challenges such as 'concept drift' or 'data drift', where the nature of misinformation changes over time, especially during events like elections.

Most existing datasets focus on sentence-level fake news detection [5, 11, 12, 19, 26]. However, what is missing is identifying specific linguistic indicators of fake news. Also, most of these datasets are typically annotated by either crowd-sourced workers (non-experts) or domain experts. Recent advancements in large language models (LLMs) [6, 28] have enhanced data annotation accuracy[8], where the LLM annotate data and experts can review that. Our study is inspired by the effectiveness and accuracy of a hybrid approach combining LLMs with expert input, as evidenced in the recent works [13, 9].

Our Contributions In this work, we present a fake news dataset centered around political discourse. Our specific contributions are:

(1) We have created a comprehensive dataset focused on racial slurs and biases in North American political speeches. This dataset was compiled from May to October 2023, using a systematic approach to categorize and extract news articles. These articles, selected using keywords such as 'race, politics, religion, and gender,' emphasize societal issues. The dataset not only provides text from these articles but also identifies instances of fake news through specific words and phrases and aspects, illustrating the spread of disinformation and misinformation.

(2) The dataset encompasses approximately 40,000 news articles, with 4,000 of them being thoroughly annotated. This annotation was accomplished using OpenAI's API [18], with added human verification to ensure data quality and reliability.

(3) These datasets are made publicly available, inviting both use and contributions from the research community. They can be accessed at:

Fake News Elections 2024 Dataset: fake_news_2024.

Annotated Fake News Elections Dataset: annotated_fake_news

2 Dataset Construction

Data Extraction and Keywords: In developing our dataset, we aimed to capture a wide array of news articles addressing racial slurs and biases in North American political speeches. Utilizing the 'feedparser' [17] and 'news-paper.Article' API [16], we extracted essential information from each article, including the text (snippets), publication date, news outlet, and source URL.

Keywords: Our dataset employs a strategically diverse set of keywords, covering a broad spectrum of themes. This includes political and economic terms (like immigration reform, tax legislation), social and cultural dimensions (such as gender equality), environmental and scientific topics (renewable energy, climate change), global affairs (Brexit, United Nations), historical references (the Civil Rights Movement, the Cold War), and emerging social issues (cryptocurrency regulation, data privacy).

Overview of Data Collection and Annotation Process: The overview of data collection and annotation process is given in Table 1

Dataset Schema: The dataset has following fields, shown in Table 2:

Aspect	Description			
Time Frame	Data collection covered a six-month period, from			
	May to October 2023, to capture temporal varia-			
	tions.			
Inclusion Criteria	Articles with relevant keywords, published within			
	the study period, and fully accessible.			
Exclusion Criteria	Articles with incomplete text, non-English con-			
	tent (focusing on North American discourse), and			
	redundant articles.			
Total Articles Scraped	40,000 articles collected.			
Articles Chosen for Annotation	4,000 articles chosen for in-depth annotation, rep-			
	resenting a wide topic range.			
Annotation Method	Combination of OpenAI's GPT-Turbo-3.5 API for			
	initial AI-driven annotations and expert human			
	verification for refinement.			

Table 1: Overview of Data Collection and Annotation Process

Field	Description
text	Main content of the news or article, conveying the
	core story.
source	URL or original source of the news, crucial for source
	validation.
$date_published$	Publication date of the news article, offering tempo-
	ral context.
$keyword_category$	Categorization based on associated keywords for the-
	matic analysis.
outlet	Name of the publishing news outlet, indicating po-
	tential biases.

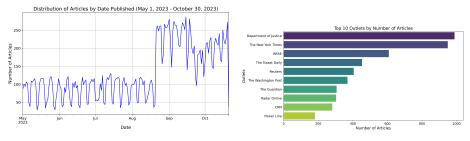
Table 2: Main Dataset Fields

The labelled dataset comprises the following fields, shown in Table 1:

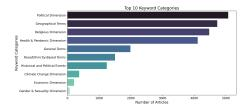
Field	Description			
dimension	Indicates the dimension of fake news (e.g., political,			
	social).			
aspect	Captures specific news aspects (may contain NaN			
	values for missing data).			
fake_phrases	Identifies fake phrases in the text for textual analysis.			
$debias_text$	Modified text with removed/altered fake phrases for			
	debiased view.			
label_fake	Binary indicator for news authenticity (fake or real).			

Table 3: Annotated Dataset Fields


3 Data Analysis



(a) Distribution of Articles from May to (b) Top 10 News Outlets by Article Count October 2023

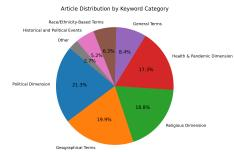


(c) Top 10 Keyword Categories in News Articles





(d) Word Cloud of the Most Frequent Terms in Articles



(e) Heatmap of Article Publication by Day (f) Pie Chart of Article Distribution by of the Week and Month Keyword Category

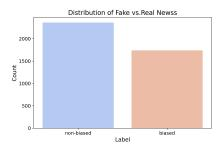
Figure 1: Data Analysis Visualizations

We conducted a comprehensive data analysis of collected news articles, as depicted in Figure 1. We observe the distribution of articles over time in Figure 1a that reveals a notable increase in articles related to the elections during the later months, particularly in September and October. This trend suggests heightened media attention as the election date approaches.

Upon examining the prominence of news outlets in terms of article count, as shown in Figure 1b, we identified the Department of Justice and The New York Times among the most prolific publishers. This comparison sheds light on which outlets were most actively covering the election. The analysis of keyword categories, detailed in Figure 1c, highlights the focus on political and geographic keywords within the articles. This aspect underscores the thematic orientation of the news content during the election period.

The word cloud in Figure 1d visually represents the most frequent terms in the dataset, with words like 'people', 'United States', and 'New York politics' being particularly prominent. This visualization shows insights into the recurring themes and focal points in the news coverage. The heatmap (Figure 1e) reveals a higher concentration of article publications on weekdays, with particularly elevated activity on Tuesdays and Thursdays. The pie chart (Figure 1f) demonstrates that political news constitutes the largest segment of coverage. it shows for over 40% of all articles, highlighting the media's strong focus on political topics during this period.

We show distribution of Fake vs. Real News in Figure 2, and also see in Figure 3 that average word count for fake news is around 160 words, while for real news it's approximately 140 words. We also show the "Distribution of Sentiment Scores" (Figure 4) in the labelled, which is indicating a central tendency towards neutral sentiment with a slight positive skew. This may reflect a common trend in fake news [4], where sentiment can be ambiguous, hence fake news is often subtle and tricky to discern.



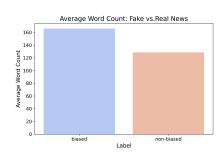


Figure 2: Fake vs. Real Labels

Figure 3: Average Word-Count:Fake vs. Real News

4 Benchmarking Classifier Performance

We provide a comparison of various state-of-the-art classifiers for fake news detection (binary task). This benchmarking is performed to identify the most effective model in terms of various performance metrics such as Accuracy, Precision, Recall, F1-Score, and AUC-ROC. The classifiers included in this benchmarking are DistilBERT, ALBERT, BERT, and RoBERTa. Each model is configured with a Learning Rate of 0.0001, Batch Size of 16, and utilizes AdamW as the Optimizer. Each model is initially set to train for 20 epochs. However, we also employ early stopping to prevent overfitting and to optimize performance dynamically. All models share common hyperparameters including Warm-up Steps

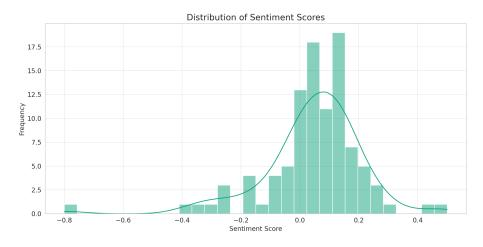


Figure 4: Distribution of Sentiment Scores in Fake News

of 1000, a Max Sequence Length of 512, Weight Decay set at 0.01, Dropout Rate of 0.1, and Gradient Clipping at 1.0.

Results: The performance of different classifiers are shown in Table 4.

Classifier	Accuracy	Precision	Recall	F1-Score	AUC-ROC
DistilBERT	0.81	0.80	0.81	0.80	0.87
ALBERT	0.80	0.78	0.85	0.81	0.87
BERT	0.85	0.82	0.83	0.82	0.86
RoBERTa	0.92	0.91	0.93	0.92	0.88

Table 4: Performance metrics of various classifiers

We observe that on average, RoBERTa outperforms the other models in all metrics. It shows particularly high scores in terms of Precision, Recall, and F1-Score. This suggests its high reliability and effectiveness in fake news detection tasks. BERT performs second-best in terms of overall performance that indicates its balanced performance in correctly classifying news items. ALBERT, while slightly comes behind BERT, shows decent Recall, which is an important factor for minimizing false negatives in news classification. DistilBERT, although the least performing in this comparison, still demonstrates adequate capability. It indicates that a distilled version can be used as an option where computational efficiency is a priority. Based on its best performance, we release the model weights of the RoBERTa fine-tuned model here newsmediabias/-fake_news_elections_classifier_roberta on Hugging Face.

5 Discussion and Conclusion

The fake news dataset presented in this study focuses on racial slurs and biases in North American political discourse. Advanced data extraction techniques were employed to include a wide range of news articles. These articles feature diverse keywords covering political, economic, social, cultural, and global themes. This variety ensures comprehensive coverage of crucial topics such as immigration reform, minorities rights, and environmental issues. Our data collection spanned from May to October 2023, capturing temporal variations. The collection comprised 40,000 articles, of which 4,000 were selected for detailed annotation. We utilized a combination of OpenAI's GPT-Turbo-3.5 API and expert human validation for this process. The dataset is structured with essential fields, including text, source, date published, and keyword categories.

Looking ahead, we plan to expand the dataset by adding more sources and extending the timeframe. This will ensure the dataset remains relevant, combat data and concept drifts and reflective of evolving discourse. Our future annotation efforts will integrate sophisticated AI models, such as newer LMs (e.g., LLamA2B or BARD), along with thorough human verification.

Beyond its current use, the dataset offers valuable insights for academic research and practical applications. Its creation addresses the pressing need for comprehensive resources in studying misinformation and media biases. The topics it covers are critical in today's socio-political landscape, making the dataset an invaluable tool for researchers and practitioners. It aids in navigating and understanding the complexities of modern media discourse.

Data Availability

The dataset used in this study is available for academic research. If you use this dataset, please cite this paper as a reference and contribute to the ongoing research efforts.

References

- Arabic fake news dataset (afnd), 2021. URL https://www.kaggle.com/ datasets/murtadhayaseen/arabic-fake-news-dataset-afnd.
- [2] News headlines dataset for sarcasm detection, 2021. URL https://www.kaggle.com/datasets/rmisra/ news-headlines-dataset-for-sarcasm-detection.
- [3] Covid-19 fake news, 2021. URL https://www.kaggle.com/datasets/ arashnic/covid19-fake-news.
- [4] Hunt Allcott and Matthew Gentzkow. Social media and fake news in the 2016 election. Journal of economic perspectives, 31(2):211–236, 2017.

- [5] Raveen Narendra Babu, Chung-Horng Lung, and Marzia Zaman. Performance evaluation of transformer-based nlp models on fake news detection datasets. In 2023 IEEE 47th Annual Computers, Software, and Applications Conference (COMPSAC), pages 316–321. IEEE, 2023.
- [6] Yupeng Chang, Xu Wang, Jindong Wang, Yuan Wu, Kaijie Zhu, Hao Chen, Linyi Yang, Xiaoyuan Yi, Cunxiang Wang, Yidong Wang, et al. A survey on evaluation of large language models. arXiv preprint arXiv:2307.03109, 2023.
- [7] Arianna D'Ulizia, Maria Chiara Caschera, Fernando Ferri, and Patrizia Grifoni. Repository of fake news detection datasets, 2021. URL https://data.4tu.nl/articles/dataset/Repository_of_fake_ news_detection_datasets/14151755/1.
- [8] Fabrizio Gilardi, Meysam Alizadeh, and Maël Kubli. Chatgpt outperforms crowd-workers for text-annotation tasks. arXiv preprint arXiv:2303.15056, 2023.
- [9] Akshay Goel, Almog Gueta, Omry Gilon, Chang Liu, Sofia Erell, Lan Huong Nguyen, Xiaohong Hao, Bolous Jaber, Shashir Reddy, Rupesh Kartha, et al. Llms accelerate annotation for medical information extraction. In *Machine Learning for Health (ML4H)*, pages 82–100. PMLR, 2023.
- [10] Hossain. Banfakenews, 2021. URL https://live. european-language-grid.eu/catalogue/corpus/4959.
- [11] Junaed Younus Khan, Md Tawkat Islam Khondaker, Sadia Afroz, Gias Uddin, and Anindya Iqbal. A benchmark study of machine learning models for online fake news detection. *Machine Learning with Applications*, 4: 100032, 2021.
- [12] Sachin Kumar, Rohan Asthana, Shashwat Upadhyay, Nidhi Upreti, and Mohammad Akbar. Fake news detection using deep learning models: A novel approach. *Transactions on Emerging Telecommunications Technolo*gies, 31(2):e3767, 2020.
- [13] Taja Kuzman, Igor Mozetic, and Nikola Ljubešic. Chatgpt: Beginning of an end of manual linguistic data annotation? use case of automatic genre identification. ArXiv, abs/2303.03953, 2023.
- [14] David MJ Lazer, Matthew A Baum, Yochai Benkler, Adam J Berinsky, Kelly M Greenhill, Filippo Menczer, Miriam J Metzger, Brendan Nyhan, Gordon Pennycook, David Rothschild, et al. The science of fake news. *Science*, 359(6380):1094–1096, 2018.
- [15] Sadiq Muhammed T and Saji K. Mathew. The disaster of misinformation: a review of research in social media. *International Journal* of Data Science and Analytics, 13(4):271–285, 2022. ISSN 2364-415X.

doi: 10.1007/s41060-022-00311-6. URL https://www.ncbi.nlm.nih.gov/pmc/articles/PMC8853081/.

- [16] Team newspaper. newspaper documentation. https://newspaper. readthedocs.io/en/latest/, Year the documentation was last updated. Accessed on Date you accessed the documentation.
- [17] Author(s) of feedparser. feedparser on pypi. https://pypi.org/project/ feedparser/, Year of the latest version. Accessed on Date you accessed the PyPI page.
- [18] OpenAI. Openai, 2024. URL https://openai.com/. Accessed: 2024-01-05.
- [19] Ray Oshikawa, Jing Qian, and William Yang Wang. A survey on natural language processing for fake news detection. arXiv preprint arXiv:1811.00770, 2018.
- [20] Gordon Pennycook and David G Rand. Examining false beliefs about voter fraud in the wake of the 2020 presidential election. The Harvard Kennedy School Misinformation Review, 2021.
- [21] Peng Qi, Juan Cao, Tianyun Yang, Junbo Guo, and Jintao Li. Exploiting multi-domain visual information for fake news detection. In 2019 IEEE international conference on data mining (ICDM), pages 518–527. IEEE, 2019.
- [22] Shaina Raza. Automatic fake news detection in political platforms-a transformer-based approach. In Proceedings of the 4th Workshop on Challenges and Applications of Automated Extraction of Socio-political Events from Text (CASE 2021), pages 68–78, 2021.
- [23] Shaina Raza and Chen Ding. Fake news detection based on news content and social contexts: a transformer-based approach. *International Journal* of Data Science and Analytics, 13(4):335–362, 2022.
- [24] Shaina Raza and Chen Ding. News recommender system: a review of recent progress, challenges, and opportunities. *Artificial Intelligence Review*, pages 1–52, 2022.
- [25] Kai Shu, Amy Sliva, Suhang Wang, Jiliang Tang, and Huan Liu. Fake news detection on social media: A data mining perspective. ACM SIGKDD Explorations Newsletter, 19(1):22–36, 2017.
- [26] Humberto Fernandes Villela, Fábio Corrêa, Jurema Suely de Araújo Nery Ribeiro, Air Rabelo, and Dárlinton Barbosa Feres Carvalho. Fake news detection: a systematic literature review of machine learning algorithms and datasets. *Journal on Interactive Systems*, 14(1):47–58, 2023.

- [27] Emine Yetim. Fake news detection datasets, 2021. URL https://www. kaggle.com/datasets/emineyetm/fake-news-detection-datasets.
- [28] Wayne Xin Zhao, Kun Zhou, Junyi Li, Tianyi Tang, Xiaolei Wang, Yupeng Hou, Yingqian Min, Beichen Zhang, Junjie Zhang, Zican Dong, et al. A survey of large language models. arXiv preprint arXiv:2303.18223, 2023.