Long-Tail Learning with Rebalanced Contrastive Loss

Charika De Alvis¹, Dishanika Denipitiyage¹, and Suranga Seneviratne¹

The University of Sydney, Australia {charika.weerasiriwardhane,dishanika.denipitiyage, suranga.seneveratne}@sydney.edu.au

Abstract. Integrating supervised contrastive loss to cross entropy-based classification has recently been proposed as a solution to address the long-tail learning problem. However, when the class imbalance ratio is high, it requires adjusting the supervised contrastive loss to support the tail classes, as the conventional contrastive learning is biased towards head classes by default. To this end, we present Rebalanced Contrastive Learning (RCL), an efficient means to increase the long tail classification accuracy by addressing three main aspects: 1. Feature space balancedness - Equal division of the feature space among all the classes 2. Intra-Class compactness – Reducing the distance between same-class embeddings 3. Regularization – Enforcing larger margins for tail classes to reduce overfitting. RCL adopts class frequency-based SoftMax loss balancing to supervised contrastive learning loss and exploits scalar multiplied features fed to the contrastive learning loss to enforce compactness. We implement RCL on the Balanced Contrastive Learning (BCL) Framework, which has the SOTA performance. Our experiments on three benchmark datasets demonstrate the richness of the learnt embeddings and increased top-1 balanced accuracy RCL provides to the BCL framework. We further demonstrate that the performance of RCL as a standalone loss also achieves state-of-the-art level accuracy.

Keywords: Long-tail Classification · Contrastive Learning

1 Introduction

The data imbalance between different classes usually hinders training an unbiased classifier. This is a significant problem, especially when the tail class is of great importance for applications such as pedestrian classification, fraud detection, and spam filtering. While approaches such as data resampling and loss reweighting are used to alleviate class imbalance, these approaches, however, increase the accuracy of the tail classes by sacrificing the head class accuracy. An important aspect of a robust model is the capability to address the distribution shift from training (long-tail) to unknown test (uniform or inversely long-tailed) distributions. Later in some frameworks, cross-entropy loss for longtail learning is combined with metric learning or contrastive learning. Especially work such as [12] demonstrates strong performance improvement when the crossentropy loss is combined with Supervised Contrastive Learning (SCL). This work demonstrates that learning better embeddings can assist in resolving most of the long-tail classification challenges, as better embeddings can contribute to more generalized classifiers. Along this line, one approach is to decouple representation learning and classifier learning [14]. However, SCL [15] based learnt representation can not eliminate domination by most frequent classes and the decrease of linear separability of the learnt embeddings from head to tail classes unless necessary adjustments for long-tail distributions are conducted. Therefore, it is important to improve SCL to handle long-tail data distributions more robustly.

Zhu et al. [29] propose balanced contrastive loss BCL, an improved SCL loss for the context of long-tail learning where the main intuition is to average the attraction and repulsion terms based on the mini-batch class frequency so that each class equally contributes to the optimization process. We propose a means to further enhance the quality of the learnt embedding of BCL from the perspectives of balancedness, intra-class compactness, and regularization using Rebalanced Contrastive Learning (RCL). We emphasize that the RCL is not limited to working with BCL only. Given its simplicity of implementation, it can be incorporated into any SCL method. More specifically, we devise the following contributions.

- We propose RCL to optimize the learnt representation of BCL through i) establishing the robustness for distribution shift from train (long tail) to test (uniform) using the adopted class frequency-based SoftMax balancing, ii) enforcing intra-class compactness for tail classes through scalar multiplied features fed to the contrastive loss, and iii) enforcing better class separation through enforced class frequency based embedding margins.
- By conducting experiments on the long-tail versions of the three benchmark datasets: CIFAR10, CIFAR100, and ImageNet, we show that the addition of RCL over BCL improves the top-1 balanced accuracy. Our ablation study further shows that RCL as a standalone metric also increases the top-1 harmonic mean accuracy, indicating improvements in the least-performing classes.
- We conduct qualitative evaluations of the learnt embeddings and demonstrate that adding RCL to BCL enhances class separability with larger margins through balancedness, intra-class compactness, and regularization.

2 Related Work

 $\mathbf{2}$

We explain related work in long-tail classification under three topics: i) Datalevel solutions, ii) Algorithm-level solutions, and iii) SCL-based approaches.

Data-level solutions - Early works in long-tail learning include data-level solutions such as random oversampling, random undersampling [3], square root sampling [19] and progressively balanced sampling [14] that suffer from over-fitting or under-fitting to data. Re-weighting methods [8,25] assign weights on

different training samples based on the label or instance (hard or easy samples) and have shown significant accuracy increments over few-shot classes. However, re-weighting methods tend to sacrifice the many-shot accuracy. Classifier balancing techniques such as fine-tuning the learnt classifier [10], post-hoc calibrations [20,14], domainshift calibrations [21] alleviate the imbalances of the data. However, these methods may not be sufficient under extreme class imbalance ratios and when the number of classes is very high. Data augmentation is also used to attain significant accuracy improvements for classes suffering from absolute rarity [22]. Works such as [5] use generative models to generate new samples for tail classes as a convex combination of existing samples. Transferring the information from head classes to tail classes also provides promising results [16]. Yet, these methods can not completely eliminate the tail class over-fitting and the dominance of head classes.

Algorithmic-level solutions - Under algorithmic level solutions integrating a per-class margin [20,23] into the cross-entropy loss is a popular direction of work. In most cases, the logit margin is set as inversely proportional to the class frequency to enforce a larger margin for tail classes to enhance generalization. However, these methods do not control the learned feature distributions explicitly. Therefore, it is important to use techniques to optimize the learned feature distribution to avoid the diffusion of the rare classes.

Representation optimization with SCL - The contrastive learning-based methods have been used recently in the context of long-tail learning as they contribute to better feature representation by aligning the same class pairs together and repulsing the different class pairs. In [18], authors propose a novel technique to improve SCL so that it computes optimal class centres to balance the features space evenly. Then, they associate the generated class centres with actual class IDs considering mutual closeness. However, the results here could be suboptimal since there is no deterministic strategy to associate the class centres with the true classes. Song et al. [26] propose an improved SCL framework denoted as prototypical supervised contrastive (PSC) learning where it learns prototypes for each class; subsequently, each instance is to be pushed towards the prototypes of its corresponding class and pulled away from the other class prototypes. In this approach, tail class instances may have a larger effect on the model optimization compared to head class instances, sacrificing the head class accuracy. To address this issue, [11] proposes subclass-balancing contrastive learning where the loss is defined on subclasses equal to the tail class size inside the head classes through clustering. Here, the authors address issues with balancing the SCL loss minimized along with the CE loss in the context of long-tail classification scenarios with higher class imbalance. They focus on increasing the balancedness, intraclass compactness, and tail-class margins through rebalancing the BCL loss.

3 Methodology

3.1 Notations

Multiclass classification problem can be defined by input instance domain \mathcal{X} , class label domain is given by $Y = [L] = \{1, \ldots, L\}$. For a set of training samples $S = (x_i, y_i)_{i=1}^N \sim^{i.i.d} P^N$ where joint distribution P characterized on $\mathcal{X} \times Y$. All the weights corresponding to the model are denoted by W. The multi-class learning task is to learn a scorer $f : \mathcal{X} \to R^L$ so that it minimizes the expected loss $l : Y \times R^L \to R_+$. The scorer corresponding to class y is $f_y(x_i) = w_y^T z_i + b_y$, where $w_y \in R^K$ are the weights of the last fully connected classification layer corresponding to class y. And $b_y \in R$ is the bias. Learned embedding corresponding to the input x_i is $z_i \in R^K$. Further, we denote the batch frequency of class y by |By| and the learnt class prototype by c_y as defined in [29].

3.2 Preliminaries

CE Based Classification: Our work makes use of fundamental Cross Entropy (CE) modification methods for long-tail learning. Firstly, as the SoftMax function is inherently biased under long-tail learning, a Balanced SoftMax function [23] is proposed to address the train-to-test distribution shift from a probabilistic perspective. The modified loss is denoted in Equation 1. The authors provided an analytical derivation that optimizing for the Balanced SoftMax crossentropy loss is essentially equivalent to minimizing the bound on generalization error. The second interesting approach is logit adjustment (LA) proposed by Menon et al. [20] that allows larger margins for tail classes, which can be denoted with Equation 2. Here π_y denotes the probability of class y. This model is more favourable as τ provides the degree of freedom to adjust for different datasets and class imbalance levels.

$$Balanced_SoftMax_Function = -\log \frac{n_y e^{f_y(x)}}{\sum_{i \in L} n_i e^{f_i(x)}}$$
(1)

$$Logit_Adjusted_Loss = -\log \frac{e^{f_y(x) + \tau \log \pi_y}}{\sum_{i \in L} e^{f_i(x) + \tau \log \pi_i}}$$
(2)

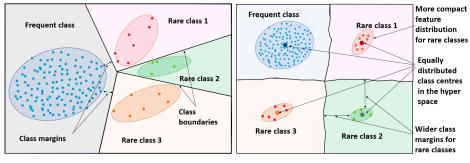
SCL Integration: Above LA cross entropy classification module combined with a supervised contrastive learning module to enhance the long-tail classification accuracy. The supervised contrastive learning component is balanced through class averaging and class complements [29]. The new loss is denoted as balanced contrastive loss BCL. This loss avoids the bias occurred towards the head classes. Class complements is an effort to have all classes to be present in every mini batch through the use of class centre prototypes. When the rare class instances are missing from a batch the centre embedding would act as an actual training

5

instance. Refer to the BCL loss component given in Equation 3 for the use of class averaging and class complements.

$$L_{BCL} = -\frac{1}{|B_y|} \cdot \sum_{p \in B_y \setminus \{i\} \cup \{c_y\}} \log \frac{e^{z_i \cdot z_p}}{\sum_{j \in Y} \frac{1}{|B_j| + 1} \sum_{k \in B_j \cup \{c_j\}} e^{z_i \cdot z_k}}$$
(3)

Our proposed approach RCL is implemented on BCL to incorporate more balancedness through the adopted balanced SoftMax concept and enforce larger margins for tail classes. The BCL + RCL is integrated with the logit-adjusted CE loss to conduct the classification. Furthermore, RCL loss can be implemented on different supervised contrastive losses along with any combination of crossentropy loss with class imbalance adjustment.



(a) Learnt Feature Distribution

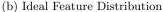


Fig. 1: (a) This figure denotes the distribution of the penultimate layer embeddings in a 2D space in the class imbalanced case. Important factors to note are 1) feature distribution in the hyperspace, 2) class margins, and 3) feature deviation in each class. (b) shows the expected idea feature distribution under class imbalance. Symmetrically distributed class centres in the hyperspace, feature compactness, clear separability and generalisation of the class margins need to be addressed by the SCL component.

3.3 Feature Representation Optimization with RCL

Our RCL-based approach addresses three key aspects in the embedding space that can directly contribute to increasing classification accuracy: 1) Balanced feature space, 2) Intra-class compactness, and 3) Assigning larger margins to ambiguous classes. These key aspects are expected to provide more support for tail class classification. Figure 1a denotes the distribution of the learned embedding under the class imbalance for a simple separable 2D problem. The majority class tend to occupy the larger area of the feature space with larger margins, thus allowing larger generalisation on the head classes and over-fitting

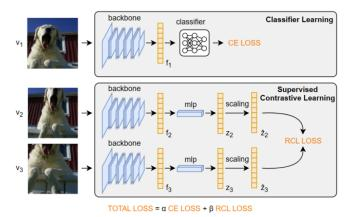


Fig. 2: RCL can be implemented with parallel branches as in [29] for classifier learning and supervised contrastive learning, as indicated in the figure. v_1 is the original image and v_2 and v_3 are the augmentations of it. We adopt the same augmentation methods in [29]. A common backbone is used for both branches. Total loss is minimized during the training process.

to minority classes. In Figure 2, we illustrate the pipeline for the RCL-based learning. In this work, we apply the RCL loss to the BCL loss. However, RCL loss can be integrated with any given similar SCL pipeline.

Balancing Feature Space It was noted that unsupervised contrastive learning methods are more robust to highly imbalanced class distributions compared to supervised contrastive learning [13]. The reason for this phenomenon is that the unsupervised CL methods generate a balanced feature space for all the classes compared to SCL. To this end, some research focuses on pushing the learnt embeddings into pre-defined class centres to obtain the balance [18]. In this work, we try to obtain balancedness by balancing the SCL loss sufficiently. The modified SCL loss is defined as Rebalanced Contrastive Loss (RCL). We adopt the Balanced SoftMax concept described in Section 3.2 to modify the SCL loss as indicated in Equation 4. Where n_y is the frequency of the class y in the complete training set. The RCL modification can also be implemented on BCL to enhance the balancedness as in Equation 5. The fraction denoted in red is the class averaged similarity scores.

$$L_{RCL} = -\frac{1}{|B_y|} \cdot \sum_{p \in B_y \setminus \{i\}} \log \frac{n_y e^{z_i \cdot z_p}}{\sum_{j \in Y} n_j \sum_{k \in B_j} e^{z_i \cdot z_k}}$$
(4)

$$L_{RCL} = -\frac{1}{|B_y|} \cdot \sum_{p \in B_y \setminus \{i\} \cup \{c_y\}} \log \frac{n_y e^{z_i \cdot z_p}}{\sum_{j \in Y} n_j \frac{1}{|B_j| + 1} \sum_{k \in B_j \cup \{c_j\}} e^{z_i \cdot z_k}}$$
(5)

Enforcing feature compactness Minimizing the intra-class distance among the same class embeddings is a main aspect of interest as it reduces the deviation of the features across the decision boundary and enhances class discriminativeness. Feature Clusters Compression (FCC) [17] is applied previously to decrease the diffusion of backbone features by compressing learnt embeddings. This is simply achieved by multiplying original learnt features by a selected scaling factor and using the multiplied features in computing the cross entropy loss for classifier learning. In this work, we modify this approach and integrate the feature compression component directly into the RCL instead of sending it through the classifier as in CE minimization, i.e., $\tilde{z}_i = z_i * \tau_i$. The features are scalar multiplied before feeding to the SCL loss. The intuition is to provide a higher degree of freedom to reshape features based on feature compression. The scaling factor $\tau > 0$ and value is selected based on the class id. At the *epoch* = $\frac{total_epochs}{2}$ The validation accuracy is obtained, and if the validation per class accuracy is lower than (20%), a novel scaling factor is applied for the corresponding classes for the rest of the classes, the factor is set to 1 (only two different τ values are used for the entire data set). The scaling factor used on the underperforming classes is selected based on a grid search.

Regularization The rare classes must be more strongly regularized compared to frequent classes to reduce the generalization error of the rare classes without sacrificing the accuracy of majority classes. To achieve this it requires a datadependent or label-dependent regularizer rather than the standard L2 regularize, which only depends on the model weights. Therefore, the data-dependent properties like class margins can be useful. Enforcing a larger margin for a class can be interpreted as regularization [2] because the inverse of the minimum margin among all the examples is linked with the standard generalization error bounds. According to [12], enforcing logit margins is insufficient under extreme imbalance scenarios, and therefore, embedding margins are also used to enhance the regularization of the minority classes. We demonstrate the importance of the RCL in the context of enforced embedding margins by reformulating it as in Equation 6 followed by Equation 7. According to this format, it is evident that margin is implicitly enforced for the similarity score between the same class and dissimilar class embeddings based on the class frequency. We can further analyse the loss to get a comprehensive insight considering the pairwise margin loss.

$$L_{RCL} = -\frac{1}{|B_y|} \cdot \sum_{p \in B_y \setminus \{i\}} \log \frac{e^{\log(n_y)} e^{\tilde{z}_i \cdot \tilde{z}_p}}{\sum\limits_{j \in Y} \sum\limits_{k \in B_j} e^{\log(n_j)} e^{\tilde{z}_i \cdot \tilde{z}_k}}$$
(6)

$$L_{RCL} = \frac{1}{|B_y|} \cdot \sum_{p \in B_y \setminus \{i\}} \log[1 + \sum_{j \in Y} \sum_{k \in B_j \setminus \{p\}} e^{\log(\frac{n_j}{n_y})} e^{\tilde{z}_i \cdot \tilde{z}_k - \tilde{z}_i \cdot \tilde{z}_p}]$$
(7)

Pairwise margins $\log(\frac{n_j}{n_y})$ denoted in Equation 7 enforces the desired gap between the similarity scores $\tilde{z}_i.\tilde{z}_p$ and $\tilde{z}_i.\tilde{z}_k$ depending on the belonginess to

				Top-1	Top-1
				Accuracy	Accuracy
LC	SCL	BCL	RCL	(Arithmetic)	(Harmonic)
\checkmark	-	-	-	50.0	36.2
1	\checkmark	-	-	51.1	39.2
\checkmark	\checkmark	\checkmark	-	51.9	40.2
1	\checkmark	-	\checkmark	52.2	42.4
√	✓	\checkmark	✓	52.1	41.1

Table 1: Ablation study for CIFAR 100 with IF-100 to test the additive effects of representation learning with SCL, BCL, and RCL.

same or different classes. This imposes a larger margin between the tail intraclass similarity score and tail and head inter-class similarity score $(n_y << n_j)$ so that it enhances the feature compactness within the tail class and increases the distance between head and tail feature clusters. Figure 1b denotes a 2D classification problem which portrays the ideally expected distribution of the learnt features under an imbalanced data distribution. All the classes occupy a similar area in the feature space, and the features are well compressed towards the class centre while providing larger margins for the rare classes.

4 Experiments

8

To validate our findings on representation learning optimization with RCL, we use three benchmark datasets containing significant class imbalance, exhibiting long-tail distribution and involving a large number of classes. We next describe the datasets, experiment design, and performance metrics, followed by comparisons of the results with the SOTA techniques and ablation studies.

4.1 Datasets

We use the long-tail versions of the benchmark datasets: CIFAR10, CIFAR100, and ImageNet. The level of class imbalance is measured by the Class Imbalance Factor (IF), which is the ratio between the most frequent class frequency and the least frequent class frequency. We set the maximum possible imbalance factors for the datasets, leaving at least 5-6 instances per tail class. Doing so, we obtain the following experiment settings; i) CIFAR10: No. of classes 10, IF - 100, majority class frequency - 5,000, ii) CIFAR10: No. of classes 100, IF - 100, majority class frequency - 500, iii) ImageNet: No. of classes 1,000, IF - 256, majority class frequency - 1,280.

4.2 Implementation

Referring to the previous implementation, we use ResNet32 backbone for the CIFAR datasets and ResNext-50 and ResNet50 for the ImageNet Lt. Models

9

	0	0						
Dataset	CIFAR10	CIFAR100	ImageNet					
Imbalance								
Ratio	100	100	256					
CE	70.4	38.5	41.6					
LDAM+DRW [2]	77.2	42.2	49.8					
LogitAdjust [20]	80.2	43.9	50.9					
CB+Focal [8]	74.6	39.9	-					
BALMS [23]	84.9	50.8	-					
Two Stage Methods								
Decoupled [14]	78.5	41.3	50.6					
DRO_LT [24]	80.5	47.1	53.5					
Ensemble Methods								
RIDE [28]	-	49.1	55.4					
ACE $[1]$	81.4	49.6	54.7					
CE+ other Loss								
ELM [12]	78.0	45.8	50.6					
CE+ Supervised Contrastive Loss								
Hybrid_spc [27]	81.4	46.7	-					
BCL	84.3	51.9	56.2					
RCL (ours)	86.0	52.2	55.4					
BCL+RCL (ours)	86.2	52.1	56.3					

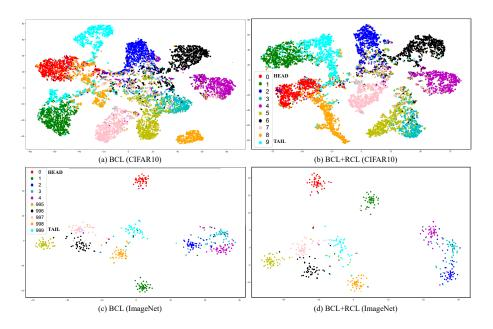
Table 2: Performance comparison table for RCL with SOTA methods for CI-FAR100 (trained for 200 epochs and class imbalance ratio = 100)

are trained with a batch size of 256. Learning rate for CIFAR10 and 100 are set to 0.2 and for ImageNet 0.1. Similar to [7] and [29], we use Autoaugment [6] and Cutout [9] for augmenting the features fed to the classifier. SimAugment [4] is used for the features fed to the contrastive loss. The model training is conducted on the Amazon Cloud with RONIN mediation service with 8xV100 GPUs.

4.3 Ablation Study

We first conduct an ablation study on CIFAR100 with IF set to 100 to analyse the performance benefits of RCL. The overall balanced accuracy (averaged per class) is reported in Table 1. As small values heavily influence arithmetic means in obtaining the overall class accuracy, we also report the harmonic mean to reflect the performance of the worst-performing classes. Initially, the dataset is tested for cross-entropy loss with LA [20]. Where the logit adjustment parameter τ is set to 1.3 through grid search. Then, the accuracy is evaluated by combining standard supervised contrastive loss with setting α to 2 and β to 1 and using SimAugment for augmentation. The compression factor is set to 0.005 for the classes with validation accuracy less than 20%, and for the other classes, the factor is set to 1. Compression is applied from the 100th epoch.

Results in Table 1 show adding RCL to standard SCL would increase top-1 accuracy by 1.1% and harmonic mean accuracy by 3.2% (rows 2 and 4). When



10 Charika De Alvis, Dishanika Denipitiyage, and Suranga Seneviratne

Fig. 3: Learnt embedding distribution for CIFAR 10 and ImageNet in TSNE format. Results showcase that the RCL addition has contributed to more balanced and separable tail class embeddings

RCL is added to BCL, the top-1 accuracy increases by 0.2% and harmonic mean accuracy by 0.9% (rows 3 and 5). SCL+RCL demonstrates the highest harmonic mean accuracy of all the combinations.

4.4 Performance Analysis

Baselines We compare our proposed framework with twelve SOTA models. Balanced overall test accuracy (arithmetic mean over per-class accuracy) is used for comparison. The selected baselines are: 1) standard cross entropy minimisation, 2) LDAM-DRW where logit margin is enforced depending on the class frequency and reweighting scheme is used in optimization [2], 3) Class balanced focal loss [8] which assigns a frequency based weighting on per class losses, 4) Additive logit margin based on the class frequency [20], 5) BALMS - Balanced SoftMax function Equation [23] to address the distribution shift integrated with a meta sampler that can compute the optimal class sample rate, 6) Decoupled learning which enhances the classification accuracy through fine-tuning a learnt classifier with class-balanced sampling or classifier weight normalization [14], 7) DRO_LT robustness theory based loss to enhance the classification and feature representation [24], 8) RIDE [28] and 9) ACE [1] which are multi expert ensemble models, 10) ELM [12] which enforces logit and embedding margins, and 11) Hybrid spc [27] prototypical supervised contrastive (PSC) learning. **Results** We show the results in Table 2. As can be seen, standalone RCL demonstrates 1.7%,0.3% improvement over CIFAR10 and 100, respectively, compared to BCL, which is the next best model. Furthermore, BCL+RCL has consistent improvements 2%, 0.2%, and 0.1% over all the datasets in comparison to BCL. In summary, standalone RCL and BCL+RCL outperform all the other baselines apart from one scenario where BCL performs best (i.e., ImageNet).

Embedding space analysis In Figure 3, we show the TSNE plots of the learnt representation of the model for CIFAR10 and ImageNet. BCL+RCL demonstrates a better class separation and balanced division of the feature space compared to BCL. As seen from Figure 3(a), in BCL, tail class embeddings are grouped into sub-clusters and lie far apart. Once the features compression is added, all embeddings corresponding to the same tail class are grouped together, providing better intra-class compactness and balancedness in the space in Figure 3(b). For example, in Figure 3(a), tail classes 8 and 9, represented by orange and cyan, have two sub-clusters each, and in Figure 3(b), they have concatenated to two main clusters. Furthermore, when Figures 3(c) and (d) are compared, cluster separability has increased, and all classes occupy the feature space more equally compared to BCL when RCL is applied.

5 Conclusion

The paper proposed RCL for long-tail classification tasks. RCL addresses the balancedness of the learnt feature space, enforces feature compactness and increases the margin width for tail classes. RCL shows a competitive level of accuracy over SOTA methods over three benchmark datasets with imbalance ratios up to 256. RCL was also validated to perform well as a standalone and integrated loss on BCL, an existing supervised contrastive learning loss specifically designed for long-tail classification. It would be an important future work to investigate how much RCL can contribute to optimizing the learnt feature distribution with selfsupervised contrastive learning under extreme class imbalance (i.e., higher class imbalance factors than 256).

References

- Cai, J., Wang, Y., Hwang, J.N.: Ace: Ally complementary experts for solving longtailed recognition in one-shot. In: Proceedings of the IEEE/CVF International Conference on Computer Vision (2021)
- Cao, K., Wei, C., Gaidon, A., Arechiga, N., Ma, T.: Learning imbalanced datasets with label-distribution-aware margin loss. NeurIPS (2019)
- 3. Chawla, N.V., Bowyer, K.W., Hall, L.O., Kegelmeyer, W.P.: Smote: synthetic minority over-sampling technique. Journal of artificial intelligence research (2002)
- 4. Chen, T., Kornblith, S., Norouzi, M., Hinton, G.: A simple framework for contrastive learning of visual representations. In: ICML. PMLR (2020)

- 12 Charika De Alvis, Dishanika Denipitiyage, and Suranga Seneviratne
- Chu, P., Bian, X., Liu, S., Ling, H.: Feature space augmentation for long-tailed data. In: ECCV. Springer (2020)
- Cubuk, E.D., Zoph, B., Mane, D., Vasudevan, V., Le, Q.V.: Autoaugment: Learning augmentation strategies from data. In: Proceedings of the IEEE/CVF conference on computer vision and pattern recognition (2019)
- 7. Cui, J., Zhong, Z., Liu, S., Yu, B., Jia, J.: Parametric contrastive learning. In: Proceedings of the IEEE/CVF international conference on computer vision (2021)
- Cui, Y., Jia, M., Lin, T.Y., Song, Y., Belongie, S.: Class-balanced loss based on effective number of samples. In: Proceedings of the IEEE/CVF conference on computer vision and pattern recognition (2019)
- DeVries, T., Taylor, G.W.: Improved regularization of convolutional neural networks with cutout. arXiv preprint arXiv:1708.04552 (2017)
- Guerriero, S., Caputo, B., Mensink, T.: Deepncm: Deep nearest class mean classifiers (2018)
- Hou, C., Zhang, J., Wang, H., Zhou, T.: Subclass-balancing contrastive learning for long-tailed recognition. In: Proceedings of the IEEE/CVF International Conference on Computer Vision (2023)
- Jitkrittum, W., Menon, A.K., Rawat, A.S., Kumar, S.: Elm: Embedding and logit margins for long-tail learning. arXiv preprint arXiv:2204.13208 (2022)
- Kang, B., Li, Y., Xie, S., Yuan, Z., Feng, J.: Exploring balanced feature spaces for representation learning. In: ICLR (2020)
- Kang, B., Xie, S., Rohrbach, M., Yan, Z., Gordo, A., Feng, J., Kalantidis, Y.: Decoupling representation and classifier for long-tailed recognition. arXiv preprint arXiv:1910.09217 (2019)
- Khosla, P., Teterwak, P., Wang, C., Sarna, A., Tian, Y., Isola, P., Maschinot, A., Liu, C., Krishnan, D.: Supervised contrastive learning. NeurIPS (2020)
- Kim, J., Jeong, J., Shin, J.: M2m: Imbalanced classification via major-to-minor translation. In: Proceedings of the IEEE/CVF conference on computer vision and pattern recognition. pp. 13896–13905 (2020)
- 17. Li, J., et al.: Fcc: Feature clusters compression for long-tailed visual recognition. In: IEEE/CVF Conference on Computer Vision and Pattern Recognition (2023)
- Li, T., et al.: Targeted supervised contrastive learning for long-tailed recognition. In: IEEE/CVF Conference on Computer Vision and Pattern Recognition (2022)
- 19. Mahajan, D., et al.: Exploring the limits of weakly supervised pretraining. In: Proceedings of the European conference on computer vision (ECCV) (2018)
- Menon, A.K., Jayasumana, S., Rawat, A.S., Jain, H., Veit, A., Kumar, S.: Long-tail learning via logit adjustment. arXiv preprint arXiv:2007.07314 (2020)
- 21. Peng, H., Sun, M., Li, P.: Optimal transport for long-tailed recognition with learnable cost matrix. In: International Conference on Learning Representations (2022)
- Perez, L., Wang, J.: The effectiveness of data augmentation in image classification using deep learning. arXiv preprint arXiv:1712.04621 (2017)
- 23. Ren, J., Yu, C., Ma, X., Zhao, H., Yi, S., et al.: Balanced meta-softmax for longtailed visual recognition. Advances in neural information processing systems (2020)
- 24. Samuel, D., Chechik, G.: Distributional robustness loss for long-tail learning. In: Proc. of the IEEE/CVF International Conference on Computer Vision (2021)
- 25. Shu, J., Xie, Q., Yi, L., Zhao, Q., Zhou, S., Xu, Z., Meng, D.: Meta-weight-net: Learning an explicit mapping for sample weighting. NeurIPS (2019)
- 26. Song, X., Huang, L., Xue, H., Hu, S.: Supervised prototypical contrastive learning for emotion recognition in conversation. arXiv preprint arXiv:2210.08713 (2022)

- 27. Wang, P., Han, K., Wei, X.S., Zhang, L., Wang, L.: Contrastive learning based hybrid networks for long-tailed image classification. In: Proceedings of the IEEE/CVF conference on computer vision and pattern recognition (2021)
- Wang, X., Lian, L., Miao, Z., Liu, Z., Yu, S.X.: Long-tailed recognition by routing diverse distribution-aware experts. arXiv preprint arXiv:2010.01809 (2020)
- Zhu, J., Wang, Z., Chen, J., Chen, Y.P.P., Jiang, Y.G.: Balanced contrastive learning for long-tailed visual recognition. In: Proceedings of the IEEE/CVF Conference on Computer Vision and Pattern Recognition. pp. 6908–6917 (2022)