VINAYAK SHARMA, School of Computing and Augmented Intelligence, Arizona State University, USA AVIRAL SHRIVASTAVA, School of Computing and Augmented Intelligence, Arizona State University, USA

Deep metric learning has recently shown extremely promising results in the classical data domain, creating well-separated feature spaces. This idea was also adapted to quantum computers via *Quantum Metric Learning* (QMeL). QMeL consists of a 2 step process with a classical model to compress the data to fit into the limited number of qubits, then train a *Parameterized Quantum Circuit* (PQC) to create better separation in Hilbert Space. However, on *Noisy Intermediate Scale Quantum* (NISQ) devices. QMeL solutions result in high circuit width and depth, both of which limit scalability. We propose Quantum Polar Metric Learning (*QPMeL*) that uses a classical model to learn the parameters of the polar form of a qubit. We then utilize a shallow PQC with R_y and R_z gates to create the state and a trainable layer of $ZZ(\theta)$ -gates to learn entanglement. The circuit also computes fidelity via a SWAP Test for our proposed Fidelity Triplet Loss function, used to train both classical and quantum components. When compared to QMeL approaches, *QPMeL* achieves 3X better multi-class separation, while using only 1/2 the number of gates and depth. We also demonstrate that *QPMeL* outperforms classical networks with similar configurations, presenting a promising avenue for future research on fully classical models with quantum loss functions.

CCS Concepts: • Computing methodologies → Dimensionality reduction and manifold learning; • Hardware → Quantum computation.

Additional Key Words and Phrases: Metric Learning, Quantum Computing, Quantum Machine Learning, Triplet Loss

ACM Reference Format:

Vinayak Sharma and Aviral Shrivastava. 2024. Quantum Polar Metric Learning: Efficient Classically Learned Quantum Embeddings. 1, 1 (February 2024), 16 pages. https://doi.org/10.1145/nnnnnnnnnnnnn

1 INTRODUCTION

In 2017, Biamonte et al [2] showed that the ability of Quantum Computers to produce *atypical patterns* which are hard to produce classically, gives them a distinct advantage in the domain of machine learning. However, most devices today are considered *Noisy Intermediate Scale Quantum* (NISQ) devices, which are limited in the circuit breadth (number of qubits) and suffer from high noise at larger circuit depths. Due to this, recent works have focused on creating *Quantum Machine Learning* (QML) models that can be run on NISQ devices.

The main challenge in QML remains to define an efficient mapping $x \in \mathbb{R}^n \to |\phi(x)\rangle$ that encodes the classical data into the Hilbert Space. Traditional methods that utilize handcrafted schemes such as Angle encoding are space-inefficient

Authors' addresses: Vinayak Sharma, vsharm87@asu.edu, School of Computing and Augmented Intelligence, Arizona State University, P.O. Box 878809, Tempe, Arizona, USA, 85287-8809; Aviral Shrivastava, Aviral.Shrivastava@asu.edu, School of Computing and Augmented Intelligence, Arizona State University, P.O. Box 878809, Tempe, Arizona, USA, 85287-8809.

Permission to make digital or hard copies of all or part of this work for personal or classroom use is granted without fee provided that copies are not made or distributed for profit or commercial advantage and that copies bear this notice and the full citation on the first page. Copyrights for components of this work owned by others than the author(s) must be honored. Abstracting with credit is permitted. To copy otherwise, or republish, to post on servers or to redistribute to lists, requires prior specific permission and/or a fee. Request permissions from permissions@acm.org. © 2024 Copyright held by the owner/author(s). Publication rights licensed to ACM.

(n values require n qubits) or require complex circuits. Most critically, all of these schemes demonstrate poor utilization of the Hilbert Space as shown by Lloyd et al[10].

Quantum Metric Learning (QMeL)[10] was proposed to address both issues by first compressing the data via a classical method (normally a linear layer) and then using a PQC to learn a mapping that maximizes the separation of the embeddings. This 2-step process is inefficient in the number of operations (gates) performed on the qubits, which for NISQ devices can lead to high noise and errors. Additionally, the larger number of gates also leads to overfitting.

In order to address these 2 challenges, we propose Quantum Polar Metric Learning (QPMeL) – a novel method that uses a classical model to learn the parameters of the polar form of a qubit. QPMeL creates a more efficient mapping that uses shallower circuits while improving multi-class separability in Hilbert Space.

However, learning the polar form of a qubit classically has 2 main challenges:

- Classical distance metrics (such as Euclidean Distance) are not well suited to the curved Hilbert Space. These
 metrics were formulated for flat feature spaces.
- (2) Encoding classical values via a single σ -gate does not sufficiently capture the 3-D nature of a qubit (in the polar representation) as rotation about a single axis is limited to covering a 2D slice.

QPMeL addresses these challenges with the following contributions:

- (1) A novel classical network that encodes classical data into 2 real-valued vectors that are used as Polar coordinates of a qubit. This allows us to utilize the entire 3D space of a qubit, as we are not limited to a single plane.
- (2) A hybrid Hilbert space distance metric we dub "Fidelity Triplet Loss" that measures distance in Hilbert Space while creating the optimization target classically. The distances are measured in-circuit while their difference is computed classically.
- (3) *Quantum Residual Corrections* to speed up model learning and generate more stable gradients by acting as a noise barrier. The parameters absorb noisier gradients to allow the classical model to learn more efficiently.

We find that *QPMeL* outperforms the previous QMeL method both in capability and computational complexity. We achieve a high degree of separation between all 10 classes using only 3 qubits and 4 gates per qubit. This is a 3x reduction compared to the 2-layer QAOA implementation of [10]. We also demonstrate that *QPMeL* outperforms classical networks with similar structures to our classical head, presenting a promising avenue for future research on fully classical models with quantum loss functions.

2 BACKGROUND

As highlighted in Section. 1, one of the limiting challenges in QML is an efficient mapping of classical data to the Hilbert Space. Traditionally, this mapping used handcrafted circuits such as *Basis State Encoding*, *Amplitude Encoding* and *Angle Encoding*. However, basis and angle encoding do not scale with larger data sizes on NISQ devices. While amplitude encoding has exponential scaling (i.e. n qubit can encode 2^n values), it requires normalization constraints as well as complex ansatz searches.

2.1 Quantum Feature Space

Unlike classical machine learning where the Feature space is normally characterized by a feature vector $x \in X$, where $x \in \mathbb{R}$, the feature space for *Quantum States* is the *Hilbert Space* (\mathcal{H}). This complex vector space is parameterized by the amplitudes of our qubits. The advantage of a Hilbert Space \mathcal{H} is the exponential size, which allows Quantum Computers to efficiently process information and achieve dramatic speedups over classical computers. Additionally, as Manuscript submitted to ACM

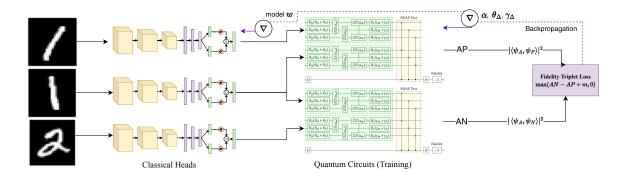


Fig. 1. *QPMeL* triplet training loop. The fidelity triplet loss is computed based on the SWAP test fidelity measurement and the gradients are backpropagated throughout. The classical model weights, ZZ parameters and QRC parameters are updated together, having the classical head directly learn the polar coordinates that create separation in Hilbert Space.

 \mathcal{H} is complex, it is naturally higher dimensional than any $x \in \mathbb{R}$ that it encodes, allowing for natural kernel methods to be applied to it. Both of these ideas are explored in Havlíček et al. [4]. However, as demonstrated in Sierra-Sosa et al. [14], the effectiveness of these methods is highly sensitive to the initial state preparation or encoding.

The 3 most common methods for encoding classical data into quantum states are *Basis Encoding*, *Amplitude Encoding*, and *Angle Encoding*. While these are the most common, more specialized encoding schemes have been proposed, and some of those most relevant in *Quantum Machine Learning*(QML) are outlined in Schuld and Petruccione [13].

2.1.1 Learned Encoding Schemes. A proposed solution to this problem was in the form of Learned Encoding Schemes for QML tasks. In this paradigm, a classical computer learns a lower dimensional representation of the data via methods such as Principle Component Analysis (PCA) or Deep Neural Networks(DNNs) and these are then used as the input to a QML circuit. However, as shown by Lloyd et al [10], the main challenge with this approach is the poor utilization of the Hilbert Space as the classical model creates real-valued nonperiodic bottlenecks that do not translate well to the complex, exponential and periodic natural of Hilbert Space.

2.1.2 Quantum Metric Learning (QMeL). In order to create embeddings that better utilize the Hilbert space, [10] proposed a 2-step procedure of first learning a compressed classical representation and the training a "Hybrid Bottleneck" consisting of a PQC (They used the QAOA scheme) and a single classical dense layer to learn better separation. The approach utilized Hilbert Space distance metrics such as *State Fidelity, Helstrøm* or *Hilbert-Schmidt* to implement a procedure similar to Deep Metric Learning.

2.1.3 *Fidelity.* is the measure of closeness between two quantum states and can be computed both analytically or via a *"SWAP Test"* circuit. We can define the fidelity between 2 states ρ , ψ as :

$$F(\rho,\psi) = |\langle \rho | \psi \rangle|^2 \tag{1}$$

This is analogous to the cosine similarity metric used in classical metric learning as the inner product between states measures a similar notion of similarity.

3 RELATED WORK

The idea of Quantum Metric Learning (QMeL) was first proposed by Lloyd et al. [10]. They suggested first training a classical classifier to serve as a feature extractor. The classifier is then frozen and the classification head is replaced with a linear layer. This layer creates the bottleneck that is then embedded into a Quantum Computer via the QAOA embedding scheme. The linear layer and QAOA layers are then jointly trained to optimize the *State Overlap* that was measured via the Hilbert Schmidt Distance. However, the authors noted that the method suffered from overfitting issues due to the depth of the circuit.

Schuld [12] later extended this interpretation into the study of *kernel methods*. Schuld argues that the mapping onto Hilbert Space can be equated to *Classical Kernel methods* that are executed on a quantum computer. This interpretation implies that all the computation is largely dependent on the encoding as the embedding would fix the kernel. The task of encoding can then be defined as learning the function ϕ such that $x \rightarrow |\phi(x)\rangle$ can map the classical data to the Hilbert Space. This method was then extended by Jerbi et al. [6], to create the *data re-uploading circuit*. Data re-uploading circuits proved that even single qubit circuits can be universal function approximators, a result that contradicts the kernel-model paradigm as a single classical data point does not correspond to a single quantum state (or a single mapping).

While all of these methods showed large improvements, they all required much deeper circuits and had issues with overfitting. Additionally, [10] was only demonstrated on binary classes and [6, 12] both faced scaling problems when looking at multiple classes.

Hou et. al. [5], were the first to propose an adversarial metric method based on the aforementioned Triplet Loss. They introduced the idea of computing the triplet loss in the circuit as an optimization step. However, a key limitation was that they also only focused on binary classification. *QPMeL* extends this idea to multiple classes while splitting the Triplet loss computation into a distance and loss step computed in and out of the circuit respectively.

Recently, Liu et al. [9], introduced the idea of *Quantum Few Shot Learning* alongside the *Circuit Bypass Problem* (CBP). Of key interest to this work is the CBP as it allows for a possible method to classically learn efficient quantum mappings. In their paper, the authors define CBP as the tendency of the classical parameters of Hybrid Neural Networks (HyNNs) to learn optimized representations of the dataset without large differences from the Quantum kernel. The proposed cause is that the classical network treats the circuit as a strange non-linearity and optimizes only to get the correct results from the circuit while ignoring its utilization. *QPMeL* aims to exploit this property to produce more stable and efficient embeddings using Triplet Loss in Hilbert Space.

While [5] recently also proposed a quantum version of triplet loss, they were more focused on the adversarial properties of the loss function and calculated it entirely in-circuit via amplitudes encoding and interference. Additionally, they were limited to R_{u} rotations.

4 PROPOSED METHOD

The core of *QPMeL* is splitting the learning process between a classical and quantum component as is standard with HyNNs but moving the majority of the learnable parameters to the classical components. We accomplish this by learning the parameters of the polar qubit representation as independent network outputs. *QPMeL* is an extension of the work by [9] and [10] and has 4 main components:

- (1) Classical Head: formed by our CNN Backbone and "Angle Prediction Layer",
- (2) Quantum Circuits: Which encodes the classical data and performs the fidelity measurement.

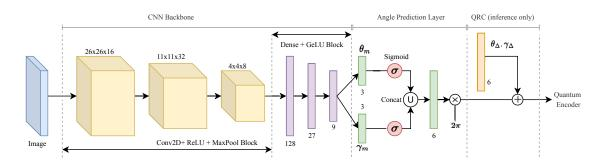


Fig. 2. *QPMeL* Classical Head Architecture. Our angle prediction layer learns independent θ and γ from the features of the CNN Backbone. The sigmoid activation and 2π multiplication are used to match the period of rotation in a qubit. Quantum Residual Correction is then applied for inference.

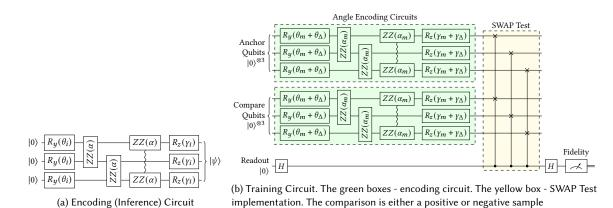


Fig. 3. Our Quantum Circuits for training and inference. The QRC parameters are learned as separate weights during training, acting as noise barriers to the classical head. During inference, the parameters are integrated into the classical head.

- (3) QRC: An extension to our training circuit that leads to faster training via an additive freely trainable parameter.
- (4) Loss Function: Finally, our loss function is a novel adaptation of the Triplet Loss function to the Hilbert Space. We call this the "Fidelity Triplet Loss".

4.1 Classical Head

4.1.1 CNN Backbone. The classical head uses convolution blocks consisting of CONV + ReLU + MaxPool layers, a dense block with 3 Dense + GeLU layers with reducing dimensionality. GeLU has better convergence properties in Dense layers and hence is chosen over ReLU. The architecture can be seen in Fig. 2.

4.1.2 Angle Prediction Layer (APL). The polar form of a qubit can be described in terms of 2 angles - θ and γ which can be encoded via the R_y and R_z gates respectively. Due to the rotational nature of these gates, any encoding method using them is periodic. As pointed out in [10], when trained together, the classical ReLU learned this periodic property. However, we argue that encoding values directly within the range of the period via a sigmoid and multiply procedure is more efficient.

QPMeL aims to learn "*Rotational Representations*" for classical data by creating 2 embeddings for the θ and γ parameters respectively per qubit from the classical head. Therefore for a 3 qubit embedding our classical model would output 6 real values. We ensure that these values are within the period by utilizing the sigmoid activation and multiplying the results by 2π before passing them to the circuit. This explicit period definition ensures more stable losses as we do not need to worry about overlapping values with similar gradients. The idea of rotational embeddings has also been noted in classical networks by Zhou et al[17], where they demonstrated that rotational representations have continuous representations in 5D and 6D, which lend themselves well to be learned by neural networks. We can hence define the angle prediction layer as follows:

$$x = CNN_Backbone(Image)$$

$$\theta_m = sigmoid(W_{\theta}x + b_{\theta}) | \gamma_m = sigmoid(W_{\gamma}x + b_{\gamma})$$

$$APL = 2\pi \times concat(\theta_m, \gamma_m)$$

Where, W_{θ} , b_{θ} are the weights and bias for the θ prediction layer and W_{γ} , b_{γ} are the weights and bias for the γ prediction layer.

4.2 Quantum Circuits

4.2.1 Encoding Circuit. The encoding circuit is used to create the state $|\psi\rangle$ from the classical embeddings. The structure (as shown in Fig. 3a) consists of R_y and R_z gates separated by a layer of cyclic $ZZ(\theta)$ gates for entanglement. Our experiments show that this structure performs similarly to or slightly better than an $R_y \rightarrow R_z \rightarrow ZZ$ structure which more naturally shows polar learning. The choice of $ZZ(\theta)$ is motivated by the variable entanglement property as also observed by [10].

4.2.2 *Embedding State and Learnable Parameters.* The final state produced by our Encoding circuit as seen in Fig. 3a would be:

$$|\psi\rangle = \bigotimes_{i=0}^{n} \exp(i\frac{\phi_i}{2})\cos\frac{\theta_i}{2}|0\rangle + \exp(i\frac{-\phi_i}{2})\sin\frac{\theta_i}{2}|1\rangle$$
(2)

where,

$$\phi_i = \alpha_k - \alpha_i - \gamma_i$$

$$k = (n+i) \mod (n+1)$$

$$\theta_i = \theta_{m_i} + \theta_{\Delta_i} \quad | \quad \gamma_i = \gamma_{m_i} + \gamma_{\Delta_i}$$

$$\theta_{m_i}, \gamma_{m_i} = f(image, w)$$

Where we have 6 parameters per qubit, 2 from the classical model (θ_m , γ_m), 2 learned parameters for the *ZZ*-Gate (α_i , α_k) and 2 residuals (θ_Δ , γ_Δ).

4.2.3 *Training Circuit. QPMeL* uses separate circuits for training and inference, with 2 main differences - (1). The SWAP test extension requires 2 copies of the encoding circuit (2). Residual Corrections that are only used in the training process. We can see the green regions in Fig. 3b use our encoding circuit but add the QRC parameters (θ_{Δ} , γ_{Δ}) to the rotations.

7

In order to compute the fidelity we use the SWAP test. We measure $M = P(|0\rangle)$ and convert it to fidelity classically using the formula:

$$F = 2M - 1$$

This structure is seen in the yellow regions alongside the readout qubit on the bottom.

4.3 Quantum Residual Corrections (QRC)

We introduce the idea of QRC to speed up the training process and mitigate the smaller gradients that we get due to *Sigmoid Saturation*[3] impacting the early layers of our classical model alongside the smaller gradients from our quantum circuit. While using GeLU and ReLU throughout our classical model mitigates the issue of *Sigmoid Saturation*[3], it is the combination of the 2 that creates the issue. Quantum gradients are approximated using the *parameter-shift rule* [11], which utilizes periodic properties of the gates to calculate the gradients, but this also leads to smaller gradients.

To overcome this issue we propose a novel new method we name "*QRC*". We add learnable parameters θ_{Δ} and γ_{Δ} to the angles of the R_y and R_z gates respectively as seen in Fig.3. Due to their shallowness and input independence, they are affected by smaller gradients faster and act as "*noise barrier*" allowing our classical to learn faster. During inference, we add these weights to our classical model as seen in Fig.2

4.4 Fidelity Triplet Loss

QPMeL uses a quantum extension to triplet loss, which uses *State Fidelity* as the distance metric. We simplify our loss function by separating the comparison and distance formulation, favoring 2 calls to a much thinner and shallower circuit as compared to [5]. This is more practical on NISQ devices with lower coherence time. *QPMeL* measures distances in Hilbert space using state fidelity and then computes the difference classically. The final loss function in *QPMeL* can be defined as follows:

$$\begin{split} AP &= |\langle \psi_A | \psi_P \rangle |^2 \quad | \quad AN = |\langle \psi_A | \psi_N \rangle |^2 \\ Loss &= max(AN - AP + m, 0) \end{split}$$

Where ψ_A , ψ_P , ψ_N are the quantum states of the Anchor, Positive and Negative samples respectively. *m* is the margin hyperparameter.

A key difference from the classical counterpart is using AN - AP rather than AP - AN. This is a natural result of the difference between Fidelity and Mean Squared Error(MSE) distance metrics. The classical formulation tries to minimize AP Distance, as $MSE(A, P) \rightarrow 0$ for similar features. However, in the quantum case, we try to maximize the fidelity, as $F(\psi_A, \psi_P) \rightarrow 1$ for similar states.

5 ANALYSIS

5.1 QPMeL as Dense Angle Encoding

Dense angle encoding is a variation of angle encoding that exploits relative phase as a degree of freedom to encode 2 real features per qubit. Another way for us to frame this would be to consider it a method to encode 2-D data points onto a single qubit as shown by [7]. The structure of *Dense Angle Encoding* is shown below in Eq. 3.

$$|p\rangle = \cos(\pi x) |0\rangle + e^{2\pi i y} \sin(\pi x) |1\rangle \qquad ; p = (x, y)$$
(3)

A key point to note is that **dense angle encoding essentially encodes data onto to the polar coordinates of a single qubit**. This is apparent when comparing the structure of the polar representation of a single qubit state to the dense angle encoding representation. I can trivially prove that *QPMeL* for single qubits is equivalent to Dense Angle Encoding and hence to Polar Encoding.

Taking our single qubit state as,

$$\begin{split} |\psi(\theta,\gamma)\rangle &= \exp(i\frac{-\gamma}{2})\cos\frac{\theta}{2}|0\rangle + \exp(i\frac{\gamma}{2})\sin\frac{\theta}{2}|1\rangle \\ &= \exp(i\frac{-\gamma}{2})\left(\cos\frac{\theta_i}{2}|0\rangle + \exp(i\gamma)\sin\frac{\theta_i}{2}|1\rangle\right) \end{split}$$

Without loss of generality, we can consider the global phase of the system as $\exp(i\frac{-\gamma}{2})$, which would reduce our initial mapping to :

$$|\psi(\theta,\gamma)\rangle = \cos\frac{\theta}{2}|0\rangle + e^{i\gamma}\sin\frac{\theta}{2}|1\rangle$$
 (4)

Eq. 4 is identical to the polar representation of a single qubit state.

Recall that θ and γ are scaled by 2π before encoding into the qubit. Therefore, replacing them in Eq. 4 we get:

$$|I\rangle = \cos \pi 2.\sigma(w_{\theta}I) |0\rangle + e^{i\pi 2.\sigma(w_{\gamma}I)} \sin \pi 2.\sigma(w_{\theta}I) |1\rangle$$

Where, w_{θ} , w_{γ} are the weights from our classical network that yield θ and γ respectively. σ is the sigmoid function and I is the image. Taking $x = 2.\sigma(w_{\theta}I)$ and $y = \sigma(w_{\gamma}x)$, we get:

$$|I\rangle = \cos \pi x |0\rangle + e^{2\pi i y} \sin \pi x |1\rangle$$
(5)

Which is identical to the form for dense angle encoding as seen in Eq. 3. When considering the multiqubit case, we must also incorporate the entanglement operator $ZZ(\alpha)$ into our state. However, the dense angle encoding structure remains the same with changes in the phase value. A multiqubit formulation of *QPMeL* as a dense encoding would be:

$$|I\rangle = \bigotimes_{i=0}^{n} \cos \pi x_i |0\rangle + e^{-i2\pi\phi_i} \sin \pi x_i |1\rangle$$
(6)

where,

$$\begin{split} \phi_i &= \frac{\alpha_k - \alpha_i - y_i}{2\pi} \quad | \quad k = (n+i) \mod (n+1) \\ x_i &= 2.\sigma(w_{\theta}^i I) \quad | \quad y_i = 2.\sigma(w_{\gamma}^i I) \end{split}$$

This is useful as it allows for *QPMeL* to leverage some of the theoretical properties of dense angle encoding. As shown by [7], dense angle encoding

- (1) is more error-resilient than angle encoding,
- (2) is more resource-efficient than angle encoding,
- (3) yields higher accuracy as compared to angle encoding, wavefunction/amplitude encoding and superdense angle encoding.

The key contribution of *QPMeL* over standard angle encoding is coupling our classical encoder to work directly off this paradigm via the split angle embeddings. This creates an *Intermediary Feature Space*, which is curved rather than Manuscript submitted to ACM

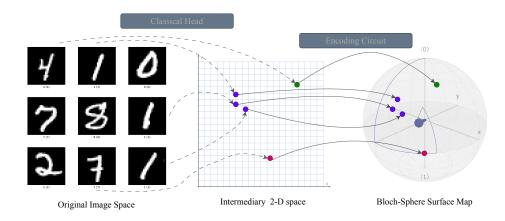


Fig. 4. **Intermediary Feature Space**: Figure shows the step-by-step mapping between classical and quantum feature spaces. Note that the classical feature space is not a flat Euclidean feature space but a curved space represented flat for simplicity.

flat. This is enforced by the sigmoid function and the inherent normality constraints placed on θ and γ when they are encoded onto the Hilbert Space. This is shown in Fig. 4.

5.1.1 Bloch Sphere as a Spherical Embedding in QPMeL. The idea of spherical feature spaces in the context of metric learning has been explored by both [15] and [16]. However, while [15] had to implement a novel angular constraint for their triplet loss to create the angular constraints, the use of fidelity distance naturally enforces this constraint on the triplets.

A more interesting line of further study would be to look into applying the work done by [16] to the *QPMeL* framework. Their team studied the effect of normalization on the gradients and found that proper normalization in the classical space can lead to better convergence. This is particularly interesting as the normalization of the qubit states is a natural part of the *QPMeL* framework. Their proposed modification to the triplet loss function normalized the embeddings before computing the distances:

$$L_{Triplet} = (||\hat{f}_{a} - \hat{f}_{p}||^{2} - ||\hat{f}_{a} - \hat{f}_{n}||^{2} + m)_{+}$$

where, $\hat{f} = \frac{f}{||f||^{2}}$

The analog for *QPMeL* is:

$$L_{\text{Fidelity Triplet}} = \left(\left| \left\langle \psi_a \middle| \psi_p \right\rangle \right|^2 - \left| \left\langle \psi_a \middle| \psi_n \right\rangle \right|^2 + m \right)_+$$

In the *QPMeL* framework, our distance metric (fidelity) operates on quantum states which are normalized by nature. This would imply that it would inherit the desirable properties of the spherical embeddings. However, to prove that these properties hold for the gradients generated by parameterized quantum circuits would require further study and be beyond the scope of this work.

5.2 QPMeL as a Kernel Learner

As [12] proved, the space of quantum models is mathematically identical to the *reproducing kernel Hilbert space* (RKHS) of Quantum Kernels. In this context, we can consider our classical head a *kernel learner* similar to the one proposed by [8].

The proof and associated kernel structures can be seen below:

5.2.1 QPMeL Kernel Function. Using the definition of Quantum Kernel defined by [12],

where,

$$k(x, x') = |\langle \phi(x) | \phi(x') \rangle|^2$$

$$\phi = \text{mapping function from classical} \to \text{quantum,}$$
(7)

k = kernel function

This is by design identical to the state fidelity due to the function of a kernel as a *similarity metric*. As "x" in the embedding from classical space, for *QPMeL*, we can define the embedding function as,

$$|\phi(x)\rangle = |\psi(\theta, \gamma)\rangle \tag{8}$$

Therefore, the kernel function in the *QPMeL* framework is parameterized by θ , γ defined as,

$$k(x, x') = |\langle \psi(\theta, \gamma) | \psi(\theta', \gamma') \rangle|^2$$
(9)

The *QPMeL* data encoding feature map $\psi(\theta, \gamma)$ was defined in Eqn. 2. This embedding function is significantly more complex than the embedding defined by a single rotational embedding considered by [12]. For the state of simplicity, let us only consider the rotational embedding components while ignoring the entanglement $ZZ(\alpha)$ operator (as would be the case when $\alpha = 0$).

$$\psi(\theta, \gamma) = \bigotimes_{i=0}^{n} e^{-i\frac{\gamma_i}{2}} \cos\frac{\theta_i}{2} |0\rangle + e^{i\frac{\gamma_i}{2}} \sin\frac{\theta_i}{2} |1\rangle$$

In order to better understand the kernel function, let us consider the case of a single qubit. As [12] formulated the kernel function in terms of density matrices, I will be using the density matrice version of QPMeL.

$$|\psi(\theta,\gamma)\rangle = e^{-i\frac{\gamma}{2}}\cos\frac{\theta}{2}|0\rangle + e^{i\frac{\gamma}{2}}\sin\frac{\theta}{2}|1\rangle$$
(10)

The density matrix for our single qubit encoded state would be:

$$\rho(x) = |\psi(\theta, \gamma)\rangle \langle \psi(\theta, \gamma)| = \cos^2 \frac{\theta}{2} |0\rangle \langle 0| + e^{i\gamma} \cos \frac{\theta}{2} \sin \frac{\theta}{2} |0\rangle \langle 1| + e^{-i\gamma} \sin \frac{\theta}{2} \cos \frac{\theta}{2} |1\rangle \langle 0| + \sin^2 \frac{\theta}{2} |1\rangle \langle 1|$$

Therefore the inner product of two such states would yield our kernel function,

$$k((\theta, \gamma), (\theta', \gamma')) = t^2 + \omega^2 + 2t\omega\cos(\gamma - \gamma')$$
(11)

where,

$$t = \cos\frac{\theta}{2}\cos\frac{\theta'}{2} \tag{12}$$

$$\omega = \sin\frac{\theta}{2}\sin\frac{\theta'}{2} \tag{13}$$

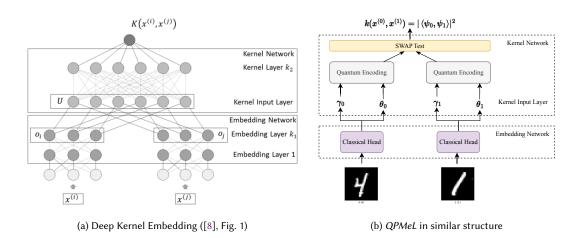


Fig. 5. QPMeL as DEK: From Fig.(a) and (b) we can clearly note the similar structure of the two frameworks with analogous components.

This is quite similar to the kernel function of the linear model that [12] uses. However, their paper used 1-D feature vectors alongside multiple parameters for the rotational gates forming the VQC. In contrast, *QPMeL* has 2-D feature vectors and only a single set of parameters for variational ZZ gates.

5.2.2 QPMeL as a Deep Embedding Kernel. As mentioned at the beginning of subsection. 5.2, we can consider the *QPMeL* as an extension of the Deep Embedding Kernel network introduced by [8]. This can be justified by looking at the structural similarities between the two frameworks as seen in Fig. 5. We can further formalize the similarities between the two frameworks as seen in Fig. 5. We can further formalize the similarities between the two frameworks as follows:

- (1) The output of the Kernel network from [8] is the probability that the inputs belong to the same class. In *QPMeL* the output of our training circuit is the fidelity between 2 encoded states which is also the probability that the inputs belong to the same class.
- (2) The embedding network in DEK[8] creates optimal lower dimensional representations of the data based on the loss from the kernel network. In *QPMeL*, the classical head performs the same function.

Based on these parallels, we can define *QPMeL* as a Deep Embedding Quantum Kernel(DEQK) with the simplified kernel defined in Eq. 11.

6 EXPERIMENTAL SET-UP

All experiments were carried out using the *'lightning.qubit'* and *'default.tf'* backends on pennylane for our quantum simulations. The MNIST dataset was used as a benchmark with testing using the test set defined in the tf.dataset version, not seen by any models during training. We use the *"All Pair Distances"* for visualization which are plotted as heatmaps. We randomly take 1000 samples for each ordered pair, the results of which are averaged to create the heatmaps. We use a margin(*m*) of 0.9 for all experiments (both MSE and Fidelity)

6.1 MinMax Metric:

We propose the "*MinMax*" metric to quantify our embedding performance. The metric is feature space agnostic as it directly operates on the pre-computed distances using the native space distance metric (MSE or fidelity).

However, as the metric trends are reversed for MSE and Fidelity, we present the results separately. Additionally, we use 1 - distances for Fidelity so that the sign implications of the metric are consistent. The metric computes the distance of the AP_{max} and AN_{min} , which corresponds to the worst case for both and represents it as a % AN_{min} . These are computed on the averages seen in the heatmap to avoid outliers.

AP_{max} Worst case for Anchor-Positive distance.

(MSE) The maximum distance between the same class.

(Fidelity) The minimum distance between the same class.

AN_{min} Worst case for Anchor-Negative distance.

(MSE) The minimum distance between different classes.

(Fidelity) The maximum distance between different classes.

Positive values indicate that we can draw a decision boundary between the classes while negative values indicate that the classes are not separable with this feature space. Additionally, the magnitude of the value indicates the degree of separation.

6.2 Classical Baselines:

We trained 3 models with the same structure as our classical model in Fig.2 but different activations on the final layer -(1). Sigmoid Model with sigmoid activation,(2). Scaled Sigmoid model adds 2π scaling to (1) and (3). ReLU model with ReLU activation. All were trained with MSE Triplet Loss. We compare them against the Classical Head before applying QRC (till 2π multiplication in Fig.2).

6.3 Quantum Baselines:

We establish 3 Quantum Baselines - (1). No Residual Model which is identical to *QPMeL* but without QRC, (2). **QMeL**[10] a lightly modified version of the original using our Fidelity triplet loss and (3). **QMeL**+, a heavily modified version of the original using MSE Triplet Loss for pre-training alongside our Fidelity Triplet Loss.

6.4 Comparable Methods:

As mentioned in Section. 3, most of the comparable methods are limited to binary classification. Our proposed method

7 RESULTS

7.1 Efficiency Analysis

When compared to the original QMeL Paper, we use 1/2 the number of gates and 1 layer circuit depth to achieve 3x better separation. The original QMeL framework [10] as explained in Section. 3 used an overlap loss that did not scale well to multi-class tasks. The modified version with our Fidelity Triplet Loss also failed to create a decision boundary as seen in Table.1 where it produces a negative difference. When we apply a more robust separation method for the pre-quantum step (QMeL+) the difference in Table.1 is positive implying that a decision boundary can be made but the magnitude is only 24% of AN_{min} implying that the clusters are close together.





(a) *QPMeL* Classical Head (Decision Boundry at 0.1)

(b) Sigmoid Activation (No Decision Boundry)



(c) Scaled Sigmoid model (No Decision Boundry)



(d) ReLU Activation (Decision Boundry at 1.5)

Fig. 6. All Pair heatmaps in Euclidean space: (a) and (c) have the same model architecture but show large differences in separatability. (b) shows perfect separatability but via an unbounded upper limit as seen by the magnitude of values.

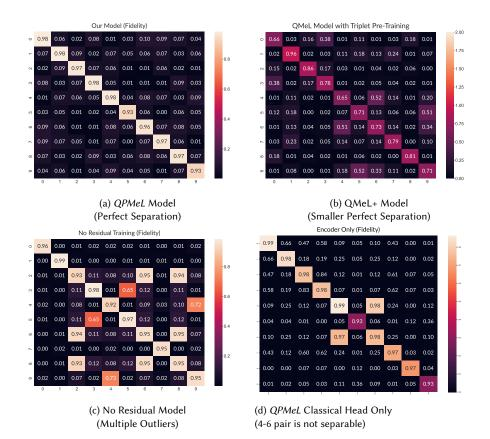


Fig. 7. All Pair heatmaps in Hilbert Space: (a) shows our model fully trained with residuals, with perfect separation and large differences. (b). shows the same model trained without residuals with multiple outliers. (c). only creates binary separation for the digit 9 (d). shows a modified version of the QMeL model with perfect separation but smaller differences between positive and negative classes.

In contrast, QPMeL produces a positive difference that is 91% of AN_{min} , showing 3x improvement over QMeL+. We see this trend reflected in Fig.7a and Fig.7b with the difference in magnitude between the diagonal and everywhere else. Manuscript submitted to ACM Additionally, looking at the parameters in Table 2 *QPMeL* utilizing 1/2 (9 vs 21) the number of gates, 1/2 (5 vs 11) the circuit depth and (11k vs 16k)20% fewer classical parameters compared to QMeL/QMeL+

Diff (Higher is Better)							
Model	AP _{max}	AN_{min}	Diff	% of AN _{min}			
QPMeL Model	0.075	0.906	0.831	91.681			
No Residual Model	0.092	0.051	-0.041	-81.363			
QMeL[10] Model	0.489	0.018	-0.470	-2579.563			
QMeL+ Model	0.363	0.483	0.120	24.882			

Table 1. MinMax Metric for Hilbert Space: We can see that both the original and the no residual models cannot create a decision boundary, our model creates a strong separation when compared to the other approaches.

7.2 Quantum loss functions may improve the learning of classical models

Look at Table 3, both sigmoid models produce negative differences which indicate the absence of a decision boundary. The *QPMeL* classical head has an identical structure to the **Scaled Sigmoid model** with only a difference in the loss function. However, it produces a positive difference of 88% of AN_{min} , implying that a strong decision boundary exists.

As both models are capable of learning the same family of functions due to identical model architectures, the difference is indicative that our quantum loss function allows the classical head to learn a better metric function. Additionally, the *QPMeL* classical head also shows an 18% improvement over the ReLU model (Table 3), proving that the improvement is substantial. As noted by [9] in their CBP, the classical network treats our circuit as an unknown non-linearity which we argue is benefiting the learning capability of the classical head. We believe that this is a promising avenue for future research, which can be explored further by using the *QPMeL* framework for other classical tasks.

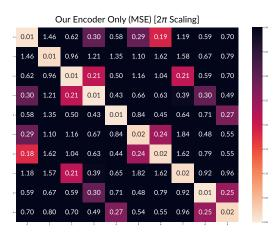


Fig. 8. QPMeL Classical Head – All pair distance utilizing the MSE distance metric. We can see that the classical head produces a strong separation between classes in Euclidean Space.

Model	# of Gates	Circuit Depth	Classical Parameters
QMeL/QMeL+	21	11	16,645
QPMeL Model	9	5	11,099

Table 2. Computation complexity comparison: Our model uses (1/2) the number of gates and (1/2) the circuit depth and 50% fewer classical parameters compared QMeL with better performance.

Diff (Higher is Better)							
Model	AP _{max}	AN _{min}	Diff	% of AN _{min}			
QPMeL Model	0.141	1.143	1.002	87.685			
QPMeL Classical Head	0.003	0.029	0.026	88.303			
ReLU Model	1.161	4.605	3.445	74.800			
Sigmoid Model	0.193	0.012	-0.181	-1474.017			
Scaled Sigmoid Model	3.644	1.935	-1.709	-88.331			

Table 3. MinMax Metric, Euclidean Space: Sigmoid models cannot create decision boundaries. The remaining models create a decision boundary. *QPMeL* models perform the best

7.3 QPMeL strongly Couples Euclidean and Hilbert embedding seperation

Despite never being trained on any Euclidean loss function such as Mean Squared Error(MSE)-Triplet Loss, the *QPMeL* classical head produces a strong separation between classes as seen by the 88% of AN_{min} in Table 3. We can also see in Fig.8 that this separation is well distributed across all pairs.

This is because, as is clear from Eqn 2, the state produced by the encoding circuit is directly dependent on the classical model outputs of θ , γ . Therefore to learn separability in Hilbert Space, our loss function enforces separation in Euclidean Space due to the no overlap guarantee of the 2π output scaling.

7.4 QRC enables the classical head to learn decision boundaries in Hilbert Space

From the results in Table. 1, we can see that the No Residual model fails to learn a clear decision boundary. However, looking Fig.7c, while the model fails to create a decision boundary, the issues are localized to specific pairs (ex. (8,2)), while all other regions remain well separated. We believe this is due to smaller gradients which require more training time and data to learn these corner cases. However, PQCs are known to have barren plateaus which can make training unstable.

In contrast, our model can learn a decision boundary for all classes. Fig.7d, shows that even before applying our corrections the encoder struggles with a single pair. This implies that QRC is helping the classical model learn the corner cases faster. This is further supported by the fact that the QRC is only used during training and not during inference. This hints that the residual framework eases the task on the classical head allowing it to learn faster and more robustly.

8 DISCUSSION

While the power of Hilbert Space when utilizing PQC has been well explored [1], their effectiveness as a non-linear feature space for classical optimization with DNN is still an open question.

A major advantage of this approach is that it naturally factorizes the 2^n complex-valued Hilbert Spaces using n real values. However, it is important to understand that a single angle is not sufficient to represent a qubit as it only represents a rotation about a single axis. This would limit our network to points within a single 2D slice of the Hilbert Space. However, 3 rotational angles would not be required as the normality constraint of the qubit would limit the 3rd angle to be a function of the other 2. Therefore, our "Angle Prediction Layer" consists of 2 sets of angles - θ (the R_y parameter) and γ (the R_z parameter). To learn these angles, we use a single dense layer with the number of units equal to the number of qubits.

9 CONCLUSION

PQCs and QML as an extension present a promising new avenue for research. However, the limitation of current hardware makes near-term applications difficult to realize. In this paper, we propose the *QPMeL* framework that learns the polar representation of qubits via Hilbert Space Metric Learning. We also introduce the idea of QRC which helps alleviate the issues of sigmoid saturation[3] and barren plateaus. Our results present a promising new direction for research utilizing PQCs as loss functions or non-linear activations to enhance classical models and show strong representation learning.

REFERENCES

- Amira Abbas, David Sutter, Christa Zoufal, Aurélien Lucchi, Alessio Figalli, and Stefan Woerner. 2021. The power of quantum neural networks. Nature Computational Science 1, 6 (2021), 403–409.
- [2] Jacob Biamonte, Peter Wittek, Nicola Pancotti, Patrick Rebentrost, Nathan Wiebe, and Seth Lloyd. 2017. Quantum machine learning. Nature 549, 7671 (2017), 195–202.
- [3] Bin Ding, Huimin Qian, and Jun Zhou. 2018. Activation functions and their characteristics in deep neural networks. In 2018 Chinese Control And Decision Conference (CCDC). 1836–1841. https://doi.org/10.1109/CCDC.2018.8407425
- [4] Vojtěch Havlíček, Antonio D. Córcoles, Kristan Temme, Aram W. Harrow, Abhinav Kandala, Jerry M. Chow, and Jay M. Gambetta. 2019. Supervised learning with quantum-enhanced feature spaces. Nature 567, 7747 (mar 2019), 209–212. https://doi.org/10.1038/s41586-019-0980-2
- [5] Yan-Yan Hou, Jian Li, Xiu-Bo Chen, and Chong-Qiang Ye. 2023. Quantum adversarial metric learning model based on triplet loss function. arXiv:2303.08293 [quant-ph]
- [6] Sofiene Jerbi, Lukas J. Fiderer, Hendrik Poulsen Nautrup, Jonas M. Kübler, Hans J. Briegel, and Vedran Dunjko. 2023. Quantum machine learning beyond kernel methods. Nature Communications 14, 1 (jan 2023). https://doi.org/10.1038/s41467-023-36159-y
- [7] Ryan LaRose and Brian Coyle. 2020. Robust data encodings for quantum classifiers. *Physical Review A* 102, 3 (sep 2020). https://doi.org/10.1103/ physreva.102.032420
- [8] Linh Le and Ying Xie. 2018. Deep Embedding Kernel. arXiv:1804.05806 [stat.ML]
- [9] Minzhao Liu, Junyu Liu, Rui Liu, Henry Makhanov, Danylo Lykov, Anuj Apte, and Yuri Alexeev. 2022. Embedding Learning in Hybrid Quantum-Classical Neural Networks. In 2022 IEEE International Conference on Quantum Computing and Engineering (QCE). IEEE. https://doi.org/10.1109/ qce53715.2022.00026
- [10] Seth Lloyd, Maria Schuld, Aroosa Ijaz, Josh Izaac, and Nathan Killoran. 2020. Quantum embeddings for machine learning. arXiv:2001.03622 [quant-ph]
- [11] K. Mitarai, M. Negoro, M. Kitagawa, and K. Fujii. 2018. Quantum circuit learning. Physical Review A 98, 3 (Sept. 2018). https://doi.org/10.1103/ physreva.98.032309
- [12] Maria Schuld. 2021. Supervised quantum machine learning models are kernel methods. arXiv:2101.11020 [quant-ph]
- [13] Maria Schuld and Francesco Petruccione. 2018. Supervised learning with quantum computers. Vol. 17. Springer.
- [14] Daniel Sierra-Sosa, Michael Telahun, and Adel Elmaghraby. 2020. TensorFlow Quantum: Impacts of Quantum State Preparation on Quantum Machine Learning Performance. IEEE Access 8 (2020), 215246–215255. https://doi.org/10.1109/ACCESS.2020.3040798
- [15] Jian Wang, Feng Zhou, Shilei Wen, Xiao Liu, and Yuanqing Lin. 2017. Deep Metric Learning with Angular Loss. arXiv:1708.01682 [cs.CV]
- [16] Dingyi Zhang, Yingming Li, and Zhongfei Zhang. 2020. Deep Metric Learning with Spherical Embedding. arXiv:2011.02785 [cs.CV]
- [17] Yi Zhou, Connelly Barnes, Jingwan Lu, Jimei Yang, and Hao Li. 2020. On the Continuity of Rotation Representations in Neural Networks. arXiv:1812.07035 [cs.LG]