

Potential of non-conventional superconductors for particle accelerator cavities

Akira Miyazaki

Abstract—Superconducting RadioFrequency (SRF) cavities have been developed for modern particle accelerator projects in the world. These cavities are mainly made of bulk niobium operated in superfluid or normal fluid helium. Due to the price increase in niobium material as well as helium, superconductors beyond the niobium are investigated for more sustainable accelerators. In this paper, we consider the most fundamental loss mechanism of microwaves inside various superconductors caused by thermally excited quasi-particles in the Meissner state.

Index Terms—Superconducting radiofrequency, particle accelerator, high- T_c superconductor

I. INTRODUCTION

SUPERCONDUCTING RadioFrequency (SRF) cavities have been developed for the particle accelerator application. The SRF technology is versatile and can be applied to different accelerators, such as energy-frontier circular colliders [1], high-intensity electron accelerators [2], and linear accelerators for protons and heavy ions [3]. Construction of the SRF accelerators has been realized mainly with bulk niobium as cavity material. Such conventional cavities made of niobium are operated inside superfluid or normal fluid helium depending on its operating frequency. The increasing costs of the material and cryogenic system including helium gas gave rise to the fundamental question of the sustainability of the present SRF technology. One of the research directions is to explore new superconducting materials potentially operated at higher temperatures.

The quest for new superconductors available for accelerator cavities has been widely performed in the SRF community. One classic example is thin film niobium instead of bulk niobium in order to reduce the material cost [4]. By depositing niobium film on copper substrates, thermal stability is also dramatically improved. Another established technology is Nb_3Sn coating on bulk niobium substrates [5]. This improves the surface resistance such that the performance at 4 K becomes equivalent to that of niobium at 2 K; therefore, one can dramatically reduce the cryogenic cost. This technology opened the possibility of using cryo-coolers instead of liquid helium systems [6].

The previous studies have been based on an approximate formula on the surface resistance of the conventional superconductors caused by thermally excited quasi-particles, given by [7]

$$R_{\text{BCS}} = \frac{A\omega^2}{T} \exp\left(-\frac{\Delta}{k_{\text{B}}T}\right), \quad (1)$$

where A and Δ are the material constants often determined by data fitting. This is called the BCS resistance in the SRF community. For example, Δ of Nb_3Sn is around twice larger than that of niobium and therefore the performance at higher temperatures can be comparable to niobium at lower temperatures. This formula is the starting point of almost all the arguments in the SRF community.

Equation (1) was explicitly derived for the simplest one-gap s-wave superconductors, such as niobium and Nb_3Sn . For more non-conventional superconductors, such as multi-gap and d-wave superconductors, one needs to consider a more fundamental theory to compare different materials. The aim of this paper is to review such a theory and to obtain a more unified view of the surface resistance of general superconducting materials.

Note that R_{BCS} is only one of the causes of the surface resistance. Heuristically, the so-called residual resistance R_{res} is added to R_{BCS} to make total surface resistance. Part of this term can be explained by adding sub-gap states with a phenomenological Dynes parameter [8], which is related to some magnetic impurities in the material [9]. For simplicity, in this work, we do not consider various sources of R_{res} . We briefly address this point in section V-C.

II. THEORY

The BCS resistance Eq. (1) can be generalized when we go one step back in its derivation in the linear response theory [10]–[12]. The RF loss mechanism in the Meissner state can be modelled by the net RF absorption by quasi-particles [13] as shown in Fig. 1. Some quasi-particles absorb RF photons of angular frequency ω while the other emits them. Integrating over all the quasi-particles leads to the optical response against the applied RF fields. The quantum states of the quasi-particles can be given by a model of the superconductor described by the Green function method [14].

If we disregard non-locality, the surface resistance is given by

$$R_s(T) = \frac{\mu_0\omega^2\lambda^3}{2}\sigma_1(T), \quad (2)$$

where λ is the penetration depth and $\sigma_1(T)$ is the real part of the optical conductivity

$$\sigma_1(T) = \frac{\sigma_n}{\hbar\omega} \left(1 - e^{-\omega/T}\right) \int_0^\infty e^{-\epsilon/k_{\text{B}}T} N(\epsilon)N(\epsilon + \hbar\omega) d\epsilon. \quad (3)$$

The density of state $N(\epsilon)$ is defined by the retarded Green function $N(\epsilon) = \langle \text{Re}G^R \rangle_{\text{FS}}$, where $\langle \dots \rangle_{\text{FS}}$ represents averaging over the Fermi surface. The equations Eq. (2) and (3) are

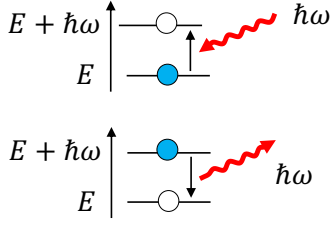


Fig. 1. Schematic of RF absorption and emission by quasi-particles. The quantum states of the quasi-particles are quantized but the RF fields are classical in this formulation (semi-classical theory)

generally valid to estimate the loss caused by quasi-particles at a given temperature when the model Green function is given.

III. GREEN FUNCTION MODEL OF VARIOUS SUPERCONDUCTING MATERIALS

In this section, we review various models of superconductors that give G^R . We do not go through the exhaust list of all the previous theories but rather list the simplest possible toy-models that may provide didactic lessons on the general optical response. For simplicity, we consider homogeneous superconductors in the quasi-classical approximation.

A. Niobium and Nb_3Sn

The quasi-classical Green function of the conventional s-wave superconductors is given by the BCS theory¹

$$G^R = \frac{\epsilon + i\delta}{\sqrt{(\epsilon + i\delta)^2 - \Delta_0^2}}. \quad (4)$$

The well-known formula Eq. (1) is reproduced by substituting Eq. (4) into Eq. (2) and Eq. (3). As mentioned above, the twice larger superconducting gap Δ_0 differentiates Nb_3Sn from niobium. δ is a parameter to avoid divergence during the numerical integral in Eq. (3). This δ was considered in the Dynes model [15], in which Γ is often used instead of δ , and has been used to reproduce R_{res} phenomenologically [16] or by introducing the pair-breaking term in the effective Hamiltonian [17].

B. MgB_2

MgB_2 , discovered in 2001 [18], has two superconducting gaps in σ -band and π -band. Even the smaller π -gap is larger than the gap of niobium. Due to its potential in higher accelerating gradients, some groups have been experimentally investigating MgB_2 for SRF cavities [19]–[21]. The surface resistance of MgB_2 was measured in strip-line resonators [22] at 10 GHz. The complex optical conductivity was measured in a Mach-Zehnder interferometer with submillimeter waves [23] and calculated by for example Ref. [24].

We follow the simple model developed by Watanabe and Kita [25]. They considered two isotropic bands (σ - and π -bands) of MgB_2 and calculated inter-bands scattering. They compared specific heat data with their theory but did not

calculate optical conductivity. Although this model we adopted in this work does not include nodes, some experimental studies indicated nodes in π -gap of MgB_2 , via direct measurement of σ_1 [23] and passive intermodulation [26]. B. Xiao and C. E. Reece reported calculation of surface resistance of MgB_2 [27] without the inter-band scattering.

The density of states is given by

$$N(\epsilon) = \sum_{\alpha=\sigma,\pi} N_\alpha(0) \text{Re} G_\alpha^R(\epsilon). \quad (5)$$

If the inter-band scattering is disregarded, the Green functions are simply given by

$$G_\alpha^R = \frac{\epsilon + i\delta}{\sqrt{(\epsilon + i\delta)^2 - \Delta_\alpha^2}}, \quad (6)$$

with $\Delta_\alpha = \Delta_\sigma, \Delta_\pi$, the superconducting gaps of σ - and π -bands, respectively. Since we disregard the inter-band scattering for simplicity, the results may be comparable to the dirty limit case of Ref. [27].

C. Cuprates

The cuprates are the typical high- T_c superconductors discovered in 1986 [28]. The most characteristic property of cuprates is nodes in their gap as a d-wave superconductor. The toy-model Green function is given by [29]

$$G^R = \frac{\epsilon + i\delta}{\sqrt{(\epsilon + i\delta)^2 - \Delta^2(\theta)}} \quad (7)$$

$$\Delta(\theta) = \Delta_0 \cos(2\theta) \quad (8)$$

Because of this gapless feature $\Delta_0 \cos(2\theta)$, cuprates suffer from more thermally excited quasi-particles, which are the cause of the RF loss considered in this paper. Thus, despite their promising potential in the application for superconducting magnets, cuprates have not been seriously considered for the SRF cavities. Recent studies on cuprate cavities are for dark matter axion searches [30]–[32]. In such an application, RF cavities are exposed to a strong static magnetic field with a very weak RF field. The cuprate cavities offer one order of magnitude as a high-quality factor as copper cavities in such an environment. The feasibility of the particle accelerator application is not fully understood.

D. Iron-based pnictides

The iron-based superconductors were discovered in 2008 [33] and most of them show gap-full behavior. Because of this gap-full feature, iron-based superconductors may be considered to be more promising than cuprates for the accelerating cavity application. The gap structure does not contain nodes but is complex on the disconnected and anisotropic Fermi surface maybe due to the interplay among multiple bands [34]. In this paper, we follow the model developed by Nagai [35]. He introduced the effective five-band model and phenomenologically assumed anisotropic $\pm s$ -wave pair function

$$\Delta_{\alpha_{1,2},\beta_{1,2}} = \Delta_0 \Phi_{\alpha_{1,2},\beta_{1,2}} \quad (9)$$

$$\Phi_{\alpha_{1,2}} = \Phi_a \quad (10)$$

$$\Phi_{\beta_{1,2}} = \frac{1 + \Phi_{\beta_{min}}}{2} \pm \frac{1 - \Phi_{\beta_{min}}}{2} \cos(2\phi_{1,2}). \quad (11)$$

¹There are a lot of textbooks and papers that introduce quasi-classical Green functions for instance Eq.(5.46) of Ref. [14]

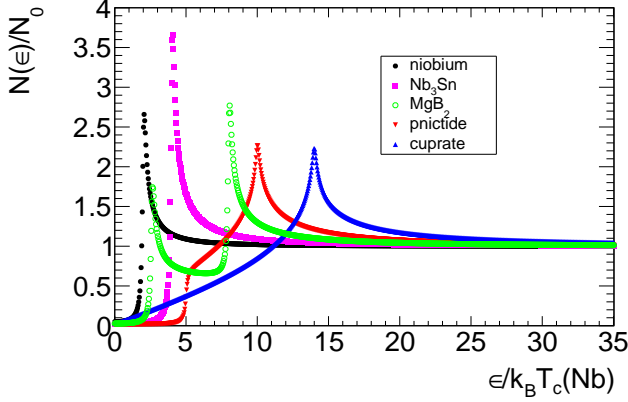


Fig. 2. Comparison of density of states of the materials modeled by Green functions phenomenologically.

Then, the Green function is given by

$$G^R = \frac{\epsilon + i\delta}{\sqrt{(\epsilon + i\delta)^2 - \Delta_{\alpha_{1,2}, \beta_{1,2}}^2(\phi_{1,2})}} \quad (12)$$

with the parameters of the model (Δ_0 , Φ_a , $\Phi_{\beta_{\min}}$) that define the two-gap structure. By using this model [35], nuclear spin-lattice rate and superfluid density were evaluated. However, optical conductivity was not calculated.

E. Summary of density of states

By taking the average over the Fermi surface and extracting the real part, we obtain the density of states of each material model from the Green functions introduced above. For simplicity, we take the quasi-classical approximation, assuming a spherical or cylindrical Fermi surface without complex band-structure calculation. Figure 2 shows the example of the density of states that we consider in this paper. The parameters assumed in this example are listed in Table I.

The density of states of cuprate shows a qualitatively different behavior at low energy due to its d-wave nature. This gives rise to more quasi-particles in the gap than s-wave superconductors and thus may have more RF loss. We need to perform numerical integral to quantify this argument because the literature data has been often dominated by vortex loss under strong magnetic fields [32], not what we are aiming at in this study. All the other s-wave density of states exhibit sub-gap states below the smallest gap, which are introduced by the parameter δ for numerical calculation, smearing the pole at the gaps as well. One can argue that this δ may vary depending on magnetic impurities. Here in this study, in order to reveal the most fundamental aspects of the RF loss, we keep δ constant for all the models.

IV. RESULTS

A. Optical conductivity

By performing the integral in Eq. (3) numerically, we obtain the real part of the optical conductivity as shown in

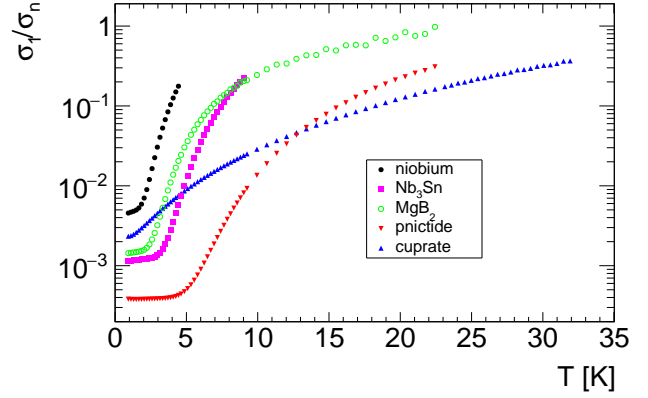


Fig. 3. Comparison of the real part of the optical conductivity σ_1 (lossy component).

Fig. 3. We fix the angular frequency $\hbar\omega/k_B T_c(\text{Nb})$ at 0.02, corresponding to around 600 MHz, which is sufficiently lower than any gaps in the models². The improvement of σ_1/σ_n by cooling down is saturated at low temperature due to the parameter $\delta = 0.1$ for the numerical integral.

Except for the cuprate, by using three parameters (A , Δ , B) the plots can be well fitted by an analytical formula for one-gap s-wave superconductors [7]

$$\frac{\sigma_1}{\sigma_n} = \frac{A}{T} \exp\left(-\frac{\Delta}{T}\right) + B, \quad (13)$$

even though MgB_2 and pnictide have the two-gap structure. Naively speaking, the smaller gap dominates the optical conductivity thanks to the exponential behavior of the Fermi Dirac distribution function $\exp(-\epsilon/k_B T)$.

The cuprate results can be fitted by

$$\frac{\sigma_1}{\sigma_n} = CT^\alpha + B, \quad (14)$$

with the best fitting power of $\alpha = 2.34 \pm 0.01$. This power law around $\alpha = 2$ was obtained by more complete calculations [36], [37]. In this work, we could reproduce their results in a much simpler numerical integral of the toy-model Green function.

With the parameters we consider in Table I, pnictide shows the lowest ratio σ_1/σ_n below 10 K. This is an encouraging result for further development of the theory and technology. However, one needs to be careful about the penetration depth as we discuss in the next section.

B. Surface resistance of bulk materials

In order to predict surface resistance in the SRF cavities, the σ_1 results need to be integrated over the RF field penetrating into the material. When we consider a bulk material in the dirty limit, the surface resistance can be simply approximated by Eq. (2). In Fig. 4, we compare R_s/σ_n by multiplying λ^3

²This frequency range is of particular interest for proton linear accelerators and energy frontier circular colliders

TABLE I
SUMMARY OF MATERIAL PARAMETERS

material	T_c [K]	$\Delta_0/k_B T_c$	$\delta/k_B T_c$	λ [nm]	Φ_a	$\Phi_{\beta_{\min}}$	N_σ/N_π
niobium	9.25	2	0.1	40	-	-	-
Nb ₃ Sn	18.3	2	0.1	80	-	-	-
MgB ₂	39	2/0.65	0.1	140	-	-	0.72
pnictide	50	2	0.1	200	1	0.5	-
cuprate	70	2	0.1	150	-	-	-

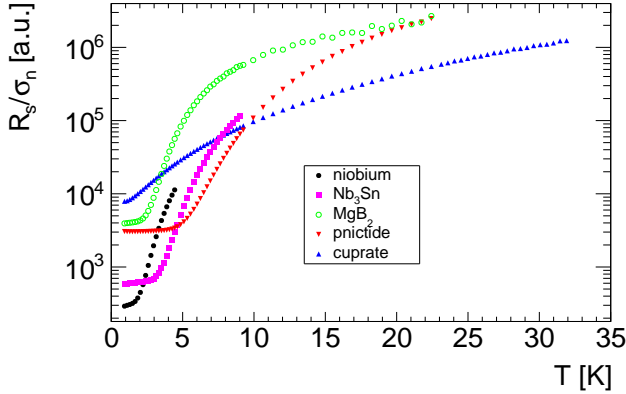


Fig. 4. Comparison of R_s of bulk materials normalized by normal conducting DC conductivity σ_n .

listed in Table I³ to σ_1/σ_n in an arbitrary unit. Note that σ_n is still kept as a constant of each material.

We have several observations from these results. First, although niobium showed the highest σ_1/σ_n in Fig. 3, its short λ leads to the lowest R_s at temperature lower than 3 K. Secondly, the surface resistance of Nb₃Sn at 4 K is comparable to that at niobium at 2 K, which is the same conclusion by using the analytical formula Eq. (1). Thirdly, although pnictide has the lowest σ_1/σ_n , its long λ leads to relatively large R_s/σ_n below 5 K. Finally, although cuprate shows largest R_s/σ_n at the low temperature due to its gapless nature and corresponding quite a few number of quasi-particles, it gives the best R_s/σ_n over 10 K thanks to the high T_c .

V. DISCUSSION

A. Thin film application

This study revealed that the surface resistance of bulk superconductors beyond Nb₃Sn may need further consideration due to their long penetration depth. Developing a film thinner than λ and/or a multi-layer structure may be a natural extension. For technical realization of fabricating cavities with materials beyond niobium, cavities will be anyway based on thin-film technology [38].

³The listed values are for London penetration depth and strictly speaking are not immediately relevant in the dirty limit case that this paper is focusing. In the dirty limit, the penetration depth is extended by more than factor 1.6 but is common to all the materials; thus, the ratios discussed in this paper are not strongly influenced.

The niobium thin-film technology was pioneered in the Large Electron Positron (LEP) accelerator, and then adopted in the Large Hadron Collider (LHC), SOLEIL, Acceleratore Lineare Per Ioni (ALPII), and recently in HIE-ISOLDE. The most mature methodology is niobium sputtering on copper substrates. The researches on unexpected nonlinear surface resistance (Q-slope problem) have been widely investigated for the niobium film cavities [39]–[41]; however, a complete understanding and solution of this issue have not yet been obtained.

There have been rich R&D on Nb₃Sn thin film for further improvement beyond niobium. Although Nb₃Sn sputtering on copper substrates is being investigated [42], currently, the most successful technology is based on Sn-diffused alloy formation on niobium substrates [5]. The present limitation is maximum field reach around 22 MV/m in an elliptical cavity at 1.3 GHz and the cause has not been fully understood.

Both niobium and Nb₃Sn films are, however, thicker than their penetration depths; thus, they may in principle react like bulky material against microwaves. The practical issues listed above may not be a direct consequence of the film thickness.

More recent R&D focuses on multi-layered structure [43], [44]. The key concept is that the layer thick is thinner than the penetration depth. Being separated by dielectric layers, penetrating RF vortices would be unstable so that the gradient reach may be improved. The experimental evidence on a higher critical field is reported via third harmonics measurement [45] and muon spin rotation [46].

The possible application of the non-conventional superconducting materials may be in line with this multi-layer structure [47]. A potential of higher gradient by ion-based superconductors was briefly mentioned in Ref. [8]. Recently, an encouraging result on a higher critical field was obtained on FeSe films on niobium substrate [48]. An open question is the RF loss of such a thin film made of non-conventional superconductors. This study showed that the iron-based pnictide may be an ideal candidate to be at the top layer thanks to its potentially low optical conductivity σ_1 . Combined analysis of the superheating field and RF loss will be future work.

B. Medium pulse operation

Bulk niobium cavities are operated in the long pulse (ms) to Continuous Wave (CW) accelerators at 2 K or 4 K. Normal conducting copper cavities are operated in the short pulse (μ s) accelerators usually at room temperature. Since the materials investigated in this paper have intermediate performance between superconducting niobium and copper, one could think of

medium pulsed (10-100 μ s) accelerators at temperature higher than 10 K.

For example, according to our results in Fig. 4, cuprate above 15 K may have surface resistance only factor 100 higher than that of niobium below 4 K. Since the state-of-the-art niobium cavities have the intrinsic quality factor of $Q_0 \sim 10^{10}$, let us assume that future cuprate cavities may be able to reach $Q_0 \sim 10^8$. This may indicate a potential operation with a pulse length of 10 μ s, shortened from 1 ms of niobium cavities by two orders of magnitude. Even though superconducting cavities themselves have a high Q_0 with slow response ($>$ ms), for high peak current machines, the response time of the cavities τ_L is dominated by external quality factor Q_{ext} of high-power couplers whose energy is coupled to the beam. This can be seen by introducing the loaded quality factor Q_L as follows

$$\tau_L = \frac{Q_L}{\omega} \quad (15)$$

$$\frac{1}{Q_L} = \frac{1}{Q_0} + \frac{1}{Q_{\text{ext}}}. \quad (16)$$

The Q_{ext} has optimal value depending on the beam current I_b and cavity voltage V_c

$$Q_{\text{ext}} = \frac{V_c}{(R/Q)I_b \cos \phi_s}, \quad (17)$$

with R/Q a geometrical constant representing shunt impedance over quality factor, and ϕ_s the synchronous phase. For $V_c = 5$ MV, $I = 200$ mA, $R/Q = 300$, Ω , and $\phi_s = 20^\circ$,

$$Q_{\text{ext}} \sim 8.3 \times 10^4 \ll Q_0 \quad (18)$$

$$\tau_L \sim \frac{Q_{\text{ext}}}{\omega} \sim 13 \mu\text{s}. \quad (19)$$

Thus, in principle, a medium pulse beam may be an option for such a new class of cavities made of high- T_c superconductors.

C. Other sources of loss

The cause of surface resistance considered in this study is thermally excited quasi-particles. This is the main source of RF loss in the Meissner state of clean materials at finite temperatures. However, there are many other sources of loss, for instance

- nonlinear Meissner effect due to anisotropic pairing
- sub-gap states due to impurities
- non-equilibrium distribution functions
- oscillation of trapped flux
- Josephson junction (weak link model)
- normal conducting defect
- heating effect

For the axion dark matter experiment, cavities are operated in the mixed state under a strong magnetic field; thereby the loss is dominated by the oscillation of the trapped flux. The relevance of these additional losses in the accelerating cavities is still an open question. For example, one can argue that potentially multi-metallic structure of the new materials inevitably introduce thermoelectric currents to be trapped, in a way similar to or even more complex than the observations

in Nb-coated copper [41] and Nb₃Sn-alloy formed niobium cavities [49].

Another well-known example of additional RF loss was observed in cuprates in the 1990s. This was explained by the weak link [50], [51] unlike that of niobium. The small grains and short coherence length were well modelled by Josephson junctions and gave rise to the substantial residual resistance. It is of great importance to revise this old results in the most advanced cuprate samples with the recent technology. A similar analysis on recent ion-based superconductors would also be motivated.

Another potential research direction is an extension of Dynes model in non-conventional superconductors. In this study, an additional loss caused by the sub-gap states was unintentionally included through the parameter δ to avoid poles in the numerical integrals. Quantitative physics interpretation of δ over different materials is clearly beyond the scope of this paper; however, we can still consider possible studies for the future. In s-wave superconductors, phenomenological approaches, supported by the relevant theory background [9] imply that the Dynes parameter is related to magnetic (pair breaking) impurities in the material. One could imagine that the ion-based superconductors might suffer from higher Dynes parameter due to the intrinsically magnetic property of the ion elements in the crystal structure. The most astonishing property of ion-based superconductors is that such potentially magnetic material becomes also superconducting. It would be important to study remaining magnetic effect and its impact to the microwave response if the simple Dynes model is still valid.

VI. CONCLUSION

We generalized the well-known analytical formula of surface resistance to be compatible with non-conventional superconductors. Based on several toy-models of Green functions in the literature, we demonstrated a simple numerical calculation of optical conductivity and bulk surface resistance. Even though our approach is oversimplified, some previously known features were reproduced. The results indicated some opportunities in thin-film cavities as well as medium pulse accelerators. It is of importance to investigate the state-of-the-art materials, starting from the most idealized models of loss mechanism presented in this paper. This paper provided a systematic mean to compare different superconducting materials and implied future research directions in the SRF application.

ACKNOWLEDGMENT

This work was inspired by discussions with Sergio Calatroni and Claire Antoine. The author would like to thank Hikaru Ueki, Yuki Nagai, Takafumi Kita, Daniel Oates, and Takayuki Kubo for the valuable discussions. Special thanks goes to Nicola Pompeo who invited me to the 15th International Workshop On High Temperature Superconductors in High Frequency Fields, in which the discussions were initiated.

REFERENCES

- [1] W. Venturini Delsolaro, M. Garlasche, F. Peauger, G. Rosaz, I. Karpov, L. Zhang, A. M. Valente Feliciano, S. A. Udongwo, A. Bianchi, G. Bellini, L. M. A. Ferrera, C. Pereira Carlos, L. Vega Cid, S. Leith, T. Proslir, S. Gorgi Zadeh, M. Timmins, M. Therasse, T. Koettig, S. Atieh, O. Brunner, and F. Gerigk, "Progress and R/D challenges for FCC-ee SRF," *EPJ Tech. Instrum.*, vol. 10, no. 1, p. 6, 2023. [Online]. Available: <http://cds.cern.ch/record/2856428>
- [2] D. Angal-Kalinin, G. Arduini, B. Auchmann, J. Bernauer, A. Bogacz, F. Bordry, S. Bousson, C. Bracco, O. Brüning, R. Calaga, K. Cassou, V. Chetvertkova, E. Cormier, E. Daly, D. Douglas, K. Dupraz, B. Goddard, J. Henry, A. Hutton, E. Jensen, W. Kaabi, M. Klein, P. Kostka, N. Lasheras, E. Levichev, F. Marhauser, A. Martens, A. Milanese, B. Militsyn, Y. Peinaud, D. Pellegrini, N. Pietralla, Y. Pupkov, R. Rimmer, K. Schirm, D. Schulte, S. Smith, A. Stocchi, A. Valloni, C. Welsch, G. Willering, D. Wollmann, F. Zimmermann, and F. Zomer, "Perle. powerful energy recovery linac for experiments. conceptual design report," *Journal of Physics G: Nuclear and Particle Physics*, vol. 45, no. 6, p. 065003, may 2018. [Online]. Available: <https://dx.doi.org/10.1088/1361-6471/aaa171>
- [3] M. Ball, A. Burov, B. Chase, A. Chakravarty, A. Chen, S. Dixon, J. Edelen, A. Grassellino, D. Johnson, S. Holmes, S. Kazakov, A. Klebaner, I. Kourbanis, A. Leveling, O. Melnychuk, D. Neuffer, T. Nicol, J. F. Ostiguy, R. Pasquinelli, D. Passarelli, L. Ristori, W. Pellico, J. Patrick, L. Prost, I. Rakhno, A. Saini, W. Schappert, A. Shemyakin, J. Steimel, V. Scarpine, A. Vivoli, A. Warner, V. Yakovlev, P. Ostroumov, and Z. Conway, "The PIP-II conceptual design report," 3 2017. [Online]. Available: <https://www.osti.gov/biblio/1346823>
- [4] "The long march of niobium on copper," 2018. [Online]. Available: <http://cds.cern.ch/record/2319900>
- [5] S. Posen and D. L. Hall, "Nb₃Sn superconducting radiofrequency cavities: fabrication, results, properties, and prospects," *Superconductor Science and Technology*, vol. 30, no. 3, p. 033004, jan 2017. [Online]. Available: <https://dx.doi.org/10.1088/1361-6668/30/3/033004>
- [6] G. Ciovati, J. Anderson, S. Balachandran, G. Cheng, B. Coriton, E. Daly, P. Dhakal, A. Gurevich, F. Hannon, K. Harding, L. Holland, F. Marhauser, K. McLaughlin, D. Packard, T. Powers, U. Pudasaini, J. Rathke, R. Rimmer, T. Schultheiss, H. Vennekate, and D. Vollmer, "Development of a prototype superconducting radio-frequency cavity for conduction-cooled accelerators," *Phys. Rev. Accel. Beams*, vol. 26, p. 044701, Apr 2023. [Online]. Available: <https://link.aps.org/doi/10.1103/PhysRevAccelBeams.26.044701>
- [7] J. Halbritter, *Z. Physik*, vol. 238, p. 466, 1970.
- [8] V. Palmieri and R. Vaglio, "Theory of rf superconductivity for resonant cavities," *Supercond. Sci. Technol.*, p. 034004, 2017.
- [9] F. c. v. Herman and R. Hlubina, "Microscopic interpretation of the dynes formula for the tunneling density of states," *Phys. Rev. B*, vol. 94, p. 144508, Oct 2016. [Online]. Available: <https://link.aps.org/doi/10.1103/PhysRevB.94.144508>
- [10] D. C. Mattis and J. Bardeen, *Phys. Rev.*, vol. 111, p. 412, 1958.
- [11] A. A. Abrikosov, L. P. Gor'kov, and I. M. Khalatnikov, *JTEP*, vol. 8, p. 182, 1959.
- [12] S. B. Nam, "Theory of electromagnetic properties of superconducting and normal systems. i," *Phys. Rev.*, vol. 156, pp. 470–486, Apr 1967. [Online]. Available: <https://link.aps.org/doi/10.1103/PhysRev.156.470>
- [13] J. Halbritter, *Z. Physik*, vol. 266, p. 209, 1974.
- [14] N. Kopnin, *Theory of Nonequilibrium Superconductivity*. Oxford Science Publications, 2001.
- [15] R. C. Dynes, V. Narayanamurti, and J. P. Garno, "Direct measurement of quasiparticle-lifetime broadening in a strong-coupled superconductor," *Phys. Rev. Lett.*, vol. 41, pp. 1509–1512, Nov 1978. [Online]. Available: <https://link.aps.org/doi/10.1103/PhysRevLett.41.1509>
- [16] T. Kubo, "Effects of nonmagnetic impurities and subgap states on the kinetic inductance, complex conductivity, quality factor, and depairing current density," *Phys. Rev. Appl.*, vol. 17, p. 014018, Jan 2022. [Online]. Available: <https://link.aps.org/doi/10.1103/PhysRevApplied.17.014018>
- [17] F. Herman and R. Hlubina, "Microwave response of superconductors that obey local electrodynamics," *Phys. Rev. B*, vol. 104, p. 094519, Sep 2021. [Online]. Available: <https://link.aps.org/doi/10.1103/PhysRevB.104.094519>
- [18] J. Nagamatsu, N. Nakagawa, T. Muranaka, Y. Zenitani, and J. Akimitsu, "Superconductivity at 39K in magnesium diboride," *Nature*, vol. 410, no. 6824, pp. 63–64, Mar. 2001.
- [19] X. X. Xi, "MgB₂ thin films," *Superconductor Science and Technology*, vol. 22, no. 4, p. 043001, mar 2009. [Online]. Available: <https://dx.doi.org/10.1088/0953-2048/22/4/043001>
- [20] M. A. Wolak, T. Tan, A. Krick, E. Johnson, M. Hambe, K. Chen, and X. X. Xi, "Superconducting magnesium diboride coatings for radio frequency cavities fabricated by hybrid physical-chemical vapor deposition," *Phys. Rev. ST Accel. Beams*, vol. 17, p. 012001, Jan 2014. [Online]. Available: <https://link.aps.org/doi/10.1103/PhysRevSTAB.17.012001>
- [21] T. Tan, M. A. Wolak, X. X. X., T. Tajima, and L. Civale, "Magnesium diboride coated bulk niobium: a new approach to higher acceleration gradient," *Scientific Reports*, vol. 6, p. 35879, oct 2016. [Online]. Available: <https://doi.org/10.1038/srep35879>
- [22] B. Moeckly, K. Kihlstrom, A. Findikoglu, and D. Oates, "Microwave properties of mgb/sub 2/ thin films grown by reactive evaporation," *IEEE Transactions on Applied Superconductivity*, vol. 15, no. 2, pp. 3308–3312, 2005.
- [23] A. V. Pronin, A. Pimenov, A. Loidl, and S. I. Krasnovobodtsev, "Optical conductivity and penetration depth in MgB₂," *Phys. Rev. Lett.*, vol. 87, p. 097003, Aug 2001. [Online]. Available: <https://link.aps.org/doi/10.1103/PhysRevLett.87.097003>
- [24] M. Shahzamanian, H. Yavary, and M. Moareffi, "Low-temperature dependence of the optical conductivity in superconductor MgB₂," *Physica B: Condensed Matter*, vol. 358, no. 1, pp. 103–108, 2005. [Online]. Available: <https://www.sciencedirect.com/science/article/pii/S0921452604012876>
- [25] K. Watanabe and T. Kita, "Nonmagnetic impurity effects in MgB₂," *Journal of the Physical Society of Japan*, vol. 73, no. 8, pp. 2239–2244, 2004. [Online]. Available: <https://doi.org/10.1143/JPSJ.73.2239>
- [26] Y. D. Agassi, D. E. Oates, and B. H. Moeckly, "Evidence for non-s-wave symmetry of the π gap in mgb₂ from intermodulation distortion measurements," *Phys. Rev. B*, vol. 80, p. 174522, Nov 2009. [Online]. Available: <https://link.aps.org/doi/10.1103/PhysRevB.80.174522>
- [27] B. Xiao and C. E. Reece, "rf surface impedance of a two-band superconductor," *Phys. Rev. Accel. Beams*, vol. 22, p. 053101, May 2019. [Online]. Available: <https://link.aps.org/doi/10.1103/PhysRevAccelBeams.22.053101>
- [28] J. G. Bednorz and K. A. Müller, "Possible high T_c superconductivity in the Ba-La-Cu-O system," *Zeitschrift für Physik B Condensed Matter*, vol. 64, pp. 189–193, Jun. 1986.
- [29] P. Coleman, *Introduction to Many-Body Physics*. Cambridge University Press, 2015.
- [30] J. Golm *et al.*, "Thin Film (High Temperature) Superconducting Radiofrequency Cavities for the Search of Axion Dark Matter," *IEEE Trans. Appl. Supercond.*, vol. 32, no. 4, p. 1500605, 2022.
- [31] O. Kwon *et al.*, "First Results from an Axion Haloscope at CAPP around 10.7 μ eV," *Phys. Rev. Lett.*, vol. 126, no. 19, p. 191802, 2021.
- [32] D. Ahn, O. Kwon, W. Chung, W. Jang, D. Lee, J. Lee, S. Woo Youn, H. Byun, D. Youm, and Y. K. Semertzidis, "Biaxially Textured YBa₂Cu₃O_{7-x} Microwave Cavity in a High Magnetic Field for a Dark-Matter Axion Search," *Phys. Rev. Applied*, vol. 17, no. 6, p. L061005, 2022.
- [33] Y. Kamihara, H. Hiramatsu, M. Hirano, R. Kawamura, H. Yanagi, T. Kamiya, and H. Hosono, "Iron-based layered superconductor: LaOFeP," *Journal of the American Chemical Society*, vol. 128, no. 31, pp. 10012–10013, 2006, pMID: 16881620. [Online]. Available: <https://doi.org/10.1021/ja063355c>
- [34] K. Kuroki, S. Onari, R. Arita, H. Usui, Y. Tanaka, H. Kontani, and H. Aoki, "Unconventional pairing originating from the disconnected fermi surfaces of superconducting lafeaso_{1-x}f_x," *Phys. Rev. Lett.*, vol. 101, p. 087004, Aug 2008. [Online]. Available: <https://link.aps.org/doi/10.1103/PhysRevLett.101.087004>
- [35] Y. Nagai, N. Hayashi, N. Nakai, H. Nakamura, M. Okumura, and M. Machida, "Nuclear magnetic relaxation and superfluid density in Fe-pnictide superconductors: an anisotropic \pm s-wave scenario," *New Journal of Physics*, vol. 10, no. 10, p. 103026, oct 2008. [Online]. Available: <https://dx.doi.org/10.1088/1367-2630/10/10/103026>
- [36] P. J. Hirschfeld, W. O. Putikka, and D. J. Scalapino, "Microwave conductivity of d-wave superconductors," *Phys. Rev. Lett.*, vol. 71, pp. 3705–3708, Nov 1993. [Online]. Available: <https://link.aps.org/doi/10.1103/PhysRevLett.71.3705>
- [37] —, "d-wave model for microwave response of high-*t_c* superconductors," *Phys. Rev. B*, vol. 50, pp. 10250–10264, Oct 1994. [Online]. Available: <https://link.aps.org/doi/10.1103/PhysRevB.50.10250>
- [38] C. Antoine, "R&d in superconducting rf: thin film capabilities as a game changer for future sustainability," in *Proc. IPAC'23*, ser. IPAC'23 - 14th International Particle Accelerator Conference, no. 14. JACoW

- Publishing, Geneva, Switzerland, 05 2023, paper MOYD3, pp. 21–26. [Online]. Available: <https://indico.jacow.org/event/41/contributions/618>
- [39] C. Benvenuti, S. Calatroni, I. Campisi, P. Darriulat, M. Peck, R. Russo, and A.-M. Valente, “Study of the surface resistance of superconducting niobium films at 1.5 ghz,” *Physica C: Superconductivity*, vol. 316, pp. 153 – 188, 1999.
- [40] S. Calatroni, A. Miyazaki, G. Rosaz, A. Sublet, W. V. Delsolaro, R. Vaglio, and V. Palmieri, “Performance analysis of superconducting rf cavities for the cern rare isotope accelerator,” *Phys. Rev. Accel. Beams*, vol. 19, p. 092002, 2016.
- [41] A. Miyazaki and W. V. Delsolaro, “Two different origins of the q -slope problem in superconducting niobium film cavities for a heavy ion accelerator at cern,” *Phys. Rev. Accel. Beams*, vol. 22, p. 073101, Jul 2019. [Online]. Available: <https://link.aps.org/doi/10.1103/PhysRevAccelBeams.22.073101>
- [42] E. A. Ilyina, G. Rosaz, J. B. Descarrega, W. Vollenberg, A. J. G. Lunt, F. Leaux, S. Calatroni, W. Venturini-Delsolaro, and M. Taborelli, “Development of sputtered Nb3Sn films on copper substrates for superconducting radiofrequency applications,” *Superconductor Science and Technology*, vol. 32, no. 3, p. 035002, jan 2019. [Online]. Available: <https://dx.doi.org/10.1088/1361-6668/aaf61f>
- [43] A. Gurevich, “Enhancement of rf breakdown field of superconductors by multilayer coating,” *Applied Physics Letters*, vol. 88, no. 1, p. 012511, 01 2006. [Online]. Available: <https://doi.org/10.1063/1.2162264>
- [44] T. Kubo, “Multilayer coating for higher accelerating fields in superconducting radio-frequency cavities: a review of theoretical aspects,” *Superconductor Science and Technology*, vol. 30, no. 2, p. 023001, dec 2016. [Online]. Available: <https://dx.doi.org/10.1088/1361-6668/30/2/023001>
- [45] R. Katayama, C. Antoine, H. Hayano, H. Ito, R. Ito, Y. Iwashita, T. Kubo, T. Nagata, T. Saeki, and H. Tongu, “Evaluation of the Superconducting Characteristics of Multi-Layer Thin-Film Structures of NbN and SiO2 on Pure Nb Substrate,” in *Proc. SRF’19*, ser. International Conference on RF Superconductivity, no. 19. JACoW Publishing, Geneva, Switzerland, aug 2019, paper THFUA2, pp. 807–809, <https://doi.org/10.18429/JACoW-SRF2019-THFUA2>. [Online]. Available: <http://jacow.org/srf2019/papers/thfua2.pdf>
- [46] T. Junginger, S. H. Abidi, R. D. Maffett, T. Buck, M. H. Dehn, S. Gheidi, R. Kiefl, P. Kolb, D. Storey, E. Thoeng, W. Wasserman, and R. E. Laxdal, “Field of first magnetic flux entry and pinning strength of superconductors for rf application measured with muon spin rotation,” *Phys. Rev. Accel. Beams*, vol. 21, p. 032002, Mar 2018. [Online]. Available: <https://link.aps.org/doi/10.1103/PhysRevAccelBeams.21.032002>
- [47] C. Z. Antoine, M. Aburas, A. Four, F. Weiss, Y. Iwashita, H. Hayano, S. Kato, T. Kubo, and T. Saeki, “Optimization of tailored multilayer superconductors for rf application and protection against premature vortex penetration,” *Superconductor Science and Technology*, vol. 32, no. 8, p. 085005, jul 2019. [Online]. Available: <https://dx.doi.org/10.1088/1361-6668/ab1bf1>
- [48] Z. Lin, M. Qin, D. Li, P. Shen, L. Zhang, Z. Feng, P. Sha, J. Miao, J. Yuan, X. Dong, C. Dong, Q. Qin, and K. Jin, “Enhancement of the lower critical field in fese-coated nb structures for superconducting radio-frequency applications,” *Superconductor Science and Technology*, vol. 34, no. 1, p. 015001, nov 2020. [Online]. Available: <https://dx.doi.org/10.1088/1361-6668/abc568>
- [49] D. L. Hall, “New Insights into the Limitations on the Efficiency and Achievable Gradients in Nb3Sn SRF Cavities,” Ph.D. dissertation, Cornell U., Cornell U., 2017.
- [50] D. L. Rubin, K. Green, J. Gruschus, J. Kirchgessner, D. Moffat, H. Padamsee, J. Sears, Q. S. Shu, L. F. Schneemeyer, and J. V. Waszczak, “Observation of a narrow superconducting transition at 6 ghz in crystals of yba2cu3o7,” *Phys. Rev. B*, vol. 38, pp. 6538–6542, Oct 1988. [Online]. Available: <https://link.aps.org/doi/10.1103/PhysRevB.38.6538>
- [51] C. Attanasio, L. Maritato, and R. Vaglio, “Residual surface resistance of polycrystalline superconductors,” *Phys. Rev. B*, vol. 43, pp. 6128–6131, Mar 1991. [Online]. Available: <https://link.aps.org/doi/10.1103/PhysRevB.43.6128>