Highlights

Machine Learning-Enhanced Aircraft Landing Scheduling under Uncertainties

Yutian Pang, Peng Zhao, Jueming Hu, Yongming Liu

- We identify the problem of interest by investigating the various flight scenarios and observe that holding patterns exist in most of the arrival delay cases.
- We propose using machine learning to predict the estimated arrival time (ETA) distributions for landing aircraft from real-world flight recordings, which are further used to obtain the probabilistic Minimal Separation Time (MST) between successive arrival flights.
- We propose to incorporate the predicted MSTs into the constraints of the Time-Constrained Traveling Salesman Problem (TSP) for Aircraft Landing Scheduling (ALS) optimization.
- We build a multi-stage conditional prediction algorithm based on the looping events, and find that explicitly including flight event counts and airspace complexity measures can benefit the model prediction capability.
- We demonstrate that the proposed method reduces the total landing time with a controlled reliability level compared with the First-Come-First-Served (FCFS) rule by running experiments with real-world data.

Machine Learning-Enhanced Aircraft Landing Scheduling under Uncertainties

Yutian Pang^a, Peng Zhao^a, Jueming Hu^a, Yongming Liu^{a,*}

^aSchool for Engineering of Matter, Transport and Energy, Arizona State University, Tempe, 85287, AZ, USA

Abstract

Aircraft delays lead to safety concerns and financial losses, which can propagate for several hours during extreme scenarios. Developing an efficient landing scheduling method is one of the effective approaches to reducing flight delays and safety concerns. Existing scheduling practices are mostly done by air traffic controllers (ATC) with heuristic rules. This paper proposes a novel machine learning-enhanced methodology for aircraft landing scheduling. Data-driven machine learning (ML) models are proposed to enhance automation and safety. ML enhancement is adopted for both prediction and optimization. First, the flight arrival delay scenarios are analyzed to identify the delay-related factors, where strong multimodal distributions and arrival flight time duration clusters are observed. A multi-stage conditional ML predictor is proposed for improved prediction performance of separation time conditioned on flight events. Next. we propose incorporating the ML predictions as safety constraints of the timeconstrained traveling salesman problem formulation. The scheduling problem is then solved with mixed-integer linear programming (MILP). Additionally, uncertainties between successive flights from historical flight recordings and model predictions are included to ensure reliability. We demonstrate the real-world applicability of our method using the flight track and event data from the Sherlock database of the Atlanta Air Route Traffic Control Center (ARTCC ZTL). The case studies provide evidence that the proposed method is capable of reducing the total landing time by an average of 17.2% across three case studies, when compared to the First-Come-First-Served (FCFS) rule. Unlike the deterministic heuristic FCFS rule, the proposed methodology also considers the uncertainties between aircraft and ensures confidence in the scheduling. Finally, several concluding remarks and future research directions are given. The code used can be retrieved from [Link].

Keywords: Air Traffic Management, Landing Scheduling, Data-Driven Prediction, Optimization, Machine Learning

Preprint Accepted by Transportation Research Part C

^{*}Corresponding author.

Email address: Yongming.liu@asu.edu (Yongming Liu)

1. Introduction

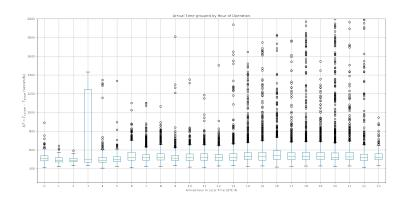
The civil aviation industry is losing air traffic control talents, while the need for maintaining daily operations keeps surging (FAA, 2020). This situation leads to increased operational costs, higher safety concerns, an elevated workload for air traffic controllers, and frequent flight delays (Dhief et al., 2020). Flight delay is a major problem of interest faced by domain experts, which results in both economic and customer loyalty losses (Vlachos and Lin, 2014). It's reported that 20% of the civil flights in the U.S. were delayed from 2010 to 2018, and the annual cost of delays before the pandemic is estimated to be \$30 billion (FAA-APO-100, 2019). The initial flight delays come from various resources (e.g., extreme weather conditions, carrier and controller issues) and can propagate through several hours (Jetzki, 2009; Kafle and Zou, 2016). Moreover, the aviation industry is encountering a shortage of experienced operation talents after the COVID-19 pandemic due to various reasons (e.g., loss of operational and airline experience, staffing, and changing customer demand patterns). All of this urges the automation and digitization of the aviation industry in a regulated fashion, which heavily relies on innovative data-driven modeling techniques.

Automated computer-aided decision support tools (DSTs) are practical solutions to address safety and efficiency concerns (e.g., flight delays), with the help of modernized data monitoring and recording equipment. DSTs will help maximize the operational capacity of the terminal maneuvering area (TMA), where the optimization of departure/arrival operations in the TMA is a critical problem of air traffic control (ATC). In most cases, the heuristic decision by the ATC will be suggested together with a graphic view of each corresponding location and speed of the aircraft near the TMA. This setup is efficient on normal operations but leads to flight delays and elevated controller workload during extreme scenarios. The unfolded diamond shape symbols in the graphic view may overlap and lead to significant delays during certain extreme cases (Loft et al., 2007). DSTs are developed to alleviate flight delays and maximize operational capacity during certain cases and busy traffic. For instance, the measurement coverage of NextGen will be enlarged to hundreds of nautical miles (NM) due to the advanced surveillance radar for the Automatic Dependent Surveillance-Broadcast (ADS-B) system (Micallef et al.). The enlarged surveillance measurement space enables the possibility of developing optimization-based DSTs, to be applied in the en-route phase. Lastly, DSTs assist controllers in suggesting reasonable resolutions by searching from historical data or learning from human preferences. Various government agencies proposed advanced DST system concepts. Airport Collaborative Decision Making (A-CDM) (Bolić and Ravenhill, 2021) concept and Next Generation Air Transportation System (NextGen) (FAA, 2013) was proposed by the European Organization for the Safety of Air Navigation (EU-ROCONTROL) and Federal Aviation Administration (FAA) to assist air traffic controllers in decision makings, with enhanced safety, efficiency, and capacity. Field demonstrations on either single-airport or multi-airport scenarios show great safety enhancements and efficiency improvements (Huet et al., 2016; Ging et al., 2018).

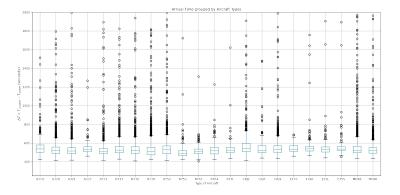
While the government-led efforts mostly focus on building the system workflow for onboard deployment, academic research focuses on algorithmic development and advanced data analytics to enable automated decision-making to support aviation digitization. The Aircraft Landing Scheduling (ALS) problem is vital to overcome flight delays and achieve efficient aviation operations in the TMA (Sama et al., 2014). ALS studies the planning of the landing schedule for all the aircraft landed on the same runway in a short time period (Yu et al., 2011), where the runway capacity is pre-defined based on the existing infrastructure (Bennell et al., 2017). In aviation, the ALS problem is viewed as a critical element of the general planning system of aircraft around the TMA (Sama et al., 2014). Researchers who are studying ALS focus on the following objectives,

- Maximize the fuel efficiency by arranging the landing aircraft at the most economic landing times and speed profiles (Ernst et al., 1999; Beasley et al., 2000; Pinol and Beasley, 2006).
- Minimize the difference to the flight schedules (Beasley et al., 2001; Bianco et al., 2006; Zufferey et al., 2022).
- Maximize the runway throughput by minimizing the total landing time (Bianco et al., 1999; Atkin et al., 2007; Wided and Fatimaa, 2022).

This paper focuses on the last item, i.e., maximizing the runway throughput. During arrivals, the air traffic controllers (ATCs) give instructions to the pilots when the aircraft enters the range of the terminal surveillance radar. Thus, ATCs provide guidance for safe and effective landings. Landing safety is enforced by the Minimum Separation Time (MST) between two landing aircraft. The MST is introduced to account for aerodynamic safety considerations (Bennell et al., 2017). For instance, when the leading aircraft is much heavier than the following aircraft, the leading aircraft's wake vortices will result in hazardous conditions for the following lighter aircraft within MST and poses immediate safety concerns. The ALS problem has been formulated into two sub-problems (Yu et al., 2011). Firstly, the order of the aircraft entering the TMA is determined. Then, the exact scheduled landing time is determined based on the landing sequence and MST. These two steps can be collaboratively solved with proper optimization algorithms. The extension of the surveillance area enables the possibility of developing a novel landing scheduling scheme that can be performed in the en-route phase rather than only in the terminal area to prevent congestion and reduce congestion-related safety concerns. However, the current literature either focuses on formulating the optimization problem in both static (Beasley et al., 2000) and dynamic (Beasley et al., 2004; Bennell et al., 2017) scenarios with synthetic examples, or considering one of the related factors during sequencing to formulate the mathematical model (e.g., ground staff workload (Boysen and Fliedner, 2011), airline preferences (Soomer and Franx, 2008)). The above pure simulated demonstration limits the applicability and generalizability of the developed algorithms to be deployed in the real world.



(a) Boxplot grouped by daily hours. It's obvious that the busy hour typically starts from 13:00 to 22:00 each day.



(b) Boxplot grouped by aircraft types. There is not a clear correlation between time spent in TMA to aircraft types.

Figure 1: Time spent from 100NM to 40NM for landing aircraft entering the TMA of KATL during the entire month of August 2019.

The availability of a well-maintained aviation data warehouse (Arneson et al., 2019; Jones and Endsley, 1996) has enabled the possibility of learning and generating aviation operational decisions from realistic operational data. Machine Learning (ML) is an example of data analytics that draws interest from both academia and industry. In the ATM domain, the use of ML techniques also surges in recent years (Xu et al., 2021; Zeng et al., 2022; Pang et al., 2019, 2021, 2022; Tran et al., 2022), although multiple challenges (i.e., data privacy/collection/storage/integrity, system reliability, and scalability) still exist when deploying ML systems into real-world (MLOps) (Sculley et al., 2015; Zhu et al., 2018). Compared to the conventional methods, ML methods show the following benefits: a) A ML-based DST takes advantage of realistic historical

data to simulate the human experience accumulation process, where the model can provide *experienced* guidance within the machine response time; b) ML methods are highly flexible to fuse structured or unstructured data from various sources for decision-making. Nonetheless, criticisms against ML methods also rise regarding model interpretability/explainability, prediction generalizability, and output trustworthiness. The authors believed that ML-based DSTs are beneficial for computer-assisted decision-making under the supervision of human controllers.

In view of the above discussion, there is a need and gap to develop datadriven aircraft landing scheduling algorithms from extended airspace to maximize runway throughput and reduce flight delays. In this paper, we first investigate and identify several factors causing flight delays through data analysis. Then, we propose a data-enhanced optimization technique for ALS, where the statistics of MST is incorporated into the safety-critical constraints under the Traveling Salesman Problem (TSP) formulation. The probabilistic MST is learned with a conditional tree-based ML method, namely a conditional gradient boosting machine (conditional GBM) with quantile distributions to retrieve the upper and lower bounds of MST. Following this, an optimal method using TSP formulation solved by MILP is proposed for sequencing to minimize total delay while taking into account the uncertainty of arrival time prediction.

The contributions of this work can be summarized as

- We investigate several arrival delay scenarios that occurred in the historical data and gain the following insights, a) the arrival time of aircraft has a highly multimodal distribution conditioned on the flight events; b) go around (looping) - the event happened in most arrival delay scenarios - occurs at approximately 100 nautical miles away from the terminal, where FCFS rule starts to take effect; c) the preference of landing scheduling made by human controllers may not be optimal (e.g., landing aircraft from west of terminal should yield to other directions on a west heading runway); d) including weather features can further improve the landing time prediction accuracy. These observations give insights into identifying relevant impact factors in building ALS solutions.
- The statistics of MSTs are predicted with a tree-based probabilistic machinelearning algorithm from the historical flight recordings. The obtained probabilistic MSTs are incorporated as safety constraints to the timeconstrained traveling salesman problem. To the author's best knowledge, this type of probabilistic scheduling setting is the first time.
- We propose to use a conditional ML predictor based on the event counts within a certain distance of the target aircraft to improve the prediction performance. Geographical location, speed profiles, flight event counts, weather features, and airspace complexity measures are integrated together for probabilistic prediction of arrival time, which has not been explored in the open literature.

• The proposed framework shows a reduction in total aircraft landing time compared to the FCFS rule, through case studies during busy operation hours at KATL. The proposed method takes effect from extended airspace (e.g., en-route phase flights 200NM away from the terminal), such that early adjustment of aircraft speed profiles can be issued to avoid holding patterns.

The rest of the paper is organized as follows. In Section 2, we review the related literature on this topic first. The methodology proposed in this research is discussed in Section 3, where the optimization formulation and machine learning predictor are discussed. Investigations on flight delay scenarios and insights are discussed in Section 4. The optimization case studies and experimental results are shown in Section 5. Finally, conclusions and future insights are given based on the current investigations.

2. Literature Review

This section discusses the related literature to our proposed study on dataenhanced ALS. We first review the studies for the prediction of aircraft estimated arrival time (ETA) and MST in Section 2.1. Then, we review the research on aircraft landing scheduling problems in Section 2.2.

2.1. Estimated Arrival Time Prediction and Minimum Separation Time (MST)

Landing aircraft move along the predefined landing procedures with standard descending profiles when entering the TMA, with the help of necessary guidance from ATCs. The MST between two consecutive landing aircraft should be guaranteed in the approaching phase. The MST depends on the types and relative positions of two consecutive landing aircraft, which can be translated by considering the speed profiles (Sama et al., 2014). Once a landing aircraft enters TMA, it should line up and proceed to the runway. However, delays happen on a daily basis and can propagate from ground to mid-air airplanes due to the suboptimal scheduling of runway usage. In this case, ATC issues a *holding* order to the approaching aircraft and forces the aircraft to circle around and wait for the clearance to land. The conservative determination of the landing safety buffer will result in lower runway throughputs, with larger landing intervals between landing aircraft. In extreme cases (e.g., severe convective weather conditions), the delay might be very significant and prolonged due to high congestion and weather uncertainties. Real-time traffic management systems (e.g., Integrated Arrival Departure Surface Traffic Management by NASA) consider potential conflicts by constantly adjusting the group of aircraft within TMA in terms of re-routing, re-timing, and holding (Sama et al., 2014).

To properly include MST as the safety-critical *landing buffer time* with various operational uncertainties, we predict the ETA along with the corresponding ETA confidence interval. The prediction of ETA usually happens upon the aircraft entering the TMA, which is usually 40 minutes ahead of landing (Ciesielski and Scerri, 1998). Early works to predict arrival time focus on using physics-based trajectory models, which are usually associated with the aircraft performance, flight plan, and the predicted atmospheric conditions provided by flight-desk systems (Bai et al.). In Krozel et al. (1999), a method is proposed to predict the arrival time in heavy weather conditions using the aircraft dynamics and weather avoidance algorithm. Estimated time of arrival time prediction is approached from a hybrid linear system in Roy et al. (2006), then the chosen route probability is further incorporated for stochastic arrival time prediction (Huang et al., 2007). A state-dependent hybrid estimation method is used for improved prediction accuracy in Wei et al. (2015). Many 4D trajectory prediction algorithms with various kinematic assumptions can also provide an estimated time of arrival (Porretta et al., 2008; Xi et al., 2008; Benavides et al., 2014).

Data-driven methods for arrival time prediction have increased rapidly in recent years, due to the rise of machine learning and well-maintained data storage facilities. Tree-based methods have been used to predict air traffic delays (Rebollo and Balakrishnan, 2012; Liu et al., 2020; Manna et al., 2017; Chakrabarty et al., 2019), where the weather-related features are taken into account to enhance arrival time prediction capabilities. However, tree-based methods with quantile regression (Glina et al., 2012) have not been used for uncertainty quantification of arrival time predictions. Deep learning methods, such as recurrent neural networks (RNN), are also adopted for arrival time prediction under different circumstances (Ayhan et al., 2018; Wang et al., 2020a). Moreover, the importance of feature selection in air traffic prediction is discussed in (Dhief et al., 2020). The experiments with Changi extended TMA conclude that when building machine learning models for air traffic prediction tasks, feature selection with the help of domain knowledge is critical. The model performance is less sensitive to the selection of machine learning algorithms itself. This also guides the discoveries on feature studies and case analysis in the later sections of this paper.

2.2. Aircraft Landing Scheduling

The definition of the ALS problem is as follows. Assume that there are n aircraft lining up for landing on a single runway. The objective of the ALS problem is to find a schedule of the respective landing time $\{t_1, t_2, \ldots, t_i\}$ for each aircraft $\{1, 2, \ldots, i\}$. In ALS, there are two constraints to be satisfied: 1) the aircraft must land within a specific time period; 2) the minimum separation time between each pair of landing aircraft should be guaranteed (Yua et al., 2011). The common practice for ALS used by ATC is following the First-Come-First-Served (FCFS) rule, where the scheduled landing sequence is consistent with the time for each aircraft entering the TMA. FCFS is convenient to maintain safe landing operations but can lead to severe delays during busy hours (e.g., Figure 3). The FCFS rule has several known drawbacks, a) the lower speed leading aircraft will impact the following aircraft, even if the following aircraft has higher ground speed; b) the FCFS rule can create unnecessary long separations for aircraft with different weight classes; c) when terminal area congestion presents, the aircraft reaching TMA will hold and poses significant delays to

wait for the clearance of congested aircraft; d) the delay will easily propagate to several hours in extreme scenarios.

Thus, many researchers have proposed different approaches to optimizing the aircraft landing sequence within the scheduling range. The ALS problem can be formulated into a mixed-integer programming problem (Beasley et al., 2000), where the relationship to machine scheduling problem has been exploited in the literature (Brentnall, 2006; Artiouchine et al., 2008). Researchers propose a variety of algorithms to address the ALS problem: 1) the ALS problem can be classified into dynamic and static scheduling approaches, depending on whether the environment is dynamically changed or not (Ciesielski and Scerri, 1998; Beasley et al., 2000, 2004; Bennell et al., 2017); 2) the scheduling algorithm itself considers various impact factors and objective functions, such as airlines' preferences (Soomer and Franx, 2008), ground workload (Boysen and Fliedner, 2011), and cellular automation (Yu et al., 2009); 3) consider the ALS problem from limited airspace or extended airspace. A detailed review of the abovementioned three major perspectives is given below.

Static Scheduling v.s. Dynamic Scheduling Static aircraft landing scheduling defines the ALS problem with a predetermined time window, such that the scheduling constraints are ensured. Beasley et al. (2000) proposes a mixed-integer zero-one formulation of ALS for both single and multiple runway scenarios, to consider commonly encountered issues in practice (e.g., restricting the number of total landings in a given period). The problem is further solved with linear programming-based tree search. Ding and Valasek (2007) proposes a static optimization algorithm for aircraft landing in a single-runway, uncontrolled airport, with performance metrics such as total holding time and total landing time. Some other researchers view dynamic programming as a feasible approach to ALS. Faye (2015) adopts Beasley et al. (2000)'s formulation but with a novel dynamic constraints generation algorithm. The proposed algorithm approximates the MST into a rank two matrix, which leads to linear programming with relaxation. The dynamic ALS problem received less attention in the literature and is usually achieved with the same approach called rolling horizon (Bennell et al., 2017). Rolling horizon is as simple as rolling the time window of agents for optimization. Firstly, the aircraft inside TMA within the rolling horizon (typically several minutes) are optimized. Then, the landed aircraft are removed from the rolling horizon, and the new aircraft just entered the rolling horizon are added to the algorithm. Ciesielski and Scerri (1997) solves dynamic ALS with genetic algorithms using data from Sydney airport, and shows that the genetic algorithm can perform good results in real-time with a rolling horizon of 3 minutes.

Optimization Objectives & Related Factors Researchers working on the ALS problem consider various impact factors with different optimization objectives. In Beasley et al. (2000), the authors focus on reducing the deviation from the scheduled landing times. A linear programming-based tree search method was proposed for landing scheduling, building upon the pioneering work of mixed-integer programming formulation for ALS (Abela et al., 1993). Similarly, Beasley et al. (2001) extend the work to reduce deviations from scheduled landing times under time window constraints, but the MSTs are pre-defined for five different aircraft weight classes. Based on the tree search approach proposed in Beasley et al. (2000), Soomer and Franx (2008) considers airline preferences into the optimization framework, in which the optimal landing sequences are given by tree search and MILP is used to determine the optimal landing time. Dynamic programming-based landing sequencing method is proposed in Balakrishnan and Chandran (2006) to maximize the runway throughput. Balakrishnan and Chandran (2006) achieves a highly satisfactory result, but the concern on computational complexity limits the real-world applicability. Studies on alleviating computational complexity are also conducted, such as the cellular automaton optimization method (Yu et al., 2011), ant colony optimization method (Farah et al., 2011), genetic algorithm (Beasley et al., 2001; Pinol and Beasley, 2006).

TMA Scheduling Range There have been several studies focusing on changing the range of the TMA for ALS. Some of the researchers propose to perform landing scheduling on the entire TMA, to consider the ALS problem from a systematic view. D'Ariano et al. (2012, 2015) divide the ATC controls into routing decisions, scheduling decisions, and air segments and runways. Then, a job shop formulation is used to reduce the delay caused by conflicts in TMA. More recently, researches on arrival management suggest that performing aircraft sequencing in an extended area rather than in TMA is actually an effective solution. This concept allows ATCs to monitor and control traffic into a busy terminal area from the en-route phase, enabling aircraft to adjust their speed before their top of descent. Thus, time spent in mid-air holding in the TMA can be reduced. In Toratani et al. (2018), an algorithm is developed using the merging optimization method to simultaneously optimize trajectories, arrival sequence, and allocation of aircraft to parallel runways. A two-stage stochastic mixed-integer programming model is proposed in Khassiba et al. (2020). Another study Vanwelsenaere et al. (2018) assessed the effect of flights departing on extended arrival management, in terms of flight crew and air traffic control task load, sequence stability, and delay. Two-stage stochastic programming is presented in Khassiba et al. (2019) to address the arrival sequencing and scheduling problem under uncertainty.

Ikli et al. (2021) provides a comprehensive review of optimization methods for the aircraft runway scheduling problem, covering exact methods, metaheuristics, and new approaches such as reinforcement learning. The manuscript identifies analogies with classic problems like traveling salesman and vehicle routing that provide insights. Notably, this paper constructs new challenging test instances from real air traffic data to serve as a benchmark for ALS studies. It provides a thorough overview of optimization techniques for the ALS problem and sets the stage for future research by identifying the limitations of current approaches and proposing new benchmark instances. The major limitation is the lack of uncertainty handling for real-world settings.

Several existing gaps can be identified from the above review. For example, the existing landing scheduling methods assume the actual arrival times to de-

viate randomly from target times (calculated using the en-route speeds) to infer MST. Also, the scheduling algorithm assumes a pre-defined MST based on the aircraft weight classes. In practice, there is tremendous uncertainty associated with the arrival time prediction, which violates the assumptions of deterministic separation. Several factors, such as aircraft type, weather conditions, and airspace density information can be explicitly acquired in the aviation database and should be used to reduce the uncertainties of arrival time prediction. In addition, the assumption of static and fixed arrival time distributions is not valid and may cause ineffective landing scheduling and/or unsafe separation between aircraft (examples shown later using realistic data). The exact arrival time prediction with accurate uncertainty quantification for each landing aircraft should be determined, which further optimizes landing schedules for all of the landing aircraft with an ensured confidence level. Thus, the main focus of this paper is to develop a real-world data-enhanced landing scheduling algorithm to achieve optimal landing scheduling with uncertainties.

3. Methodologies

This section demonstrates the methodologies for ML-enhanced ALS. We first illustrate the tree-based machine learning selected – Gradient Boosting Machine (GBM) with quantile regression in Section 3.1. Then, we provide the necessary background to the Traveling Salesman Problem and introduce the formulation of time-constrained TSP formulation to solve the ALS problem in Section 3.2. Following this, we describe our proposed approach to integrating machine learning prediction of arrival time into time-constrained TSP formulation in Section 3.3.

3.1. Gradient Boosting Machine

Although the literature has concluded that selecting the correct feature set is more advantageous than pursuing the most advanced machine learning algorithms (Dhief et al., 2020), we choose tree-based machine learning algorithms due to their proven outstanding performances on structured data (Grinsztajn et al., 2022; Qin et al., 2021). Furthermore, across various tree-based machine learning algorithms, we select boosting over simple trees or bagging. The benefits of boosting are threefold, (a) Boosting methods add new base learners to the ensembles at each iteration, and each base learner has trained w.r.t. the residual from the current ensembles. As a result, this iterative process helps to reduce bias and increase model accuracy. (b) Boosting provides feature importance as the indicator of critical features, which is valuable for feature selection and understanding the input-output relations. (c) Boosting can capture complex patterns by capturing complex decision boundaries over simple trees and bagging. Gradient Boosting Machine (GBM) is a commonly used model (Friedman et al., 2000; Friedman, 2001, 2002). GBM connects boosting and optimization (Friedman, 2001, 2002) to perform gradient descent on both the loss functions and the base learners. The exceptional performance of GBM on ETA prediction is also concluded by a recent study Wang et al. (2020b).

Considering a supervised learning problem with structured data $\mathcal{D} = \{(x_i, y_i) | i = 0, ..., n\}$, where $x_i \in \mathbb{R}^M$ is also called the feature vector of the *i*-th sample with M different features, and y_i is the continuous response as the label of x_i in a regression problem. In GBM, we have a set of base learners $\mathcal{B} = \{b_{\gamma_m}(x) \in \mathbb{R}^M\}$ parameterized by γ_m . In GBM, the predictions are the linear combination $\lim\{B\}$ of the predictions from each of the base learner $b_{\gamma_m}(x) \in \mathcal{B}$, where each of the base learners is additively learned with pseudo-residuals (τ_m) . The corresponding predicted label to feature vector x_i is $f(x_i) \in \inf\{B\}$, in the form of,

$$f(x_i) = \sum_{m=0}^{M} \alpha_m b_{\gamma_m}(x_i) \tag{1}$$

where α_m is the coefficient for each base learner $b_{\gamma_m}(x) \in \mathcal{B}$. Examples of base learners include linear models, support vector machines, classification, and regression trees (Friedman, 2001; Lu et al., 2020). Additionally, for the most popular tree-based learners set, the GBM turns into Gradient Boosted Decision Trees (GBDTs). GBM aims to obtain the best function set $\hat{f}(x_i) \in \text{lin}\{B\}$ to minimize the given data-fidelity evaluation function (e.g., least squared residual loss for simple regressions).

$$\hat{f}(x_i) = \operatorname{argmin}_{f(x_i) \in \lim\{B\}} \sum_{i=0}^{n} \xi_i(y_i, f(x_i))$$
(2)

where $\xi_i(y_i, f(x_i))$ is the data-fidelity evaluated at the *i*-th feature vector.

Using the defined notations above, the GBM minimizes the loss function by calculating the steepest descent to the objective function defined in Equation (2), where the steepest gradient is determined with line-search on the best base learner parameter set $\hat{\gamma}_m$.

The following research explores the possibility of improving the boosting method performance from many perspectives (Friedman, 2002).

- Introduce a learning rate λ to the updating equation of f(x): $f^{m+1}(x) = f^m(x) + \lambda \rho_m b_{\gamma_m}(x)$. Multiplying λ provides the damping of controlling the rate of descent on the error surface.
- Sampling without replacement from the dataset before the gradient calculation step gives stochasticity to GBM, and greatly improved the performance of the algorithm.
- Using ANOVA decomposition can restrict the depth of the trees, which further controls the order of approximations of GBM: $f(x) = \sum_i f_i(x_i) + \sum_{ij} f_{ij}(x_i, x_j) + \sum_{ijk} f_{ijk}(x_i, x_j, x_k) + \cdots$

Specifically, GBMs can be turned into probabilistic predictors when applying quantile distributions to the response variable. The gradient calculation of τ_m changes to the quantile pseudo-residual $\tau_m = \beta \xi(y_i \ge f(x_i)) - (1 - \beta) \xi(y_i \le f(x_i))$

 $f(x_i)$), where $\beta = \frac{\sum_{i=0}^{n} \omega_i \xi_i(y_i \leq q)}{\sum_{i=0}^{n} \omega_i}$ and q denotes the weighted quantile. With the GBM prediction label of the defined quantile, given a test sample \hat{x}_i , we can obtain the confidence interval σ along with the prediction \hat{y}_i .

3.2. Traveling Salesman Problem with Time Windows (TSP-TW)

The ALS problem involves landing sequencing and landing scheduling, which is a discrete optimization problem in nature. Combinatorial optimization tackles discrete optimization problems from the intersection of combinatorics and theoretical computer science. Combinatorial optimization is widely utilized to solve tasks like resource allocation and scheduling for transportation and supply chains. TSP-TW is a classical combinatorial optimization problem (Alharbi et al., 2021). The original definition of TSP-TW aims at finding the optimal tour that minimizes the length of the tour, and visits each node once within the specified time window $[l_i, u_i]$, where l_i and u_i are the lower and upper bound for visiting time of node *i*. The bounded time windows set time constraints to the agent traveling within the node graph, and mark the significant difference to classical TSP problems. TSP-TW has been applied to bus scheduling and delivery systems (Alharbi et al., 2021). In this work, we propose to use TSP-TW for ALS, and incorporate the machine learning predicted aircraft ETAs into the constraints of TSP-TW.

Define an undirected graph G = (V, A) with a finite set of nodes, $V = \{0, 1, \ldots, n\}$, and a finite set of edges, $A = \{(i, j) | i \neq j, i, j \in V\}$. TSP-TW determines the time t_i that the agent visits node $i \in \{0, 1, \ldots, n\}$. Meanwhile, an additional variable, t_{n+1} , is introduced to represent the completion time of the tour, as the agent has to return to node 0 at the end of the tour. A distance matrix, t_{ij} , records the shortest distance between each node pair, which can be further treated as the scalar transformation of time distance between node pairs (Baker, 1983). Mathematically, the classical formulation of TSP-TW is shown in Equations (3) to (8).

$$\min \quad t_{n+1} \tag{3}$$

subject to

$$t_i - t_0 \ge t_{0i}$$
 $i = 1, 2, \dots, n$ (4)

$$|t_i - t_j| \ge t_{ij}$$
 $i = 2, 3, \dots, n; 1 \le j < i$ (5)

$$t_{n+1} - t_i \ge t_{i0} \qquad i = 1, 2, \dots, n \tag{6}$$

$$t_i \ge 0$$
 $i = 0, 1, \dots, n+1$ (7)

$$l_i \le t_i \le u_i \qquad \qquad i = 1, 2, \dots, n \tag{8}$$

To solve TSP-TW, there are several methods spanning from mathematical programming approaches to heuristic approaches. Mixed-Integer Linear Programming (MILP) techniques are commonly used approaches to solve TSP-TW. Despite the difference between problem setups and applications, researchers propose various methods to solve TSP-TW with MILP for up to 200 clients (Christofides et al., 1981; Baker, 1983; Dumas et al., 1995). Additionally, constraint programming methods are proposed to develop both exact (Pesant et al., 1998) and heuristic (Pesant et al., 1999) solvers for TSP-TW. While in this work, we incorporate the MST into the constraints (Equations (9) to (16)) of the TSP-TW model, keeping the original objective function in Equation (3).

$$t_i \ge t_{0i} \cdot y_{0i} \quad i = 1, 2, \dots, n$$
 (9)

$$t_i - t_j + (u_i - l_j + t_{ij}) \cdot y_{ij} \le u_i - l_j \quad \forall i, j = 1, 2, \dots, n : i \ne j$$
(10)

$$\sum_{i=0} y_{ij} = 1 \qquad j = 1, 2, \dots, n \tag{11}$$

$$\sum_{j=0}^{n} y_{ij} = 1 \qquad i = 1, 2, \dots, n \tag{12}$$

$$t_i + t_{i0} \le t_{n+1}$$
 $i = 1, 2, \dots, n$ (13)

$$\leq t_i \leq u_i \qquad \quad i = 1, 2, \dots, n \tag{14}$$

$$y_{ij} \in \{0,1\} \qquad \forall (i,j) \in \{(i,j): i, j \in 0, 1, ..., n\}$$
(15)

$$\geq 0 \qquad \forall i = 0, 1, ..., n+1$$
 (16)

The objective is to minimize the total landing time for all landing aircraft. u_i and l_i denote the earliest and latest time for aircraft *i* to land, respectively. $u_i - l_i$ indicates the maximum allowed flight time of aircraft *i*, which can reflect the aircraft conditions (e.g., fuel, pilot fatigue level, etc). y_{ij} is the adjacency matrix, defined as,

 l_i

 t_i

$$y_{ij} = \begin{cases} 1, & \text{if aircraft } j \text{ lands right after aircraft } i, \\ 0, & \text{otherwise.} \end{cases}$$
(17)

Equation (10) describes the constraint on the separation requirement between two consecutive intermediate aircraft. t_{ij} denotes the MST from aircraft *i* to aircraft *j*. Section 3.3 will discuss the method used to incorporate GBM predicted MST into t_{ij} . As MST depends on the wake turbulence generated by the leading aircraft, the formulation is an asymmetric TSP-TW problem, indicating $t_{ij} \neq t_{ji}$. The time window for the agent to visit a node corresponds to the specified time range for the aircraft to start to land, considering the fuel consumption and aircraft dynamics. Equations (9) and (13) guarantees that the smallest and largest t_i values. Equations (11), (12) and (15) ensure that each aircraft will land exactly once. Equation (14) introduces the pre-determined time schedule of each aircraft. In practice, we solve the model in Equation (3) with GLPK solver (Makhorin) and Python Optimization Modeling Objects (Pyomo) package (Hart et al., 2017).

3.3. Incorporating Uncertainties of MST Constraints to TSP-TW

As we reviewed earlier, there are tremendous uncertainties associated with the estimated arrival time and minimum separation time. Thus, the proposed study will include uncertainties in the landing scheduling problem to ensure confidence. For each successive landing aircraft pair (i, j), GBM with weighted quantile gives the predicted landing time distributions since entering the extended TMA for variable t_i and t_j from real-world data.

For each successive landing aircraft pair (i, j), GBM with weighted quantile gives the predicted landing time distributions for variable t_i and t_j from realworld data. It is assumed that arrival time for landing aircraft follows i.i.d. Gaussian distributions. The MST is defined as the difference between the two arrival time for the two aircraft (i, j). Thus, the MST can be expressed

$$t_{ij} \sim \mathcal{N}\left(\mathcal{T}_{ij}, \sigma_{ij}\right) \tag{18}$$

where \mathcal{T}_{ij} is the referenced MST between aircraft *i* and *j* by the related authorities (Erzberger et al., 2016). $\sigma_{ij} = \sqrt{\sigma_i^2 + \sigma_j^2}$ represents the uncertainty of MST from the quantified uncertainties (standard deviation) from the arrival time of the two aircraft (i, j). The major reference values of \mathcal{T}_{ij} are listed in Table 1.

Table 1: \mathcal{T}_{ij} : Minimum required time-space (s) used by arrival manager (Erzberger et al., 2016).

Trailing Aircraft					
	Heavy	B757	Large	Small	
Heavy	82	118	118	150	
B757	60	64	64	94	
Large	60	64	64	94	
Small	60	64	64	94	
	Heavy B757 Large	Heavy Heavy 82 B757 60 Large 60	Heavy B757 Heavy 82 118 B757 60 64 Large 60 64	Heavy B757 Large Heavy 82 118 118 B757 60 64 64 Large 60 64 64	

Given a fixed spacing conflict probability P_c , the MST between landing aircraft i and j, \check{t}_{ij} can be calculated,

$$\dot{t}_{ij} = \Phi_{t_{ij}}^{-1}(P_c)$$
 (19)

where t_{ij} forms the separation constraints in Equation (3). By Equation (19), the minimum allowable separation time between two successive landing aircraft pair (i, j) is obtained as t_{ij}^{i} . It is worth pointing out that t_{ij}^{i} is different from t_{ji}^{i} , since the MSTs are significantly impacted by the leading aircraft. Additionally, the predicted mean values of estimated landing times μ_i and μ_j are included in the upper and lower bound $(u_i$ and $l_i)$ of Equation (10) and Equation (14).

In this work, we aim to predict the arrival time from 200 miles of the TMA, and the aircraft can adjust the speed in the en-route phase to reach the scheduled arrival time. The fuel consumption can be limited to a low level if the scheduled arrival time is constrained to a time window around the optimal speed. Thus, fuel consumption is also considered in the constraints. We incorporate the fuel consumption constraints into the calculation of upper bound u_i and lower bound l_i of the time window constraints, adjusted based on the distribution of t_{ij} .

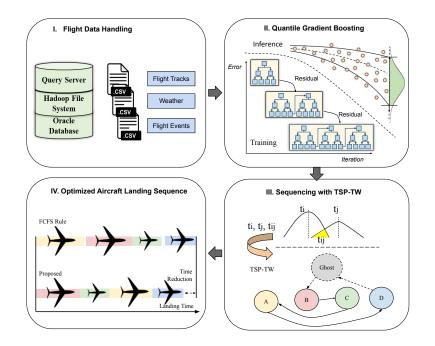


Figure 2: Overview of the proposed machine learning-enhanced optimization model for aircraft landing scheduling.

The complete ALS procedure is shown in Section 3.3. The aviation source data are obtained from the Sherlock Data Warehouse and processed into wellorganized feature representations. The Boosting model takes the processed feature and fits into base learners sequentially, where the residuals are concatenated for the best set of base learners. The boosting model predicts the distribution of the landing time for each landing aircraft t_i , t_j . t_{ij} is further derived as the constraint of TSP-TW for optimal landing sequencing. GBM is trained with real-world air traffic data, to predict the estimated aircraft landing time with associated uncertainty intervals. First, a look-ahead horizon is defined to determine the rolling time window for scheduling. For instance, the TMA ranges from 100 nautical miles to 200 nautical miles from the destination airport. The detected number of aircraft in this area is n. The maximum number of aircraft to be scheduled is constrained to n_{max} to limit the computation complexity for real-time implementation. If $n \ge n_{max}$, the first n_{max} aircraft is selected and performs the landing scheduling, otherwise select all the aircraft in the current horizon. The trained model is used to predict the arrival time of all the affected aircraft. Then the scheduled arrival time is calculated using the algorithm described above.

4. Empirical Data Analysis

In this section, we first investigate several flight delay scenarios via realworld aviation flight recordings. Through the investigations, we discover that the holding pattern is one of the major impact factors leading to flight delays. We propose to explicitly include safety-related flight event counts as the features for GBM to demonstrate effectiveness. A short description of the flight track and flight event data is given.

4.1. Investigation on Flight Delays

Figure 3 shows the relevant time spent from three different distance intervals ([200, 100], [100, 40], [40, 0] nautical miles) away from the terminal. We obtain and visualize the flight track data from Sherlock Data Warehouse (SDW) (Arneson et al., 2019). SDW is a distributed big data platform for data visualization to support air traffic management research. Sherlock includes a database, a web-based user interface, a few data visualization tools, and other services. The flight data is stored in the Integrated Flight Format (IFF). It includes all raw data plus the derived fields such as flight summary, track points, and flight plan. The flight call sign, aircraft type, origin, and destination information. The flight track points are the record of real flight operations. It includes the ground-measured aircraft position in both the spatial and temporal aspects. The format of flight track data in SDW and conversion between WGS84 coordinates to absolute distance has been discussed in previous work (Pang et al., 2022).

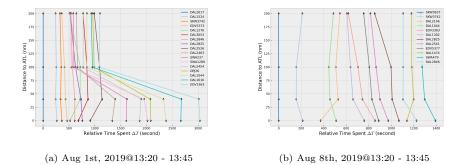


Figure 3: Flight landing progress recording during busy hours. A comparison between two consecutive Mondays. Both days present normal weather conditions.

In Figure 3(a), we visualize the landing aircraft between the time window 13 : 20 and 13 : 45 on Monday, Aug 1st, 2019, during which severe landing flight delays happened. For reference, we also visualize the normal flight landing process of the next consecutive Monday in Figure 3(b). During the given time window, 17 flights entering the 100 nautical mile range from the terminal are

captured by the surveillance radar. Figure 3(a) shows flight delay starts at the 5-th flight.

We draw the complete tracks for 3 landing flights (DAL1276, DAL3053, DAL2526) coming from the northeast towards an east landing, and 7 landing flights coming from the northwest towards an east landing. In Figure 5 and Figure 6, the diamond marks represent the location of reaching 200, 100, 40 NM from the airport center. We gain valuable insights from Figure 5 and Figure 6, a) holding command is the common practice during ALS, and the flight receives a holding command loop around in the airspace; b) holding pattern contributes to the long arrival time within the TMA, and can last for various period; c) holding patter usually happens when the aircraft is in TMA range [100, 40]NM, where FCFS rule takes effect for air traffic control.

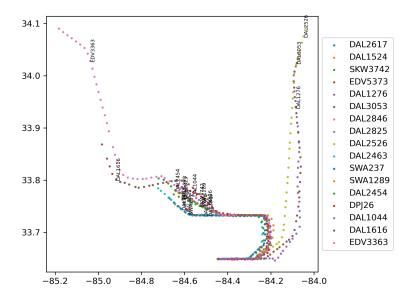


Figure 4: Flight tracks for landing aircraft in Figure 3(a).

It's obvious that holding in the congested near terminal airspace poses a safety concern to air traffic operations, which motivates our proposed method to perform from an extended TMA. In this work, we propose to do ALS from an extended TMA, such that an early landing scheduling can be issued. By doing this, we can alleviate the near terminal airspace complexity, and landing aircraft can adjust the speed profile to account for the issued arrival time, over 100NM away from the terminal.

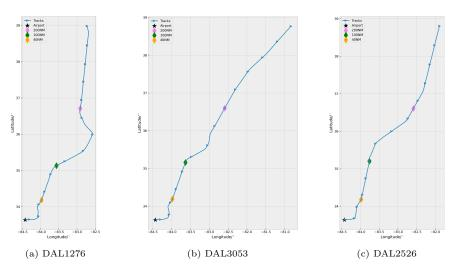


Figure 5: Landing aircraft coming from the northeast for west landing.

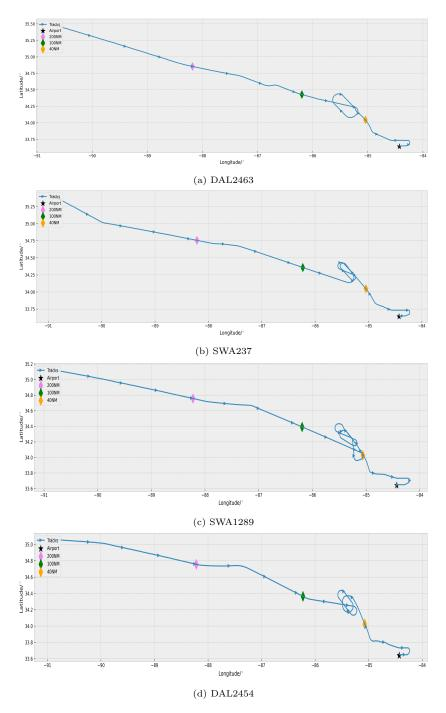


Figure 6: Landing aircraft coming from the northwest for west landing.

4.2. Aviation Data Mining

The aviation data used in this work are obtained from the SDW, where the flight tracks and flight event recordings are of interest, while the weather data are obtained from the open dataset.

4.2.1. Flight Track Recordings

The flight track data takes the standard Integrated File Format (IFF) for aviation standards. The IFF flight track data contains the processed raw flight data collected from FAA facilities across the United States territories, as well as some derived features such as flight summary. We use IFF flight track data from the FAA Atlanta Air Route Traffic Control Center (ARTCC ZTL). ARTCC ZTL covers airspace across Alabama, Georgia, South Carolina, Tennessee, and North Carolina. For a better illustration of ARTCC ATL, Figure 7 shows the flight tracks recorded in ARTCC ZTL.

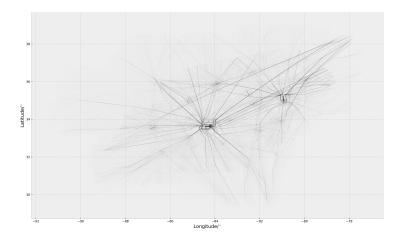


Figure 7: Visualization of IFF flight track data from the FAA Atlanta Air Route Traffic Control Center (ARTCC ZTL) on Aug 1st, 2019 obtained from Sherlock Data Warehouse (Arneson et al., 2019).

IFF flight track data contains the flight operational features (e.g., flight plans, flight callsign), positional features (e.g., coordinates, speed, course), and flight identifiers/codes (e.g., Beacon code, operations type). As discussed in previous sections, we are interested in the features that can represent the status of the target aircraft, as well as the nearby airspace complexity. We select and construct a proper set of features for the prediction of landing aircraft arrival times, as shown in Table 2. These features show an impact on the prediction performances. The aircraft type is obtained from the Sherlock data. We use latitude, longitude, and altitude as the spatial features, each coordinate

Feature Group	Feature Name	Descriptions
	acType	Type of the aircraft
Flight Conditions	Latitude	Latitude
	Longitude	Longitude
	Altitude	Altitude
	Distance	Distance to the destination
	Time	Timestamp
	Hour	Round to the nearest full hour
	GroundSpeed	Aircraft ground speed
	AC_10 (30, 60)mins_ahead	Aircraft count 10 (30, 60) mins ahead
	AC_{10} (30, 60)mins_behind	Aircraft count 10 (30, 60) mins behind
Airspace Complexities	EV_RRT_10 (30, 60)	Reroute event count 10 (30, 60) mins ahead
	EV_LOOP_10 (30, 60)	Looping event count 10 (30, 60) mins ahead
	EV_GOA_10 (30, 60)	Go around event count 10 (30, 60) mins ahead
	windspeed	Wind speed
Weather Conditions	winddir	Wind direction from the true north
	cloudcover	Height of the cloud cover
	visibility	Visibility level
	humidity	Humidity percentage

Table 2: List of Features used in Probabilistic Estimated Arrival Time Prediction Model

is associated with a timestamp. We also round the timestamp to full hours with the assumption that the hours of operation will impact the aircraft's landing time. Additionally, we count the number of aircraft ahead of the target aircraft as the indicators for airspace complexity measure. The airspace complexity largely impacts the workload of the controller, which further leads to potential flight delays due to ATC.

4.2.2. Flight Event Recordings

Flight event recordings are also processed and archived in SDW. IFF flight event data are well-organized tabular format data, instead of time-series coordinates combined with tabular information in flight track data. The timestamp, location, and flight callsign associated with the flight event are stored. Table 3 shows the detailed descriptions of fifteen different flight event types recorded in the data. We identify three safety-related flight events. Similarly, we process the feature based on the timestamp that the target landing aircraft reaches the defined TMA, which has the same levels (e.g., 10min, 30min, 60min). We count the number of flight events that happened ahead or behind the target aircraft for each level. In such a way, we obtain the flight event recordings as the predicted safety indicators for the target aircraft. Table 2 lists the name of the flight events processed.

Table 3: List of flight event types in IFF flight event data. The three safety-related flight events are EV_RRT, EV_LOOP, and EV_GOA.

Event Type	Descriptions			
EV_TOF	Take off event; defined when the aircraft crosses the			
EV_101	departure runway threshold/aircraft wheels come off the pavement.			
EV_USER	User event; a flexible event defined by users preference			
EV_USER	(e.g., how many times an airplane goes into a center, different volume definitions).			
EV_MOF	Mode of flight; a measure of aircraft trajectory in the			
EV_MOF	vertical domain (e.g., descending level, climbing level).			
EV_INIT	Indicator of flight track beginning recorded by the facility surveillance system.			
EV_TRNS	Transition from above/below altitude. Not often used.			
EV_XING	Crossing event; defined when aircraft is crossing between different spaces.			
EV_RRT	Reroute event; defined when there is a new flight plan issued.			
Ev_mm	Issuing reroutes significantly increases the workload of the ATC, which poses safety concerns.			
EV_TOC	Top of climb; defined when the aircraft reaches the cruise altitude.			
EV_TOD	Top of descend; defined when the aircraft starts to descend from the cruise altitude.			
EV_PXCP	Unknown event type.			
EV_LND	Landing event; defined when the arrival aircraft passes the arrival runway threshold.			
EV_LOOP	Holding event; defined when the aircraft is circling around in the trajectory.			
EV_LOOF	Looping in the TMA increases airspace complexity and leads to safety concerns.			
EV_STOL	Holding end; defined when the LOOP event ended.			
EV_STOP	Indicator of stopping flight track recording by the surveillance systems.			
EV_GOA	Go around event; defined when the aircraft aborted landing in final approach			
Ev_GOA	or after touchdown. Go around is a major safety concern.			

4.2.3. Weather Features

Weather impact is a critical factor of aviation safety and is thus non-negligible in aviation operations. In this work, we also explore performance improvement in machine learning with explicit weather feature inputs. We obtain the wind speed, wind direction, cloud cover, visibility, and humidity near KATL. We use the hourly weather features to record and refer to the full-hour flight monitoring records in Table 2 to build the final feature table for ML prediction.

5. Case Study on Scheduling

In this section, we introduce machine learning prediction and flight delay optimization case studies. First, the performance evaluation metrics are briefly discussed. Then, we explain the condition-based machine learning predictor for improved performance, where the processed features are classified based on the number of looping event counts. Last, we show that the proposed machine learning-enhanced TSP-TW solution can achieve a shorter total landing time compared to FCFS, for all of the landing aircraft within a time window.

5.1. Performance Evaluation Metrics

Proper performance evaluation metrics are required to select the best parameter setup for the machine learning model. Considering a supervised regression problem, we propose three cost functions to address various statistical behaviors. Define a predicted label y_i and the ground truth \hat{y}_i , we have,

Mean Absolute Error (MAE): MAE is the arithmetic average of the absolute errors between predicted labels and ground truth labels. MAE is a commonly used metric in forecasting and prediction objectives. MAE weighs each sample at the same scale.

$$\mathsf{MAE} = \frac{1}{n} \sum_{i=0}^{n} |y_i - \hat{y}_i|$$
(20)

Root Mean Squared Error (RMSE): RMSE is an alternative to MAE, which share the same drawbacks. RMSE is sensitive to outliers, where a significantly bad prediction aggravates the overall performance measure. This skews the evaluation results towards overestimating the models' badness.

$$\mathsf{RMSE} = \sqrt{\frac{1}{n} \sum_{i=0}^{n} (y_i - \hat{y}_i)^2}$$
(21)

Root Mean Squared Log Error (RMSLE): In ALS predictions, severe delays can happen due to various reasons, which are treated as outliers in datadriven prediction. These outliers are unlikely to be captured by predictors and result in overestimating of model's badness. This can be misleading. We propose to use RMSLE, as shown in Equation (22). RMSLE is viewed as the RMSE of log-transformed prediction and log-transformed ground truth. RMSLE is preferred as we need to avoid over-penalizing severe delay scenarios, which helps select the best model parameters.

$$\mathsf{RMSLE} = \sqrt{\frac{1}{n} \sum_{i=0}^{n} [\log(y_i + 1) - \log(\hat{y}_i + 1)]^2}$$
(22)

5.2. Prediction Analysis

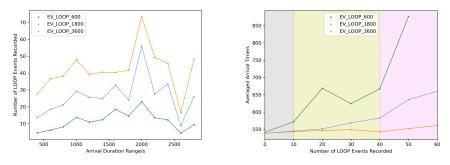
The model development/training phase has two objectives, predicting the ETA distributions with GBM and formulating the predicted values into optimization for the demonstration of case studies. The first part requires model-tuning efforts. We tackle this from three aspects,

Parameters	Definition	Search Space	
learn_rate	The learning rate for the optimizer.	[0.05, 0.1]	
max_depth	The maximum tree depth.	[7, 8, 9, 10, 11, 12]	
sample_rate	The sample without replacement rate	[0.8, 1.0]	
	along the feature dimension.	[0.0, 1.0]	
col_sample_rate	The sample without replacement rate	[0.5, 0.6, 0.7, 0.8]	
	along the sample dimension.	[0.0, 0.0, 0.1, 0.0]	

Table 4: GBM Hyperparameters and Search Space for Grid Search

Grid Search is common practice to fine-tune parameterized machine learning predictors, to find the best combination of modifiable hyperparameters. For the GBM used in this work, we are especially interested in the following hyperparameters, a) the learning rate controlling the step size of optimization (efficiency); b) the maximum tree depth to control the order of approximations (accuracy); c) the data sampling rate along the feature and sample dimension (stochasticity). More discussion of b) and c) is in Section 3.1. We list the search space of this study in Table 4.

Domain Knowledge and human intelligence can benefit data-driven models. In Section 4.1, we have discovered the impact of holding patterns on flight delays. The holding pattern is recorded as a looping event in the IFF flight event recordings. Airspace complexity is represented by the number of nearby aircraft of the target landing aircraft. As discussed in Section 4.2.1 and Section 4.2.2, we implicitly include the airspace complexity measurements and flight event number that happened within the certain time range of the target landing aircraft. Lastly, weather features are critical for aviation operations and thus are non-negligible when building ML predictors.



(a) Looping Event Counts v.s. Time Spent from 100NM to 40NM

(b) Averaged Time Spent from 100NM to 40NM v.s. Looping Event Counts

Figure 8: Data analysis to identify the reasonable conditions for conditioned prediction. The legend stands for the number of event looping events 600/1, 800/3, 600 seconds ahead/behind the current timestamp.

Divide-and-Conquer stands for gaining and maintaining outstanding ML performance divisively. We propose conditional GBM, which pre-filters the data samples based on the number of looping event counts, to gain exceptional prediction capability. Figure 8 shows the statistical analysis between the number of flight events and the arrival aircraft landing time within the [100, 40]NM range. Figure 8(a) shows a non-monotonic trend, where an obvious drop of looping events is presented when the arrival time is greater than 2,500 seconds. However, from Figure 8(b), we notice there are approximately three stages along with the increase of looping event counts. We separate the entire dataset into three parts and trained with separate GBM models. We discuss each of the separations as,

- Stage I (EV_LOOP ≤ 10): In this stage, minimum flight event conditions exist, where the arrival time duration is near optimal. At this stage, the arrival time increase is not significant.
- Stage II ($10 < \text{EV}_{\text{LOOP}} \le 40$): The steady growth stage. At this stage,

the arrival time duration is steadily growing with the increase of looping event counts.

• Stage III (EV_LOOP > 40): The rapidly increasing stage. The arrival time sharply increases when the number of looping events increases.

We collect and process the flight track and flight event data for August 2019 at ARTCC ZTL. A total of 28, 181 well-structured arrival flight information are obtained, with the feature set described in previous sections. Then, the data is filtered for three stages based on the EV_LOOP_600 feature. For each stage, we further separate the data into training, validations, and testing set. The training and validation sets are used for GBM training and fine-tuning, and the testing set is used for prediction case studies.

In Table 5, we evaluate the performance of the three-stage model using the testing dataset and compare it with the unconditional method without considering different growth behaviors. Including the flight event-related features and weather features boost the model performance by a large margin, while the conditioned predictor further refines the results. Figure 9 shows the evaluation results in comparison for unconditioned predictions and conditioned predictions. Figure 10 shows the corresponding variable (feature) importance for conditioned predictors. For stage I, the conditioned prediction doesn't significantly improve the prediction accuracy. At this stage, the number of looping events is not a critical variable for the GBM. The ground speed is prominently dominant in the stage I predictions. However, for stage II and stage III, the conditioned predictor greatly enhanced the performance. At stage II, the type of aircraft shows nearly the same variable importance as the ground speed. Notably, at stage III, the ground speed turns into a less critical factor contributing to the overall model performance. The airspace complexity factors, geological information, weather features, and flight safety-related events are essential.

Model	RMSE	MAE	RMSLE
Predictor	118.147	42.139	1.136
Predictor w/ Events	93.784	38.085	1.011
Predictor w/ Weather	98.872	37.766	0.099
Predictor w/ Events and Weather	83.022	36.739	0.096
Conditioned Predictor w/ Events and Weather	78.181	35.690	0.096

Table 5: GBM Evaluation Results on the Testing Dataset (in seconds)

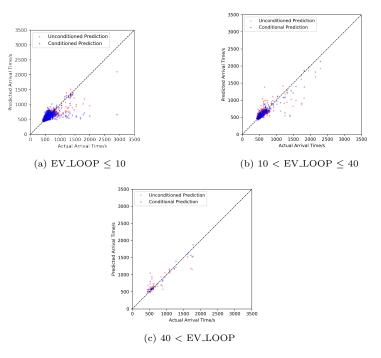
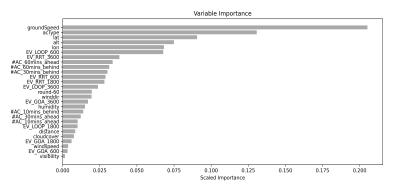
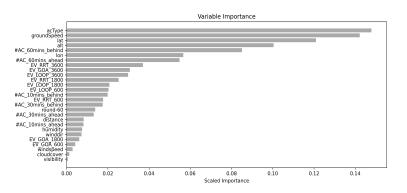


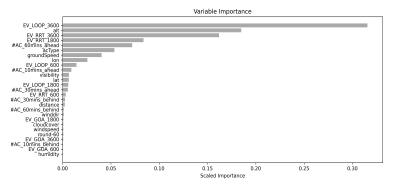
Figure 9: Splitting the Testing Set: Unconditioned Prediction v.s. Conditioned Prediction



(a) Variable Importance: EV_LOOP \leq 10



(b) Variable Importance: $10 < \text{EV}_{\text{LOOP}} \le 40$



(c) Variable Importance: 40 < EV_LOOP

Figure 10: Variable importance for three divisive predictors. The importance of the speed profile keeps decreasing with the increase in the number of looping events. In (c), the dominant variables are airspace complexity, and safety-related event counts.

5.3. ALS Case Studies

In this section, we discuss real-world demonstration case studies. At first, we define the problem horizon by visualizing and analyzing the real-world data. Figure 11 shows the scatter plot of time spent for approaching flights around KATL TML on Aug 1st, 2019. The increased scatter density indicates the business of aviation operations at a certain timestamp. The Y-axis denotes the flight time from 100NM to 40NM away from the terminal TMA. It's clear that the normal time spent should be lower than 1,000s, which are also crossreferenced by Figure 1(a) and Figure 3(b). Based on these, we conclude that there are three severely delayed time ranges, starting from 13:00, 16:00, and 21:00, approximately. In this demonstration, we present three case studies. In the first scenario, we take 9 successive landing flights from 13:20 to 13:45 and show the trajectories in Figure 12(a). These landing flights mostly follow two groups of landing procedures. The first group of 6 flights came from the west side of KATL for a west landing on KATL runway 26R, while another group of landing aircraft came from the northeast for the same west landing at 26R. Similarly, in the second case study, we set the time duration starting from 16:00 to 16:30. Case II has three groups of landing procedures, where flight EDV3441 and DAL2794 maneuvered for west landing ahead of time. Case III considers all west landing scenarios within the 200NM TMA. The selection of time windows is based on the availability of aircraft landing on the same runway, and the scalability of the TSP-TW solver.

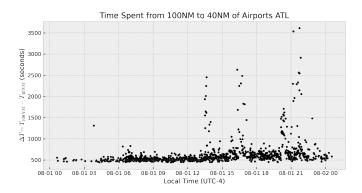
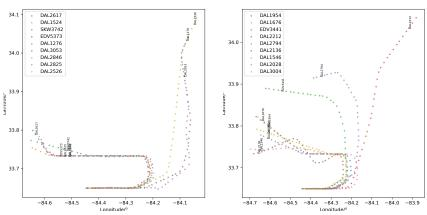
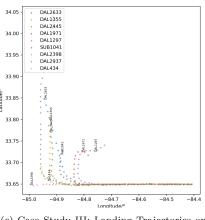


Figure 11: Scatter plot of flight times around KATL TMA on Aug 1st, 2019. This figure shows that there are three severe delay periods, starting from around 13:20, 16:00, 21:00, respectively.



(a) Case Study I: Landing Trajectories on KATL Runway 26R

(b) Case Study II: Landing Trajectories on KATL Runway 26R



(c) Case Study III: Landing Trajectories on KATL Runway 26R

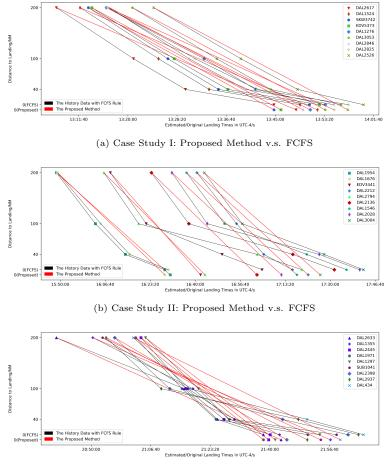
Figure 12: Visualization of landing trajectories for two case studies on KATL Runway 26R: a) 13:20 to 13:45, Aug 1st, 2019; b) 16:00 - 16:30, Aug 1st, 2019; c) 21:00 - 21:20, Aug 1st, 2019.

From GBM, we obtain the distributions for successive landing aircraft pair $t_i \sim \mathcal{N}(\mu_i, \sigma_i), t_j \sim \mathcal{N}(\mu_j, \sigma_j)$. To determine the \mathcal{T}_{ij} for various aircraft types, we refer to FAA Order JO 7360.1H (FAA, 2023-03-27). Following Equation (18), we obtain the distribution of t_{ij} . Given the separation violation probability, we can estimate the probability intervals with numerical tools. In this way, we obtain t_{ij}^* , u_i , and l_i from the learning of historical data. Then, we incorporate the learned parameters into the formulation of TSP-TW and solve with Python optimization solvers (Hart et al., 2017). It's worth pointing out that, the aircraft involved in our case studies are classified as medium size aircraft. Based on Table 1, we choose the *Large-Large* minimum separation threshold, 64 seconds, for our case studies. We set the number of landing aircraft to 9 for both cases due to the computational complexity, which corresponds to at least ~ 10min

optimization horizon in extreme scenarios. The exploration of other efficient solvers for MILP is beyond the focus of this study.

Table 6: The detailed ALS results for three case studies. The determination of the case study windows has been discussed. Depending on FAA Order JO 7360.1H (FAA, 2023-03-27), all of the aircraft involved in these case studies belong to the medium-weight class. Referring to Table 1, we use the Large-Large \mathcal{T}_{ij} to be fixed at 64. All of the Unix timestamps contained in the data have been transformed to the local time zone at ARTCC ZTL (UTC-4).

	Case Study I: 13:20 - 13:45						
Entering	Callsign	AcType	$\mathcal{T}_{ij}/\mathrm{s}$	Landing	Landing	σ_{ij}/s	
Sequence	0		.97	.97	Sequence	Time	0 ij/5
1	DAL2617	B712	64	3	13:48:32	4.52	
2	DAL1524	B752	64	4	13:49:45	6.35	
3	SKW3742	CRJ2	64	1	13:44:47	5.15	
4	EDV5373	CRJ7	64	7	13:53:28	0.15	
5	DAL1276	MD88	64	5	13:50:56	3.00	
6	DAL3053	MD88	64	2	13:45:58	2.52	
7	DAL2846	MD88	64	6	13:52:09	5.30	
8	DAL2825	B738	64	8	13:54:59	21.24	
9	DAL2526	MD88	64	9	13:57:17	8.17	
Case Study II: 16:00 - 16:30							
Entering	Callsign	AcType	$\tau_{\rm ell}$	Landing	Landing	- /	
Sequence	Cansign	Actype	$\mathcal{T}_{ij}/\mathrm{s}$	Sequence	Time	σ_{ij}/s	
1	DAL1954	A321	64	2	16:30:46	26.42	
2	DAL1676	MD88	64	1	16:28:45	35.36	
3	EDV3441	CRJ9	64	3	16:41:59	4.88	
4	DAL2212	B712	64	5	17:02:53	16.63	
5	DAL2794	B739	64	6	17:11:57	27.68	
6	DAL2136	MD90	64	8	17:21:53	104.62	
7	DAL1546	A321	64	7	17:17:42	145.11	
8	DAL2028	A321	64	4	16:43:40	163.95	
9	DAL3004	B739	64	9	17:26:21	158.20	
	С	ase Study	III: 21:0	00 - 21:20			
Entering	Callsign	AcType	$\mathcal{T}_{ij}/\mathrm{s}$	Landing	Landing	σ_{ij}/s	
Sequence	0	Actype	/ij/5	Sequence	Time	Uij/S	
1	DAL2633	B739	64	4	21:43:07	25.72	
2	DAL1355	B739	64	3	21:41:29	76.47	
3	DAL2445	B712	64	5	21:44:45	2.03	
4	DAL1971	MD88	64	1	21:38:12	18.37	
5	DAL1297	MD88	64	7	21:54:14	7.54	
6	SUB1041	B190	64	8	21:56:57	9.69	
7	DAL2398	B712	64	6	21:50:28	5.69	
8	DAL2937	A321	64	2	21:39:54	125.96	
9	DAL434	MD90	64	9	21:59:42	19.57	



(c) Case Study III: Proposed Method v.s. FCFS

Figure 13: Experiment results for three case studies with landing flight: a) 13:20 to 13:45, Aug 1st, 2019; b) 16:00 to 16:30, Aug 1st, 2019; c) 21:00 to 21:20, Aug 1st, 2019. It's obvious that the proposed method requires a shorter time than the actual landing time recorded in real-world data, where FCFS rules are applied to ATC. The average landing time reduction across three case studies is 17.2%

We list the detailed landing scheduling results in Table 6 and Figure 13. Table 6 gives the original sequence of landing aircraft entering the 100 NM TMA, and their predicted corresponding landing sequence, and estimated landing time from the proposed method. The MSTs between two successive landing aircraft comply with FAA regulations while incorporating additional uncertainties learned from aviation history recordings. Figure 13 compares the total landing time between the FCFS rule (history recordings) and the proposed methods. As mentioned in Section 3, the straightforward objective is to achieve a shorter total landing time for all the landing aircraft heading the same run-

way. In Figure 13, we color the optimized landing time in red, and the total landing time for all the aircraft is the landing time difference between the first landed aircraft and the last landed aircraft (i.e., in case I, the time duration between 13:44:47 for SKW3742 and 13:57:17 for DAL2526 is 12 minutes and 30 seconds). The average landing time reduction reaches 17.2% across three case studies. The reasons for improved performance are two folds, (a) The proposed method takes advantage of the prediction power of machine learning tools by estimating the landing time distributions for each landing aircraft from historical patterns, based on several related factors (number of flight events ahead, aircraft performance factors like speed). The predicted landing time further calculates the minimum separation time of the leading aircraft, which calibrates the sub-optimal landing buffer time using the *reliability* concept developed in Balakrishnan and Chandran (2010). (b) By incorporating the calibrated minimum separation time into the Optimization constraints, and time-constrained traveling salesman problem, the proposed method is able to find the optimal landing sequence that minimizes the total time required while satisfying the landing time interval for each aircraft. We notice that in our case studies, the number of shifts for the landing aircraft is up to 6, where a higher shifts number leads to a shorter total landing time (Lee, 2008)

Additionally, the proposed method requires the speed up in velocity profiles for several aircraft to meet the landing sequence, which leads to the discussion on aviation sustainability.

Although aircraft emissions only account for a small percentage of total CO₂ emissions globally, they have a more significant impact on climate change due to their high-altitude release, and the associated contrails can amplify its warming potential. Innovations towards aviation sustainability come from three folds, (a) Aircraft technology advancement involves using lightweight materials, advanced aerodynamics, and alternative propulsion technologies like electric and hybrid-electric systems (e.g., GE Hybrid Engine). (b) alternative fuels include recycled fuels, blended fuels, or even zero-emission hydrogen fuels (e.g., sustainable fuels). (c) improve ATM efficiency with operational optimization can lead to more direct fuel consumption reduction. Following (c), various research works are proposed to include fuel consumption factors in the aircraft landing scheduling process.

Neuman and Erzberger (1991) discover that if an aircraft is allowed to speed up in TMA, and land before the earliest landing time, there will potentially be significant landing time reductions to the following aircraft. However, this obviously leads to additional fuel consumption. H. Lee Lee and Balakrishnan (2008a,b); Lee (2008) investigated the tradeoff between landing scheduling algorithms and fuel consumption. Specifically, the tradeoff between speedup (time advance) and fuel consumption is investigated. Based on their aircraft landing cost model, they discover that (i) the optimization shows that allowing up to 3 minutes of time advance is optimal in most tested cases. Beyond 3 minutes, the extra fuel burn negates the savings from the reduced delay; (ii) the benefits of time advance in reducing fuel costs diminish as the number of precedence constraints (e.g. from overtaking restrictions) increases. A heavily constrained sequence leaves little flexibility to take advantage of time advance; (iii) while reducing average delay generally reduces fuel costs, the minimum fuel cost solution sometimes has higher delays than the minimum delay solution; (iv) there is no single optimal tradeoff - the balance depends on operational constraints, aircraft types, and fuel/delay costs. Overall, they provide an approach to investigate the best tradeoff given specific conditions. In recent years, there are some efforts on co-optimizing the delays and fuel costs (Rodríguez-Díaz et al., 2019). The ε -constraint method is shown to reduce up to 4.5% total fuel consumption in a real-world case study in Madrid, Spain. However, they notice the increased computation complexity and that heavy congestion reduces opportunities for improvement, which can be the intended usage of such models.

6. Conclusions

In this work, we propose a novel machine learning-enhanced aircraft landing scheduling algorithm, which provides a new conceptual design to avoid significant delays with safety constraints. First, the aircraft landing scheduling algorithm is formulated into a time-constrained traveling salesman problem. Being machine learning-enhanced, we incorporate machine learning-predicted results into several safety-related constraints of the time-constrained traveling salesman problem formulation. Regarding the machine learning prediction algorithm, we propose explicitly introducing nearby flight event situations and airspace complexity measurements into the conditional data-driven learner, which greatly enhances the prediction accuracy. The variable importance analysis suggests that aircraft type, ground speed, distance to destination, and airspace density are key factors affecting arrival time prediction accuracy. Finally, we evaluate and compare the performance of the proposed method through real-world case studies during peak hours at ARTCC ZTL. Various uncertainties from aircraft, speed, and airspace density are included. The key concept is to optimize the scheduling using enhanced operational predictability combining advanced instruments (e.g., ADS-B) and data analysis (e.g., arrival time prediction model in this study).

Insights A few insights are discussed based on the current investigation, and a few potential research directions are suggested.

- The scalability of this work can be improved. In extreme cases, the current optimization horizon corresponds to a planning horizon of ~ 10mins. Dynamic scheduling with rolling window horizons can be integrated with the current method to extend the proposed method for a longer planning horizon. The performance of this extension can also be evaluated.
- The proposed study focuses on the methodology demonstration and only uses limited data at one ARTCC. A significant amount of data collection and validation at multiple airports is suggested. Model adaptiveness and generalization enhancements to multiple airports can be helpful.

- Weather is an important factor affecting arrival time prediction. The proposed model only considers weather on the hourly level. In future investigations, a finer-grided weather feature dataset shall be selected to validate the weather inclusion impact.
- Aircraft performance variables (i.e., fuel consumptions) are another group of critical factors to flight operations, as it directly impacts operating costs and environmental sustainability. We suggest including aircraft performance measures in the optimization formulation such that fuel efficiency can be directly addressed.
- Another important research direction is multi-runway aircraft landing scheduling, which can be especially important for ATC of major international airports. The multi-runway scheduling problem is more challenging, and significant further study is needed. Both hierarchical and concurrent optimization can be used based on our beliefs. Performance evaluation and scalability need to be balanced for decision support.

Acknowledgment

The research reported in this paper was supported by funds from NASA University Leadership Initiative program (Contract No. NNX17AJ86A, PI: Yongming Liu, Technical Officer: Anupa Bajwa). The support is gratefully acknowledged.

References

- Abela, J., Abramson, D., Krishnamoorthy, M., De Silva, A., Mills, G., 1993. Computing optimal schedules for landing aircraft, in: proceedings of the 12th national conference of the Australian Society for Operations Research, Adelaide, Citeseer. pp. 71–90.
- Alharbi, M.G., Stohy, A., Elhenawy, M., Masoud, M., El-Wahed Khalifa, H.A., 2021. Solving traveling salesman problem with time windows using hybrid pointer networks with time features. Sustainability 13, 12906.
- Arneson, H.M., Hegde, P., La Scola, M.E., Evans, A.D., Keller, R.M., Schade, J.E., 2019. Sherlock data warehouse. Technical Report. National Aeronautics and Space Administration.
- Artiouchine, K., Baptiste, P., Dürr, C., 2008. Runway sequencing with holding patterns. European Journal of Operational Research 189, 1254–1266.
- Atkin, J.A., Burke, E.K., Greenwood, J.S., Reeson, D., 2007. Hybrid metaheuristics to aid runway scheduling at london heathrow airport. Transportation Science 41, 90–106.

- Ayhan, S., Costas, P., Samet, H., 2018. Predicting estimated time of arrival for commercial flights, in: Proceedings of the 24th ACM SIGKDD International Conference on Knowledge Discovery & Data Mining, pp. 33-42. doi:https: //doi.org/10.1145/3219819.3219874.
- Bai, X., Weitz, L.A., Priess, S., . Evaluating the impact of estimated time of arrival accuracy on interval management performance, in: AIAA Guidance, Navigation, and Control Conference. URL: https:// arc.aiaa.org/doi/abs/10.2514/6.2016-1852, doi:10.2514/6.2016-1852, arXiv:https://arc.aiaa.org/doi/pdf/10.2514/6.2016-1852.
- Baker, E.K., 1983. An exact algorithm for the time-constrained traveling salesman problem. Operations Research 31, 938–945.
- Balakrishnan, H., Chandran, B., 2006. Scheduling aircraft landings under constrained position shifting, in: AIAA guidance, navigation, and control conference and exhibit, p. 6320. doi:https://doi.org/10.2514/6.2006-6320.
- Balakrishnan, H., Chandran, B.G., 2010. Algorithms for scheduling runway operations under constrained position shifting. Operations Research 58, 1650– 1665.
- Beasley, J.E., Krishnamoorthy, M., Sharaiha, Y.M., Abramson, D., 2000. Scheduling aircraft landings—the static case. Transportation science 34, 180– 197.
- Beasley, J.E., Krishnamoorthy, M., Sharaiha, Y.M., Abramson, D., 2004. Displacement problem and dynamically scheduling aircraft landings. Journal of the operational research society 55, 54–64.
- Beasley, J.E., Sonander, J., Havelock, P., 2001. Scheduling aircraft landings at london heathrow using a population heuristic. Journal of the operational Research Society 52, 483–493.
- J.V., J., Sharma, Benavides, Kaneshige, S., Panda, R., Steglinski. M.. 2014.Implementation of a trajectory prediction function for trajectory based operations, in: AIAA Atmospheric Flight Mechanics Conference, p. 2198. URL: https://arc.aiaa. org/doi/abs/10.2514/6.2014-2198, doi:10.2514/6.2014-2198. arXiv:https://arc.aiaa.org/doi/pdf/10.2514/6.2014-2198.
- Bennell, J.A., Mesgarpour, M., Potts, C.N., 2017. Dynamic scheduling of aircraft landings. European Journal of Operational Research 258, 315–327.
- Bianco, L., Dell'Olmo, P., Giordani, S., 1999. Minimizing total completion time subject to release dates and sequence-dependentprocessing times. Annals of Operations Research 86, 393–415.
- Bianco, L., Dell'Olmo, P., Giordani, S., 2006. Scheduling models for air traffic control in terminal areas. Journal of Scheduling 9, 223–253.

- Bolić, T., Ravenhill, P., 2021. Sesar: The past, present, and future of european air traffic management research. Engineering 7, 448–451.
- Boysen, N., Fliedner, M., 2011. Scheduling aircraft landings to balance workload of ground staff. Computers & Industrial Engineering 60, 206–217.
- Brentnall, A.R., 2006. Aircraft arrival management. Ph.D. thesis. University of Southampton.
- Chakrabarty, N., Kundu, T., Dandapat, S., Sarkar, A., Kole, D.K., 2019. Flight arrival delay prediction using gradient boosting classifier, in: Emerging technologies in data mining and information security. Springer, pp. 651–659.
- Christofides, N., Mingozzi, A., Toth, P., 1981. State-space relaxation procedures for the computation of bounds to routing problems. Networks 11, 145–164.
- Ciesielski, V., Scerri, P., 1997. An anytime algorithm for scheduling of aircraft landing times using genetic algorithms. Australian Journal of Intelligent Information Processing Systems 4, 206–213.
- Ciesielski, V., Scerri, P., 1998. Real time genetic scheduling of aircraft landing times, in: 1998 IEEE International Conference on Evolutionary Computation Proceedings. IEEE World Congress on Computational Intelligence (Cat. No. 98TH8360), IEEE. pp. 360–364.
- D'Ariano, A., Pacciarelli, D., Pistelli, M., Pranzo, M., 2015. Real-time scheduling of aircraft arrivals and departures in a terminal maneuvering area. Networks 65, 212–227.
- D'Ariano, A., Pistelli, M., Pacciarelli, D., 2012. Aircraft retiming and rerouting in vicinity of airports. IET Intelligent Transport Systems 6, 433–443.
- Dhief, I., Wang, Z., Liang, M., Alam, S., Schultz, M., Delahaye, D., 2020. Predicting aircraft landing time in extended-tma using machine learning methods, in: ICRAT 2020, 9th International Conference for Research in Air Transportation.
- Ding, Y., Valasek, J., 2007. Aircraft landing scheduling optimization for single runway noncontrolled airports: Static case. Journal of guidance, control, and dynamics 30, 252–255.
- Dumas, Y., Desrosiers, J., Gelinas, E., Solomon, M.M., 1995. An optimal algorithm for the traveling salesman problem with time windows. Operations research 43, 367–371.
- Ernst, A.T., Krishnamoorthy, M., Storer, R.H., 1999. Heuristic and exact algorithms for scheduling aircraft landings. Networks: An International Journal 34, 229–241.

- Erzberger, H., Nikoleris, T., Paielli, R.A., Chu, Y.C., 2016. Algorithms for control of arrival and departure traffic in terminal airspace. Proceedings of the Institution of Mechanical Engineers, Part G: Journal of aerospace engineering 230, 1762–1779.
- FAA, 2020. Air traffic by the numbers. https://www.faa.gov/air_traffic/ by_the_numbers/media/Air_Traffic_by_the_Numbers_2020.pdf.
- FAA, 2023-03-27. FAA ORDER JO 7360.1H. https://www.faa.gov/ regulations_policies/orders_notices/index.cfm/go/document. information/documentID/1041713.
- FAA, M., 2013. Nextgen implementation plan. Washington, DC, Available: http://www.faa.gov/nextgen/media/ng2011implementationplan. pdf (accessed March 18, 2011).
- FAA-APO-100, 2019. Cost of delay estimates. https://www.faa.gov/data_ research/aviation_data_statistics/media/cost_delay_estimates. pdf.
- Farah, I., Kansou, A., Yassine, A., Galinho, T., 2011. Ant colony optimization for aircraft landings, in: 2011 4th international conference on logistics, IEEE. pp. 235–240.
- Faye, A., 2015. Solving the aircraft landing problem with time discretization approach. European Journal of Operational Research 242, 1028–1038.
- Friedman, J., Hastie, T., Tibshirani, R., 2000. Additive logistic regression: a statistical view of boosting (with discussion and a rejoinder by the authors). The annals of statistics 28, 337–407.
- Friedman, J.H., 2001. Greedy function approximation: a gradient boosting machine. Annals of statistics, 1189–1232.
- Friedman, J.H., 2002. Stochastic gradient boosting. Computational statistics & data analysis 38, 367–378.
- Ging, A., Engelland, S., Capps, A., Eshow, M., Jung, Y., Sharma, S., Talebi, E., Downs, M., Freedman, C., Ngo, T., et al., 2018. Airspace Technology Demonstration 2 (ATD-2) Technology Description Document (TDD). Technical Report.
- Glina, Y., Jordan, R., Ishutkina, M., 2012. A tree-based ensemble method for the prediction and uncertainty quantification of aircraft landing times, in: American Meteorological Society–10th Conference on Aritificial Intelligence Applications to Environmental Science, New Orleans, LA.
- Grinsztajn, L., Oyallon, E., Varoquaux, G., 2022. Why do tree-based models still outperform deep learning on typical tabular data? Advances in Neural Information Processing Systems 35, 507–520.

- Hart, W.E., Laird, C.D., Watson, J.P., Woodruff, D.L., Hackebeil, G.A., Nicholson, B.L., Siirola, J.D., 2017. Pyomo-optimization modeling in python. volume 67. Springer.
- Hu, X.B., Chen, W.H., 2005. Genetic algorithm based on receding horizon control for arrival sequencing and scheduling. Engineering applications of artificial intelligence 18, 633–642.
- Huang, H., Roy, K., Tomlin, C., 2007. Probabilistic estimation of statedependent hybrid mode transitions for aircraft arrival time prediction, in: AIAA Guidance, Navigation and Control Conference and Exhibit, p. 6695. URL: https://arc.aiaa.org/doi/abs/10.2514/6.2007-6695, doi:10.2514/6.2007-6695.
- Huet, D., Booth, D., Pickup, S., 2016. A-cdm impact assessment-final report. EUROCONTROL, March .
- Ikli, S., Mancel, C., Mongeau, M., Olive, X., Rachelson, E., 2021. The aircraft runway scheduling problem: A survey. Computers & Operations Research 132, 105336.
- Jetzki, M., 2009. The propagation of air transport delays in europe. Master's thesis, RWTH Aachen University, Airport and Air Transportation Research .
- Jones, D.G., Endsley, M.R., 1996. Sources of situation awareness errors in aviation. Aviation, space, and environmental medicine .
- Kafle, N., Zou, B., 2016. Modeling flight delay propagation: A new analyticaleconometric approach. Transportation Research Part B: Methodological 93, 520–542.
- Khassiba, A., Bastin, F., Cafieri, S., Gendron, B., Mongeau, M., 2020. Twostage stochastic mixed-integer programming with chance constraints for extended aircraft arrival management. Transportation Science 54, 897–919.
- Khassiba, A., Bastin, F., Gendron, B., Cafieri, S., Mongeau, M., 2019. Extended aircraft arrival management under uncertainty: A computational study. Journal of Air Transportation 27, 131–143.
- Krozel, J., Lee, C., Mitchell, J., 1999. Estimating time of arrival in heavy weather conditions, in: Guidance, Navigation, and Control Conference and Exhibit, p. 4232.
- Lee, H., 2008. Tradeoff evaluation of scheduling algorithms for terminal-area air traffic control. Ph.D. thesis. Massachusetts Institute of Technology.
- Lee, H., Balakrishnan, H., 2008a. Fuel cost, delay and throughput tradeoffs in runway scheduling, in: 2008 American Control Conference, IEEE. pp. 2449– 2454.

- Lee, H., Balakrishnan, H., 2008b. A study of tradeoffs in scheduling terminalarea operations. Proceedings of the IEEE 96, 2081–2095.
- Liu, F., Sun, J., Liu, M., Yang, J., Gui, G., 2020. Generalized flight delay prediction method using gradient boosting decision tree, in: 2020 IEEE 91st Vehicular Technology Conference (VTC2020-Spring), IEEE. pp. 1–5.
- Loft, S., Sanderson, P., Neal, A., Mooij, M., 2007. Modeling and predicting mental workload in en route air traffic control: Critical review and broader implications. Human factors 49, 376–399.
- Lu, H., Karimireddy, S.P., Ponomareva, N., Mirrokni, V., 2020. Accelerating gradient boosting machines, in: International Conference on Artificial Intelligence and Statistics, PMLR. pp. 516–526.
- Makhorin, A., 2001. GLPK Linear Programming Kit: Implementation of the Revised Simplex Method. GLPK documentation. Moscow Aviation Institute. Moscow, Russia.
- Manna, S., Biswas, S., Kundu, R., Rakshit, S., Gupta, P., Barman, S., 2017. A statistical approach to predict flight delay using gradient boosted decision tree, in: 2017 International conference on computational intelligence in data science (ICCIDS), IEEE. pp. 1–5.
- Micallef, M., Chircop, K., Zammit-Mangion, D., Sammut, A., . Revised approach procedures to support optimal descents into malta international airport. CEAS Aeronautical Journal 5, 461–475. doi:10.1007/ s13272-014-0119-y.
- Neuman, F., Erzberger, H., 1991. Analysis of delay reducing and fuel saving sequencing and spacing algorithms for arrival traffic. Technical Report.
- Pang, Y., Yao, H., Hu, J., Liu, Y., 2019. A recurrent neural network approach for aircraft trajectory prediction with weather features from sherlock, in: AIAA Aviation 2019 Forum, p. 3413.
- Pang, Y., Zhao, X., Hu, J., Yan, H., Liu, Y., 2022. Bayesian spatio-temporal graph transformer network (b-star) for multi-aircraft trajectory prediction. Knowledge-Based Systems, 108998.
- Pang, Y., Zhao, X., Yan, H., Liu, Y., 2021. Data-driven trajectory prediction with weather uncertainties: A bayesian deep learning approach. Transportation Research Part C: Emerging Technologies 130, 103326.
- Pesant, G., Gendreau, M., Potvin, J.Y., Rousseau, J.M., 1998. An exact constraint logic programming algorithm for the traveling salesman problem with time windows. Transportation Science 32, 12–29.

- Pesant, G., Gendreau, M., Potvin, J.Y., Rousseau, J.M., 1999. On the flexibility of constraint programming models: From single to multiple time windows for the traveling salesman problem. European Journal of Operational Research 117, 253–263.
- Pinol, H., Beasley, J.E., 2006. Scatter search and bionomic algorithms for the aircraft landing problem. European Journal of Operational Research 171, 439–462.
- Porretta, M., Dupuy, M.D., Schuster, W., Majumdar, A., Ochieng, W., 2008. Performance evaluation of a novel 4d trajectory prediction model for civil aircraft. The Journal of Navigation 61, 393. doi:10.1017/S0373463308004761.
- Qin, Z., Yan, L., Zhuang, H., Tay, Y., Pasumarthi, R.K., Wang, X., Bendersky, M., Najork, M., 2021. Are neural rankers still outperformed by gradient boosted decision trees? .
- Rebollo, J.J., Balakrishnan, H., 2012. A network-based model for predicting air traffic delays, in: 5th International Conference on Research in Air Transportation, pp. 22–25.
- Rodríguez-Díaz, A., Adenso-Díaz, B., González-Torre, P.L., 2019. Improving aircraft approach operations taking into account noise and fuel consumption. Journal of Air Transport Management 77, 46–56.
- Roy, K., Levy, B., Tomlin, C., 2006. Target tracking and estimated time of arrival (eta) prediction for arrival aircraft, in: AIAA Guidance, Navigation, and Control Conference and Exhibit, p. 6324. URL: https://arc.aiaa.org/ doi/abs/10.2514/6.2006-6324, doi:10.2514/6.2006-6324.
- Sama, M., D'Ariano, A., D'Ariano, P., Pacciarelli, D., 2014. Optimal aircraft scheduling and routing at a terminal control area during disturbances. Transportation Research Part C: Emerging Technologies 47, 61–85.
- Sculley, D., Holt, G., Golovin, D., Davydov, E., Phillips, T., Ebner, D., Chaudhary, V., Young, M., Crespo, J.F., Dennison, D., 2015. Hidden technical debt in machine learning systems. Advances in neural information processing systems 28.
- Soomer, M.J., Franx, G.J., 2008. Scheduling aircraft landings using airlines' preferences. European Journal of Operational Research 190, 277–291.
- Toratani, D., Wickramasinghe, N.K., Itoh, E., 2018. Study on the arrival manager maximizing the benefit of four-dimensional trajectory based operations, in: 31st Congress of the International Council of the Aeronautical Sciences (ICAS), Belo Horizonte, Brazil.
- Tran, P.N., Nguyen, H.Q., Pham, D.T., Alam, S., 2022. Aircraft trajectory prediction with enriched intent using encoder-decoder architecture. IEEE Access 10, 17881–17896.

- Vanwelsenaere, A., Ellerbroek, J., Hoekstra, J., Westerveld, E., 2018. Effect of popup flights on the extended arrival manager. Journal of Air Transportation 26, 60–69.
- Vlachos, I., Lin, Z., 2014. Drivers of airline loyalty: Evidence from the business travelers in china. Transportation Research Part E: Logistics and Transportation Review 71, 1–17.
- Wang, Z., Liang, M., Delahaye, D., 2020a. Automated data-driven prediction on aircraft estimated time of arrival. Journal of Air Transport Management 88, 101840. URL: http://www.sciencedirect.com/science/article/pii/ S0969699719304429, doi:https://doi.org/10.1016/j.jairtraman.2020. 101840.
- Wang, Z., Liang, M., Delahaye, D., 2020b. Automated data-driven prediction on aircraft estimated time of arrival. Journal of Air Transport Management 88, 101840.
- Wei, J., Lee, J., Hwang, I., 2015. Estimated time of arrival prediction based on state-dependent transition hybrid estimation algorithm, in: AIAA Guidance, Navigation, and Control Conference, pp. 1081–1094. URL: https:// arc.aiaa.org/doi/abs/10.2514/6.2007-6695, doi:10.2514/6.2007-6695, arXiv:https://arc.aiaa.org/doi/pdf/10.2514/6.2007-6695.
- Wided, A., Fatimaa, B., 2022. Effective simulation-based optimization algorithm for the aircraft runway scheduling problem .
- Xi, L., Jun, Z., Yanbo, Z., Wei, L., 2008. Simulation study of algorithms for aircraft trajectory prediction based on ads-b technology, in: 2008 Asia Simulation Conference-7th International Conference on System Simulation and Scientific Computing, IEEE. pp. 322–327. doi:10.1109/ASC-ICSC.2008. 4675378.
- Xu, Z., Zeng, W., Chu, X., Cao, P., 2021. Multi-aircraft trajectory collaborative prediction based on social long short-term memory network. Aerospace 8, 115.
- Yu, S., Cao, X., Hu, M., Du, W., Zhang, J., 2009. A real-time schedule method for aircraft landing scheduling problem based on cellular automaton, in: Proceedings of the first ACM/SIGEVO Summit on Genetic and Evolutionary Computation, pp. 717–724.
- Yu, S.P., Cao, X.B., Zhang, J., 2011. A real-time schedule method for aircraft landing scheduling problem based on cellular automation. Applied Soft Computing 11, 3485–3493.
- Yua, S., Cao, X., Zhang, J., 2011. A realytime schedule method for aircraft landing scheduling problem based on cellular automaton. Applied Soft Computing 11, 3485–3493.

- Zeng, W., Chu, X., Xu, Z., Liu, Y., Quan, Z., 2022. Aircraft 4d trajectory prediction in civil aviation: A review. Aerospace 9, 91.
- Zhu, L., Yu, F.R., Wang, Y., Ning, B., Tang, T., 2018. Big data analytics in intelligent transportation systems: A survey. IEEE Transactions on Intelligent Transportation Systems 20, 383–398.
- Zufferey, N., Vié, M.S., Leus, R., 2022. Local search for aircraft-landing planning, in: Optimization in Artificial Intelligence and Data Sciences. Springer, pp. 163–171.