

Leveraging deep active learning to identify low-resource mobility functioning information in public clinical notes

Tuan-Dung Le, MS^{1, 5}, Zhuqi Miao, Ph.D², Samuel Alvarado, MS³, Brittany Smith, Ph.D³, William Paiva, Ph.D⁴, and Thanh Thieu, Ph.D^{5, *}

¹Department of Computer Science and Engineering, University of South Florida, Tampa, FL

²School of Business, State University of New York at New Paltz, New Paltz, NY

³Center for Health Sciences, Oklahoma State University, Stillwater, OK

⁴Spears School of Business, Oklahoma State University, Stillwater, OK

⁵Department of Machine Learning, Moffitt Cancer Center, Tampa, FL

*Corresponding author: Thanh Thieu, PhD, Machine Learning Department, Moffitt Cancer Center and Research Institute, 12902 USF Magnolia Drive, Tampa, FL 33612, USA

Email: thanh.thieu@moffitt.org

Keywords: functional status information, mobility, clinical notes, n2c2 research datasets and natural language processing

Word count (excluding title page, abstract, references, figures, and tables): 3845

Abstract

Objective Function is increasingly recognized as an important indicator of whole-person health, although it receives little attention in clinical natural language processing research. We introduce the first public annotated dataset specifically on the Mobility domain of the International Classification of Functioning, Disability and Health (ICF), aiming to facilitate automatic extraction and analysis of functioning information from free-text clinical notes.

Materials and Methods We utilize the National NLP Clinical Challenges (n2c2) re-search dataset to construct a pool of candidate sentences using keyword expansion. Our active learning approach, using query-by-committee sampling weighted by density representativeness, selects informative sentences for human annotation. We train BERT and CRF models, and use predictions from these models to guide the selection of new sentences for subsequent annotation iterations.

Results Our final dataset consists of 4,265 sentences with a total of 11,784 entities, including 5,511 Action entities, 5,328 Mobility entities, 306 Assistance entities, and 639 Quantification entities. The inter-annotator agreement (IAA), averaged over all entity types, is 0.72 for exact matching and 0.91 for partial matching. We also train and evaluate common BERT models and state-of-the-art Nested NER models. The best F1 scores are 0.84 for Action, 0.7 for Mobility, 0.62 for Assistance, and 0.71 for Quantification.

Conclusion Empirical results demonstrate promising potential of NER models to accurately extract mobility functioning information from clinical text. The public availability of our annotated dataset will facilitate further research to comprehensively capture functioning information in electronic health records (EHRs).

INTRODUCTION

Functional status refers to the level of activities an individual performs in their environment to meet basic needs and fulfill expected roles in daily life [1]. It is increasingly recognized as an important health indicator in addition to mortality and morbidity [2, 3]. Since function is not well perceived in medical coding, most functioning information is hidden in free-text clinical notes. However, Natural Language Processing (NLP) research on the secondary use of EHRs has focused primarily on health conditions (ie, diseases, disorders) and related drugs [4]. Automatically extracting and coding functioning information from clinical text is still a relatively new and developing field in the NLP community, and there is a critical need to develop resources and methods to advance research in this area.

Function is a broad ontology defined by the International Classification of Functioning, Disability, and Health (ICF) [5] - a classification system developed by the World Health Organization (WHO) with the aim of standardizing the description of health and health-related states. Previous studies [6–10] have focused mainly on the Mobility domain of the ICF due to its well-defined and observable nature as a construct of human functioning. Thieu et al [6, 10] constructed a private dataset from 1,554 physical therapy (PT) notes provided by the National Institutes of Health (NIH) Biomedical Translational Research Information System and deduced a fine-grained hierarchy between nested mobility-related entities (Figure 1): Mobility is a self-contained description of physical functional status, Action captures the activity, Assistance includes information about supporting devices or persons, Quantification details measurement values, and Score Definition provides standardized assessments, often as numerical values. They developed named-entity recognition (NER) models on this dataset and achieved 84.90% average F1 score. However, there exist limitations: (1) the unavailability of the private corpus hinders research collaboration with the public community; and (2) it is unknown how well the models perform beyond NIH data with different institutional language

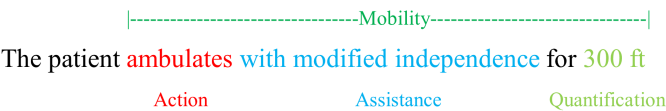


Figure 1: An example with nested annotation for Mobility, Action, Assistance and Quantification.

idiosyncrasies.

To address these limitations, we explore the publicly available National NLP Clinical Datasets (n2c2) [11], which is contributed by Partners Healthcare consisting of 15 hospitals and healthcare institutes, ensuring robustness to institutional language idiosyncrasies. Unfortunately, the n2c2 data lacks mobility annotations, making them unsuitable for supervised entity recognition methods. Furthermore, manually annotating mobility-related entities by domain experts is costly at scale. Deep active learning algorithms were designed to mitigate this problem by strategically choosing the examples to annotate, aiming to obtain better downstream models with fewer annotations [12–15].

In this work, we employ deep active learning to create a public mobility entity dataset and develop NER models with n2c2 data. We use pool-based [16] query-by-committee sampling [17] weighted by density representativeness [18] to select the most informative sentences for human annotation. Our committee models, based on previous study [10], include BERT [19] and CRF [20].

Our contributions can be summarized as follows:

- We create the first publicly available mobility NER dataset for the research community to extract and analyze mobility information in clinical notes.
- We provide the baseline evaluation results on our dataset using a variety of state-of-the-art NER approaches.

Background

Functional status information (FSI)

Due to the lack of a standardized functioning ontology [21] and the incompleteness of the ICF as a vocabulary source [22], previous studies rely on clinical staff to collect function phrases through focus groups [23, 24] or manual chart reviews [21, 25]. Kuang et al [21] manually gathered patient-reported function terms from clinical documents and online forums, facing challenges in matching them with Unified Medical Language System terms. Additionally, there were few attempts to automatically identify FSI from clinical notes. Those methods were limited to specific ICF codes [26] or relied on ad-hoc mapping tables [23] to alleviate the absence of a repository containing function-related concepts.

Newman-Griffis et al [27] emphasized the importance of capturing FSI in healthcare systems and called for more research in this area.

Mobility domain within ICF

Thieu et al [6] took the initial step towards extracting FSI from clinical notes by systematically identifying Mobility-related FSI. They first created a dataset of 250 de-identified PT notes, including details about the activity being performed, sources of assistance required, and any measurements described in the notes. Expanding to 400 PT notes [10], they achieved high performance in Mobility NER using an ensemble of CRF, RNN, and BERT models, showing the efficacy of their approach with sufficient resources. Other attempts on this dataset explored domain adaptation of mobility embeddings [7], action polarity classification [8] linking action to ICF codes [9]. However, this dataset is private and thus restricted to only a handful of NIH researchers. Recently, Zirikly et al [28] introduced publicly available dictionaries of terms related to mobility, self-care, and domestic life to facilitate the retrieval and extraction of disability-relevant information. These terms were curated from NIH and Social Security Administration documents, and their performance on other institutional data remains untested.

MATERIALS AND METHODS

In this section, we present our deep active learning framework (Figure 2) for incrementally developing Mobility NER models together with gold-standard annotated datasets using the n2c2 research dataset.

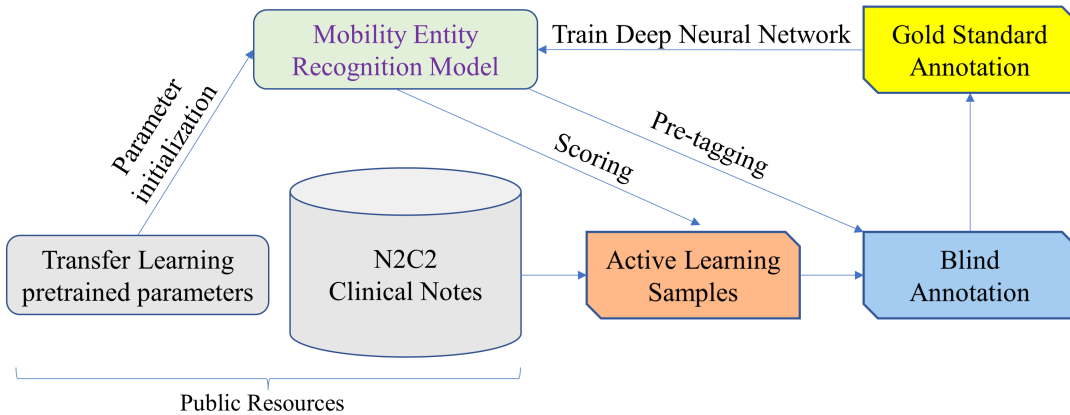


Figure 2: Our iterative deep active-transfer learning

Table 1: The National NLP Clinical Challenges (n2c2)’s Research Datasets.¹

Year	Dataset Name	Size
2006	Deidentification & Smoking	889 discharge summaries
2008	Obesity	1237 discharge summaries
2009	Medication	1243 discharge summaries
2010	Relations	1748 discharge summaries and progress reports ²
2011	Coreference	978 discharge summaries, progress notes, clinical reports, pathology reports, discharge records, radiology reports, surgical pathology reports, and other reports
2012	Temporal Relations	310 discharge summaries
2014	Deidentification & Heart Disease	1304 longitudinal medical records
2018	Track 1: Clinical Trial Cohort Selection	1304 discharge summaries ³
2018	Track 2: Adverse Drug Events and Medication Extraction	505 discharge summaries

¹ 2016, 2019 and 2022 dataset is not available for download on DBMI Data Portal.

² Only part of the original 2010 data is available for research beyond the original challenge.

³ The dataset used in Track 1 of the 2018 n2c2 shared task consisted of longitudinal records from 288 patients, drawn from the 2014 i2b2/UTHealth shared task corpus.

We detail the pre-processing, data retrieval, annotation, and active learning strategy.

Data Collection

Data source selection

Two most well-known dataset that provide clinical notes for research purposes are MIMIC [29, 30] and the National NLP Clinical Challenges (n2c2) [11]. Although the MIMIC dataset has driven large amount of research in clinical informatics, its limited scope - only including data from patients in critical care units at one institution - makes it less suitable for addressing the institutional language idiosyncrasies problem. In contrast, the n2c2 dataset offers greater diversity in language idiosyncrasies with data from 15 hospitals and healthcare institutes. Additionally, n2c2 2018 dataset contains 505 discharge summaries from MIMIC-III. In this study, we utilize the n2c2 research datasets, which comprise unstructured clinical notes from the Research Patient Data Registry at Partners Healthcare, originally created for the i2b2 annual shared-task challenge projects from 2006 (Table 1). We obtained

a total of 6,614 text notes by downloading all available datasets from the DBMI Data Portal ¹.

Pre-processing and Deduplication

Our work utilizes n2c2 notes, primarily discharge summaries, where we observe a sparser occurrence of mobility information compared to NIH PT notes used in previous study [6, 10]. We decide to perform sentence-level annotations instead of note-level. This approach allows us to algorithmically filter more sentences containing mobility information for human annotation, reducing human efforts from scanning the large volume of irrelevant text. We first employ the Stanza Python NLP Library [31], known for its strong performance in biomedical and clinical NLP tasks, particularly using the "mimic" model trained on MIMIC-III dataset, for sentence segmentation. We then remove duplicate sentences from reused notes across challenges, reducing the total sentence count from 564,707 to 271,827.

Downsizing the pool of relevant, unlabeled sentences

As active learning requires re-scoring the entire pool of unlabeled sentences at each iteration, and our empirical observation suggests that the pool is sparse with mobility information, we choose to further downsize it. This reduces computational intensity during weekly re-scoring (see Section) and enhances relevance to mobility information. Specifically, remaining n2c2 sentences after deduplication are indexed into Lucene [32], a high-performance text search engine. We define mobility-relevant keywords by extracting terms from the domain and subdomain definitions (including inclusions) under the "d4 Mobility" section of the ICF framework ². Next, we filter out NLTK stop words [33] and irrelevant words, and then expand the set with inflections³ to create the first keyword set $K = \{k_1, k_2, \dots, k_n\}$. Retrieved sentences are obtained from Lucene using query: k_1 OR k_2 OR ... OR k_n .

Since short definitions from ICF do not include all possible mobility-relevant keywords, we improve sentence retrieval recall through an iterative keyword expansion process. In each iteration, we rank content words in retrieved sentences by frequency and manually add high-frequency mobility-relevant keywords not included in the previous iteration. For example, "gait" and "adls" (activities of daily

¹<https://portal.dbmi.hms.harvard.edu/projects/n2c2-nlp/>

²<https://icd.who.int/dev11/l-icf/en>

³<https://pypi.org/project/pyinflect/>

living) are absent in the ICF descriptions but were added to the keyword set through our iterative procedure. After five manual iterations, we obtain a set of 200 keywords, including inflections. Using this final keyword set on the 271,827 unique sentences above, we narrow down to 22,894 mobility-relevant sentences as our unlabeled data pool for subsequent active learning.

Algorithm 1: Iterative sentence retrieval and keyword expansion.

Input: All n2c2 datasets \mathcal{N} , ICF Mobility descriptions \mathcal{D}
Output: Unlabeled data pool \mathcal{U}
 $\mathcal{K} \leftarrow \text{init_keyword_set}(\mathcal{D})$ /* Create initial keyword set */
while *not stop_criterion()* **do**
 $\mathcal{U} \leftarrow \text{lucene_search}(\mathcal{N}, \mathcal{K})$ /* Retrieve new sentences */
 $\mathcal{K} \leftarrow \text{update_keyword_set}(\mathcal{K}, \mathcal{U})$ /* Find new keywords */
end

Manual Annotation

The conventional active learning procedure starts with a small seed set of data, which is annotated to build initial mobility recognition models. In our study, we reuse parts of the annotation guidelines [10], taking portions related to the five entity types: Mobility, Action, Assistance, Quantification, and Score Definition. A domain expert then manually selects and annotates 20 sentences, ensuring that each one contains at least one Mobility entity.

In each iteration, we start by employing latest BERT model, trained on updated data from previous iterations, to pre-tag the present batch of unlabeled sentences selected through active learning. This pre-tagging step reduces manual annotation time, since annotators only correct existing tags rather than starting from scratch. To ensure accuracy, two human annotators follow a two-phase process. The first phase, called Blind Annotation, involves each annotator referring to annotation guidelines to correct the machine pre-tagging errors. In the second phase, called Gold Standard Annotation, the annotators collaboratively resolve any discrepancies and achieve a consistent set of corrections. These additional gold standard labels obtained through the annotation process are then used to retrain the mobility NER model.

We implement each iteration within the time frame of one week. During the week, two medical students annotate a new batch of 125 sentences, with 100 added to the training set, and 25 to the

validation set. The weekends will be allocated to training new mobility recognition models and re-scoring all remaining sentences in the unlabeled pool. Newly selected sentences from the unlabeled pool will be ready for the next week. All annotation activities are completed on the Inception platform [34].

Algorithm 2: Our active learning procedure.

Input: Unlabeled data pool \mathcal{U}
Output: Final labeled dataset \mathcal{L} and trained models $\mathcal{M}_1, \mathcal{M}_2$
 $\mathcal{L}, \mathcal{U} \leftarrow \text{start}(\mathcal{U})$ /* Manually select starting set */
 $\mathcal{M}_1, \mathcal{M}_2 \leftarrow \text{train}(\mathcal{L})$ /* Train initial models */
while *not stop_criterion()* **do**
 $\mathcal{I} \leftarrow \text{query}(\mathcal{M}_1, \mathcal{M}_2, \mathcal{U})$ /* Sample new batch of unlabeled data */
 $\mathcal{I}' \leftarrow \text{annotate}(\mathcal{I})$ /* Annotate the new batch */
 $\mathcal{U} \leftarrow \mathcal{U} - \mathcal{I}; \mathcal{L} \leftarrow \mathcal{L} \cup \mathcal{I}'$ /* Update unlabeled pool and gold standard dataset */
 $\mathcal{M}_1, \mathcal{M}_2 \leftarrow \text{train}(\mathcal{L})$ /* Train models with updated gold standard dataset */
end

Active Learning

Methodology

At each iteration, we apply active learning to select the most informative sentences for human annotation. We use a straight-forward pool-based query-by-committee sampling strategy [35]. A group of models, known as a "committee", evaluates the unlabeled pool and selects sentences on which they have the highest disagreement. Let $x = [x_1, \dots, x_T]$ represents a sequence of length T with a corresponding label sequence $y = [y_1, \dots, y_T]$. NER models are trained to assign tags to each token in the input sequence x , indicating whether the token belongs to a particular type of mobility entities. We use vote entropy [35] as the base informativeness score:

$$\phi^{VE}(x) = -\frac{1}{T} \sum_{t=1}^T \sum_{m \in M} \frac{V(y_t, m)}{C} \log \frac{V(y_t, m)}{C}$$

where C is the number of committee models, M is a list that contains all possible label tags, and $V(y_t, m)$ is the number of "votes" or the level of agreement between committee members on assigning the tag m to the token t .

To further improve the representativeness of selected sentences, we implement the information density metric proposed by Settles et al [18]. They defined the density score of a sentence as its average similarity to all other sentences in the unlabeled pool. The information density score is calculated as a product of the base informativeness score and the density score controlled by a parameter β :

$$\phi^{ID}(x) = \phi^{VE}(x) \times \left(\frac{1}{|\mathcal{L}|} \sum_{l=1}^{|\mathcal{L}|} \text{sim}(x, x^{(l)}) \right)^\beta$$

To fit the limitation of our human annotator resource, we select top 125 sentences with highest information density scores for human labeling at the next active learning iteration.

Named Entity Recognition Modeling

We formulate the task of identifying mobility entities as a Nested NER problem since Action, Assistance and Quantification entities are encapsulated within the span of the Mobility entity. Thieu et al [10] proposed to use joined entity approach [36] to deal with nested entities, creating more complex tags by concatenating BIO (Beginning, Inside, and Outside) tags at all levels of nesting. While their approach has demonstrated good performance, it may not be suitable for our low-resource dataset. Creating more complex tags, e.g B-Action-I-Mobility, leads to sparsity in less frequent tags, making it challenging for NER models to learn and correctly identify these rare tags during training and inference. Therefore, we keep our active learning pipeline simple by training a separate model for each entity type using the BIO format where $M = [\text{O}, \text{B-entity}, \text{I-entity}]$.

Model Choices

Previous results [10] showed that BERT model [19] had the highest recall and lowest precision while CRF model [20] had the lowest recall and highest precision for identifying mobility entities. This observation inspires us to use the proportion of prediction disagreement between these two models ($C = 2$) for active learning. The selected models are:

- **A BERT classifier** built by adding a linear classifier on top of an original BERT model and

supervised trained with a cross-entropy objective for sequence labeling. We initialize our model using Bio+Discharge Summary BERT [37], a model fine-tuned from BioBERT [38] using only MIMIC-III discharge summaries. We use AdamW optimizer to update model parameters with a batch size of 32 and a learning rate of 5e-6. Training runs on an NVIDIA A6000 GPU for 100 epochs with early stopping of 30.

- **A Stanford CRF-NER classifier** based on the CRFClassifier package [20]. The package enables feature extractors for NER and implementation of a linear chain Conditional Random Field (CRF). We train the model by modifying the configuration file to point at our labeled data.

Disagreement Signal

From a theoretical perspective, Action is the central component of mobility information. A relevant sentence should contain at least one Action or Mobility entity while unnecessarily containing any Assistance or Quantification entity. As such, it is theoretically appropriate to compute the disagreement score based on Action NER models. From an empirical perspective, Action entities are shorter and easier to identify, while Mobility entities tend to encompass entire clauses or sentences [7], making them more challenging for sequence labeling models in a low-resource setting. We further empirically disregard disagreement signal from Assistance and Quantification because of their trivial predictive accuracy in the initial dataset. Specifically, our initial NER dataset contains 27 Assistance, 33 Quantification and no Score Definition entities. The numbers became even smaller after splitting the dataset into train and validation sets, making it insufficient to train NER models. Initial evaluation shows zero F1 scores on BERT models trained for these two entity types (Figure 3). Based on both theoretical and empirical observations, we choose to only rely on Action NER models for computing the disagreement score in active learning.

Information Density Score

The density score requires pairwise similarity calculations between sentences in the unlabeled pool. We use Sentence Transformers [39] loaded with Bio+Discharge Summary BERT weights to encode

each sentence into an embedding vector. These vectors are used to compute cosine similarity scores between sentences. Information density metric, however, is computational demanding such that the number of required vector similarity calculations grows quadratically with the number of sentences in the unlabeled pool. For efficiency, we pre-compute density scores for all sentences offline only once and store these results for quick lookup during the active learning process. Finally, we set the controlled parameter β to 1.

Benchmarking

We adopt five-fold cross-validation in all experiments on our final gold standard dataset. Specifically, we use StratifiedKFold function from scikit-learn library [40] to create balanced folds, ensuring that each fold contains a similar number of instances for each entity type. The final F_1 score is the average of the five-fold scores.

First, we train a separate model for each entity type using BIO format as mentioned in and compare the performance using three pretrained language models: BERT_{base}, BERT_{large} [19] and Bio+Discharge Summary BERT [37]. Considering the nesting structure of the entity types, we further apply two state-of-the-art nested NER methods: Pyramid [41] and BINDER [42], which have demonstrated superiority on well-known datasets such as ACE04 [43], ACE05 [44], and NNE [45].

- **Pyramid** [41] is a layered neural architecture for nested NER that incorporates L flat NER layers stacked in a pyramid shape. Token or text segment embeddings are recursively fed from bottom to top. The architecture utilizes both direct and inverse pyramids, enabling each decoding layer to consider global information from both the lower and upper layers. Following Pyramid’s best performance settings, we obtain token embeddings by concatenating the encoded embeddings from ALBERT_{xxlarge-v2} [46] with either BERT_{base,large} [19] or Bio+Discharge Summary BERT [37].
- **BINDER** [42] is a bi-encoder framework for NER that leverages contrastive learning to maximize the similarity between the vector representations of entity mentions and their corresponding types. We use their best reported hyperparameter setup and copy the entity type description from the annotation guidelines [10]. For example, Assistance entity is described as

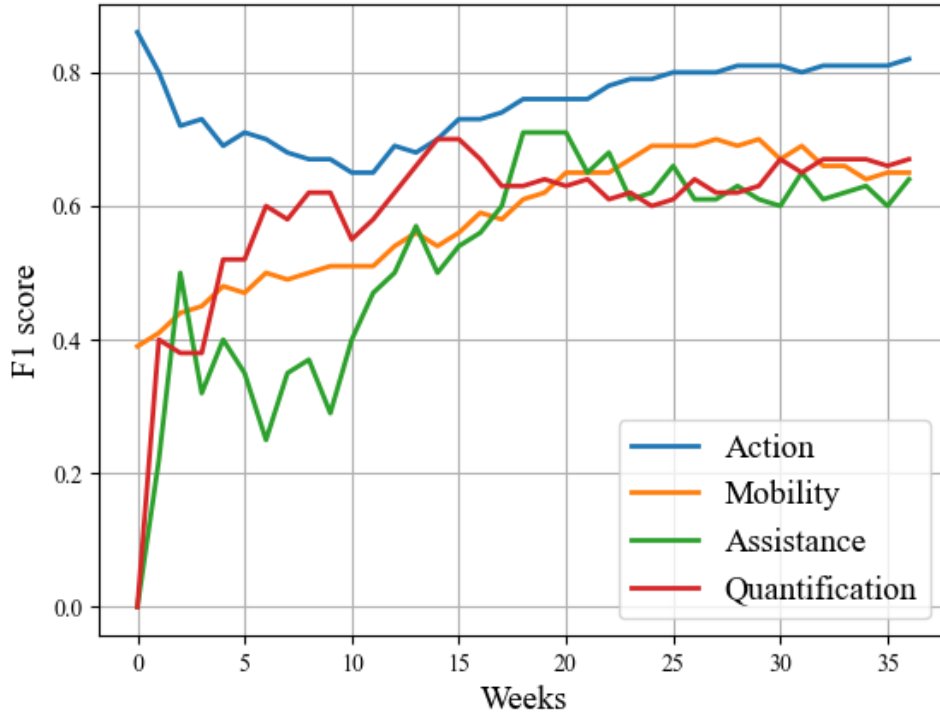


Figure 3: Results of weekly BERT model for each entity type.

”Information about the use and the source of needed assistance (e.g., another person or object) to perform an activity”.

RESULTS

Active Learning

Figure 3 shows the performance of the BERT model for each entity type on the weekly validation set, which is regularly updated during the active learning process. Adding weekly curated data into the existing gold standard dataset results in fluctuation of the F1 score due to the change in the data distribution and the introduction of additional noise. It turns out only Action model maintains stable improvement throughout the active learning process. Performance fluctuates greater on entity types with a small number of instances such as Assistance and Quantification.

Table 2: Number of entity mentions in our public dataset and NIH private dataset. Note: Act = Action, Mob = Mobility, Ast = Assistance, Quant = Quantification, ScDf = Score Definition

Dataset	Public	Source	Act	Mob	Ast	Quant	ScDf	Total
Our	Yes	4,265 n2c2 sentences	5,511	5,328	306	639	0	11,784
NIH [10]	No	400 NIH PT notes	4,527	4,631	2,517	2,303	303	14,281

Table 3: Inter-annotation agreement between 2 annotators (A and B) and Gold Standard dataset. Note: E = exact matching, P = partial matching

	Act		Mob		Ast		Quant	
	E	P	E	P	E	P	E	P
A vs B	0.8	0.92	0.73	0.93	0.7	0.91	0.65	0.89
A vs Gold standard	0.9	0.95	0.87	0.97	0.88	0.96	0.79	0.94
B vs Gold standard	0.87	0.95	0.78	0.96	0.73	0.92	0.74	0.94

Gold Standard Dataset

After repeating the active learning cycles for 9 months, we obtain a dataset comprised of 4,265 sentences that includes 11,784 entities (Table 2). There are two main differences in the distribution of entities between our data set and the closest work, the NIH private dataset [10]. First, we do not detect any instance of the Score Definition entity. It seems Score Definition is specific to physical therapy notes at the NIH, and thus is not observed in discharge summaries. As a result, all of our model training and evaluation exclude this entity from consideration. Second, we observe significantly smaller number of Assistance and Quantification entities compared to Action and Mobility entities in our dataset. This disparity poses challenges for training joint decoding NER models due to class imbalance and low-resource sample.

For quality assurance, we measure inter-annotator agreement (IAA) of entity mention spans using F_1 scores. Table 3 reports IAAs between two annotators and between each annotator versus gold standard adjudication using exact matching and partial matching. The average exact matching scores between the two annotators for all entity types are 0.72, indicating a moderate level of agreement in identifying the exact boundaries of the entities. Furthermore, the average gap of 19% between exact matching and partial matching across the two annotators is relatively large. It suggests that while identifying the presence of a mobility-relevant entity in a sentence is easy, accurately determining its span boundary is more challenging.

Table 4: Average F1 score for five-fold cross-validation experiments

Method	Pretrained weights/embeddings	Act	Mob	Ast	Quant
BERT [19]	BERT _{base}	82.67	65.35	58.36	68.67
	BERT _{large}	83.08	67.17	60.47	67.62
	Discharge Summary BERT	82.71	66.19	61.7	70.58
Pyramid [41]	ALBERT _{xxlarge-v2} + BERT _{base}	83.51	69.46	61.38	68.52
	ALBERT _{xxlarge-v2} + BERT _{large}	83.56	68.98	61	66.59
	ALBERT _{xxlarge-v2} + Discharge Summary BERT	83.94	70.01	59.53	69.09
BINDER [42]	BERT _{base}	82.94	67.84	58.42	66.1
	BERT _{large}	83.14	67.52	60.4	67.2
	Discharge Summary BERT	82.56	68.42	56.44	66.18

NER Benchmark

Table 4 presents the F1 score for each entity type, averaged across five-fold cross validation. The best performing models achieve F1 scores of 0.84 for Action, 0.7 for Mobility, 0.62 for Assistance, and 0.71 for Quantification. Model performance is consistent with training sample size, that is, achieving high accuracy with Action entities while struggling with the data sparsity of Assistance and Quantification entities. In addition, lengthy spans and token length variability in Mobility entities are barriers to accurate exact identification.

Surprisingly, training separate BERT models [19] for low-resource entity types such as Assistance and Quantification yield better performance than training a single nested NER model for all entity types. A possible reason is that we used the micro F1 score as the stopping criterion for training the nested NER model. This approach favors the dominant entity types in an imbalanced dataset, which, in turn, compromises the accuracy of rare entity types. As a result, Pyramid [41] achieves the best accuracy on Action and Mobility entities with more training data. However, BINDER [42] does not perform well on our dataset.

It is also noted that leveraging a language model pretrained on the same data domain (i.e. discharge summaries) has shown to be beneficial. Models that report the highest F1 scores for each entity type are the ones fine-tuned or utilize embeddings derived from Discharge Summary BERT [37]. However, NER performance does not improve when using a larger pretrained model such as BERT-large.

DISCUSSION

Comparison to Related Works

Disregarding the difference in data distribution and model architecture, entity recognition performance on our dataset is slightly lower than on the NIH private dataset [10], with a 2-4% performance gap for Action and Mobility entities, and over 8% for Assistance and Quantification entities. These gaps can be explained by three main reasons. First, our dataset is more challenging due to the diversity of language use in the n2c2 research dataset, which includes clinical notes from 15 different hospitals and healthcare institutes. In contrast, the NIH private dataset only contains physical therapy notes collected at the NIH. Second, the NIH private dataset is annotated by senior experts, whereas our dataset is annotated by medical students, including one master’s and one PhD student. The discrepancy in experience and expertise might contribute to a lower IAA in our annotation. Lastly, our dataset is largely imbalanced with low-resource Assistance and Quantification entities, leading to challenges in training and evaluating NER models for these entities.

We also scan our dataset for overlap of mobility terms compared to a dictionary recently published by Zirikly et al [28]. Our dataset includes 3,525 sentences that each contains at least one Mobility entity. Scanning these sentences against 2,413 mobility terms provided in the NIH dictionary, we found 907 sentences that do not contain any NIH mobility term. For example, a phrase ”able to salute and brush teeth with either hand” is annotated in our dataset with ICF codes *d440 - Fine hand use* and *d445 - Hand and arm use*. However, the NIH dictionary [28] only considers ”brush teeth” in a self-care context with ICF code *d520 - Caring for body parts*, thus missing its mobility context. Another example is that a keyword search using the NIH mobility terms will miss the sentence ”She was able to go two flights without extreme difficulty” because the generic verb ”go” is not included.

Future Direction

We plan to apply in-context learning on pretrained large language models (LLMs) [47, 48] to address the low-resource entity types in our dataset. Although powerful, LLMs (including ChatGPT) face

challenges in determining the boundary characters of entities, and also struggle to adhere to the instruction not to rephrase the extracted entity text [49]. These limitations highlight areas where further improvement is needed to enhance in-context learning for low-resource entity types.

CONCLUSION

In this study, we annotate the first publicly available dataset to train and evaluate NER models that extract ICF’s Mobility-related information from clinical notes. We also benchmark popular and cutting-edge NER methods on the dataset. We hope that releasing the dataset to the research community will accelerate the development of methodologies to identify the complex spectrum of information about whole-person functioning in EHRs.

AUTHOR CONTRIBUTIONS

TDL implemented the active learning pipeline, conducted experiments, and wrote the manuscript. SA and BS annotated the n2c2 datasets. ZM and TT trained annotators and monitored the annotation process. TT designed system architecture, supervised project, and revised the manuscript. All authors approved the submitted version.

ACKNOWLEDGEMENTS

We would like to thank Suhao Chen (SC) for pre-processing n2c2 research datasets and Thanh Duong (TD) for installing the Inception annotation platform.

FUNDING

This study is funded by grant #HR21-173 through the Oklahoma Center for the Advancement of Science and Technology.

CONFLICT OF INTEREST STATEMENT

The authors do not have conflicts of interest related to this study.

DATA AVAILABILITY

The n2c2 research datasets are available at (<https://portal.dbmi.hms.harvard.edu/projects/n2c2-nlp/>) to researchers who signed NLP Research Purpose and Data Use Agreement form. The Mobility annotation will be released on our research group website, or via n2c2's Community Annotations Downloads section.

REFERENCES

- [1] Kevin P High, Susan Zieman, Jerry Gurwitz, Carl Hill, Jennifer Lai, Thomas Robinson, Mara Schonberg, and Heather Whitson. Use of functional assessment to define therapeutic goals and treatment. *Journal of the American Geriatrics Society*, 67(9):1782–1790, 2019.
- [2] Gerold Stucki and Jerome Bickenbach. Functioning: the third health indicator in the health system and the key indicator for rehabilitation. *European journal of physical and rehabilitation medicine*, 53(1):134–138, 2017.
- [3] Maren Hopfe, Birgit Prodinge, Jerome E Bickenbach, and Gerold Stucki. Optimizing health system response to patient's needs: an argument for the importance of functioning information. *Disability and rehabilitation*, 40(19):2325–2330, 2018.
- [4] Yanshan Wang, Liwei Wang, Majid Rastegar-Mojarad, Sungrim Moon, Feichen Shen, Naveed Afzal, Sijia Liu, Yuqun Zeng, Saeed Mehrabi, Sunghwan Sohn, et al. Clinical information extraction applications: a literature review. *Journal of biomedical informatics*, 77:34–49, 2018.
- [5] WHO. International classification of functioning, disability, and health : Icf. geneva: World health organization, 2001.

- [6] Thanh Thieu, Jonathan Camacho, Pei-Shu Ho, Julia Porcino, Min Ding, Lisa Nelson, Elizabeth Rasch, Chunxiao Zhou, Leighton Chan, Diane Brandt, et al. Inductive identification of functional status information and establishing a gold standard corpus: A case study on the mobility domain. In *2017 IEEE International Conference on Bioinformatics and Biomedicine (BIBM)*, pages 2319–2321. IEEE, 2017.
- [7] Denis Newman-Griffis and Ayah Zirikly. Embedding transfer for low-resource medical named entity recognition: A case study on patient mobility. In *Proceedings of the BioNLP 2018 workshop*, pages 1–11, Melbourne, Australia, July 2018. Association for Computational Linguistics.
- [8] Denis Newman-Griffis, Ayah Zirikly, Guy Divita, and Bart Desmet. Classifying the reported ability in clinical mobility descriptions. *arXiv preprint arXiv:1906.03348*, 2019.
- [9] Denis Newman-Griffis, Jonathan Camacho Maldonado, Pei-Shu Ho, Maryanne Sacco, Rafael Jimenez Silva, Julia Porcino, and Leighton Chan. Linking free text documentation of functioning and disability to the icf with natural language processing. *Frontiers in rehabilitation sciences*, 2:742702, 2021.
- [10] Thanh Thieu, Jonathan Camacho Maldonado, Pei-Shu Ho, Min Ding, Alex Marr, Diane Brandt, Denis Newman-Griffis, Ayah Zirikly, Leighton Chan, and Elizabeth Rasch. A comprehensive study of mobility functioning information in clinical notes: entity hierarchy, corpus annotation, and sequence labeling. *International journal of medical informatics*, 147:104351, 2021.
- [11] Department of Biomedical Informatics at Harvard Medical School. n2c2 nlp research data sets, 2021.
- [12] Yanyao Shen, Hyokun Yun, Zachary C Lipton, Yakov Kronrod, and Animashree Anandkumar. Deep active learning for named entity recognition. *arXiv preprint arXiv:1707.05928*, 2017.
- [13] Ramon Maldonado, Travis R Goodwin, and Sanda M Harabagiu. Active deep learning-based annotation of electroencephalography reports for cohort identification. *AMIA Summits on Translational Science Proceedings*, 2017:229, 2017.

- [14] Weixin Liang, James Zou, and Zhou Yu. Alice: Active learning with contrastive natural language explanations. *arXiv preprint arXiv:2009.10259*, 2020.
- [15] Artem Shelmanov, Dmitri Puzyrev, Lyubov Kupriyanova, Denis Belyakov, Daniil Lari-onov, Nikita Khromov, Olga Kozlova, Ekaterina Artemova, Dmitry V Dylov, and Alexander Panchenko. Active learning for sequence tagging with deep pre-trained models and bayesian uncertainty estimates. *arXiv preprint arXiv:2101.08133*, 2021.
- [16] David D Lewis. A sequential algorithm for training text classifiers: Corrigendum and additional data. In *Acm Sigir Forum*, volume 29, pages 13–19. ACM New York, NY, USA, 1995.
- [17] H Sebastian Seung, Manfred Oppel, and Haim Sompolinsky. Query by committee. In *Proceedings of the fifth annual workshop on Computational learning theory*, pages 287–294, 1992.
- [18] Burr Settles and Mark Craven. An analysis of active learning strategies for sequence labeling tasks. In *proceedings of the 2008 conference on empirical methods in natural language processing*, pages 1070–1079, 2008.
- [19] Jacob Devlin, Ming-Wei Chang, Kenton Lee, and Kristina Toutanova. Bert: Pre-training of deep bidirectional transformers for language understanding. *arXiv preprint arXiv:1810.04805*, 2018.
- [20] Jenny Rose Finkel, Trond Grenager, and Christopher Manning. Incorporating non-local information into information extraction systems by Gibbs sampling. In *Proceedings of the 43rd Annual Meeting of the Association for Computational Linguistics (ACL’05)*, pages 363–370, Ann Arbor, Michigan, June 2005. Association for Computational Linguistics.
- [21] Jinqiu Kuang, April F Mohanty, VH Rashmi, Charlene R Weir, Bruce E Bray, and Qing Zeng-Treitler. Representation of functional status concepts from clinical documents and social media sources by standard terminologies. In *AMIA Annual Symposium Proceedings*, volume 2015, page 795. American Medical Informatics Association, 2015.
- [22] Samson W Tu, Csongor I Nyulas, Tania Tudorache, and Mark A Musen. A method to compare icf and snomed ct for coverage of us social security administration’s disability listing criteria. In

AMIA Annual Symposium Proceedings, volume 2015, page 1224. American Medical Informatics Association, 2015.

- [23] Rehab Mahmoud, Nashwa El-Bendary, Hoda MO Mokhtar, and Aboul Ella Hassanien. Icf based automation system for spinal cord injuries rehabilitation. In *2014 9th International Conference on Computer Engineering & Systems (ICCES)*, pages 192–197. IEEE, 2014.
- [24] Jeffrey L Greenwald, Patrick R Cronin, Victoria Carballo, Goodarz Danaei, and Garry Choy. A novel model for predicting rehospitalization risk incorporating physical function, cognitive status, and psychosocial support using natural language processing. *Medical care*, 55(3):261–266, 2017.
- [25] Steven J Skube, Elizabeth A Lindemann, Elliot G Arsoniadis, Mari Akre, Elizabeth C Wick, and Genevieve B Melton. Characterizing functional health status of surgical patients in clinical notes. *AMIA Summits on Translational Science Proceedings*, 2018:379, 2018.
- [26] Rita Kukafka, Michael E Bales, Ann Burkhardt, and Carol Friedman. Human and automated coding of rehabilitation discharge summaries according to the international classification of functioning, disability, and health. *Journal of the American Medical Informatics Association*, 13(5):508–515, 2006.
- [27] Denis Newman-Griffis, Julia Porcino, Ayah Zirikly, Thanh Thieu, Jonathan Camacho Maldonado, Pei-Shu Ho, Min Ding, Leighton Chan, and Elizabeth Rasch. Broadening horizons: the case for capturing function and the role of health informatics in its use. *BMC Public Health*, 19:1–13, 2019.
- [28] Ayah Zirikly, Bart Desmet, Julia Porcino, Jonathan Camacho Maldonado, Pei-Shu Ho, Rafael Jimenez Silva, and Maryanne Sacco. A whole-person function dictionary for the mobility, self-care and domestic life domains: a seedset expansion approach. In *Proceedings of the Thirteenth Language Resources and Evaluation Conference*, pages 2850–2855, Marseille, France, June 2022. European Language Resources Association.

- [29] Alistair EW Johnson, Tom J Pollard, Lu Shen, Li-wei H Lehman, Mengling Feng, Mohammad Ghassemi, Benjamin Moody, Peter Szolovits, Leo Anthony Celi, and Roger G Mark. Mimic-iii, a freely accessible critical care database. *Scientific data*, 3(1):1–9, 2016.
- [30] Alistair Johnson, Lucas Bulgarelli, Tom Pollard, Steven Horng, Leo Anthony Celi, and Roger Mark. Mimic-iv. *PhysioNet*. Available online at: <https://physionet.org/content/mimiciv/1.0/>(accessed August 23, 2021), 2020.
- [31] Yuhao Zhang, Yuhui Zhang, Peng Qi, Christopher D Manning, and Curtis P Langlotz. Biomedical and clinical english model packages in the stanza python nlp library. *arXiv preprint arXiv:2007.14640*, 2020.
- [32] Andrzej Bialecki, Rob Muir, and Grant Ingersoll. Apache lucene 4. In *OSIR@SIGIR*, 2012.
- [33] Steven Bird and Edward Loper. NLTK: The natural language toolkit. In *Proceedings of the ACL Interactive Poster and Demonstration Sessions*, pages 214–217, Barcelona, Spain, July 2004. Association for Computational Linguistics.
- [34] Jan-Christoph Klie, Michael Bugert, Beto Boullosa, Richard Eckart de Castilho, and Iryna Gurevych. The inception platform: Machine-assisted and knowledge-oriented interactive annotation. In *Proceedings of the 27th International Conference on Computational Linguistics: System Demonstrations*, pages 5–9. Association for Computational Linguistics, June 2018. Event Title: The 27th International Conference on Computational Linguistics (COLING 2018).
- [35] Ido Dagan and Sean P Engelson. Committee-based sampling for training probabilistic classifiers. In *Machine Learning Proceedings 1995*, pages 150–157. Elsevier, 1995.
- [36] Beatrice Alex, Barry Haddow, and Claire Grover. Recognising nested named entities in biomedical text. In *Biological, translational, and clinical language processing*, pages 65–72, 2007.
- [37] Emily Alsentzer, John R Murphy, Willie Boag, Wei-Hung Weng, Di Jin, Tristan Naumann, and Matthew McDermott. Publicly available clinical bert embeddings. *arXiv preprint arXiv:1904.03323*, 2019.

- [38] Jinhyuk Lee, Wonjin Yoon, Sungdong Kim, Donghyeon Kim, Sunkyu Kim, Chan Ho So, and Jaewoo Kang. Biobert: a pre-trained biomedical language representation model for biomedical text mining. *Bioinformatics*, 36(4):1234–1240, 2020.
- [39] Nils Reimers and Iryna Gurevych. Sentence-bert: Sentence embeddings using siamese bert-networks. *arXiv preprint arXiv:1908.10084*, 2019.
- [40] Fabian Pedregosa, Gaël Varoquaux, Alexandre Gramfort, Vincent Michel, Bertrand Thirion, Olivier Grisel, Mathieu Blondel, Peter Prettenhofer, Ron Weiss, Vincent Dubourg, et al. Scikit-learn: Machine learning in python. *the Journal of machine Learning research*, 12:2825–2830, 2011.
- [41] Jue Wang, Lidan Shou, Ke Chen, and Gang Chen. Pyramid: A layered model for nested named entity recognition. In *Proceedings of the 58th Annual Meeting of the Association for Computational Linguistics*, pages 5918–5928, 2020.
- [42] Sheng Zhang, Hao Cheng, Jianfeng Gao, and Hoifung Poon. Optimizing bi-encoder for named entity recognition via contrastive learning. *arXiv preprint arXiv:2208.14565*, 2022.
- [43] George R Doddington, Alexis Mitchell, Mark A Przybocki, Lance A Ramshaw, Stephanie M Strassel, and Ralph M Weischedel. The automatic content extraction (ace) program-tasks, data, and evaluation. In *Lrec*, volume 2, pages 837–840. Lisbon, 2004.
- [44] Christopher Walker, Stephanie Strassel, Julie Medero, and Kazuaki Maeda. Ace 2005 multilingual training corpus. *Linguistic Data Consortium, Philadelphia*, 57:45, 2006.
- [45] Nicky Ringland, Xiang Dai, Ben Hachey, Sarvnaz Karimi, Cecile Paris, and James R Curran. Nne: A dataset for nested named entity recognition in english newswire. *arXiv preprint arXiv:1906.01359*, 2019.
- [46] Zhenzhong Lan, Mingda Chen, Sebastian Goodman, Kevin Gimpel, Piyush Sharma, and Radu Soricut. Albert: A lite bert for self-supervised learning of language representations. *arXiv preprint arXiv:1909.11942*, 2019.

- [47] Tom Brown, Benjamin Mann, Nick Ryder, Melanie Subbiah, Jared D Kaplan, Prafulla Dhariwal, Arvind Neelakantan, Pranav Shyam, Girish Sastry, Amanda Askell, et al. Language models are few-shot learners. *Advances in neural information processing systems*, 33:1877–1901, 2020.
- [48] Aakanksha Chowdhery, Sharan Narang, Jacob Devlin, Maarten Bosma, Gaurav Mishra, Adam Roberts, Paul Barham, Hyung Won Chung, Charles Sutton, Sebastian Gehrmann, et al. Palm: Scaling language modeling with pathways. *arXiv preprint arXiv:2204.02311*, 2022.
- [49] Yan Hu, Iqra Ameer, Xu Zuo, Xueqing Peng, Yujia Zhou, Zehan Li, Yiming Li, Jianfu Li, Xiaoqian Jiang, and Hua Xu. Zero-shot clinical entity recognition using chatgpt. *arXiv preprint arXiv:2303.16416*, 2023.