Optimizing a Model-Agnostic Measure of Graph Counterdeceptiveness via Reattachment

Anakin Dey Sam Ruggerio Melkior Ornik {anakind2, samuelr6, mornik}@illinois.edu

Abstract

Recognition of an adversary's objective is a core problem in physical security and cyber defense. Prior work on target recognition focuses on developing optimal inference strategies given the adversary's operating environment. However, the success of such strategies significantly depends on features of the environment. We consider the problem of optimal counterdeceptive environment design: construction of an environment which promotes early recognition of an adversary's objective, given operational constraints. Interpreting counterdeception as a question of graph design with a bound on total edge length, we propose a measure of graph counterdeceptiveness and a novel heuristic algorithm for maximizing counterdeceptiveness based on iterative reattachment of trees. We benchmark the performance of this algorithm on synthetic networks as well as a graph inspired by a real-world high-security environment, verifying that the proposed algorithm is computationally feasible and yields meaningful network designs.

Keywords- Decision-Making Complexity, Goal Recognition, Location Prediction, Optimization, Route Planning

1 Introduction

Deception has been the subject of recent research in domains such as sensors and communication systems, military units, government buildings, and civilian urban design [BW07; Cay19; CV06]. In these domains, the notion of deception relies on the interaction of two parties: an *adversary* ("attacker") and an *observer* ("defender"). The adversary's goal is to complete its intended task while hiding as much information as possible about its true intention from the observer. Within the area of motion planning, *deceptive path optimization* is the problem of determining an optimal path for an adversarial agent to move through an environment while rendering the observer unable to determine the adversary's true goal [Cai+20; DHS15; KGK15; Mas19; MS17]. Deceptive path optimization naturally falls into the broader task of goal recognition [KA86; RG10] and prior work largely assumes that the adversary is moving in a *fixed operating environment*. In this paper — motivated by the fact that the observer, i.e., the defender, often owns or controls the environment where the deception is taking place — we study the problem of *optimal environment design*. Namely, *how does one efficiently design an environment that is as "counterdeceptive" as possible?*

1.1 Motivation

Within a large protected environment such as military or industrial facilities, it may not be viable to escort every visitor or employee to their destination [Woh51]. In these situations, trust is placed onto the visiting agent to reach its stated destination on its own. In order to minimize security risk, knowing when the agent is no longer on route to their stated objective is critical. It becomes imperative to design an environment where the adversary's goal becomes obvious as early as possible.

Environment design, in particular design of the built environment, naturally comprises of many aspects such as artificial obstacles, access controls, surveillance infrastructure, and the available traversable area. In this paper, we focus on designing traversable areas in a way which assists in determining an agent's intended target. Motivated by the physical security of large facilities, it is natural to illustrate this as the problem of designing a road network that connects buildings. However, it can extend to other situations, such as mines, or non-physical environments such as networks in a cybersecurity context. One constraint is a total amount of road, equivalently a total budget, that may be used to connect buildings in an environment. This leads us to the following question: *How do we efficiently design a graph connecting buildings in some environment within budgetary constraints, while also maximizing the reaction time of an observer*?

1.2 Prior Work

The problem of an environment observer identifying the true goal of a potentially adversarial agent is known as plan recognition or goal recognition [KOT22; MS17; Mas19; RG10]. Goal recognition can be naturally formed as 2-player stochastic game with incomplete information where at each step, the observer gains points if they correctly predict the intended target of the adversary and the adversary gains points if the prediction by the observer is incorrect. Such models have been used for physical security as well as cybersecurity scenarios [Ang+17; GRK21; KGK16; KGK21; Mas19]. Some past work in goal recognition [Ang+17; GRK21; KGK21] assumes that the adversarial agent will take the shortest path which is not necessarily the case (see Figure 1). The case of a "sub-optimal" adversary is considered when the adversary does not try to minimize a cost such as distance travelled [KGK15; KGK16]. However, these works

are non-deterministic in nature in that they seek to determine the most likely goal of an agent, rather than determining the goal with absolute certainty. Furthermore, they work over a fixed environment rather than designing the environment.

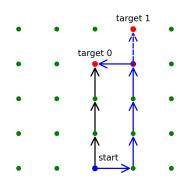


Figure 1: Consider a deceptive agent whose goal is to reach target 0, but the agent wants to conceal that true goal from an observer for as long as possible. Taking the black is not optimal as the goal of the agent is immediately evident. If the agent moves along the blue path, then the true goal of the agent is unclear up until the agent moves off of purple point.

Our work, however, is primarily from the perspective of an observer seeking to design an environment that is as counterdeceptive as possible. Counterdeceptive environment design is an infrequent topic of prior work. Optimizing general road network design for urban environments has been considered before (e.g., by [CV06]) but this work did not consider the problem of deception. Much of the game theoretic modeling [Ang+17; GRK21; KGK16; KGK21; Mas19] focuses on a fixed environment, perhaps with the ability for slight modifications. For example, the observer could choose a small number of edges that the agent may no longer traverse. However, the problem of designing such a counterdeceptive environment from scratch is not considered. In [MKH12; Orn20], the problem of optimal target placement in space has been considered, but without a specific underlying network of roads the agent may traverse. Furthermore, these works do not consider a budgetary constraint for the size of the road network, where [CV06] does consider such a constraint but not in a deceptive context.

We must quantify what it means for a graph to be counterdeceptive. We consider the worst case adversary that will minimize the time an observer knows the adversary's true intentions. While past frameworks focus on probabilistic metrics on strategies of the adversary [Cai+20; KOT19; KOT22; Mas19; MS17; Orn20; RG10], we focus on a *model-agnostic* metric for the counterdeceptiveness of a road network, as it will be fixed prior to any adversary traversing the network. Thus, we formulate a metric of counterdeceptiveness that maximizes an observer's reaction time against an arbitrary adversary, making no assumptions on strategies the adversary will use.

1.3 Contribution

We define a novel model-agnostic measure of the counterdeceptiveness of a road network. We do this by building off the idea of a *last deceptive point* from [Mas19; MS17]. The corresponding optimization problem of maximizing this measure is then posed. We provide initial theoretical results about this optimization problem by reducing the search space of possible environments to the regime of Steiner trees, a common subject of graph optimization problems [GP68; HR92; KM98]. We also give a lower bound on the complexity of this counterdeceptive setting.

We propose a novel heuristic algorithm for the optimization problem related to this measure of counterdeception. In this, we use a framework of algorithm design on trees by identifying and modifying paths in succession in search of a local optimum. We call this framework *reattachment*. This algorithm is then benchmarked on both randomly generated environments as well as a realistic environment.

Our work is organized as follows. First, we define a measure of graph counterdeception and the corresponding optimization problem in Section 2. In Section 3, we provide initial theoretical results about the search space of possible graphs, making the optimization problem more tractable. We also prove that this optimization problem is NP-hard, showing the need for a faster approximation algorithm. Section 4 specifies the heuristic optimization algorithm for counterdeception and its performance is analyzed in Section 5 against randomly generated environments and a realistic environment.

2 Problem Statement

The goal is to design a road network between targets in an environment which is as counterdeceptive as possible under a budgetary constraint. The general form of the problem places targets as points on a 2D plane. These points must be connected via roads, optimizing counterdeceptiveness subject to budget constraints. These targets are fixed from the start, and so the graph we design is under the constraint that all targets are reachable. As the edges on the graph represent the road network, we model the budgetary constraint by making the edge weights of the graph their total length. As we will discuss in Theorem 3.6, an exact solution is infeasible to compute. Thus, we use a approximation technique: generating a grid graph and rounding targets to the graph's vertices. This simplifies the problem, allowing us to find discrete subgraphs instead of segments in the plane. Following this, we use the words graph and (road) network

interchangeably. Our heuristic approximation algorithm will iterate through these discrete subgraphs and output a graph that is as counter deceptive as possible. In order to do this, we first formulate a model-agnostic measure of counterdeception, motivated by [Mas19; MS17].

Let $\tau \subseteq \mathbb{R}^2$ be a finite set of *targets* and $s \in \mathbb{R}^2$ a designated *start* location. Throughout, all graphs *G* will be directed weighted graphs with nodes V(G) and edges E(G) such that $\tau \cup \{s\} \subseteq V(G)$. We will denote the directed edge starting at a node *u* and ending at a node *v* in *G* as $u \to v$. Let $w(u, v) \ge 0$ be the weight of edge $u \to v$. We will also assume that all targets in τ are reachable from the start node *s* and that *G* is connected. If some target is not reachable from *s*, then the agent will never be able to use the target as their goal, making the problem trivial. A *path P* starting at *u* and ending at *v* is a sequence of edges $v_0 \to v_1 \to v_2 \to \cdots \to v_{k-1} \to v_k$ where $v_0 = u$ and $v_k = v$. We denote the total path length as $w_p(u, v) = \sum_{i=0}^{k-1} w(v_i, v_{i+1})$. Throughout, edge weights and path lengths will be what we call *distances* along the graph. A subgraph is a graph $S \subseteq G$ where we require $\tau \cup \{s\} \subseteq V(S) \subseteq V(G)$ and $E(S) \subseteq E(G)$ and where all targets in τ are reachable from *s*. We denote the sum of all edge weights of a subgraph as $w(S) = \sum_{u \to v \in E(S)} w(u, v)$.

Both [Mas19] and [MS17] formulate deceptive paths by defining the concept of a *last deceptive point*. The deceptive agent has a target it is trying to reach, say t, chosen from the given set of targets τ . However, the agent simultaneously wants to deceive an observer whose goal is to determine which target the agent is heading towards as soon as possible. Consider some path P the agent is taking from the start locations s to this target t. We define the notion of the *last deceptive point* as the point along P where the observer is completely sure that the agent's true goal is t.

Definition 2.1 (Last Deceptive Point, l(P, t)): Let *S* be a graph with start *s* and targets τ . Let $P = v_0 \rightarrow v_1, \dots, v_{k-1} \rightarrow v_k$ be a path in *S* from $v_0 = s$ to some target $v_k = t \in \tau$. At each v_i in path *P*, we can compute the set of targets in τ reachable in *S* from v_i . The *last deceptive point* of *t* along path *P* is the node v_l in *P* where l + 1 is the minimum value between 0 and *k* where the only reachable target in *S* from v_{l+1} is *t*. We say v_l is the last deceptive point of *t* along path *P* as l(*P*, *t*). See Figure 2 for an example of such a point.

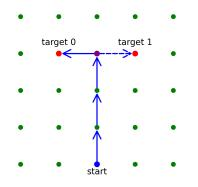


Figure 2: A graph *S* with a start point (blue), and two targets (red). Once an adversarial agent on the graph moves off of the purple point, its destination is certain. Thus, the purple point is *l*(*P*, target 0) with *P* being the path along the blue edges.

For the entire distance the agent travels along a path *P* from l(P, v) to *v*, it is clear to any observer that the agent is moving towards target *t* and cannot possibly be heading towards any other target in τ . Along this whole path, the observer is able to recognize that the true goal of the agent is target *t*. This is true regardless of how one decides to model the behavior of the agent.

Definition 2.2 (Unique Distance, $U_S(t)$): Let *S* be a graph with start *s* and targets τ . We define the *unique distance from s to* $t \in \tau$, $U_{S,\tau,s}(t)$, as

$$U_{S,\tau,s}(t): \tau \to \mathbb{R}_{\geq 0}$$
$$t \mapsto \min_{\substack{\text{paths } P \text{ in } S \\ \text{from s to } t}} \{ w_p(l(P,t),t) \}$$

When clear from context, we omit τ and *s* and write $U_s(t)$. See Figure 3 for an examples of computing $U_s(t)$.

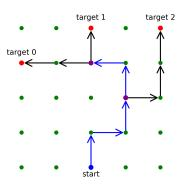


Figure 3: A graph *S* with a start point (blue), targets (red), and last deceptive points (purple). All edges are of weight 1. Edges in black are the unique path from l(P, t) to *t* for each target *t*. Thus, $U_S(\text{target 0}) = 2$, $U_S(\text{target 1}) = 1$, and $U_S(\text{target 2}) = 3$.

For a given target $t \in \tau$, $U_s(t)$ is a model-agnostic measure of the worst case last deceptive point when considering all possible paths an agent can take from *s* to *t*. Since a deceptive agent may go towards any target, the worst case from the perspective of an observer is if an agent goes to the target with the smallest unique distance. By considering all possible paths that an agent may take from *s* to *t*, we make no assumptions on how the agent will move on the graph. We are now able to define the counterdeceptiveness of a graph.

Definition 2.3 (Counterdeceptiveness, CD): Given τ , *s*, and *S* as described before, we define the *counterdeceptiveness* of *S* as

$$CD_{\tau,s}(S) := \min \{ U_S(t) \}.$$

If τ and s are clear from context we write CD(S). For the graph S and the set of targets illustrated in Figure 3, we see that CD(S) = 1.

Returning to the motivational domain of road network design for physical security, if we assume that the observed agent moves at a fixed speed, Definition 2.3 gives a worst case "reaction time" available to the observer if the agent is moving towards a different target than the one allowed. Designing a graph to be as counterdeceptive as possible is now a question of maximizing the value of CD(S) given targets τ and s. Inspired by resource constraints in the environment design [CV06], we may have a limited budget, and we naturally assume the total resource expenditure is proportional to the lengths of edges in the designed graph. We thus pose the following optimization problem.

Problem 2.4: Let *s* and τ be as above. Let $b \in \mathbb{R}_{\geq 0}$ represent the maximal budget of total edge weights. We solve the following optimization problem:

$$\arg\max_{\substack{\tau \cup \{s\} \subseteq S \\ w(S) \le b}} \{ CD_{\tau,s}(S) \}$$

We will give a heuristic algorithm for solving Problem 2.4. However, in order to state such a heuristic, we first give structural optimizations of the types of graphs S that we may consider.

3 Theoretical Results

Before presenting our heuristic optimization algorithm, we first give some structural results about the optimization problem posed in Problem 2.4. Suppose that we are given targets τ , start node *s*, and a budget *b*. We want to design a graph *S* that solves the optimization problem given in Problem 2.4. Rather than consider all possible graphs *S*, we claim that we can trim down this search space and restrict our attention to a class of graphs known as *Steiner trees*. These are trees whose leaves are nodes from a fixed set. Note that while the leaves are from the fixed set, not all elements of the fixed set are necessarily leaves. In the counterdeception setting, this set will be the targets τ . Steiner trees are the subject of many combinatorial optimization problems [GP68; HR92; KM98]. By trimming the search space to Steiner trees, we can take advantage of structural results about trees.

Theorem 3.1: Let $S(\tau, s)$ be the set of Steiner trees *S* rooted at *s* with leaf nodes in τ . We may reduce the optimization problem in Problem 2.4 to only consider $S \in S(\tau, s)$. Thus,

$$\underset{\substack{\tau \cup \{s\} \subseteq S \\ w(S) \leq b}}{\arg \max \left\{ \operatorname{CD}_{\tau,s}(S) \right\}} = \underset{\substack{S \in S(\tau,s) \\ w(S) \leq b}}{\arg \max \left\{ \operatorname{CD}_{\tau,s}(S) \right\}}.$$

We will first show that without loss of generality, the maximizer *S* of Problem 2.4 is a directed acyclic graph. Next, we will use the fact that *s* is the unique start vertex to show that *S* has *s* as the unique source vertex. Finally, we show that if there are multiple paths from *s* to a particular target, we can discard all but one of them. Figure 4 gives simple examples of why one may expect these results to hold. The left graph describes why cycles are nonoptimal. If multiple targets are within a cycle of *S*, then it is impossible to determine which target an adversary is headed towards. The right graph is an example of path discarding to reduce to a tree. Overall, these reductions will yield that the maximizer *S* of Problem 2.4 is some tree $S \in S(\tau, s)$.

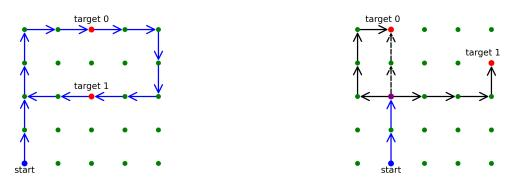


Figure 4: An example graph with a cycle (left) and an example directed acyclic graph (right). In the right graph, note that the dotted black path can be removed, increasing CD(*S*) from 2 to 4.

Lemma 3.2: The set of maximizers of Problem 2.4 contains directed acyclic graphs.

Proof: We will show that given some graph *S* containing a cycle, we may construct a subgraph *S'* which is acyclic such that $CD(S') \ge CD(S)$ and $w(S') \le w(S)$. By assumption, *S* is connected and every target is reachable from *s*. Let $C = c_1 \rightarrow c_2 \rightarrow \cdots \rightarrow c_m \rightarrow c_1$ be some cycle in *S*. If for all targets $t \in \tau$, there was no path from *s* to *t* using an edge in *C* then the lemma is immediate as we may delete any edge from the cycle without decreasing CD(S). Now suppose that for some target $t \in \tau$ there is a path *P* from *s* to *t* that uses *C*. After possible relabelling, we may assume that such a path begins with $s \rightarrow v_1 \rightarrow \cdots \rightarrow v_k \rightarrow c_1 \rightarrow \cdots$. Form *S'* by deleting edge $c_m \rightarrow c_1$ from *S*. Since *s* can reach c_1 , all nodes on the cycle are still reachable from *s* to any target, implying that $CD(S') \ge CD(S)$ and $w(S') \le w(S)$ since all edge weights are non-negative. Iterating this process forms a subgraph $S' \subseteq S$ with no cycles with $CD(S') \ge CD(S)$ and $w(S') \le w(S)$.

Lemma 3.3: Define a *source* node in a graph to be a node *u* where there are no edges $v \rightarrow u$. The set of maximizers of Problem 2.4 contains directed acyclic graphs with the designated start node *s* as a unique source.

Proof: We will show that given some graph *S* containing multiple source nodes, we may construct a subgraph *S'* which has *s* as the unique source such that $CD(S') \ge CD(S)$ and $w(S') \le w(S)$. We know by Lemma 3.2 that any maximizer *S* of Problem 2.4 is a directed acyclic graph, so without loss of generality let *S* be such a graph. If we have any incoming edges $v \to s$ for some node *v*, then by the acyclic nature of *S* we have that *v* is unreachable by any agent starting at *s*. Thus, we can remove such edges. Similarly, we can remove any sources $u \ne s$ since they are unreachable from *s* and agents must start at *s*. We obtain a graph *S'* with unique source *s*. Since *S* was acyclic, we have that *S'* is acyclic and all paths from *s* to any target $t \in \tau$ are maintained. Thus, CD(S') = CD(S) and since edges have been removed, $w(S') \le w(S)$.

Lemma 3.4: The set of maximizers of Problem 2.4 contains trees rooted at s.

Proof: We will show that given some graph *S* which is not a tree, we may construct a subgraph *S'* which is a tree such that $CD(S') \ge CD(S)$ and $w(S') \le w(S)$. By Lemma 3.2 and Lemma 3.3 we know that without loss of generality we may take *S* as a directed acyclic graph with unique source *s*. The characterizing difference between directed acyclic graphs and trees is that in directed acyclic graphs, there may be multiple paths between a pair of vertices where in trees there is exactly one path. We show that we may remove one of these paths and create a graph with no worse counterdeceptiveness or cost. Suppose that a target $t \in \tau$ in *S* has two different paths P_1 and P_2 from *s* to *t*. Such paths will share some common vertices at the beginning, then diverge, and then eventually rejoin. Without loss of generality, assume that P_1 and P_2 diverge from each other exactly once and then rejoin exactly once. The following argument will work with more notational bookkeeping if this is not the case. The paths P_1 and P_2 take the following form:

$$P_1 = v_0 \to v_1 \to \dots \to v_i \to v_{x_1} \to v_{x_2} \to \dots \to v_{x_m} \to v_j \to v_{j+1} \to \dots \to v_{k-1} \to v_k,$$

$$P_2 = v_0 \to v_1 \to \dots \to v_i \to v_{y_1} \to v_{y_2} \to \dots \to v_{y_n} \to v_j \to v_{j+1} \to \dots \to v_{k-1} \to v_k,$$

where $v_0 = s$ and $v_k = t$. Let $N := \{v_0, \dots, v_i, v_{x_1}, \dots, v_{x_m}, v_{y_1}, \dots, v_{y_n}, v_j, \dots, v_k\}$ be the set of all nodes in P_1 and P_2 . Let X, Y denote the following paths:

$$X = v_{x_1} \to v_{x_2} \to \dots \to v_{x_m},$$

$$Y = v_{y_1} \to v_{x_2} \to \dots \to v_{y_n}.$$

We consider possible cases of the locations of $l(P_1, t)$ and $l(P_2, t)$.

1. If $l(P_1, t)$ can reach $l(P_2, t)$ (if vice versa, swap P_1 and P_2), we must have that $l(P_1, t) = l(P_2, t)$. This follows from the fact that all targets reachable from $l(P_2, t)$ are also reachable from $l(P_1, t)$. To reach t from s we may traverse either P_1 or P_2 . If $w_{P_1}(v_{x_1}, v_{x_m}) < w_{P_1}(v_{y_1}, v_{y_n})$ then delete edge $v_{x_m} \rightarrow v_j$, otherwise delete edge $v_{y_n} \rightarrow v_j$ to form S'. In both cases, we have

disconnected the shorter path, meaning that $U_{S'}(t) \ge U_S(t)$. Since all nodes in *N* are still reachable from *s*, we must have that $CD(S') \ge CD(S)$. Furthermore, we have that $w(S') \le w(S)$.

2. If $l(P_1, t)$ is not reachable from $l(P_2, t)$ and $l(P_2, t)$ is not reachable from $l(P_1, t)$, then we must have that $l(P_1, t) \in X$ and $l(P_2, t) \in Y$. Then we may remove either the edge $v_{x_m} \to v_j$ and all targets are still reachable by the agent taking the path through the v_{y_i} 's or vice versa. Like in the prior case, if $w_{P_1}(v_{x_1}, v_{x_m}) < w_{P_1}(v_{y_1}, v_{y_n})$ then delete edge $v_{x_m} \to v_j$, otherwise delete edge $v_{y_n} \to v_j$ to form S'. In either case, we have deleted the shorter path, meaning that $U_{S'}(t) \ge U_S(t)$. Since all nodes are still reachable from s, we must have that $CD(S') \ge CD(S)$. Furthermore, we have that $w(S') \le w(S)$.

Thus, given two possible paths from *s* to a target *t*, we have described how to disconnect one path from *S* to form a new graph *S'* such that $CD(S') \ge CD(S)$ and $w(S') \le w(S)$. Since *S* is a finite graph and acyclic, there are only finitely many paths from *s* to any given target *t*. Iterating this process until we are left with unique paths from *s* to each target *t* results in a tree $S' \subseteq S$ with $CD(S') \ge CD(S)$ and $w(S') \le w(S)$.

We now prove Theorem 3.1.

Proof: By Lemmas 3.2, 3.3, and 3.4, we have that the search space is reduced to graphs *S* which are trees rooted at *s* and contain the targets τ . We can now reduce further to showing that $S \in S(\tau, s)$. Since targets are destinations for agents traversing *S*, form a subgraph *S'* by trimming off all edges that can never reach other targets. Since all edges removed are the ones which cannot reach any targets, CD(S') = CD(S) and $w(S') \le w(S)$. Thus, the tree *S'* must be rooted at *s* and we have that each leaf node is some target in τ meaning that $S' \in S(\tau, s)$.

As a consequence of Theorem 3.1, the heuristic algorithm to design an approximate solution to Problem 2.4 will use structural properties of Steiner Trees. One such property is that in trees, there is a unique path from s to each target t. Thus, it makes sense to speak of *the* last deceptive point of a target t, which we denote as l(t), without referring to a specific path. However, Our heuristic algorithm can fail as either the solution does not exist, or the only existing solutions are difficult to compute. If the cost of the minimum Steiner tree is over budget, then no possible solution would connect the targets.

Lemma 3.5: If *b* is less than w(S), where $S \in S(\tau, s)$ is of minimum weight, then Problem 2.4 has no solution.

Despite the search space reduction proven in Theorem 3.1, solving Problem 2.4 is still NP-hard. Theorem 3.6 will briefly show that the complexity of a decision version of Problem 2.4 is *at least* NP-hard.

We can reformulate Problem 2.4 as a decision problem: Given a set of points τ , minimum counterdeceptiveness ρ , and budget b, is there a Steiner tree $S \in S(\tau, s)$ where $CD(S) > \rho$ and $w(S) \le b$?. In other words, we are only testing for the existence of a tree S that exceeds a counterdeceptiveness of ρ and is under budget b. The problem we will reduce from is the Euclidean Steiner Minimal Tree (ESMT) problem, which can be described similarly: Given a set of points τ and budget b, is there a Steiner tree S where $w(S) \le b$?

The ESMT problem is known to be NP-hard, but it is unknown if it is NP-complete [GGJ77]. We can prove that the decision version of Problem 2.4 is NP-hard by reducing an arbitrary instance of ESMT to an instance of the counterdeceptive problem. The consequence of this reduction is that if we had some polynomial time algorithm for finding counterdeceptive road networks, the reduction would give a polynomial time algorithm to solve ESMT. Thus, Theorem 3.6 proves that the counterdeceptive problem is NP-hard.

Theorem 3.6: Given a set of points τ , minimum counterdeceptiveness ρ , and budget *b*, determining if there exists a Steiner tree $S \in S(\tau, s)$ with $CD(S) > \rho$ and w(S) < b is NP-hard.

Proof: Given an instance of the ESMT problem: a set of points τ , and budget *b*, we want to find a Steiner tree *S*. We generate an instance of Problem 2.4: s', τ', ρ', b' where $s' = t \in \tau, \tau' = \tau \setminus \{s'\}, \rho' = 0$ and b' = b. There is a Steiner tree *S* for τ, b where $w(S) \le b$ if and only if there is a Steiner tree *S'* for s', τ', ρ', b' where $w(S') \le b'$. If a tree *S* for ESMT exists, then $w(S) \le b'$, and since every target is as a leaf on *S*, CD(S) > 0. *S* is then a valid description for a tree *S'* optimizing Problem 2.4, since $\tau = \tau' \cup \{s'\}$. Likewise, if *S'* exists, then $w(S') \le b' = b$, thus *S'* is a valid description for *S*. Our reduction takes constant time, thus the counterdeceptiveness problem is NP-hard.

When the given budget is close or equal to the cost of the minimum Steiner tree, approximating Problem 2.4 becomes difficult since no solution is allowed to be over budget. However, if the budget is reasonable, then finding approximations of counterdeceptive road networks is possible. We now discuss the heuristic algorithm to find and improve counterdeceptive road networks, in an effort to optimize Problem 2.4.

4 Algorithm

Let targets τ , start location *s*, and budget *b* be the given inputs to Problem 2.4. We introduce a heuristic optimization algorithm, REATTACHMENT (Algorithm 1), to search for an approximate solution *S* to Problem 2.4. We know by Theorem 3.1 that without loss of generality we may take *S* to be a Steiner tree rooted at *s* and with the leaves as targets τ , i.e., $S \in S(\tau, s)$. The algorithm REATTACHMENT heavily makes use of the fact that in a tree *S* there is a unique path from *s* to each target $t \in \tau$. We can $U_S(t)$ for each $t \in \tau$ and since $CD(S) := \min_{t \in \tau} \{U_S(t)\}$, we identify the least counterdeceptive target *t* with the lowest value $U_S(t)$. This leads us to the core idea of the algorithm: *iterative reattachment*. Algorithm REATTACHMENT produces better trees by identifying the targets with the lowest $U_S(v)$ and iteratively modifying *S* to increase this value. With some care, we guarantee that improving the counterdeceptiveness of this "worst" target does not decrease the overall value of CD(*S*). An example of how reattachment of paths in trees can improve the counterdeceptiveness is shown in Figure 5.



Figure 5: Before (left) and after (right) of a single reattachment. The left graph *S* has the blue start node as the last deceptive point of each target. The right graph *S'* has the purple point as the last deceptive point of each target. Reattachment of the path from start to target 0 yields an improvement CD(S') = 4 > CD(S) = 2.

The algorithm REATTACHMENT optimizes a Steiner tree $S \in S(\tau, s)$ by removing a portion of the tree that connects a single target $t \in \tau$, and finding a new path from t to the remaining portion of the tree, generating S'. We reject S' if w(S') > b, in other words, if the total cost of S' exceeds the given budget. If w(S') < b, we compute CD(S) and compare it to CD(S'), accepting S' as the current best tree if CD(S') > CD(S). By repeating this procedure until no further improvements, we generate $S_R \in S(\tau, s)$ that is locally optimal in $S(\tau, s)$, in the sense that no reattachment of a path in S_R will yield further improvement to CD(S) that is within budget.

We first describe how we initialize REATTACHMENT in Section 4.1, where we choose a method to generate a underlying grid graph and starting seed tree to begin iterating from. Then, we describe how to compute the counterdeceptiveness of trees in Section 4.2. In Section 4.3, we discuss how to prioritize targets for reattachment. We show how to generate new trees via reattachment methods in Section 4.4, and describe how to compare the new trees in Section 4.5. Finally, the whole of REATTACHMENT is detailed in Section 4.6. We will discuss the runtime complexity of each step and show that REATTACHMENT is a polynomial time approximation algorithm.

4.1 Initialization

The first step of the approximation algorithm REATTACHMENT is to round the targets and starting point to the nearest nodes on a finite graph, rather than arbitrary points in 2D space. This allows us to perform reattachment operations quickly, giving us an approximation of the plane. We choose to use grid graphs of two types as the underlying graph which we will choose edges from. The use of grid graphs is common in the control and optimization domain [KGK16; KGK15; OT18; RG10]. Furthermore, for the right choice of grids, distances are not distorted by more than a factor of 2 and such grids can be found quickly [HM04].

The first type of grid graph we use are $n_1 \times n_2$ rectangular grid graphs with edge weights as distances between the nodes in 2D space. The second are $n_1 \times n_2$ triangulated grid graphs; we take $n_1 \times n_2$ grid graphs and add a central node within each cell with diagonal crossings. The edge costs are again distances between the nodes in 2D space. The addition of these diagonal paths creates a reasonable degree of freedom of possible routings for paths while also not adding too many edges. Since the normal grid graph is a subgraph of the triangulated grid graph, we can also say that distances are not distorted by more than a factor of 2. Throughout, call the underlying graph $n_1 \times n_2$ grid graph *G* and take all Steiner trees $S \in S(\tau, s)$ as subgraphs $S \subseteq G$. For the purposes of runtime analysis, we will call *n* the number of nodes in *G*, and since *G* is planar, the number of edges in *G* is O(n).

To begin the reattachment procedure, REATTACHMENT also requires some initial tree $S_0 \subseteq G$. A good starting tree is one where it is easy to modify paths from *s* to the targets, places all the targets on the leaves from the beginning, and is well under budget. The minimum weight Steiner tree would be meet these criteria, but is infeasible to use as computing the minimal Steiner tree in the setting of planar graphs is NP-Complete [GGJ77]. Thus, we opt to use simpler methods in order to generate a seed tree $S_0 \in S(\tau, s)$. There are two natural seed trees that we consider: trimmed minimum spanning Steiner trees, and trimmed random spanning Steiner trees.

The first method is to generate a *minimum spanning Steiner seed tree* S_{MST} by taking a minimum spanning tree of *G* rooted at *s* and trimming off any edges that occur past a target that are not connecting another target. Note that this is not necessarily the minimum weight Steiner tree, as the minimum spanning tree connecting all nodes does not necessarily contain the minimum spanning tree of a subset of nodes. If $w(S_{MST}) > b$, we cannot use this method. An alternative method is to generate a *randomly generated Steiner seed tree* S_{RAND} by generating a random spanning tree of *G* rooted at *s* using [Wil96] and performing a similar trimming procedure. If $w(S_{RAND}) > b$, we may try again, but it is possible that the budget *b* is too restrictive to generate a valid starting tree. Recall that the minimum amount of budget that would generate a feasible solution would be the cost of the minimum Steiner tree. Thus, if *b* is close to such cost, it is highly unlikely that this method would find a valid initial tree S_0 , and our algorithm will fail. Note that neither of these methods guarantee that all targets are leaf nodes, only that all leaf nodes are targets.

4.2 Measuring the Counterdeceptiveness of Individual Targets

For each node u in the current tree S, we store a value *u.targets* to track how many targets in τ are reachable from u. This is a necessary value for computing U(S) and CD(S) as it allows us to quickly find last deceptive points l(t) for each $t \in \tau$. The function COMPUTESUCCESSORS(S, τ, s) computes this value for each node in S in O(n) time using a postorder traversal.

Our next goal is to compute $U_S(t)$ for each $t \in \tau$. We compute this value directly as defined in Definition 2.2. COMPUTESUCCES-SORS (S, τ, s) allows us to quickly find l(t) on S. For any node u where u.targets > 1, but for child v of u, v.targets = 1, let P_v be the path that contains $u \to v$, and terminates with a target t. Then, $l(P_v, t) = u$, as u acts a junction for each child v and the corresponding target. However, an initial seed tree may place some targets on the tree, such that an adversary is forced to pass through a prior target to reach it. Equivalently, these are targets $t \in \tau$ such that l(t) = t. By definition of $U_S(v)$, if l(t) = t, then $U_S(t) = 0$. We will define such targets as forced targets. Thus, trees S containing forced targets will have CD(S) = 0.

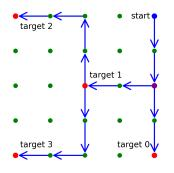


Figure 6: Target 1 is forced. To reattach it, target 1 must be completely disconnected from the tree, however, this disconnects target 2 and target 3. Thus, reattaching target 1 may not create a graph in $S(\tau, s)$.

The heuristic in REATTACHMENT is to assign a priority to each target $t \in \tau$ such that the least counterdeceptive targets are of higher priority to reattach. At every step in REATTACHMENT, we maintain an invariant that our current tree is always a tree $S \in S(\tau, s)$. Furthermore, we reattach one path at a time rather than considering multiple reattachments at one time as considering multiple reattachments will make our algorithm slower. As all forced targets have a counterdeceptiveness of 0, these targets should be among the first to be reattached. The only way to reattach a forced target t is to completely remove it from the tree, and make a brand new path. However, as shown in Figure 6, this would remove any paths from t to other targets t', and may disconnect the tree into multiple components, creating a graph $S' \notin S(\tau, s)$. Thus, we cannot naively use $U_S(t)$ as the heuristic to prioritize certain targets to be reattached. In practice, we assign a custom priority P_S to each target during computation that we use for this purpose.

4.3 Computing the Priority Heuristic

REATTACHMENT performs iterative reattachment of nodes in some order. A decision must be made as to which targets to reattach first, meaning we must assign a *priority* to each target in τ . If we have forced targets within *S*, then CD(S) = 0. Thus, the main priority is turning each forced target into a leaf node in *S*. We can do this by first reattaching the targets that are successors of any forced target in *S*. To model this behavior, when a target t_r is reachable from a forced target t_f , we set the priority of t_r as $-U_S(t_r)$, otherwise $U_S(t_r)$. We define a priority P_S as follows:

Definition 4.1 (Priority, $P_S(t)$): Consider some Steiner tree $S \in S(\tau, s)$. Let the *priority* of a target $t \in \tau$ be defined by a function P_S as follows:

$$\begin{split} \mathbf{P}_{S} \colon \tau \to \mathbb{R} \\ t \mapsto \begin{cases} \mathbf{U}_{S}(t) & \text{if } l(t) \neq t, \\ -\mathbf{U}_{S}(t) & \text{if } l(t) = t. \end{cases} \end{split}$$

This definition for priority means that for any target t_r reachable from a forced target t_f , $P_S(t_r) < P_S(t_f)$ and thus t_r will be reattached before t_f . REATTACHMENT attempts to reattach targets onto valid locations of the remaining tree. Heuristically, we want to remove the paths on the tree that are downstream of some forced target. This allows our algorithm to make simpler paths that do not wind around long, unusable branches. This is why the priority of targets reachable from forced targets is defined to be $-U_S$ since the magnitude of $U_S(t)$ grows with respect to total path length $w_P(l(t), t)$.

Let COMPUTEPRIORITY be the algorithm that computes $P_S(t)$ for each $t \in \tau$ as a sorted list in increasing order. Targets with priority 0 are excluded from the list as these are the forced targets. As stated in Section 4.2, detaching a forced target may disconnect the tree, which is not handled by our algorithm. This list is guaranteed to have some targets of non-zero priority, allowing us to perform at least one reattachment. If every target was forced, every target would be able to reach another target in *S*, implying the existence of a cycle.

COMPUTEPRIORITY does a traversal of the tree, taking O(n) time. We know from Section 4.2 that we can compute in O(n) time the number of reachable targets from reach node in *S*. From each target, we compute the path from each target to its unique last deceptive point. By uniqueness of paths in trees, from each target $t \in \tau$, COMPUTEPRIORITY visits each node at most once. Thus, COMPUTEPRIORITY runs in O(n) time.

4.4 Improving Individual Targets

Now that we can compute the priority P_S of targets to reattach in a tree $S \in S(\tau, s)$, we can reattach targets in this priority order. The *invariant* we maintain is that if $S \in S(\tau, s)$ and we reattach a target $t \in \tau$ forming a new graph S', then $S' \in S(\tau, s)$. As stated, we will do this by reattaching one target at a time, never considering multiple reattachments at a time. Furthermore, we will form S' such that $CD(S') \ge CD(S)$. We now describe the procedure of reattachment of targets to increase the value of CD(S):

- 1. Let $v \in \tau$ be the target we are reattaching to a new location in *S*.
- 2. Mark the branch that connects v to S, by following the predecessor nodes of v until we reach a node x such that x.targets > 1.
- 3. Delete all traversed nodes and edges, except for v and x, from S (but not G).
- 4. Route the target v back onto a candidate node $c \notin \tau$ via some path in *G* from v to *c*, creating *S'*. We attempt to find a shortest path from v to *c* using Dijkstra's or A^{*} as a back up as necessary.
- 5. Repeat the previous step trying all possible *c*, keeping the one maximizing CD(S').

To facilitate routing v to c, we apply a two stage heuristic. The first stage is an attempt to connect c to v via a shortest path route though G. We use a Multiple Source Shortest Path (MSSP) algorithm to accomplish this. Specifically, Dijkstra's algorithm [Dij59] is used but various planar-specific MSSP algorithms could be substituted in-place. These shortest paths are computed as a preprocessing step, and we can recover a path in O(n) time. However, if the shortest path between v and c crosses through any point in S and S' would no longer be a tree. Thus, we use a second stage of reattachment.

In this second stage, we apply a version of the A^{*} search algorithm [HNR68] to perform path finding around remaining nodes in *S* directly. Our path-finding heuristic is the Euclidean distance from v to *c*. This execution is akin to running Dijkstra's algorithm, and in the worst case will take $O(n \log n)$ to complete. Overall, detachment and reattachment of a target node v can be computed in O(n) time and $O(n \log n)$ time by the routines DETACHTARGET and REATTACHTARGET respectively.

4.5 Comparing Trees

The idea of REATTACHMENT is to iteratively improve trees in order to optimize CD(S) via reattachment procedures described in Section 4.4. If CD(S') > CD(S), then we naively take the improved S', stopping when no reattachment improves the tree further. However, if there are forced targets, or small local minima, relying solely on CD might lead REATTACHMENT to halt before finding meaningful results. Thus, we introduce secondary criteria which improves factors about the tree not directly represented by CD(S'). Let #F(S) be the number of forced targets in S and $A(S) := \frac{1}{|\tau|} \sum_{t \in \tau} P_S(t)$ be the average of all the priorities in S. We accept a new tree S' compared to S by the following criteria in decreasing priority, noting that we discord S' if S' is ever strictly worse than S in some criterion, i.e. if S' < S:

- 1. If CD(S') > CD(S);
- 2. If #F(S') < #F(S);
- 3. If A(S') > A(S);
- 4. w(S') < w(S).

Our first criterion, CD(S') > CD(S), states we should keep S' as a better tree than S since our primary goal is to maximize CD over the space $S(\tau, s)$. Forced targets are the most detrimental targets to the optimization of CD(S). If any target is forced, then CD(S) = 0. Thus, the first secondary criterion we consider is the number of forced targets since when #F(S) = 0, then CD(S) can be improved in future iterations.

If we can reattach any target other than the highest priority target we may be able to open paths to improve the target with the highest priority. By considering the average A(S) of all priority values, this allows us to see improvement to the overall counterdeceptive routes within the tree. It is not an undesired consequence to have non-minimal targets be *more* counterdeceptive than previous iterations, however from the wider scope of the problem, the target with minimum counterdeceptiveness determines the baseline quality of the tree. If that minimum counterdeceptiveness is equal between reattachments, then improvement in other targets is our next criterion. In practice, considering the average priority instead of other similar metrics works well in minimizing the total number of reattachments we make while still improving S.

If the averages are equal, we consider the cost as the final criterion. If w(S') < w(S), we keep S' as the improved tree. Otherwise, the reattachment does not improve S in any of the four criteria, and we keep S and move on to the next candidate node for reattachment. With an initial graph, tree, priorities, procedures for reattachment, and a concrete way to compare trees in $S(\tau, s)$, we may describe the whole algorithm REATTACHMENT.

4.6 The Complete Reattachment Algorithm

We now have the tools necessary to prioritize nodes for reattachment, compute reattachments, and evaluate the quality of different trees. With all of the prior subroutines in place, we now describe the proposed heuristic reattachment optimization algorithm, REATTACHMENT, in Algorithm 1.

Reattachment(G, τ, s, b):			
1:	paths $\leftarrow MSSP(G, \tau)$		
2:	$S \leftarrow \text{SeedTree}(G, \tau, s)$		
3:	while reattachment improves S:		
4:	priorities \leftarrow ComputePriority (S, τ, s)		
5:	$S_{best} \leftarrow S$		
6:	for $(t,c) \in priorities$:		
7:	$S' \leftarrow \text{DetachTarget}(S, t, s)$		
8:	for node $\in V(S') \setminus V(S)$		
9:	$S'' \leftarrow \text{ReattachTarget}(G, S', t, node, paths)$		
10:	if $S'' > S_{best}$		
11:	$S_{best} = S''$		
12:	if $S_{best} > S$:		
13:	$S = S_{best}$		
14:	break		
15:	return S		

Algorithm 1: The complete reattachment algorithm.

We combine the asymptotic runtimes given in Section 4.2, Section 4.3, and Section 4.4 to analyze the runtime of REATTACHMENT. Running REATTACHMENT takes $O(\ell \cdot (|\tau|^2 \cdot n \cdot \log n))$, where ℓ is the number of iterations the **while** loop between Line 3 and Line 14 of REATTACHMENT. The value of ℓ depends greatly on the initial seed tree, the number of targets, and the number of nodes in the graph. These results will be explored in Section 5.

5 Experimental Results

In this section, we benchmark an implementation¹ of REATTACHMENT against other methods of solving Problem 2.4. The Python 3 implementation of benchmarks can be found on GitHub². In particular, we compare REATTACHMENT to brute force methods and fast random generation of Steiner trees. We will determine on average how many reattachments are performed by REATTACHMENT. Then, we will compare the performance of different types of seed trees. Finally, we will compare the performance of REATTACHMENT to naive strategies on both randomly generated environments as well as design a road network on an existing facility.

Suppose we are given targets τ , start vertex *s*, and budget *b*. Let *G* be a rectangular grid graph described in Section 4.1. As described in [HM04], fine enough grids give a good approximation of distances within a constant factor meaning that distances between points in the grid graph are at most a constant factor times the distances between points in general Euclidean space. We first note that brute force on this graph quickly becomes infeasible.

The brute force algorithm over *G* is to simply generate every possible spanning tree of *G* and trim all nodes that cannot reach targets to form a Steiner tree $S \in S(\tau, s)$, discarding trees *S* with w(S) > b. Sequence A007341 of [OEI23] gives the number of possible spanning trees on an $n \times n$ grid graph. For a 4×4 grid, there are 100352 possible trees. On our machine, it took 77.6705 seconds on average to iterate over all such trees in this grid graph. For a 5×5 grid, the number of trees already grows to 557568000 possibilities. The prior timing implies that on comparable hardware, using brute force for even just a 5×5 grid graph would take over 7192 hours. We now compare this with the number of trees generated by REATTACHMENT.

5.1 Average Number of Reattachments

Recall that REATTACHMENT runs in $O(\ell \cdot (|\tau|^2 \cdot n \cdot \log n))$ time, where ℓ is the number of iterations the **while** loop between Line 3 and Line 14 of REATTACHMENT. Figure 7 describes the average values of ℓ on various randomly generated triangulated grid graphs using a randomly generated Steiner spanning tree. We use an unbounded budget to allow for more possible iterations as limited budgets may rule out possible reattachments causing REATTACHMENT to halt earlier. In Figure 7, we can see experimentally that ℓ grows linearly with respect to both τ and the width of the grid graphs. We now compare the quality of the output of REATTACHMENT using different seed trees.

¹Implemented in Python 3 on an 8th Generation Intel Core i7-8700K with 32 GB of RAM.

²https://github.com/leadcatlab/counterdeception

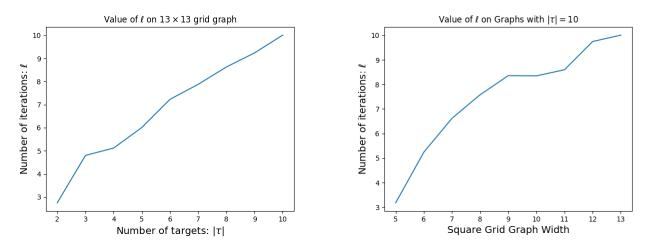


Figure 7: Average value of iterations ℓ versus $|\tau|$ on a fixed width 13 × 13 grid graph (left) and ℓ versus width of grid graph with fixed $|\tau| = 10$ (right).

5.2 Comparison of Different Seed Trees

One of the first steps of REATTACHMENT is to generate a starting Steiner seed tree. As discussed in Section 4.1, there are two different seed trees we consider in our benchmarks: the minimum spanning Steiner seed tree and the randomly generated Steiner seed tree. We benchmarked the average performance of REATTACHMENT starting from both of these types of seed trees. First we generated 10.4×4 grid graphs with two target nodes and computed the optimal tree S_O maximizing $CD(S_O)$ via brute force. Then, we ran REATTACHMENT on each graph using the minimum spanning seed tree which resulted in a tree S_M . After this, we ran REATTACHMENT 250 times using the random spanning seed tree, generating 250 resulting trees S_R to gauge the average performance of random seed trees. REATTACHMENT was run with an infinite budget in all cases for this benchmark. After all trials, we compare the average value of $CD(S_M)/CD(S_O)$ and $CD(S_R)/CD(S_O)$. By dividing $CD(S_M)$ and $CD(S_M R by CD(S_O)$, we obtain a concrete comparison of how optimal $CD(S_M)$ and $CD(S_M R ex.$

The benchmark yields that on average $CD(S_M)/CD(S_O) = 63.1$ while $CD(S_R)/CD(S_O) = 57.39$. Thus, the performance on small graphs between each seed tree is similar. This benchmark also demonstrates that on small graphs, REATTACHMENT computes around a 0.60-approximation of the most counterdeceptive tree in $S(\tau, s)$. For graphs with more nodes and edges, it is not feasible to compute the best possible solution via brute force. Thus, we cannot repeat this benchmark on larger graphs. In order to compare the performance of both seed trees on larger graphs, we generate graphs as before and run REATTACHMENT resulting in trees S_M and S_R , but only count how many times $CD(S_M) > CD(S_R)$ or vice versa. The results can be seen in Table 8. We see that there is no clear better seed tree. However, the advantage of considering randomized seed trees will be seen in the next section when considering the framework of running REATTACHMENT multiple times in a fixed time span.

Graph Size	# Targets	MST Seed Better	Rand Seed Better	Both Equal
8 × 8	2	105	145	0
8×8	4	109	141	0
8×8	7	143	106	1
8×8	10	158	91	1
11×11	2	98	152	0
11×11	4	121	129	0
11×11	7	95	155	0
11×11	10	180	70	0
13×13	2	98	152	0
13×13	4	125	125	0
13×13	7	88	162	0
13×13	10	140	110	0

Table 8: Comparison of different seed trees for REATTACHMENT on various graph sizes and number of targets.

5.3 Comparison to Randomly Generated Steiner Trees

Randomly generating Steiner trees is much faster than running REATTACHMENT from any seed, taking only O(n) time. In the same time span that one could run REATTACHMENT, one could randomly generate many random Steiner trees and keep the one that is most counterdeceptive. To ensure a fair comparison between the two methods, we propose a fixed time benchmark. Fix some triangulated grid graph G with targets τ and start s. Now fix some length of time and in that length of time run REATTACHMENT as many times as possible and keep the output tree S_R maximizing $CD(S_R)$. Here, we use the random spanning Steiner seed tree, since running it multiple times may let REATTACHMENT search new areas of the whole space $S(\tau, s)$. In that same time span, generate as many random Steiner trees as possible and keep the tree S_G maximizing $CD(S_G)$. We performed this comparison on 50 randomly generated 15×15 triangulated grid graphs with 8 targets. Table 9 counted the number of times $CD(S_R) > CD(S_G)$ and vice versa. This comparison was repeated over a number of time spans ranging from 30 seconds to 3 minutes. Table 9 clearly shows that over a fixed time span, REATTACHMENT almost always produces a more counterdeceptive tree than randomly generating Steiner trees. We now demonstrate the effectiveness of REATTACHMENT on a realistic environment.

Time Span	$CD(S_R) > CD(S_G)$	$CD(S_G) > CD(S_R)$
30s	46	4
60s	50	0
90s	50	0
120s	50	0
150s	50	0
180s	50	0

Table 9: Comparison of running REATTACHMENT and randomly generating random spanning trees for fixed time spans.

5.4 Design on Existing Facility

The motivating scenario for REATTACHMENT is to design a road network for some commercial or military facility which may consist of many buildings that need to be reachable from some common start which is as counterdeceptive as possible. Airfields have been the subject of past work on deceptive agents moving through military environments [Woh51]. We tested REATTACHMENT against one such airport: Tonopah Test Range Airport.

Our methodology was as follows. First, we blocked off inaccessible areas of the graph such as the runway and interstate. The designated start location is the main road leading off of the interstate. Next, we placed 5 targets located at buildings in the airport. We then constructed a triangulated grid graph, as described in Section 4.1, and removed nodes from the blocked-off areas. In total, the graph has 47293 nodes and 140384 edges.

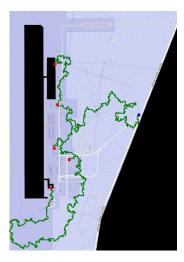
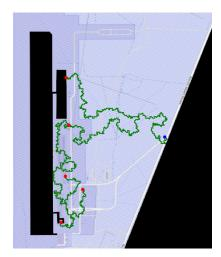


Figure 10: Best random Steiner tree S_{RAND} generated for Tonopah Airport with $\text{CD}(S_{\text{RAND}}) = 2.414$ and $w(s_{\text{RAND}}) = 891.741$.

With this graph, we ran REATTACHMENT with a random Steiner seed tree. The budget was set to 2 times the size of the minimum spanning Steiner seed tree. By doubling this amount, we gave REATTACHMENT room to develop paths of longer length which may increase the counterdeceptiveness. Figure 11 illustrates how REATTACHMENT updates a random spanning tree at each step. REATTACHMENT ran for 1 hours, 58 minutes, and 34 seconds and performed a total of 10 reattachments resulting in a tree S_R . The tree S_R has a counterdeceptiveness $CD(S_R) = 93.314$ and a total cost $w(S_R) = 876.579$. In the same time span, we were able to generate 4756 different

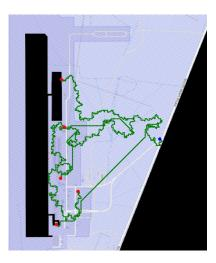
random spanning Steiner trees. Out of these trees, the randomly generated tree S_G maximizing $CD(S_G)$ had that $CD(S_G) = 70.406$ and $w(S_G) = 891.741$.



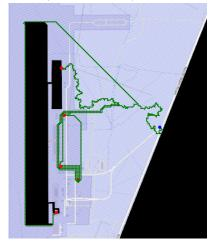
Tree 1: $CD(S_1) = 2.414$, $w(S_1) = 735.131$.



Tree 7: $CD(S_7) = 58.971$, $w(S_7) = 706.734$.



Tree 4: $CD(S_4) = 46.506$, $w(S_4) = 876.670$.



Tree 10 $CD(S_{10}) = 93.314$, $w(S_{10}) = 876.579$.

Figure 11: A sequence of trees generated by REATTACHMENT starting from of an initial random Steiner tree over Tonopah airport with designated start and 5 targets. Tree S_i is the *i*-th iteration of REATTACHMENT, and S_1 is the initial seed tree while $S_R := S_{10}$ is the final result.

We see REATTACHMENT is performant on a real world environment. We make a few notes about how to interpret these results. We note the trees generated in our benchmark on a realistic environment, both randomly generated Steiner trees as well as trees generated by REATTACHMENT, are unrealistic by some measures. Randomly generated paths will by their nature have a more complicated shape. These shapes will have may small kinks and turns which do not reflect "realistic" roads. Generating more realistic roads requires more research to effectively define such a notion and the corresponding optimization problem would be distinct to the one stated in Problem 2.4. Furthermore, the reattachment procedures described in Section 4.4 finds many shortest paths which are straight and run parallel to other roads. In a more realistic model, it may be possible for agents to move from one parallel road to another. However, our model forbids this since no such edge exists between parallel roads, since any such edge would violate the unique path property of trees, and we assume that agents can move from node u to v only if an edge $u \rightarrow v$ exists. Also, note that $w(S_G) > w(S_R)$ but $CD(S_G) < CD(S_R)$. Thus, the randomly generated Steiner tree had a higher cost but that higher cost was not utilized to increase counterdeception. Not only did REATTACHMENT generate a more counterdeceptive tree, but it did so at a lower cost.

6 Conclusion and Future Work

We introduced a novel model-agnostic measure of the counterdeceptiveness of a road network as well as its corresponding optimization problem. To the best of our knowledge, this is the first measure of environment counterdeception that makes no underlying assumptions about the behavior of agents moving along the network. Rather, it quantifies a *worst case* scenario of adversarial agent behavior. We explored results about the tractability of the optimization problem of maximizing this measure, reducing the search space to Steiner trees.

Using these results, we developed a heuristic algorithm REATTACHMENT based on the framework of iterative reattachment of paths in trees in order to find an approximate solution to this optimization problem while considering a budgetary constraint. We demonstrated the effectiveness of our algorithms on both randomly generated environments as well as a realistic facility.

One open problem is obtaining an upper bound on the number of total iterations of REATTACHMENT, even in restricted classes of graphs. Moreover, the problem of determining the approximation quality of the output of REATTACHMENT with respect to the optimal counterdeceptive Steiner tree is also open. Investigating alternative strategies for computing reattachments may help obtain results towards both of these quantities. One direction for future work is the design of effective seed trees, as well as more effective pruning of the search space similar to branch-and-bound algorithms. Another direction is smarter criteria for comparing Steiner trees, or extending such comparisons to other classes of graphs for other optimization problems. This reattachment framework may also be of use for not just counterdeceptive problems, but also other problems related to Steiner trees.

Acknowledgements

This work was supported by the Office of Naval Research through Research Grant no. N00014–23–1–2651.

References

- [Ang+17] Samuel Ang et al. "Game-Theoretic Goal Recognition Models with Applications to Security Domains". In: Oct. 2017, pp. 256–272. ISBN: 978-3-319-68710-0. DOI: 10.1007/978-3-319-68711-7_14.
- [BW07] M. Bennett and E. Waltz. Counterdeception Principles and Applications for National Security. Artech House intelligence and information operations library. Artech House, Incorporated, 2007. ISBN: 9781580539357. URL: https://books.google.com/books?id=PLN1AAAACAAJ.
- [Cai+20] Zimin Cai et al. "Deceptive Path Planning in Dynamic Environment". In: 2020 3rd International Conference on Advanced Electronic Materials, Computers and Software Engineering (AEMCSE). 2020, pp. 203–207. DOI: 10.1109/AEMCSE50948.2020.00050. URL: https://ieeexplore.ieee.org/document/9131289.
- [Cay19] Gökçen Firdevs Yücel Caymaz. "The Effects of Built Environment Landscaping on Site Security: Reviews on Selected Shopping Centers in Istanbul". In: *Journal of Contemporary Urban Affairs* 3.1 (June 2019), pp. 191–201. DOI: 10.25034/IJCUA.2018.4730. URL: https://ijcua.com/index.php/ijcua/article/view/128.
- [CV06] Giulio Cantarella and Antonino Vitetta. "The multi-criteria road network design problem in an urban area". In: *Transportation* 33 (Feb. 2006), pp. 567–588. DOI: 10.1007/s11116-006-7908-z.
- [DHS15] Anca Dragan, Rachel Holladay, and Siddhartha Srinivasa. "Deceptive Robot Motion: Synthesis, Analysis and Experiments". In: *Autonomous Robots* 39.3 (Aug. 2015), pp. 331–345. ISSN: 0929-5593. DOI: 10.1007/S10514-015-9458-8. URL: https://doi.org/10.1007/S10514-015-9458-8.
- [Dij59] E. W. Dijkstra. "A note on two problems in connexion with graphs". In: *Numerische Mathematik* 1.1 (Dec. 1959), pp. 269–271. DOI: 10.1007/bf01386390. URL: https://doi.org/10.1007/bf01386390.
- [GGJ77] M. R. Garey, R. L. Graham, and D. S. Johnson. "The Complexity of Computing Steiner Minimal Trees". In: SIAM Journal on Applied Mathematics 32.4 (1977), pp. 835–859. ISSN: 00361399. URL: http://www.jstor. org/stable/2100193 (visited on 11/02/2023).
- [GP68]E. N. Gilbert and H. O. Pollak. "Steiner Minimal Trees". In: SIAM Journal on Applied Mathematics 16.1 (1968),
pp. 1–29. ISSN: 00361399. URL: http://www.jstor.org/stable/2099400 (visited on 06/24/2023).
- [GRK21] Kevin C. Gall, Wheeler Ruml, and Sarah Keren. "Active Goal Recognition Design". In: *Proceedings of the Thirtieth International Joint Conference on Artificial Intelligence, IJCAI-21*. Ed. by Zhi-Hua Zhou. Main Track. International Joint Conferences on Artificial Intelligence Organization, Aug. 2021, pp. 4062–4068. DOI: 10.24963/ijcai. 2021/559. URL: https://doi.org/10.24963/ijcai.2021/559.
- [HM04] Sariel Har-Peled and Soham Mazumdar. "Fast Algorithms for Computing the Smallest k-Enclosing Circle". In: Algorithmica 41.3 (Oct. 2004), pp. 147–157. ISSN: 1432-0541. DOI: 10.1007/S00453-004-1123-0. URL: http://dx.doi.org/10.1007/S00453-004-1123-0.
- [HNR68] Peter E. Hart, Nils J. Nilsson, and Bertram Raphael. "A Formal Basis for the Heuristic Determination of Minimum Cost Paths". In: *IEEE Transactions on Systems Science and Cybernetics* 4.2 (1968), pp. 100–107. DOI: 10.1109/TSSC.1968.300136.
- [HR92] F. K. Hwang and Dana S. Richards. "Steiner tree problems". In: Networks 22.1 (1992), pp. 55–89. DOI: https://doi.org/10.1002/net.3230220105. eprint: https://onlinelibrary.wiley.com/doi/pdf/10. 1002/net.3230220105. URL: https://onlinelibrary.wiley.com/doi/abs/10.1002/net.3230220105.
- [KA86] Henry A. Kautz and James F. Allen. "Generalized Plan Recognition". In: Proceedings of the Fifth AAAI National Conference on Artificial Intelligence. AAAI'86. Philadelphia, Pennsylvania: AAAI Press, 1986, pp. 32–37. URL: https://cdn.aaai.org/AAAI/1986/AAAI86-006.pdf.
- [KGK15] Sarah Keren, Avigdor Gal, and Erez Karpas. "Goal Recognition Design for Non-Optimal Agents". In: Proceedings of the AAAI Conference on Artificial Intelligence 29.1 (Mar. 2015). DOI: 10.1609/aaai.v29i1.9645. URL: https://ojs.aaai.org/index.php/AAAI/article/view/9645.

- [KGK16] Sarah Keren, Avigdor Gal, and Erez Karpas. "Goal Recognition Design with Non-Observable Actions". In: Proceedings of the AAAI Conference on Artificial Intelligence 30.1 (Mar. 2016). DOI: 10.1609/aaai.v30i1.10403. URL: https://ojs.aaai.org/index.php/AAAI/article/view/10403.
- [KGK21] Sarah Keren, Avigdor Gal, and Erez Karpas. "Goal Recognition Design Survey". In: Proceedings of the Twenty-Ninth International Joint Conference on Artificial Intelligence. IJCAI'20. Yokohama, Yokohama, Japan, 2021. ISBN: 9780999241165.
- [KM98] T. Koch and A. Martin. "Solving Steiner tree problems in graphs to optimality". In: Networks 32.3 (Oct. 1998), pp. 207–232. DOI: 10.1002/(sici)1097-0037(199810)32:3<207::aid-net5>3.0.co;2-0. URL: https://doi.org/10.1002/(sici)1097-0037(199810)32:3%3C207::aid-net5%3E3.0.co;2-0.
- [KOT19] Mustafa O. Karabag, Melkior Ornik, and Ufuk Topcu. "Least Inferable Policies for Markov Decision Processes". In: 2019 American Control Conference (ACC). 2019, pp. 1224–1231. DOI: 10.23919/ACC.2019.8815129. URL: https://ieeexplore.ieee.org/document/8815129.
- [KOT22] Mustafa O. Karabag, Melkior Ornik, and Ufuk Topcu. "Deception in Supervisory Control". In: IEEE Transactions on Automatic Control 67.2 (Feb. 2022), pp. 738–753. DOI: 10.1109/tac.2021.3057991. URL: https:// ieeexplore.ieee.org/document/9351619.
- [Mas19] Peta Masters. "Goal recognition and deception in path-planning". eng. PhD thesis. RMIT University, 2019. URL: https://core.ac.uk/download/pdf/200769792.pdf.
- [MKH12] Paul J. Maliszewski, Michael J. Kuby, and Mark W. Horner. "A comparison of multi-objective spatial dispersion models for managing critical assets in urban areas". In: *Computers, Environment and Urban Systems* 36.4 (2012), pp. 331–341. ISSN: 0198-9715. DOI: https://doi.org/10.1016/j.compenvurbsys.2011.12.006. URL: https://www.sciencedirect.com/science/article/pii/S0198971511001293.
- [MS17] Peta Masters and Sebastian Sardina. "Deceptive Path-Planning". In: *Proceedings of the Twenty-Sixth International Joint Conference on Artificial Intelligence, IJCAI-17*. 2017, pp. 4368–4375. DOI: 10.24963/ijcai.2017/610. URL: https://doi.org/10.24963/ijcai.2017/610.
- [OEI23] OEIS Foundation Inc. *The On-Line Encyclopedia of Integer Sequences*. Published electronically at http://oeis.org. 2023. URL: https://oeis.org/.
- [Orn20] Melkior Ornik. "Measuring Target Predictability for Optimal Environment Design". In: 2020 59th IEEE Conference on Decision and Control (CDC). 2020, pp. 5023–5028. DOI: 10.1109/CDC42340.2020.9304082.
- [OT18] Melkior Ornik and Ufuk Topcu. *Deception in Optimal Control.* 2018. arXiv: 1805.03090 [math.OC].
- [RG10] Miguel Ramírez and Hector Geffner. "Probabilistic Plan Recognition Using Off-the-Shelf Classical Planners". In: Proceedings of the AAAI Conference on Artificial Intelligence 24.1 (July 2010), pp. 1121–1126. DOI: 10.1609/ aaai.v24i1.7745. URL: https://ojs.aaai.org/index.php/AAAI/article/view/7745.
- [Wil96] David Bruce Wilson. "Generating Random Spanning Trees More Quickly than the Cover Time". In: *Proceedings of the Twenty-Eighth Annual ACM Symposium on Theory of Computing*. STOC '96. Philadelphia, Pennsylvania, USA: Association for Computing Machinery, 1996, pp. 296–303. ISBN: 0897917855. DOI: 10.1145/237814.237880.
 URL: https://doi.org/10.1145/237814.237880.
- [Woh51] Albert Wohlstetter. *Economic and Strategic Considerations in Air Base Location: A Preliminary Review*. Santa Monica, CA: RAND Corporation, 1951. DOI: 10.7249/D1114.