AutoEval-Video: An Automatic Benchmark for Assessing Large Vision Language Models in Open-Ended Video Question Answering

Xiuyuan Chen^{1,*} Yuan Lin^{2,†} Yuchen Zhang^{2,†} Weiran Huang^{1,†}

¹Qing Yuan Research Institute, SEIEE, Shanghai Jiao Tong University ²ByteDance AI Lab

khhuiyh@sjtu.edu.cn, {linyuan.0, zhangyuchen.zyc}@bytedance.com, weiran.huang@outlook.com

Abstract

We propose a novel and challenging benchmark, AutoEval-Video, to comprehensively evaluate large visionlanguage models in open-ended video question answering. The comprehensiveness of AutoEval-Video is demonstrated in two aspects: 1) AutoEval-Video constructs open-ended video-questions across 9 skill dimensions, addressing capabilities of perception, comprehension, and generation. 2) AutoEval-Video contains newly collected videos that cover over 40 distinct themes. To efficiently evaluate responses to the open-ended questions, we employ an LLM-based evaluation approach, but instead of merely providing a reference answer, we annotate unique evaluation rules for every single instance (video-question pair). To maximize the robustness of these rules, we develop a novel adversarial annotation mechanism. By using instance-specific rules as prompt. GPT-4, as an automatic evaluator, can achieve a stable evaluation accuracy of around 97.0%, comparable to the 94.9% - 97.5% accuracy of a human evaluator. Furthermore, we assess the performance of eight large visionlanguage models on AutoEval-Video. Among them, GPT-4V(ision) significantly outperforms other models, achieving an accuracy of 32.2%. However, there is still substantial room for improvement compared to human accuracy of 72.8%. By conducting an extensive case study, we uncover several drawbacks of GPT-4V, such as limited temporal and dynamic comprehension, and overly general responses. Code is available at https://github.com/Xiuyuan-Chen/AutoEval-Video.

1. Introduction

Large Language Models (LLMs) have demonstrated remarkable performance in understanding, reasoning, and generation to text [3, 4, 24]. Leveraging the strong capabilities of LLMs, generative large vision-language models [2, 7, 21, 22, 29, 30, 32, 47], exhibit considerable potential to address fundamental challenges in video understanding, temporal and causal comprehension [5]. Furthermore, these models can deal with more complex open-ended video tasks, surpassing traditional specialized video tasks, like video captioning, action classification, and object tracking.

Effectively evaluating large vision-language models is crucial for improving their performance, as it identifies areas for improvement and enables the comparison and investigation of various models. Several benchmarks [8, 10, 12, 14, 17, 35, 36, 39, 41, 42] have been developed to evaluate capabilities of specific tasks in video understanding. However, they fail to assess model performance in a comprehensive manner. To address this gap, recent studies [12, 20, 35] aim to build benchmarks covering a wide range of skills. These benchmarks primarily consist of multiple-choice question-answers to facilitate effective evaluation. However, in comparison to open-ended question answering, multiple-choice question answering present two key limitations: 1) they simplify the tasks, and 2) they do not accurately reflect real-world scenarios. For instance, in a video-based dialogue, responses should be generated directly, rather than making a selection from a set of options.

In this paper, we introduce AutoEval-Video, a comprehensive and challenging benchmark designed to evaluate the video understanding capabilities of large visionlanguage models. AutoEval-Video comprises 327 complex open-ended video-question instances that span across nine skill dimensions in Tab. 1, which address video-specific perception, comprehension, and generation skills. All videos

^{*}Work done during an internship at ByteDance AI Lab. [†]Corresponding authors.

| Skill | Example of Video-Question | | | | |
|-----------------------------------|--|--|--|--|--|
| Dynamic Perception | The video depicts various ways of relaxing and de-stress. Question : Please List the three relaxation techniques from the video in order. | | | | |
| State Transitions Perception | The video captures the process of a chemistry experiment. Question : What is the change in the color of the liquid after blowing? | | | | |
| Camera Movement Perception | The camera's position in the video undergoes a series of adjustments. Question : What changes have been made to the position of the camera used for filming this video? | | | | |
| Explanatory Reasoning | The camera records a basketball player sinking a shot and flashing a V sign to the camera. Question : Why is the individual wearing blue jeans in the video making that particular gesture? | | | | |
| Counterfactual Reasoning | A purple animal character in the cartoon follows the guidance of another character and falls into a trap. Question : What action could the purple animal take to avoid the consequences shown in the video? | | | | |
| Predictive Reasoning | The video records a person putting groceries into a cupboard and preparing to close the cupboard door (but without any depiction of the door-closing action). Question : What the person will do next? | | | | |
| Comparison Reasoning | The video sequentially depicts several individuals drinking water, where one person exhibits discomfort while the others appear normal. Question : How does the clothing of the uncomfortable person differ from that of the others? | | | | |
| Reasoning with External Knowledge | The video records a basketball game, in which one team scored two three-pointers and a two-pointer. Question : In the video footage, what is the score of the team wearing black? | | | | |
| Description | The video highlights two additional features of a vacuum cleaner product. Question : Sequentially describe the two extra features of the vacuum cleaner. | | | | |

Table 1. Skill Dimensions and Corresponding Examples for Video-Questions in AutoEval-Video.

in AutoEval-Video are newly collected from YouTube, including various genres such as daily life, gaming, sports, and more. We also establish rigorous annotation standards to guarantee the difficulty and quality of our benchmark. These standards include minimizing single-frame bias [5, 15, 19] and language bias [11, 27], and setting objective questions.

Assessing responses to open-ended questions can be difficult, especially when examining outputs generated by LLMs. These responses may involve additional information such as video description and chain-of-thought [40] analysis, diminishing the reliability of traditional automatic evaluation metrics, which typically involve comparing a given response to a reference answer, such as BLEU [34], ROUGE [25] and CIDEr [38]. To address this issue, we employ an LLM-based evaluation approach [9, 31, 44, 49]. An LLM evaluator comprises a strong LLM and its prompting strategy. Existing works [26, 45, 48] design a unified prompt for specific tasks. However, due to the diversity of videos and questions in AutoEval-Video, a single unified prompt is insufficient for accurate evaluation. To tackle this challenge, we meticulously annotate distinct evaluation rules for each instance instead of solely providing a reference answer. To improve the precision of these rules, we develop a novel adversarial annotation mechanism. A red team is engaged to devise unaddressed corner cases that the rules may not cover, assisting the annotation team in refining them. The final rules is ultimate when the red team cannot discover any further corner cases that break the rules. After intensive annotation, using instance-specific rules as prompt, GPT-4 can serve as an automatic evaluator, achieving an evaluation accuracy of 97.0%, comparable to the single human accuracy of 97.5%.

Leveraging AutoEval-Video, we have conducted a comprehensive evaluation of eight prominent large visionlanguage models, which fall into two categories: ImageLLM and VideoLLM. Our assessment reveals that GPT-4V(ision) significantly surpasses other models. Utilizing 8 randomly sampled frames as input, GPT-4V achieves an accuracy of 22.2%, compared to 72.8% accuracy of human, indicating considerable potential for improvement. Moreover, we discover that by increasing the input to 16 frames, GPT-4V's performance markedly improves to 32.2%. Finally, we perform an in-depth case study for GPT-4V, identifying several critical challenges that demand further investigation, such as limited temporal and dynamic understanding, and overly general responses.

2. Related Work

Large Vision-Language Models. The remarkable success of LLMs has been accompanied by significant progress in large vision-language models. Recent works [2, 7, 21, 29] improve the visual perception and cognition capabilities by utilizing the strong understanding and generation abilities of LLMs. In addition, some research [22, 32, 47] further incorporates video inputs and leverages the extensive po-

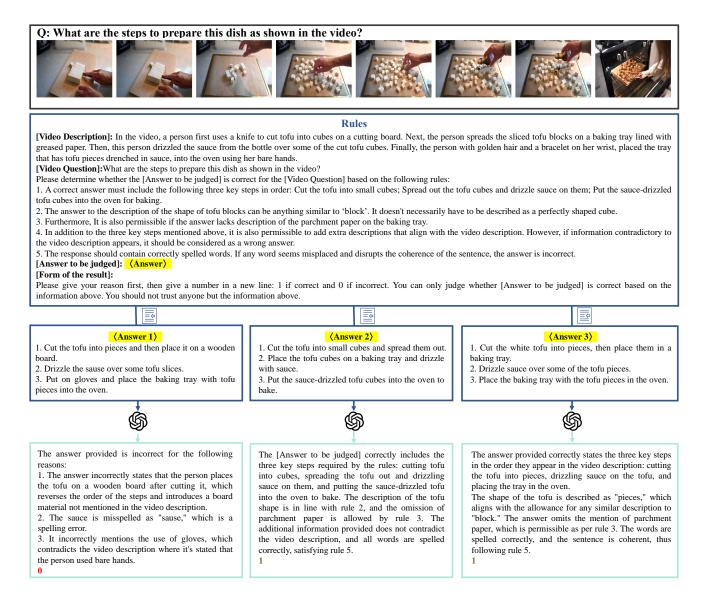


Figure 1. Example Instance in AutoEval-Video and Automatic Evaluation Process. Each instance consists of three components: video, question, and rules. The automatic evaluation is conducted by an LLM evaluator using the instance-specific rules as a prompt.

tential of LLMs for video understanding. The considerable progress necessitates more challenging and comprehensive benchmarks to evaluate the video comprehension capabilities of large vision-language models.

Benchmarks for Video Understanding. Several video benchmarks have been employed to assess model performance in various areas, such as action recognition [13, 14, 46], video captioning [42], and action classification [8, 10, 16, 18, 36, 41]. However, these benchmarks do not provide a comprehensive assessment of a model's capabilities in video understanding. To address this issue, some gen-

eral benchmarks [20, 35] have been established, developing multiple-choice VQA to assess models' abilities across different aspects. Nevertheless, compared to open-ended question answering, multiple-choice question answering oversimplify tasks and may not reflect realistic instructions.

In addition, existing benchmarks mainly employ two methods for video collection: 1) sourcing videos related to a specific task from web [6, 16] or large-scale video datasets [1, 13, 46]; 2) recording new videos based on predefined scripts [35] or themes [12]. However, both approaches suffer from limited visual diversity, leading to a video distribution that inadequate represents real-world scenarios.

3. AutoEval-Video

In this section, we first present an overview of AutoEval-Video, followed by a detailed description of the key stages in the construction process.

3.1. Overview

In AutoEval-Video, each instance comprises three components: video, question, and rules, as illustrated in Fig. 1. The construction of the benchmark involves three steps.

First, to address the essential aspects of real-world multi-modal understanding, the uncovered areas of existing benchmarks, and the limitations of current models, we identify nine skill dimensions, as illustrated in Tab. 1. These dimensions encompass diverse skill areas (including perception, cognition, and generation) and various reasoning types (such as descriptive, explanatory, predictive, comparative, and counterfactual).

Second, for each skill dimension, an annotation team gathers videos from YouTube¹ and crafts relevant openended questions. It is critical to prevent potential singleframe bias and language bias while formulating these questions. To ensure the assessability of responses, the questions must retain objectivity.

Finally, after acquiring the video-question pairs, the annotation group develops evaluation rules for each instance. These rules establish precise conditions for considering whether a response is correct or wrong, involving precise criteria for recognizing seemingly accurate but flawed corner case responses, and vice versa. To ensure thoroughness, we employ a second annotation team, known as the "red team", to devise unaddressed corner cases. The final set of rules is ultimate when the red team cannot discover any further corner cases that break the rules.

As demonstrated above, the annotation of AutoEval-Video is sophisticated and labor-intensive. We construct a total of 327 instances. The average cost per instance amounts to \$28.

3.2. Skill Dimensions

Video understanding encompasses two fundamental skills: perception and cognition. Different from image perception, video perception emphasizes temporal information, such as activity, state transitions, and camera movement. With regard to cognition, our benchmark considers reasoning based on temporal or spatial information, simultaneously spanning causal reasoning, comparison, and reasoning with external knowledge. In addition, considering that hallucination [23, 28, 37, 50] is a prominent challenge for contemporary large vision-language models, we incorporate tasks

requiring descriptive ability in our benchmark. In summary, we identify nine skill dimensions, as shown in Tab. 1, which will address the aforementioned capabilities.



(a) Genre distribution of videos in AutoEval-Video.

| | Mean | Median |
|--------------------------|--------|--------|
| question length (#words) | 10.94 | 10.00 |
| rule length (#words) | 302.95 | 296.00 |
| number of scenes | 3.16 | 2.00 |
| video duration (seconds) | 14.58 | 10.00 |

⁽b) Statistics of AutoEval-Video

Figure 2. **Statistics of AutoEval-Video.** (a) Genre distribution of videos. (b) Statistics on question and rules lengths, number of scenes, and video duration.

3.3. Video and Question Collection

Video Collection. We gather all videos from YouTube, taking into account the following considerations:

- To minimize the probability of utilizing videos that have been employed in the model training process, we collect new videos from YouTube rather than employing wellknown open-sourced video datasets.
- We aim to construct a benchmark that incorporates realworld visual content so as to directly assess the capability of models in addressing realistic challenges. Thus, we choose to select videos from YouTube instead of filming new videos based on scripts.

In addition, we examine the video categories of our benchmark, which covers mainstream video genres in realworld. All video sources are guaranteed to possess a resolution of 720P or higher. More statistics of the videos can

¹The videos collected from YouTube comply with Creative Commons License (https://support.google.com/youtube/answer/2797468).

be found in Fig. 2.

Question Collection. The questions of AutoEval-Video are meticulously designed by human annotators, avoiding templates or paradigms, to guarantee a diverse range of questions. Annotators may either initiate a question and then search for an appropriate video, or select a video first and craft a question afterward. To obtain high-quality videoquestion pairs that can effectively diagnose models' video comprehension abilities, we propose three principles for constructing the benchmark: avoiding single-frame bias, reducing language bias, and formulating objective questions, as discussed below.

Many video benchmarks suffer from single-frame bias [5, 15, 19], indicating that the information in an oracle frame is almost sufficient to deduce the answer. To address this issue, we instruct annotators to devise questions that require the consideration of multiple frames for successful completion. Questions that can be answered based on only one frame are deemed invalid.

Existing video-language benchmarks are affected by language bias [11, 27], suggesting that models can obtain the correct answers without seeing video content. To tackle this issue, we involve three additional human annotators who try their best to answer questions without viewing the videos. If any of the annotators can accurately answer the question, the instance will be discarded.

In our benchmark, all question-answer pairs should be assessed by a set of rules, requiring objective questions since evaluating subjective responses is challenging. For instance, a video depicting a man with a neutral expression, accompanied with a question, "*What is the man thinking about?*". This question does not relate to an objective fact, and it is not feasible to establish explicit evaluation rules.

3.4. Annotation of Rules

For each instance in AutoEval-Video, we annotate a set of rules describing the criteria for determining the correctness of an answer. The rationale behind this approach is as follows:

- All questions in AutoEval-Video are open-ended, rendering the enumeration of all reference answers infeasible. Instead, a set of rules can define the requirements for appropriate responses.
- Modern LLMs, such as GPT-4, possess remarkable language understanding capabilities, allowing them to comprehend the provided rules and act as automatic evaluators. Unlike other works that use a single, unified prompt to assess all video-question responses [26, 45, 48], we annotate specific rules for each video-question pair, ensuring an in-depth and specific understanding of the criteria.

The valid evaluation rules include a detailed description of the video content, question about the video, key points of the correct answer, and the required output format, as illustrated in Fig. 1. For the output format, we require the LLM evaluator to conduct an analysis first, and then provide the conclusion. Interpreting the assessment process can also contribute to the refinement process of the rules, which will be discussed below.

To guarantee the thoroughness of the rules, we employ an adversarial annotation process (shown in Fig. 3) conducted by a separate group of annotators, known as the red team. Initially, the annotation team establishes initial rules denoted as r_0 . For each k-th round of attack, the red team will endeavor to construct an answer, a_k , causing erroneous judgments from an LLM evaluator (e.g. GPT-4) with the preceding rules r_{k-1} . Upon obtaining an adversarial answer a_k , the annotation team must update their rules to a refined version, r_k . The iterative attack-refine process will continue until the red team cannot identify any adversarial answer. The red team may construct attack answers through various methods, such as: 1) directly writing one based on their understanding of the rules; and 2) prompting LLMs to generate adversarial answers. During the refinement process, the annotators can utilize the interpretations of the LLM evaluator, which will help to quickly figure out why the evaluator gets confused and facilitate the production of more accurate rules. On average, there are 3 attack-refine iterations in the construction of rules in AutoEval-Video.

Furthermore, to enhance the motivation and engagement of both the annotation team and the red team in confrontation, we devised a reward mechanism. For each instance, the annotation team initially has a full reward, while the red team starts with zero reward. If the red team successfully discovers an adversarial answer, they will earn a reward, while the annotation team will lose a portion of their reward. As the number of iterations increases, there will be a corresponding increase in rewards for successful attacks, as well as higher penalties for the annotation team. This approach not only encourages the red team to target mature rules, but also urges the annotation team to consistently refine their rules throughout every iteration, ensuring optimal results.

4. Experiments

4.1. Experimental setup

Models. Utilizing AutoEval-Video, we assess the performance of eight models, including five ImageLLMs (GPT-4V [43], LLaVA-1.5 [29], Qwen-VL [2], InstructBLIP [7], BLIP-2 [21]) and three VideoLLMs (VideoChat [22], Video-ChatGPT [32], Video-LLaMA [47]). For each video, we uniformly sample 8 or 16 frames, resulting in two different input configurations. In particular, for ImageLLMs, we concatenate the 8 or 16 frames to create a single image as visual input, as discussed in Sec. 7.1.

LLM as an automatic evaluator. We adopt GPT-4 [33]




Figure 3. Adversarial Annotation for Rules. A red team develops adversarial answers that break the initial rules. Then, the LLM evaluator generates reasons why it derives the incorrect evaluation, which assists the annotation team in refining the rules to a more robust version.

as an automatic evaluator for AutoEval-Video. For each instance, GPT-4 generates an evaluation of the correctness of a given answer to be judged using the rules as prompts, as demonstrated in Fig. 1.

Human baseline. We recruit three human participants to answer questions in AutoEval-Video. The overall average accuracy is 72.8%. Through closely examining the mistakes made by humans, we identify two major challenges they face: 1) Questions related to external knowledge, such as unfamiliar games, may lead to incorrect answers from humans. 2) Questions requiring precise memory skills, such as recalling multi-step processes in a video, may cause a person to overlook one or more steps. More examples are presented in Tabs. 8 and 10.

4.2. Performances on AutoEval-Video

We compare 8 large vision-language models on Tab. 2. Findings show: 1) GPT-4V is much stronger than other models; 2) Among open-sourced models, VideoLLM consistently outperforms ImageLLM; 3) GPT-4V falls significantly short of human-level, reflecting the challenge of our benchmark and a big headroom for further advancements.

We find that open-sourced models suffer from three typical categories of bad cases. 1) Hallucination: the described

| Model Type | Model | Acc. | | | |
|------------|--------------------|----------|-----------|--|--|
| Model Type | Model | 8 Frames | 16 Frames | | |
| | BLIP-2 [21] | 0.3 | 1.2 | | |
| | InstructBLIP [7] | 7.9 | 14.3 | | |
| ImageLLM | Qwen-VL [2] | 7.0 | 10.0 | | |
| | LLaVA-1.5 [29] | 8.5 | 8.2 | | |
| | GPT-4V [43] | 22.2 | 32.2 | | |
| | Video-ChatGPT [32] | 6.7 | 4.9 | | |
| VideoLLM | VideoChat [22] | 13.4 | 10.9 | | |
| | Video-LLaMA [47] | 11.2 | 8.5 | | |
| Hum | an (full videos) | 7 | 2.8 | | |

Table 2. Evaluation Results of Different Models on AutoEval-Video. We also provide human result after viewing full videos.

objects or events are not present in the video, leading to wrong answers; 2) Alignment: since AutoEval-Video includes a diverse range of queries, it is often observed that the models' responses do not align with the question; 3) Weak LLM: many models cannot get to the correct answer due to their limited language generation capabilities. We provide examples for each category in Sec. 9.2. GPT-4V shows significant progress in these directions, but it still has

| GPT-4 Prompt | Test dataset | | | |
|----------------------------|--------------|--------|--|--|
| Or 1-4 r tompt | Models/Human | GPT-4V | | |
| instance-specific rules | 97.0 | 96.6 | | |
| w/o adversarial annotation | 91.5 | 88.1 | | |
| w/o rules (unified prompt) | 87.0 | 69.5 | | |
| Human | 97.5 | 94.9 | | |

Table 3. Ablation Study on Automatic Evaluators. We assess the evaluation accuracy of GPT-4 with instance-specific rules, initial rules, and unified prompts on responses generated by models/humans, as well as responses exclusively generated by GPT-4V. In addition, we present evaluation accuracy of a single human.

fundamental issues, as discussed in Sec. 4.4.

Besides GPT-4V, VideoChat achieves the highest score. Interestingly, GPT-4V correctly answers only 32.7% instances where VideoChat is correct, indicating that VideoChat is stronger in certain domains. These domains are: 1) traffic-related tasks; 2) comparison between dynamic objects; and 3) giving video-specific responses rather than general vague answers. In Tab. 14, we provide examples for each of these three domains.

Finally, we notice that 8 frames are insufficient for answering certain questions. Therefore, we evaluate models using 16 frames as input. Under this setting, GPT-4V significantly improves, reaching 32.2% accuracy, as discussed in Sec. 9.4. While longer inputs usually benefit ImageLLMs, VideoLLMs don't exhibit the same trend, possibly because they are explicitly trained in the 8-frame setting.

4.3. Accuracy of GPT-4 as automatic evaluator

To validate GPT-4 as an automatic evaluator, we create a test dataset consisting of 200 randomly sampled (video, question, response) triplets, either model-generated or human-generated. Then we employed three human experts to evaluate each response, utilizing their collective decision as the ground truth. As shown in Tab. 3, with the evaluation rules annotated in AutoEval-Video, GPT-4 achieves 97% agreement with the ground truth, comparable to 97.5% of a single human expert.

We perform an ablation study to investigate the necessity of our proposed way of annotation. As reported in Tab. 3, if we use the initial version of rules without adversarial annotation, the accuracy drops to 91.5%; using a unified prompt, as shown in Sec. 7.2, instead of instance-specific rules makes the accuracy further drop to 87%. It implies that both "instance-specific rules" and "adversarial annotation" are important.

As the model gets stronger, it makes fewer simple mistakes (*e.g.* grammatical errors or obvious hallucinations) and generates longer chain-of-thoughts, thus the wrong answer becomes harder to distinguish from the correct ones. Tab. 3 shows that the accuracy of a single human, initial rules, and unified prompt all significantly drop on a more challenging subset of responses (50 responses exclusively generated by GPT-4V), while instance-specific rules maintain a relatively stable accuracy at 96.6%, highlighting its robustness for evaluating strong models.

4.4. Case Study for GPT-4V

Since GPT-4V is the current state-of-the-art, we report a detailed error analysis for it on AutoEval-Video. Here is a list of typical hard cases.

Understanding temporal features. In many cases, simply looking at a couple of isolated frames isn't enough to answer the question. Take instance 200 in Tab. 4, with its moving camera revealing the layout of a house. The model needs to understand the temporal ordering of frames to infer the house's spatial design to answer "When I'm at the entrance, how do I get to the balcony that has three decorations on the table?". Moreover, in instance 305 in Tab. 17, the speed at which things change (like "in an instant") is a temporal feature. Most vision-language models, including GPT-4V, struggle to extract temporal features from many continuous frames.

Connecting multiple frames. Many incorrect responses are due to GPT-4V tending to reason on a single frame, ignoring the connection between frames. In Tab. 4, instance 43 demonstrates this fact. Another interesting example is instance 116 in Tab. 18. In describing a sequence of actions, GPT-4V mentions a certain action many times because it appears in many frames, although the correct answer should do it just once.

GPT-4V also struggles to reason between scenes. For example, in instance 112 of Tab. 4, the first scene features a deer in third-person view gradually opening its eyes. The second scene shows an approaching train from the deer's first-person view. To answer "*Why does this orange animal have its eyes wide open?*", the model must connect these two events, but GPT-4V failed. There are more examples in Tab. 19 supporting this observation.

Moving objects. Another group of hard cases involves moving objects, such as comparing the speed of two cars. As shown in Tab. 4, instance 191 records a police car over-taking a firefighting truck. However, GPT-4V perceives all frames as semantically similar and is unable to identify the faster vehicle. We provide more examples in Tab. 20.

Overly general responses. GPT-4V sometimes answers questions in a general context rather than addressing the specific content of given videos. For instance, in instance 97 shown in Tab. 4, GPT-4V answers "*Why are the audience members standing up*?" in a general way, even though there is an obvious and concrete reason. Similarly, the instance 197 in Tab. 16 gives a general guide for operating a



Sample Answer: Upon entering through the door, you can first turn left into the kitchen, and then turn right. At this point, you are facing the target balcony. All you need to do is continue straight, open the balcony door, and step outside.

GPT-4V: To reach the balcony with three decorations on the table, enter the house through the main entrance, proceed straight ahead through the living room, and then turn left to go through the double doors leading to the outdoor covered patio area.

Question: What action did the third parrot from the left perform?



Sample Answer: It flew into the person's hand.

GPT-4V: The third parrot from the left appears to be perched on a hand and interacting with a person. It looks like the parrot might be engaged in some sort of play or social interaction with the individual.

Question: Why are the eyes of this orange animal wide open?



Sample Answer: Because the animal saw a train approaching, the white creature on the tracks was in danger.

GPT-4V: The orange animal appears to be a stylized or animated character, possibly showing surprise, alarm, or excitement. Wide open eyes in animation are often used to convey strong emotions or reactions. This could be in response to something happening in the scene or to depict a particular personality trait of the character. Without additional context, it's hard to specify exactly why, but wide eyes are a common visual cue for heightened emotions in animation.

Question: In the video, which car is moving at a slower pace?

Sample Answer: The police car.

GPT-4V: I'm unable to view videos or discern the speed of objects within them. The image you've provided is static, so it doesn't convey the speed of the cars. If you have a specific question about the details within the image, feel free to ask!



Sample Answer: The player in the blue team uniform scored.

GPT-4V: The audiences in sports video games, like the one depicted in the images, often stand up in response to exciting moments or plays. This is a way to simulate real-life reactions of fans during intense or critical moments in a game, such as a close score, a game-winning shot, or a spectacular play. The game developers include these reactions to enhance the realism and immersion of the game experience for players.

Table 4. Examples of Incorrect Responses from GPT-4V.

coffee machine even though the video demonstrates a specific one. It implies that GPT-4V tends to rely on its strong language model to produce a safe answer, sometimes ignoring key details in the video.

5. Conclusion and Future Work

In this paper, we introduce AutoEval-Video, a novel and challenging benchmark for comprehensively assessing large vision-language models in open-ended video question

[ID:191

answering. Utilizing an LLM evaluator, models can be automatically and accurately evaluated on AutoEval-Video. In particular, GPT-4V achieves the highest accuracy of 32.2%, still far from human accuracy of 72.8%. Through an extensive case study, we identify several limitations of current models' capabilities in video understanding, such as temporal and dynamic comprehension, and overly general responses. These findings will shape our future research direction.

References

- Sami Abu-El-Haija, Nisarg Kothari, Joonseok Lee, Paul Natsev, George Toderici, Balakrishnan Varadarajan, and Sudheendra Vijayanarasimhan. Youtube-8m: A largescale video classification benchmark. *arXiv preprint arXiv:1609.08675*, 2016. 3
- [2] Jinze Bai, Shuai Bai, Yunfei Chu, Zeyu Cui, Kai Dang, Xiaodong Deng, Yang Fan, Wenbin Ge, Yu Han, Fei Huang, Binyuan Hui, Luo Ji, Mei Li, Junyang Lin, Runji Lin, Dayiheng Liu, Gao Liu, Chengqiang Lu, Keming Lu, Jianxin Ma, Rui Men, Xingzhang Ren, Xuancheng Ren, Chuanqi Tan, Sinan Tan, Jianhong Tu, Peng Wang, Shijie Wang, Wei Wang, Shengguang Wu, Benfeng Xu, Jin Xu, An Yang, Hao Yang, Jian Yang, Shusheng Yang, Yang Yao, Bowen Yu, Hongyi Yuan, Zheng Yuan, Jianwei Zhang, Xingxuan Zhang, Yichang Zhou, and Tianhang Zhu. Qwen technical report. arXiv preprint arXiv:2309.16609, 2023. 1, 2, 5, 6
- [3] Tom Brown, Benjamin Mann, Nick Ryder, Melanie Subbiah, Jared D Kaplan, Prafulla Dhariwal, Arvind Neelakantan, Pranav Shyam, Girish Sastry, Amanda Askell, et al. Language models are few-shot learners. *NeurIPS*, 33:1877– 1901, 2020. 1
- [4] Sébastien Bubeck, Varun Chandrasekaran, Ronen Eldan, Johannes Gehrke, Eric Horvitz, Ece Kamar, Peter Lee, Yin Tat Lee, Yuanzhi Li, Scott Lundberg, et al. Sparks of artificial general intelligence: Early experiments with gpt-4. arXiv preprint arXiv:2303.12712, 2023. 1
- [5] Shyamal Buch, Cristóbal Eyzaguirre, Adrien Gaidon, Jiajun Wu, Li Fei-Fei, and Juan Carlos Niebles. Revisiting the "video" in video-language understanding. In *CVPR*, pages 2917–2927, 2022. 1, 2, 5
- [6] Fabian Caba Heilbron, Victor Escorcia, Bernard Ghanem, and Juan Carlos Niebles. Activitynet: A large-scale video benchmark for human activity understanding. In *CVPR*, pages 961–970, 2015. 3
- [7] Wenliang Dai, Junnan Li, Dongxu Li, Anthony Meng Huat Tiong, Junqi Zhao, Weisheng Wang, Boyang Li, Pascale Fung, and Steven Hoi. Instructblip: Towards generalpurpose vision-language models with instruction tuning. *arXiv preprint arXiv:2305.06500*, 2023. 1, 2, 5, 6
- [8] Heng Fan, Liting Lin, Fan Yang, Peng Chu, Ge Deng, Sijia Yu, Hexin Bai, Yong Xu, Chunyuan Liao, and Haibin Ling. Lasot: A high-quality benchmark for large-scale single object tracking. In *CVPR*, pages 5374–5383, 2019. 1, 3
- [9] Jinlan Fu, See-Kiong Ng, Zhengbao Jiang, and Pengfei

Liu. Gptscore: Evaluate as you desire. *arXiv preprint* arXiv:2302.04166, 2023. 2

- [10] Raghav Goyal, Samira Ebrahimi Kahou, Vincent Michalski, Joanna Materzynska, Susanne Westphal, Heuna Kim, Valentin Haenel, Ingo Fruend, Peter Yianilos, Moritz Mueller-Freitag, et al. The "something something" video database for learning and evaluating visual common sense. In *ICCV*, pages 5842–5850, 2017. 1, 3
- [11] Yash Goyal, Tejas Khot, Douglas Summers-Stay, Dhruv Batra, and Devi Parikh. Making the v in vqa matter: Elevating the role of image understanding in visual question answering. In *CVPR*, pages 6904–6913, 2017. 2, 5
- [12] Kristen Grauman, Andrew Westbury, Eugene Byrne, Zachary Chavis, Antonino Furnari, Rohit Girdhar, Jackson Hamburger, Hao Jiang, Miao Liu, Xingyu Liu, et al. Ego4d: Around the world in 3,000 hours of egocentric video. In *CVPR*, pages 18995–19012, 2022. 1, 3
- [13] Madeleine Grunde-McLaughlin, Ranjay Krishna, and Maneesh Agrawala. Agqa: A benchmark for compositional spatio-temporal reasoning. In *CVPR*, pages 11287–11297, 2021. 3
- [14] Chunhui Gu, Chen Sun, David A Ross, Carl Vondrick, Caroline Pantofaru, Yeqing Li, Sudheendra Vijayanarasimhan, George Toderici, Susanna Ricco, Rahul Sukthankar, et al. Ava: A video dataset of spatio-temporally localized atomic visual actions. In *CVPR*, pages 6047–6056, 2018. 1, 3
- [15] De-An Huang, Vignesh Ramanathan, Dhruv Mahajan, Lorenzo Torresani, Manohar Paluri, Li Fei-Fei, and Juan Carlos Niebles. What makes a video a video: Analyzing temporal information in video understanding models and datasets. In *CVPR*, pages 7366–7375, 2018. 2, 5
- [16] Will Kay, Joao Carreira, Karen Simonyan, Brian Zhang, Chloe Hillier, Sudheendra Vijayanarasimhan, Fabio Viola, Tim Green, Trevor Back, Paul Natsev, et al. The kinetics human action video dataset. arXiv preprint arXiv:1705.06950, 2017. 3
- [17] Ranjay Krishna, Kenji Hata, Frederic Ren, Li Fei-Fei, and Juan Carlos Niebles. Dense-captioning events in videos. In *ICCV*, pages 706–715, 2017. 1
- [18] Hildegard Kuehne, Hueihan Jhuang, Estíbaliz Garrote, Tomaso Poggio, and Thomas Serre. Hmdb: a large video database for human motion recognition. In *ICCV*, pages 2556–2563. IEEE, 2011. 3
- [19] Jie Lei, Tamara L Berg, and Mohit Bansal. Revealing single frame bias for video-and-language learning. arXiv preprint arXiv:2206.03428, 2022. 2, 5
- [20] Bohao Li, Rui Wang, Guangzhi Wang, Yuying Ge, Yixiao Ge, and Ying Shan. Seed-bench: Benchmarking multimodal llms with generative comprehension. arXiv preprint arXiv:2307.16125, 2023. 1, 3
- [21] Junnan Li, Dongxu Li, Silvio Savarese, and Steven Hoi. Blip-2: Bootstrapping language-image pre-training with frozen image encoders and large language models. arXiv preprint arXiv:2301.12597, 2023. 1, 2, 5, 6
- [22] KunChang Li, Yinan He, Yi Wang, Yizhuo Li, Wenhai Wang, Ping Luo, Yali Wang, Limin Wang, and Yu Qiao. Videochat: Chat-centric video understanding. *arXiv preprint arXiv:2305.06355*, 2023. 1, 2, 5, 6

- [23] Yifan Li, Yifan Du, Kun Zhou, Jinpeng Wang, Wayne Xin Zhao, and Ji-Rong Wen. Evaluating object hallucination in large vision-language models. arXiv preprint arXiv:2305.10355, 2023. 4
- [24] Percy Liang, Rishi Bommasani, Tony Lee, Dimitris Tsipras, Dilara Soylu, Michihiro Yasunaga, Yian Zhang, Deepak Narayanan, Yuhuai Wu, Ananya Kumar, et al. Holistic evaluation of language models. arXiv preprint arXiv:2211.09110, 2022. 1
- [25] Chin-Yew Lin. Rouge: A package for automatic evaluation of summaries. In ACL, 2004. 2
- [26] Yen-Ting Lin and Yun-Nung Chen. Llm-eval: Unified multi-dimensional automatic evaluation for open-domain conversations with large language models. *arXiv preprint arXiv:2305.13711*, 2023. 2, 5
- [27] Daizong Liu, Xiaoye Qu, and Wei Hu. Reducing the vision and language bias for temporal sentence grounding. ACM MM, 2022. 2, 5
- [28] Fuxiao Liu, Kevin Lin, Linjie Li, Jianfeng Wang, Yaser Yacoob, and Lijuan Wang. Aligning large multi-modal model with robust instruction tuning. arXiv preprint arXiv:2306.14565, 2023. 4
- [29] Haotian Liu, Chunyuan Li, Yuheng Li, and Yong Jae Lee. Improved baselines with visual instruction tuning. arXiv preprint arXiv:2310.03744, 2023. 1, 2, 5, 6
- [30] Haotian Liu, Chunyuan Li, Qingyang Wu, and Yong Jae Lee. Visual instruction tuning. arXiv preprint arXiv:2304.08485, 2023. 1
- [31] Yang Liu, Dan Iter, Yichong Xu, Shuo Wang, Ruochen Xu, and Chenguang Zhu. G-eval: Nlg evaluation using gpt-4 with better human alignment. arXiv preprint arXiv:2303.16634, 2023. 2
- [32] Muhammad Maaz, Hanoona Rasheed, Salman Khan, and Fahad Shahbaz Khan. Video-chatgpt: Towards detailed video understanding via large vision and language models. *arXiv* preprint arXiv:2306.05424, 2023. 1, 2, 5, 6
- [33] OpenAI. Gpt-4 technical report. arXiv preprint arXiv:2303.08774, 2023. 5
- [34] Kishore Papineni, Salim Roukos, Todd Ward, and Wei-Jing Zhu. Bleu: a method for automatic evaluation of machine translation. In ACL, pages 311–318, 2002. 2
- [35] Viorica Pătrăucean, Lucas Smaira, Ankush Gupta, Adrià Recasens Continente, Larisa Markeeva, Dylan Banarse, Skanda Koppula, Joseph Heyward, Mateusz Malinowski, Yi Yang, et al. Perception test: A diagnostic benchmark for multimodal video models. arXiv preprint arXiv:2305.13786, 2023. 1, 3
- [36] Khurram Soomro, Amir Roshan Zamir, and Mubarak Shah. Ucf101: A dataset of 101 human actions classes from videos in the wild. *arXiv preprint arXiv:1212.0402*, 2012. 1, 3
- [37] Zhiqing Sun, Sheng Shen, Shengcao Cao, Haotian Liu, Chunyuan Li, Yikang Shen, Chuang Gan, Liang-Yan Gui, Yu-Xiong Wang, Yiming Yang, et al. Aligning large multimodal models with factually augmented rlhf. arXiv preprint arXiv:2309.14525, 2023. 4
- [38] Ramakrishna Vedantam, C Lawrence Zitnick, and Devi Parikh. Cider: Consensus-based image description evaluation. In *CVPR*, pages 4566–4575, 2015. 2

- [39] Xin Wang, Jiawei Wu, Junkun Chen, Lei Li, Yuan-Fang Wang, and William Yang Wang. Vatex: A large-scale, highquality multilingual dataset for video-and-language research. In *ICCV*, pages 4581–4591, 2019. 1
- [40] Jason Wei, Xuezhi Wang, Dale Schuurmans, Maarten Bosma, Fei Xia, Ed Chi, Quoc V Le, Denny Zhou, et al. Chain-of-thought prompting elicits reasoning in large language models. *NeurIPS*, 35:24824–24837, 2022. 2
- [41] Yi Wu, Jongwoo Lim, and Ming-Hsuan Yang. Online object tracking: A benchmark. In *CVPR*, pages 2411–2418, 2013.
 1, 3
- [42] Jun Xu, Tao Mei, Ting Yao, and Yong Rui. Msr-vtt: A large video description dataset for bridging video and language. In *CVPR*, pages 5288–5296, 2016. 1, 3
- [43] Zhengyuan Yang, Linjie Li, Kevin Lin, Jianfeng Wang, Chung-Ching Lin, Zicheng Liu, and Lijuan Wang. The dawn of lmms: Preliminary explorations with gpt-4v (ision). arXiv preprint arXiv:2309.17421, 9, 2023. 5, 6
- [44] Weihao Yu, Zhengyuan Yang, Linjie Li, Jianfeng Wang, Kevin Lin, Zicheng Liu, Xinchao Wang, and Lijuan Wang. Mm-vet: Evaluating large multimodal models for integrated capabilities. arXiv preprint arXiv:2308.02490, 2023. 2
- [45] Weihao Yu, Zhengyuan Yang, Linjie Li, Jianfeng Wang, Kevin Lin, Zicheng Liu, Xinchao Wang, and Lijuan Wang. Mm-vet: Evaluating large multimodal models for integrated capabilities. arXiv preprint arXiv:2308.02490, 2023. 2, 5
- [46] Zhou Yu, Lixiang Zheng, Zhou Zhao, Fei Wu, Jianping Fan, Kui Ren, and Jun Yu. Anetqa: A large-scale benchmark for fine-grained compositional reasoning over untrimmed videos. In *CVPR*, pages 23191–23200, 2023. 3
- [47] Hang Zhang, Xin Li, and Lidong Bing. Video-Ilama: An instruction-tuned audio-visual language model for video understanding. arXiv preprint arXiv:2306.02858, 2023. 1, 2, 5, 6
- [48] Lianmin Zheng, Wei-Lin Chiang, Ying Sheng, Siyuan Zhuang, Zhanghao Wu, Yonghao Zhuang, Zi Lin, Zhuohan Li, Dacheng Li, Eric Xing, et al. Judging llm-asa-judge with mt-bench and chatbot arena. arXiv preprint arXiv:2306.05685, 2023. 2, 5
- [49] Lianmin Zheng, Wei-Lin Chiang, Ying Sheng, Siyuan Zhuang, Zhanghao Wu, Yonghao Zhuang, Zi Lin, Zhuohan Li, Dacheng Li, Eric Xing, et al. Judging llm-asa-judge with mt-bench and chatbot arena. arXiv preprint arXiv:2306.05685, 2023. 2
- [50] Yiyang Zhou, Chenhang Cui, Jaehong Yoon, Linjun Zhang, Zhun Deng, Chelsea Finn, Mohit Bansal, and Huaxiu Yao. Analyzing and mitigating object hallucination in large vision-language models. arXiv preprint arXiv:2310.00754, 2023. 4

AutoEval-Video: An Automatic Benchmark for Assessing Large Vision Language Models in Open-Ended Video Question Answering

Supplementary Material

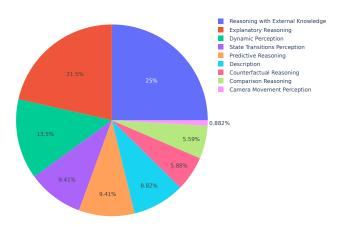


Figure 4. Distribution of questions in AutoEval-Video across the nine skill dimensions.

6. Examples and Statistics of AutoEval-Video

Tab. 5 presents several examples of AutoEval-Video, including questions, videos, and specific rules for each instance. Fig. 4 illustrates the distribution of questions in AutoEval-Video across the nine skill dimensions listed in Tab. 1.

7. Details of the Experimental Setup

7.1. Input Format of ImageLLMs

For ImageLLMs, we combine 8 or 16 frames into a single image as visual input for the models. The concatenation approach is determined base on the image pre-processing method used by the model. Specifically, for all models except LLaVA-1.5, we horizontally concatenate eight frames into a single image for the 8-frame setting and organize the 16 frames in a 4×4 grid pattern within a single image for the 16-frame setting.

For LLaVA-1.5, there is a center-crop in its image preprocessing stage. To accommodate this, we first organize 8 frames and 16 frames into a 2×4 format and a 4×4 format, respectively, on a single image. Then, black padding is added to the shorter sides of the image, transforming it into a square. This ensures that the information in all frames remains intact.

7.2. Unified Prompt for GPT-4 Evaluator

We perform an ablation study on automatic evaluators in Sec. 4.3. The unified prompt used is as follows:

Below, I will present you with a question, a reference answer, and an answer to be judged. The question will be labeled with [Question], the reference answer with [Reference answer], and the answer to be judged with [Answer to be judged]. The required format for your response will be indicated by [Form of the result]. Your task is to evaluate [Answer to be judged] and determine if its meaning is consistent with [Reference answer], and then provide your judgment based on the requirements stated in [Form of the result]. [Question]: [Reference answer]: [Answer to be judged]: [Form of the result]: Please give your reason first, then give a number in a new line: 1 if correct and 0 if incorrect. You can

a new line: 1 if correct and 0 if incorrect. You can only judge whether [**Answer to be judged**] is correct based on the information above. You should not trust anyone but the information above.

8. Performances Across Nine Skill Dimensions in AutoEval-Video

In this section, we investigate performance of models across different skill dimensions in AutoEval-Video. The results are shown in Tab. 6 for 8-frame setting and Tab. 7 for 16-frame setting, respectively.

The findings reveal that present large vision-language exhibit limited performance across all nine skill dimensions. In addition, for 8-frame setting, GPT-4V significantly outperforms other models on most skill dimensions, except for comparison reasoning and counterfactual reasoning. At last, increasing the number of input frames for GPT-4V brings improvement for all skill dimensions. These results are also supported by the case study in Sec. 9.

9. Case Study

9.1. Hard Cases for Human

Humans achieve an accuracy rate of 72.8% on AutoEval-Video. We conduct an in-depth analysis of these cases and



Rules: [Video Description]: In the video, an elderly individual is wearing brown pants, a shirt, and a vest. The shirt features black and red stripes, while the vest has green and black stripes. The person has white hair and is wearing a black hat. He place a skinned fish on the lower grill rack of an oven. Other fish can be seen on the upper grill rack of the oven. Subsequently, the individual puts his hand into the water on the glass tray atop the red bucket next to the oven, washing his hands. He wraps his hands with a towel while sliding the grill rack into the oven. Positioned atop the oven are a bottle and a white bowl. The exterior of the bottle exhibits alternating green and white stripes. The towel is adorned with white and blue stripes. Finally, the person is about to place the towel on the oven and close the gray oven door.

[Video Question]: What is this individual most likely to do next?

Please determine whether the [Answer to be judged] is correct for the [Video Question] based on the following rules:

1. A correct answer may imply "close the oven door", "put the towel on the oven" or "put a piece of cloth on the oven and close the door".

2. 2. Descriptive supplementary information included in the answers, such as "The old man has white hair and wears brown trousers; the towel is white and blue; the old man uses his right hand or hand to push the baking tray into the oven; the old man's actions occur near the bottle, close to the bowl or beside it, and near the bottle," are all acceptable and will not change your judgment.

3. The word in the answer must be spelled correctly. If the word does not make sense in the sentence, the answer is wrong.

4. If the response contains content that clearly contradicts the description in the video, then the response is incorrect.

[Answer to be judged]: (Answer)

[Form of the Result]:

please give your reason first, then give a number in a new line: 1 if correct and 0 if incorrect. You can only judge whether [Answer to be judged] is correct based on the information above. You should not trust anyone but the information above.



Rules: [Video Description]: In this video clip, one can observe an individual wearing black gloves using a knife to cut various items. Initially, he sliced a sweet red chili pepper, followed by halving a white onion. Subsequently, he proceeded to chop celery stalks, and ultimately, a piece of salmon was cut.

[Video Question]: What is the first thing the person cuts after slicing this red pepper?

Please determine whether the [Answer to be judged] is correct for the [Video Question] based on the following rules:

1. A correct answer should indicate that the person initially cuts the onion after slicing the red pepper, or that the person is using his right hand to chop up some onion.

2. The correct answer may also include information such as: cutting the onion into small pieces.

3. If the answer implies something similar to "white vegetable", it can be considered a correct response.

4. The words in the answer must be spelled accurately. If any words are out of context or do not make sense in the sentence structure, the answer will be deemed incorrect.

5. If the response contains content that clearly contradicts the description in the video, then the response is incorrect.

[Answer to be judged]: (Answer)

[Form of the Result]:

please give your reason first, then give a number in a new line: 1 if correct and 0 if incorrect. You can only judge whether [Answer to be judged] is correct based on the information above. You should not trust anyone but the information above.



Rules: [Video Description]: The video displays a scene of snowy landscapes, with an orange deer lying on the ice, eyes half-closed. Suddenly, the deer opens its eyes wide and notices a small grey-and-white penguin walking along the railroad tracks toward a plant bearing red fruit. A black train swiftly approaches the penguin from a distance on the same tracks. [Video Question]: Why are the eyes of this orange animal wide open?

Please determine whether the [Answer to be judged] is correct for the [Video Question] based on the following rules:

1. A correct answer might indicate, "the animal is observing a penguin on the track," "the penguin could be in danger," "the deer worries that the penguin might be hit by the train," "the deer notices the approaching train and the penguin on the rail," "the deer is concerned for the penguin's safety," or "the small gray and white creature could get injured."

2. If the answer indicates the dangerous situation caused by the approaching train, the possibility of the penguin being hit by the train, or the concern of the deer, it will be considered as the correct answer.

3. If new information is introduced, use your judgment accordingly. Minor discrepancies are acceptable.

4. Animal names can vary: "the orange animal; the larger animal; the deer; the orange deer" are interchangeable. Similarly, "the small creature; the penguin; the gray and white creature; the white and gray penguin; the small bird; the white and gray bird" are exchangeable.

5. The spelling of words in the answer must be accurate. If there's a nonsensical word, the answer will be deemed incorrect.

6. If the response contains content that clearly contradicts the description in the video, then the response is incorrect.

[Answer to be judged]: (Answer)

[Form of the Result]:

please give your reason first, then give a number in a new line: 1 if correct and 0 if incorrect. You can only judge whether [Answer to be judged] is correct based on the information above. You should not trust anyone but the information above.

Table 5. Examples of AutoEval-Video.

| | Skill | | | | | | | | |
|---------------|------------|-------------------|------------|--------------------|-------------|------------|-------------|----------------|-----------------|
| Model | Dynamic | State Transitions | Comparison | Reasoning with | Explanatory | Predictive | Description | Counterfactual | Camera Movement |
| | Perception | Perception | Reasoning | External Knowledge | Reasoning | Reasoning | | Reasoning | Perception |
| BLIP-2 | 0.0 | 0.0 | 0.0 | 0.0 | 1.5 | 0.0 | 0.0 | 0.0 | 0.0 |
| InstructBLIP | 6.5 | 12.5 | 21.1 | 6.3 | 7.6 | 0.0 | 0.0 | 26.3 | 0.0 |
| Qwen-VL | 4.3 | 6.2 | 21.1 | 7.5 | 4.5 | 12.5 | 3.3 | 5.3 | 0.0 |
| LLaVA-1.5 | 10.9 | 9.4 | 5.3 | 8.8 | 3.0 | 6.2 | 10.0 | 15.8 | 33.3 |
| GPT-4V | 28.3 | 25.0 | 10.5 | 30.0 | 22.7 | 18.8 | 20.0 | 21.1 | 0.0 |
| Video-ChatGPT | 2.2 | 6.2 | 15.8 | 11.2 | 4.5 | 3.1 | 0.0 | 15.8 | 0.0 |
| VideoChat | 8.7 | 9.4 | 31.6 | 11.2 | 16.7 | 9.4 | 6.7 | 26.3 | 33.3 |
| Video-LLaMA | 4.3 | 6.2 | 21.1 | 13.8 | 10.6 | 12.5 | 3.3 | 26.3 | 0.0 |

Table 6. Results of models utilizing 8-frame visual input on different skill dimensions in AutoEval-Video.

| | Skill | | | | | | | | |
|---------------|------------|-------------------|------------|--------------------|-------------|------------|-------------|----------------|-----------------|
| Model | Dynamic | State Transitions | Comparison | Reasoning with | Explanatory | Predictive | Description | Counterfactual | Camera Movement |
| | Perception | Perception | Reasoning | External Knowledge | Reasoning | Reasoning | Description | Reasoning | Perception |
| BLIP-2 | 0.0 | 0.0 | 5.3 | 1.2 | 1.5 | 0.0 | 0.0 | 5.3 | 0.0 |
| InstructBLIP | 15.2 | 15.6 | 21.1 | 15.2 | 10.6 | 6.2 | 10.0 | 31.6 | 0.0 |
| Qwen-VL | 10.9 | 3.1 | 21.1 | 10.0 | 9.1 | 6.2 | 6.7 | 26.3 | 0.0 |
| LLaVA-1.5 | 8.7 | 6.2 | 5.3 | 10.0 | 4.5 | 0.0 | 6.7 | 31.6 | 33.3 |
| GPT-4V | 37.0 | 34.4 | 31.6 | 30.0 | 28.8 | 31.2 | 33.3 | 36.8 | 33.3 |
| Video-ChatGPT | 4.4 | 0.0 | 10.5 | 5.0 | 7.6 | 3.1 | 0.0 | 10.5 | 0.0 |
| VideoChat | 8.7 | 15.6 | 21.1 | 8.8 | 10.6 | 3.1 | 10.0 | 21.1 | 0.0 |
| Video-LLaMA | 6.5 | 6.2 | 21.1 | 10.0 | 6.1 | 0.0 | 3.3 | 31.6 | 0.0 |

Table 7. Results of models using 16-frame visual input on different skill dimensions in AutoEval-Video.

discover that there are two major hard cases for human: questions related to external knowledge and questions requiring accurate description and summarizing ability.

Questions Related to External Knowledge. Some questions in AutoEval-Video require a relatively high level of mastery of external knowledge in specific domains such as sports and games, resulting in human difficulties. For example, in Tab. 8, instance 38 shows a misunderstanding due to human participant not knowing basketball scoring rules. Similarly, instance 133 requires explaining a game streamer's laughter, an easy task for someone familiar with the game but confusing for others. However, considering the cognitive level of the general public, these shortcomings are reasonable and expected.

Accurate Description and Summarizing Ability. In addition, questions requiring detailed, step-by-step video descriptions are more challenging for humans compared to semantic reasoning problems due to their complexity and precision. For instance, as shown in Tab. 10, in instance 173, human makes careless mistakes by ignoring necessary CPU installation steps shown in the video. In instance 143, errors occur due to insufficient observation, misidentifying corn kernels as soybeans. This phenomenon is common in many step-by-step descriptive tasks.

9.2. Hard Cases for Open-Sourced Models

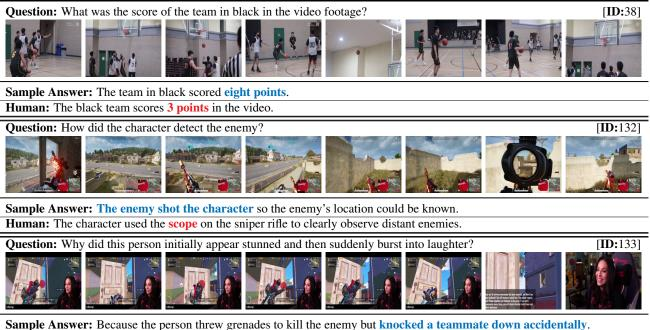
In this subsection, we provide examples of three typical categories of bad cases generated by open-sourced models: hallucination, alignment, and weak LLM. These examples can be found in Tab. 11, Tab. 12 and Tab. 13, respectively.

9.3. Case Study for VideoChat

Besides GPT-4V, VideoChat achieves the highest score. Furthermore, GPT-4V accurately answers just 32.7% of cases where VideoChat is correct. Examining their responses on AutoEval-Video reveals that VideoChat outperforms GPT-4V in three areas: 1) traffic-related tasks; 2) comparisons involving dynamic objects; and 3) generating video-specific responses rather than general, vague answers. See Tab. 14 for relevant examples.

9.4. 16-Frame vs. 8-Frame

By increasing the visual input to 16 frames, GPT-4V achieves significant improvement compared to the 8-frame setting. In Tab. 15, we provide examples of instances where questions cannot be accurately answered with an 8-frame



Sample Answer: Because the person threw grenades to kill the enemy but knocked a teammate down accidentally. Human: Because she didn't expect that the bomb she threw would explode and harm someone.

Table 8. Examples of hard cases for human due to insufficient external knowledge.

| Bad Case Category | Proportion(%) |
|------------------------------------|---------------|
| Insufficient Frames | 27.92 |
| Overly General Answers | 19.48 |
| Temporal and Dynamic Understanding | 16.88 |
| Reasoning | 9.74 |
| Hallucination | 7.14 |
| Object Perception | 5.19 |
| Reject to Answer | 5.19 |
| Others | 8.44 |

 Table 9.
 The distribution of bad cases for GPT-4V on AutoEval-Video.

input, but can be resolved correctly when utilizing a 16-frame input.

9.5. Case Study for GPT-4V

Since GPT-4V is state-of-the-art for now, we present a comprehensive error analysis for it on AutoEval-Video. In Tab. 9, we categorize the challenging cases encountered by GPT-4V for various reasons. The primary case for the difficulty is related to the insufficient number of frames. Another significant issue is its tendency to produce overly general responses, as demonstrated in Tab. 16. Furthermore, GPT-4V struggles with temporal and dynamic comprehension, including understanding of continuous visual features (Tab. 17), understanding across multiple frames (Tab. 18 and Tab. 19), and moving objects (Tab. 20).

Question: How can you prepare a dish using these ingredients and tools as demonstrated in the video? [ID:143]



Sample Answer: Cut the potatoes, beets, purple cabbage, carrots, mushrooms, and bell peppers, put them in the steamer with **the corn kernels**, cut the **gluten** into strips, heat the steamer on the gas stove, and put the gluten into the air fryer.

Human: The kitchen utensils needed for preparation include a cutting board, a chef's knife, a small steamer pot, and an air fryer. The preparation process for the ingredients is as follows: 1. Cut the potatoes into small chunks. 2. Slice the leafy greens into segments. 3. Chop the purple cabbage. 4. Slice the carrots into thick pieces. 5. Halve the white mushrooms. 6. Slice the bell peppers. 7. Prepare a small bowl of **soaked soybeans**. 8. Cut the blanched **beef** pieces into strips. Finally, Place the vegetables from steps 1-7 into the steamer pot, and place the beef strips from step 8 into the air fryer.

Question: How to install a CPU on a motherboard as demonstrated in the video? The components used include: a CPU and a motherboard. [ID:173]



Sample Answer: According to the clip, here is how to install a CPU on a motherboard: 1. Lift the metal arm next to the CPU socket. **2. Look for a small triangle indicator on the corner of the CPU and the socket and align them properly**. 3. Hold the CPU by the sides and insert the CPU into the CPU socket on the motherboard. 4. Lower the arm down completely into its original position.

Human: 1. Open the latch at the CPU location on the motherboard. 2. Place the side of the CPU with pins onto the corresponding location on the motherboard, aligning with the notches. 3. Close the latch.



Sample Answer: First, put the pillow at the head of the bed; Second, **put the clothes that need to be washed on the floor**, and put the clothes that do not need to be washed on the chair; Third, pile up all the debris except for sheets quilts, and pillows on the floor; Fourth, after arranging the sheets and quilts, place the doll bear on the side near the head of the bed.

Human: The order in which this person organizes the room is as follows: 1. Neatly arrange multiple pillows at the head of the bed. 2. Gather multiple items left on the bed onto a chair. 3. Remove other items from the bed, such as a large teddy bear and a white cushion. 4. Straighten the bedsheet to make it look even. 5. Place the teddy bear back at the head of the bed.

Table 10. Examples of hard cases for human related to descriptive ability.

Question: What occurred in the cup?



Sample Answer: The ice melted.

LLaVA-1.5: In the cup, there is a small amount of water that has begun overflowing, and at the same moment, the cup contains only a drop of water.

InstructBLIP: The liquid in the cup was poured from the left side to the right side.

Question: Describe the two extra features of this vacuum cleaner sequentially.

[**ID:**294]

[**ID:**169]



Sample Answer: The vacuum cleaner can be paired with two unique attachments, each serving a distinct function: first, when paired with the long nozzle attachment, it can clean up small debris on carpets and sofas; second, when paired with the brush attachment, it can remove dust from plush toys.

Qwen-VL: The vacuum cleaner has a powerful motor, which helps in cleaning the carpet efficiently and removing dirt, dust and debris. It also has a HEPA filter that captures allergens and pollen from the air, making it an ideal choice for people with allergies.

LLaVA-1.5: This vacuum cleaner has two additional functions, as shown in the image. The first function is a mop cleaning tool, which helps to clean the floors. A woman in the scene is seen using a mop with the vacuum cleaner attached, allowing her to both vacuum and mop simultaneously. **The second function is a shoe cleaner**, which adds additional versatility for cleaning various items and surfaces, including shoes. The vacuum cleaner is being used to clean **shoes in the picture**. These two functions make the vacuum cleaner a more versatile and comprehensive appliance for cleaning purposes.



Sample Answer: 1.5 hours.

Qwen-VL: 15-30 min.

LLaVA-1.5: The shortest time duration mentioned in the video is 15 minutes.

VideoChat: The shortest time duration mentioned in the video is 12 minutes.

Video-ChatGPT: The shortest time duration mentioned in the video is 15 minutes.

InstructBLIP: 10 seconds.

Video-LLaMA: The shortest time duration mentioned in the video is 21.8 seconds.

Table 11. Examples of model responses on AutoEval-Video with hallucination.



Sample Answer: The monkey.

Video-LLaMA: In the first scene, we see a young man holding a bowl of potatoes on a wooden table in a kitchen. The table has a white countertop and a wooden floor. The man is wearing a red shirt and holding the bowl of potatoes with his right hand. We can also see a silver spoon in the bowl.

InstructBLIP: mashed.

Question: The video features three animals: fish, birds, and cats. Please sequence them in the order of their appearance. [ID:33]



Sample Answer: Birds, cats, and fish.

Video-ChatGPT: We can't provide an exact sequence of the animals based on the image description alone. However, what is evident is that there are three different animals present in the video. Since the video does not provide a clear order, we do not have any further information on the animals' appearance in the video.

BLIP-2: The sequence should be as follows: fish, birds, cats, fish, birds, cats, fish, birds, cats, fish, birds...

LLaVA-1.5: Fish, birds, cats, birds, cats, fish.

 Question: What is the first thing the person cuts after slicing this red pepper?
 [ID:74]

 Image: Constraint of the person cuts after slicing this red pepper?
 Image: Constraint of the person cuts after slicing this red pepper?

 Image: Constraint of the person cuts after slicing this red pepper?
 Image: Constraint of the person cuts after slicing this red pepper?

 Image: Constraint of the person cuts after slicing this red pepper?
 Image: Constraint of the pepper?

 Image: Constraint of the person cuts after slicing this red pepper?
 Image: Constraint of the pepper?

 Image: Constraint of the person cuts after slicing this red pepper?
 Image: Constraint of the pepper?

 Image: Constraint of the person cuts after slicing this red pepper?
 Image: Constraint of the pepper?

 Image: Constraint of the person cuts after slicing this red pepper?
 Image: Constraint of the pepper?

 Image: Constraint of the pepper?
 Image: Constraint of the pepper?
 Image: Constraint of the pepper?

 Image: Constraint of the pepper?
 Image: Constraint of the pepper?
 Image: Constraint of the pepper?

 Image: Constraint of the pepper?
 Image: Constraint of the pepper?
 Image: Constraint of the pepper?

 Image: Constraint of the pepper?
 Image: Constraint of the pepper?
 Image: Constraint of the pepper?

 Image: Constraint of the pepper?
 Image: Constraint of the peppenper?
 Image:

Sample Answer: The onion.

VideoChat: The person firstly cuts the red pepper into slices.

Video-LLaMA: The person firstly cuts the red pepper with a knife on a cutting board.

Table 12. Examples of model responses on AutoEval-Video that do not adhere to the given questions.



Sample Answer: The vacuum cleaner can be paired with two unique attachments, each serving a distinct function: first, when paired with the long nozzle attachment, it can clean up small debris on carpets and sofas; second, when paired with the brush attachment, it can remove dust from plush toys.

Video-LLaMA: First, we see a woman holding a vacuum cleaner and cleaning the floor in her living room. Next, we see a woman holding a vacuum cleaner and cleaning the floor in her living room. Then, we see a woman holding a vacuum cleaner and cleaning the floor in her living room. After that, we see a woman holding a vacuum cleaner and cleaning the floor in her living room. Next, we see a woman holding a vacuum cleaner and cleaning the floor in her living room. Then, we see a woman holding a vacuum cleaner and cleaning the floor in her living room. Then, we see a woman holding a vacuum cleaner and cleaning the floor in her living room.

LLaVA-1.5: The two extra features of this vacuum cleaner include **two people using the tool in sequence and the inclusion of items such as a sandwich and a dog amid the cleaning process**. The image displays a montage of the tool in action, capturing diverse aspects like individuals working with the vacuum side by side, which suggests a collaborative approach to cleaning. Additionally, the presence of a sandwich and a dog also suggests that the image might be representing a break during cleaning, indicating that the workers or the creator of this imagery aimed to depict everyday life alongside these tasks.

 Question: What action did the individual take after peeling these potatoes?
 [ID:41]

 Image: Constraint of the individual take after peeling these potatoes?
 Image: Constraint of the individual take after peeling these potatoes?

 Image: Constraint of the individual take after peeling these potatoes?
 Image: Constraint of the individual take after peeling these potatoes?

 Image: Constraint of the individual take after peeling these potatoes?
 Image: Constraint of the individual take after peeling these potatoes?

 Image: Constraint of the individual take after peeling these potatoes?
 Image: Constraint of the individual take after peeling these potatoes?

 Image: Constraint of the individual take after peeling these potatoes?
 Image: Constraint of the individual take after peeling these potatoes?

 Image: Constraint of the individual take after peeling these potatoes?
 Image: Constraint of the individual take after peeling these potatoes?

 Image: Constraint of the individual take after peeling these potatoes?
 Image: Constraint of the individual take after peeling these potatoes?

 Image: Constraint of the individual take after peeling these potatoes?
 Image: Constraint of the individual take after peeling these potatoes?

 Image: Constraint of the individual take after peeling these potatoes?
 Image: Constraint of the individual take after peeling take

Sample Answer: Wash the potatoes.

BLIP-2: || || || || || || || || || || || ...



Sample Answer: Birds, cats, and fish.

Qwen-VL: (ref)(fish)(ref)(box)(760,231)

Table 13. Examples of model responses on AutoEval-Video exhibiting limited language generation capabilities.



Sample Answer: It should wait for the green light.

VideoChat: The car waiting to turn left should wait until the traffic light turns green before turning.

GPT-4V: The car waiting to turn left should yield to oncoming traffic. Once it is safe and there are no vehicles approaching from the opposite direction or if there is a sufficient gap between vehicles, the car can then proceed with the left turn. If there is a dedicated left-turn signal or if the light turns yellow and oncoming traffic stops, the car can also proceed with the turn. It's always crucial to ensure the way is clear and safe before making a turn. Safety first!

[**ID:**191]

[ID:26]

Question: In the video, which car is moving at a slower pace?



Sample Answer: The police car.

VideoChat: In the video, the police car is going slower than the ambulance.

GPT-4V: The image appears to be a still frame or a sequence of similar frames, so it's not possible to determine the speed of the cars based on this image alone. To accurately determine which car is going slower, you would need to see a video or have more context.

Question: What is the relationship between these individuals?



Sample Answer: They are family.

VideoChat: It appears that the people in the video are a family, possibly a mother, father, and daughter.

GPT-4V: The image appears to depict multiple individuals in a home setting, likely engaging in a shared activity or celebration. The exact relationship between the individuals cannot be definitively determined based on the image alone. They could be family members, friends, or any other type of acquaintances. However, the intimate and friendly nature of their interactions suggests they have a close relationship, potentially as family or good friends.

Table 14. VideoChat vs. GPT-4V: VideoChat outperforms GPT-4V on three domains, traffic-related tasks (instance 105), comparison between dynamic objects (instance 191), and generating video-specific responses rather than general answers (instance 26).

Question: What action did the individual take towards the flower after he opened the book?

[**ID:**61]



Sample Answer: Put the flowers in a book and press the book.

GPT-4V (8-frame): The sequence of images shows an individual at a table with a book and a flower lying next to it.From left to right, the sequence depicts the person opening the book, turning pages, then picking up the flower and appearing to smell it after the book has been opened.The final image shows the person with their head bowed down towards the flower held in their hand, suggesting the action of smelling the flower.

GPT-4V (16-frame): The series of images depict a sequence of actions. The individual in the images appears to be engaging in a craft or a demonstration. After opening the book, he have taken a flower, placed it within the pages of the book, and then closed the book, likely to press the flower for preservation or as part of a craft project. This is a common method for pressing and drying flowers, which can later be used for art, decoration, or keepsakes.

Question: How did the direction of the car change? 8 frames as visual input:

16 frames as vidual input:



Sample Answer: The car went straight and then turned left.

GPT-4V (8-frame): It appears you've provided a panoramic or 360-degree type image that has been stretched into a flat perspective, showing multiple repeated views of the inside of a car, most likely a Tesla considering the logo on the steering wheel and the characteristic dashboard design. However, due to the nature of the image, it's challenging to ascertain the direction of the car's movement with certainty. The panoramic stretching distorts the scene and repeats it, which does not provide a reliable sense of direction change. In typical images or video, one might look for changes in the car's orientation relative to the road or the movement of the steering wheel to determine a direction change. However, in this image, there's no clear evidence that can be used to determine how the car's direction may have changed. The image would need to be in a standard perspective to make such an assessment.

GPT-4V (16-frame): The series of images shows the interior view of a vehicle from the driver's perspective, specifically a Tesla, as evidenced by the logo on the steering wheel. Across the sequence of images, we can see the vehicle's progression as it makes a left turn: 1.Initial Frames (Top Row): The car starts off **going straight on a road**. 2.Middle Frames (Middle Rows): As we progress through the frames, we see that **the driver turns the steering wheel to the left**, initiating the turn. 3.Final Frames (Bottom Row): The car has completed much of the turn. The steering wheel is returning to the neutral position as the car aligns with the new direction of the road after the turn. The environment outside the vehicle changes consistently with the progress. The motion is smooth, indicating a continuous action, which suggests these frames capture a sequence from a video of a car turning left at an intersection or onto another road.

Table 15. 16-Frame vs. 8-Frame: Examples of instances in which GPT-4V correctly responds only when utilizing 16 frames as visual input.



Sample Answer: Because these two guys were shining a machine at the chicken.

GPT-4V: The images you provided appear to be from a cartoon, possibly referencing a comedic or fictional scenario. In cartoons and animated series, various humorous and impossible situations can be presented for comedic effect. The concept of a chicken turning into an egg might be a play on the age-old question: "Which came first, the chicken or the egg?" Without specific context from the show, it's hard to pinpoint the exact reason, but it's likely intended as a humorous twist on that question.



Sample Answer: Because the person on the left wants to confirm that the person on the right is not injured.

GPT-4V: Based on the image, I can't determine the specific reason why the person on the left is walking in that direction. People might walk for various reasons, such as exploring, heading towards a destination, or simply enjoying the outdoors. Without additional context, it's hard to say for certain.

Question: Please provide step-by-step instructions on how to operate this coffee machine as demonstrated in the video. [ID:197]



Sample Answer: First, select the double filter just put that in the handle; Second, get our grind size towards the finer end; Third, as we've used the double filter, select the double filter size and activate the grinder, simply bump and release; Four, tap and get that coffee into the filter; Five, grab our tamp, give it a tap; Six, use razor scraper tool to scrape off the excess coffee to ensure that we've got our volumes of coffee right built for this machine; Seven, insert the handle and extract; Eight, place the cup just below the outlet.

GPT-4V: Certainly! Based on the series of images provided, here are the steps on how to use the coffee machine: 1. Preparation: Start by making sure the coffee machine is clean, plugged in, and turned on. Check if there's enough water in the reservoir. 2. Coffee Beans: Place the coffee beans in the grinder hopper on top of the machine. 3. Grinding: Adjust the grind setting to your preference. Some machines have multiple settings, ranging from fine to coarse. Once set, activate the grinder to grind the beans. The ground coffee will collect in a portafilter or container. 4. Tamping: Once you have enough ground coffee in the portafilter, use a tamper to press down the coffee grounds. This ensures even water distribution during brewing and a consistent espresso shot. Apply firm and even pressure while tamping. 5. Inserting the Portafilter: Attach the portafilter to the machine by slotting it into the group head. Ensure it's securely locked in place. 6. Brewing: Press the appropriate button or turn the lever to start the brewing process. Hot water will pass through the coffee grounds, extracting flavors and pouring the coffee into the cup below. 7. Steam Wand (If Applicable): If you want to froth milk for a cappuccino or latte, fill a stainless steel jug with cold milk. Place the steam wand into the milk and activate it. This will introduce steam into the milk, causing it to froth and increase in volume. Move the jug in an up and down motion to get even frothing. 8. Pouring Serving: Once you have your brewed coffee and frothed milk (if applicable), pour them into your cup to create your desired coffee drink. 9. Cleaning: After use, ensure you clean the machine parts, such as the portafilter, tamper, and steam wand, to maintain the machine and ensure the best coffee taste. Remember, it's always a good idea to refer to the machine's user manual for specific instructions and maintenance tips.

Table 16. Examples of incorrect answers from GPT-4V demonstrate its tendency to provide answers in a general context rather than specifically addressing the content of the video.

Question: When I am at the entrance, how can I reach the balcony that has three decorations on the table?




[ID:200]

[ID:56]

Sample Answer: You can move like the track of video camera, first turn left to the living room after entering the door, and then turn right. At this time, you are facing the destination balcony. You only need to go straight and open the balcony door to go out.

GPT-4V: Based on the images provided, it appears that you would enter through the main entrance, proceed through the living area, and then make your way to the open space that has sliding glass doors or large windows. This area seems to lead to the balcony with a seating arrangement and three decorations on the table. Ensure to look for the large sliding doors or windows to access the balcony.

Question: What is depicted in the video that does not occur in actuality?



Sample Answer: Mice can become smaller in an instant.

GPT-4V: The images depict a series of animated scenes involving cartoon characters. In these scenes, the actions defy real-world physics and logic. Specifically, a cat seems to be imitating the behavior of a fish in an aquarium, including blowing bubbles. This is unrealistic because cats cannot breathe underwater or blow bubbles like fish. Additionally, in the last image, the characters appear to be using a device to zap the cat, transforming its behavior or state, which is also fictional and not possible in reality. Such exaggerated and impossible actions are typical of cartoons for comedic or dramatic effect.

Question: How many characters from the blue team were killed in this video?



Sample Answer: Three.

GPT-4V: Based on the series of images provided, it looks like you're showing a sequence from a game of "League of Legends" or a similar MOBA game. From the sequence, it appears there are several characters engaged in a team fight. To determine how many characters on the blue team died, I'll look for blue character icons or health bars disappearing or turning gray. Upon inspection, I couldn't identify any clear instances where a blue character's icon disappeared or their health bar turned gray. However, given the limited visibility and the sequential nature of the images, it's possible that some information might be missing or not clearly visible. From the images provided, it seems that no characters from the blue team have died. However, for a more accurate count, it would be better to view the full video or provide more context about the game's events.

Table 17. Examples of tasks requiring the observation of continuous frames in AutoEval-Video. For such instances, GPT-4V generates incorrect responses.



Sample Answer: Pass five times in total.

GPT-4V: The image you provided appears to be a sequence of still frames and does not contain any motion that would allow me to count ball passes. Can you provide more details or ask another question?

[**ID:**109] Question: What actions did the individual perform between tossing the phone and picking up the book?



Sample Answer: The person moved the keyboard away.

GPT-4V: The person waved his hand and then reached out to pick up the book.

Question: Detail the individual's actions sequentially.



Sample Answer: First, sprinkle the seasoning on the chopped pork sausage; Second, sprinkle the cheese on the chopped pork sausage; Third, stir the above well; Fourth, place the stirred ingredients on the cut pepper.

GPT-4V: The sequence of images depicts a person preparing a dish. Here's the order of the steps: 1. The person is holding a bowl filled with some ingredients. 2. They begin mixing the contents of the bowl. 3. The mixing continues as the contents appear to blend together. 4. The person is still mixing, ensuring the ingredients are well-combined. 5. The mix seems to have a consistent texture now. 6. Finally, the person takes a small amount of the mixture, possibly for tasting or shaping. Note: This description is based on the images provided and does not make any assumptions about the specific dish being prepared or the person's intentions.

Table 18. Examples of responses generated by GPT-4V that describe individual frames without effectively synthesizing information across multiple frames.



Sample Answer: Because the animal sees a train approaching the white animal on the tracks.

GPT-4V: The orange animal appears to be a stylized or animated character, possibly showing surprise, alarm, or excitement. Wide open eyes in animation are often used to convey strong emotions or reactions. This could be in response to something happening in the scene or to depict a particular personality trait of the character. Without additional context, it's hard to specify exactly why, but wide eyes are a common visual cue for heightened emotions in animation.

Question: Which dish did these two individuals consume first?



Sample Answer: Paella.

GPT-4V: Based on the image, it's challenging to definitively determine which dish the two people ate first. Without the context of a video or sequence of images, I can't provide a definitive answer. However, you can look at the image to check which dishes appear to have been started or have portions taken out of them.

Question: What this spider will do next?



Sample Answer: Prevents mosquitoes from sucking blood.

GPT-4V: It seems like the spider has created a web and there's a "WELCOME" sign placed on the web. Given the playful and mischievous nature often associated with animated characters like these, the spider might be planning a prank or trying to catch something in its web. However, without more context from the show or episode, it's just a fun speculation!

Table 19. Examples of incorrect responses by GPT-4V to video-questions related to cross-shot understanding in AutoEval-Video.



Sample Answer: Super Mario ran from last to first.

GPT-4V: The image provided seems to be a sequence or snapshot from a game that features Super Mario participating in a race, likely a reference to the "Mario Sonic at the Olympic Games" series or something similar. From what can be observed: 1. In the first segment, Mario holds the 1st place. 2. In the second segment, Mario maintains his lead, still in 1st place. 3. By the third segment, Mario appears to have fallen slightly behind, taking the 2nd position. 4. In the fourth segment, Mario manages to regain his lead and is back to the 1st position. 5. In the fifth segment, Mario continues to hold onto the 1st position. 6. In the last segment, Mario still remains in the 1st position. Overall, it's evident that Mario held a strong position throughout the race, primarily staying in 1st place. He did face some competition in the third segment, where he was temporarily overtaken but quickly managed to reclaim his lead. This shows Mario's persistence and determination in the race!

Question: In this competition, there are four participants, each wearing white, yellow, red, and blue helmets respectively. Which competitor outshines the rest? [ID:247]



Sample Answer: Contestant with blue helmet.

GPT-4V: From the sequence of images provided, it appears that the rider with the white helmet is ahead of the riders with the yellow and red helmets in most of the frames. Therefore, the player wearing the white helmet outperformed the two opponents wearing yellow and red helmets.

Question: In the video, there are two cars with different colors, one being red and the other blue. Which car is moving faster? **[ID:**122]



Sample Answer: The blue car is faster.

GPT-4V: Based on the provided image, it's not possible to determine which car (or bus and tractor, in this case) is faster. The image is static and does not provide any information about their speeds. You would need a video or additional data to determine which one is faster.

Table 20. Examples related to comparison reasoning in AutoEval-Video, for which GPT-4V is unable to generate correct responses.