## **Deriving Comprehensible Theories from Probabilistic Circuits**

Sieben Bocklandt<sup>1</sup>, Wannes Meert<sup>1</sup>, Koen Vanderstraeten<sup>2</sup>, Wouter Pijpops<sup>2</sup>, Kurt Jaspers<sup>2</sup>

<sup>1</sup>KU Leuven <sup>2</sup>Tunify

#### Abstract

The field of Explainable AI (XAI) is seeking to shed light on the inner workings of complex AI models and uncover the rationale behind their decisions. One of the models gaining attention are probabilistic circuits (PCs), which are a general and unified framework for tractable probabilistic models that support efficient computation of various probabilistic queries. Probabilistic circuits guarantee inference that is polynomial in the size of the circuit. In this paper, we improve the explainability of probabilistic circuits by computing a comprehensible, readable logical theory that covers the highdensity regions generated by a PC. To achieve this, pruning approaches based on generative significance are used in a new method called PUTPUT (Probabilistic circuit Understanding Through Pruning Underlying logical Theories). The method is applied to a real world use case where music playlists are automatically generated and expressed as readable (database) queries. Evaluation shows that this approach can effectively produce a comprehensible logical theory that describes the high-density regions of a PC and outperforms state of the art methods when exploring the performance-comprehensibility trade-off.

#### **1** Introduction

Providing explanations for decisions made by machine learning models is gaining relevance as the impact of AI on daily life increases (Barredo Arrieta et al. 2020). In this work we provide explainability and trust by incrementally transforming the learned, complicated model to an interpretable model, which provides an explanation for the entire model, not only around certain instances. Furthermore, this derived model is sufficiently accurate and can be used directly instead of the original model. This allows us to first learn an as accurate possible model and later incrementally simplify this model, allowing the user to decide where the optimal tradeoff is between accuracy and comprehensibility and possibly even altering the interpretable model using domain expertise.

The explainable model in this paper is derived from a Probabilistic Circuit (PC), which models uncertainty using expressive deep generative models and offers tractable inference (Choi, Vergari, and den Broeck 2020). We use generative learning algorithms because they allow us to relax the requirement that both positive and negative examples are available, which is for example not the case when dealing with the Positive and Unlabeled (PU) learning setting (Bekker and Davis 2020). A generative probabilistic model expresses a probability distribution over the instance space and can generate a probability for any given input. The highdensity regions of a distribution represent those regions in the input space that have a high probability of being consistent with the given data set, or put differently, which relations between features are more likely.

To provide an explanation for a PC, we derive a logical theory from the PC that functions as the interpretable model by applying pruning methods on the circuit. This logical theory covers the high-density regions generated by the PC and can be used as a discriminative classifier that predicts when a new instance would have a high likelihood given the PC, thus predicting whether a new instance is similar to the instances used to train the PC.

In this paper, the derived logical theory describing the training data is used as a database query in a real world case for a music streaming company which is used to find similar data in a music database. Learning comprehensible queries based on a set of input songs improves the workflow of the music experts, as it removes the time consuming task of manually identifying and constructing these queries. In this setting it is important that the deployed model (thus database query) can be inspected. For example, just one inappropriate song in a playlist can ruin the atmosphere in a wellness centre or a funeral home.

The contributions of this work are fourfold: it (1) proposes a new metric to measure comprehensibility of logical theories; (2) introduces the new problem setting of generating a comprehensive logical theory describing the high density regions of a PC; (3) presents a method based on pruning to solve this problem (PUTPUT); (4) showcases its relevance by applying the method on a real world use case handling generation of database queries for playlist generation.

#### 2 Theoretical background

In this section, theoretical background and terminology is given on databases, probabilistic circuits and binary classification.

Copyright © 2024, Association for the Advancement of Artificial Intelligence (www.aaai.org). All rights reserved.

#### 2.1 Databases

In this work, a database is a set of unique examples, where an example is a tuple of variable-value pairs over variable set  $\mathcal{A}$ . Each variable  $a \in \mathcal{A}$  has a set of different possible values V(a). An example e can then be defined as an assignment of a value for each variable:  $\forall_{a \in \mathcal{A}} : \exists ! v \in V(a) : e(a) = v$ Multi-valued variables can be binarized into mutually exclusive binary variables using one-hot encoding, e.g. variable xwith  $V(x) = \{1, 2, 3\}$  is binarized into 3 mutually exclusive boolean variables  $x_1, x_2, x_3$  with for each of the new variables:  $x = i \Leftrightarrow x_i = \top \bigwedge_{j \neq i} x_j = \bot$ .

#### 2.2 Circuits

**Probabilistic Circuit** A probabilistic circuit  $\mathcal{P} := (\mathcal{G}, \theta)$ represents a joint probability distribution  $p(\mathbf{X})$  over random variables  $\mathbf{X}$  through a directed acyclic graph (DAG)  $\mathcal{G}$ parametrized by  $\theta$ . Each node in the DAG defines a computational unit, which is one of three types of nodes — input, sum, and product. Every leaf node in  $\mathcal{G}$  is an input node; every inner node n (i.e., sum or product) receives inputs from its children out(n), and computes its output, which encodes a probability distribution  $p_n$  defined recursively as follows:

$\int f_n(x)$	if n is an input node
$p_n(x) = \left\{ \prod_{d \in out(n)} p_d(x) \right\}$	if n is a product node
$\sum_{d \in out(n)} \theta_{d n} \cdot p_d(x)$	if n is a sum node

where  $f_n(\mathbf{x})$  is a univariate input distribution of a literal and  $\theta_{d|n}$  denotes the weight that corresponds to the edge (d, n) in the DAG. The probability distribution of a probabilistic circuit is defined as the distribution represented by its root unit  $p_{\mathcal{P}}(x)$ . The scope of a node is the set of input variables it depends on. A sum unit is smooth if the scopes of all the children are identical. A product unit is decomposable if the scopes of all the children are disjoint (Dang, Liu, and Van den Broeck 2022). In this work, we limit the input distribution  $f_n(x)$  of a literal to be a numerical boolean function:  $f_n(x) = \{0, 1\}$  with  $f_n(x) + f_n(-x) = 1$ .

**Logical Circuit** A logical circuit  $\mathcal{L}$  represents a logical theory over random variables **X** as a DAG. Each node in the DAG defines a computational unit. The DAG consists of three types of units - input, *AND* and *OR*. Every leaf unit in the DAG is an input unit, every inner unit is either an *AND* or an *OR* unit and receives input from its children. The logical output of a unit is recursively defined as:

	$\int f_n(x)$	if n is an input unit
$o_n(x) = \langle$	$\bigwedge_{d \in out(n)} o_d(x)$	if n is an AND unit
	$\bigvee_{d \in out(n)} o_d(x)$	if n is an OR unit

Link between the two circuits Each probabilistic circuit  $\mathcal{P}$  with boolean input distributions can be converted to a logical circuit  $\mathcal{L}$  by substituting the sum-nodes with OR units and removing the weights, substituting the multiply-nodes with AND units and converting the input nodes to boolean nodes where  $p_{\mathcal{P}}(l) = 1 \Leftrightarrow p_{\mathcal{L}}(l) = \top$  and  $p_{\mathcal{P}}(l) = 0 \Leftrightarrow$  $p_{\mathcal{L}}(l) = \bot$ . An example of a PC with its corresponding logical circuit is shown in Figure 1.

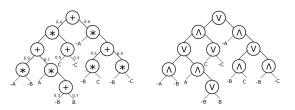


Figure 1: A PC with its corresponding logical circuit with logical theory  $(((-A \land -B) \lor (A \land (-B \lor B))) \land (C \lor -C)) \lor (-A \land ((-B \land C) \lor (-B \land -C)))$ 

**Lemma:** All models of a logical circuit constructed from a probabilistic circuit  $\mathcal{P}$  with nonzero weights are the examples that have a positive probability generated by  $\mathcal{P}$  For proof: see Appendix A.

#### 2.3 Binary classification

Binary classification is the task of classifying an input example in one of two classes. To evaluate a binary classifier, functions such as f1-score, precision and recall can be used. Precision is given by  $\frac{TP}{TP+FP}$ , where TP are the examples that are correctly classified as positive and FP the examples that are falsely classified as positive are actually positive. Recall is given by  $\frac{TP}{TP+FN}$  where FN are the examples falsely classified as negative. Recall shows what fraction of the positive as negative. Recall shows what fraction of the positive examples are correctly classified. These two can be combined as a single measure by taking the harmonic mean, which results in the f1-score  $\frac{2 \times TP}{2 \times TP+FP+FN}$  and can be used to compare different classifiers. A higher f1-score generally indicates that the classifier is more accurate when classifying.

#### **3** Comprehensibility of logical theories

Description lengths are used to measure the size of data in information theory or to measure compression when making a logical theory smaller (Muggleton 1987; Jain et al. 2021). Comprehensibility of a theory mirrors how complicated the theory is to process by a human. The higher the comprehensibility of a theory, the easier it is to process. Description length does not necessarily imply comprehensibility, as a long theory can be easy to understand and a short theory can still be complicated. Furthermore, in our setting we want to support multi-valued variables (e.g., music style can be one of many values). This is the reason why we propose a new measure for logical theories with support for function symbols that represent multi-valued variables (thus assuming closed world). In this measure, we expect the theory to be in conjunction normal form (CNF).

Comprehensibility in this metric is linked to two properties that make it more easy for a human to read the model: (1) A variable that is used in only a few clauses requires the reader the keep in mind only a small set (or no) clauses to assess the interactions; (2) A multi-valued variable that allows for only a few or very many values that can be assigned is easy to remember (e.g., music style is only metal, or music style is everything except metal). Note that both properties relate to how much information the user needs to keep in mind. Therefore, we will base our metric on information theory and quantify this as the number of bits needed to represent a clause and its directly linked clauses as a proxy for how much a user needs to memorise when reading the model. The theory is more comprehensible when the measure is lower, which is why the measure itself is called incomprehensibility.

For clause c and multi-valued variable X with |X| possible values,  $c(X) \leq |X|$  are the values that included in clause c. The entropy of a variable in this clause is given as  $E_{var}(c, X) = -\frac{c(X)}{|X|} log_2(\frac{c(X)}{|X|})$ . Since each variable in a clause needs to be remembered, the incomprehensibility of a clause c in a theory with variables V is the sum of their entropies:  $\Upsilon(c, V) = \sum_{X \in V} E_{var}(c, X)$ . When many clauses in a theory include the same vari-

able, then the theory is more difficult to understand as the interactions need to be considered. This can be expressed by constructing a graph with each clause as a node. An edge is constructed between two nodes when they include the same variable, e.g. there is an edge  $e(c_i, c_l)$  between clauses  $c_i: x = 1 \lor z = 3$  and  $c_l: w = 7 \lor x = 2$ , as they both include variable x. To read one clause, the expected effort is the incomprehensibility of that clause and all of the clauses it is linked with. For the entire theory, we take the sum of this value for all clauses. Incomprehensibility of CNF theory  $\mathcal{C} = \bigwedge_{i=1..n} c_i$  with variables  $V(\mathcal{C})$  is then calculated as:

$$I(\mathcal{C}) = \sum_{i=1..n} \left[ \Upsilon(c_i, V(\mathcal{C})) + \sum_{\substack{k=1..n \\ \land \exists e(c_i, c_k))}} \Upsilon(c_k, V(\mathcal{C})) \right]$$

In the rest of this paper, increasing comprehensibility is used to describe the minimisation of incomprehensibility.

#### 4 **Problem statement**

Given a probabilistic circuit  $\mathcal{P}$  with boolean input distributions, find the logical theory  $\mathcal{L}$  that models the examples in database  $\mathcal{D}$  for which  $\mathcal{P}$  generates a high probability, which is as comprehensible as possible. As the actual meaning of a high probability can differ in different applications, we assume that there is a probability threshold t given that defines the separation between high and low probability.

**Given** A probabilistic circuit  $\mathcal{P}$  with boolean input distributions, a database  $\mathcal{D}$  and a probability threshold t

**Objective** Target  $\mathcal{T}$  is a subset of the database that describes the examples for which  $\mathcal{P}$  generated a high probability in relation to  $t: \mathcal{T} = \{e | e \in \mathcal{D} \land p_{\mathcal{P}}(e) \ge t\}$ . The goal is to find logical theory  $\mathcal{L}$  with model set  $M(\mathcal{L}) = \{x | x \in$  $\mathcal{D}, x \models \mathcal{L}$  such that

1. The theory describes the items in  $\mathcal{T}$  as good as possible

$$\arg \max_{\mathcal{L}} f_1(M(\mathcal{L}), \mathcal{T}) \quad \text{with} \quad f_1(x, y) = \frac{2 \times |x \cap y|}{2 \times |x \cap y| + |x - y| + |y - x|}$$

#### 2. The theory is as comprehensible as possible: $\arg\min I(\mathcal{L})$ ſ.

### 5 Method

As stated in the lemma in Section 2.2, the logical circuit constructed from a PC covers the examples for which the PC generates a nonzero probability. A learned PC with nonzero parameters generates nonzero probability for all examples, which gives that the learned theory corresponds to  $\mathcal{L} = \top$ . As we are only interested in the high-density regions, represented as target  $\mathcal{T}$ , the PC can be pruned such that only the regions of the instance space that receive a high probability are represented by the PC. The resulting logical circuit can then be used as a classifier where if the circuit returns true, the probability will be above the threshold and if it results false the probability will be below the threshold. In addition the resulting circuit will become more comprehensible as pruning is applied.

We propose a method called PUTPUT (Probabilistic circuit Understanding Through Pruning Underlying logical Theories) that consists of two steps. The first step prunes the sum-nodes of the circuit using a pruning function with iteratively changing parameters to end up with a circuit only covering the high-density regions. A second step prunes away input nodes to lower the size of the circuit, whilst keeping the f1-score resulting from the first step as a lower bound, with the goal of increasing comprehensibility.

#### 5.1 Pruning functions

There are several ways of pruning a probabilistic circuit, as mentioned in (Dang, Liu, and Van den Broeck 2022). One can prune random edges or use the parameter values to direct the pruning. It is made clear however that pruning by generative significance, i.e. which edges are essential in the generation of probabilities, outperforms the other two approaches when making the trade-off between circuit size and accuracy as it is able to prune 80% of the edges without losing a lot of generated probability.

#### **5.2 PUTPUT**

args

Our approach to bridge the gap between the generative PC and the comprehensible logical theory consists of 2 steps: iteratively pruning sum nodes using a pruning method as described above and pruning input nodes to improve comprehensibility.

Iteratively pruning sum nodes Given a pruning method  $f_p(\mathcal{P}, args)$  that prunes edges in the PC  $\mathcal{P}$  the PC based on parameters args. The first step of PUTPUT uses a search algorithm  $f_s$  to find the parameters of  $f_p$  that optimise the f1-score in relation to the target of the examples covered by the logical circuit related to the pruned PC.

**Input:** Probabilistic circuit  $\mathcal{P}$ , database  $\mathcal{D}$  with a subset of

target examples  $\mathcal{T} \in \mathcal{D}$ , and pruning method  $f_p(\mathcal{P}, args)$ . **Output:** Pruned PC  $\mathcal{P}_p = fs(\mathcal{P}, \mathcal{T}, \mathcal{D}, fp) = f_p(\mathcal{P}, arg \max fl(\{x \mid x \in \mathcal{D} \land p_{f_p(\mathcal{P}, args)}(x) > 0\}, \mathcal{T}\}).$ 

The left circuit in Figure 2 shows a circuit that is pruned based on a threshold.

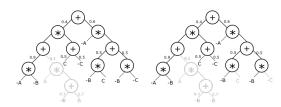


Figure 2: Left: a PC after threshold based pruning with  $\alpha = 0.1$ . Right: further pruning the input nodes made the logical theory smaller, without changing the covered examples. The resulting theory is  $((-A \wedge -B) \wedge (C \vee -C)) \vee (-A \wedge (-B \vee -B))$ .

**Pruning input nodes** To further increase the comprehensibility of the logical circuit, the second step of PUTPUT prunes all input nodes one by one, as an input node that is a child of a product node cannot be pruned by the pruning methods mentioned above. If pruning the input node does not negatively impact the f1-score related to the target, it can be pruned, as we assume this increases comprehensibility. As the ordering of these nodes can impact the result, this is done iteratively until no more nodes can be pruned. An example of a pruned circuit with pruned input nodes is shown in the right circuit in Figure 2. The exact algorithm for this step is shown in Appendix B.

#### 6 Use case: Generation of concept queries

A product concept is a set of items in a collection that share certain characteristics. Most online consumer businesses use product concepts to structure their inventory and improve the usability of their website. In a bookshop, example product concepts could be *Fantasy*, *Italian novels written before 1997* or *Books written by authors that use a pseudonym*. The way these product concepts are implemented into the back-end system can differ, but it is fair to assume that product concepts can be formalised by a form of database query, generally called product query. These queries can filter the database on certain features with given constraints. It is clear that a link exists between the idea of a product concept, which can be implemented as a database query, and finding a logical theory describing data for which a PC generates high probabilities.

The use case that is handled in this paper is based on a problem occurring in the workflow of music streaming provider *Company*<sup>1</sup>. They have a database of annotated music where each song is represented by a fixed set of discrete valued features. These can be objective (*BPM*, *Year*, *Lyricist*,...) or subjective (*Mood*, *Feel*, ...). As one of their services, they provide a predefined selection of playlists, where each playlist is represented as a query on their database. A playlist is safe when there are no outliers from the product concept, for example a black metal song could ruin the general feel of a playlist consisting of happy songs for children. It is easy to see that the query representing a playlist from *Company* is a product query, with the playlist as the product concept it is covering. Generating such queries can be time consuming if done manually, which is the driving factor to improve the automatic generation of these queries.

As *Company* assures their customers that all playlists are safe, it is important that automatically generated queries can be easily checked for errors and if necessary be corrected by a music expert. Increasing comprehensibility of the query makes this task easier, which leads to the automation problem that occurs in the workflow of *Company*: given some input songs, generate: (1) a playlist that contains similar songs to the input, thus representing the product concept that covers the input; (2) a comprehensive database query.

#### 6.1 Formalizing the problem of the use case

Given a database and a subset of the database, find the shortest concept query that represents the product concept that covers the given subset, assuming that one exists. This problem is a PU-learning setting, as the input consists of positive and unlabeled data.

**Input** A database  $\mathcal{D}$  and a subset  $\mathcal{S}$  of the database ( $\mathcal{S} \in \mathcal{D}$ ) being part of a hidden product concept  $\mathcal{C}$  with  $\mathcal{F}$  all the songs covered by C

**Output/objective** Find concept query  $Q_C$  that represents product concept C such that

1. The theory describes the items covered by  $\ensuremath{\mathcal{C}}$  as good as possible

 $\operatorname{arg\,max}_{\mathcal{Q}_{\mathcal{C}}} f_1(\mathcal{Q}_{\mathcal{C}}(\mathcal{D}), \mathcal{F})$ with  $\mathcal{Q}_{\mathcal{C}}(\mathcal{D})$  the songe is

with  $\mathcal{Q}_{\mathcal{C}}(\mathcal{D})$  the songs in  $\mathcal{D}$  that are covered by  $\mathcal{Q}_{\mathcal{C}}$ 

2. The theory is as comprehensive as possible:  $\underset{\mathcal{Q}_{\mathcal{C}}}{\operatorname{rang\,min}} I(\mathcal{Q}_{\mathcal{C}})$ 

#### 6.2 Solving the problem with PCs

As the link between the problem setting and the use case is easy to see, we can apply PUTPUT to generate product queries.

Given a database  $\mathcal{D}$  and input songs  $\mathcal{S} \in \mathcal{D}$ , the flow is described as:

- 1. Learn a PC  $\mathcal{P}$  with S as training data using the Hidden Chow Liu Tree (Liu and Van den Broeck 2021) method available in the JUICE package (Dang et al. 2021).
- 2. Find the probability threshold t that identifies the highdensity region, which is represented as the set of target examples  $\mathcal{T}$ . This is done by using the elbow method to find threshold t such that with  $f(x) = |\{s|s \in \mathcal{D} \land p_{\mathcal{P}}(s) > x\}|$  and  $\epsilon = 10^{-5}$ :  $\frac{f(t+\epsilon)-f(t)}{f(t)-f(t-\epsilon)} < \frac{1}{4}$  and  $\frac{f(t+2*\epsilon)-f(t+\epsilon)}{f(t+\epsilon)-f(t)} > \frac{1}{4}$
- Apply PUTPUT to P with T as the target to get the resulting logical theory.

#### 7 evaluation

The method is empirically evaluated to answer the following research questions: (1) Which pruning method optimises the f1-score in relation to the target the best? (2) Does pruning the input nodes increase comprehensibility? (3) How does PUTPUT perform on the use case compared to the state of the art?

<sup>&</sup>lt;sup>1</sup>Real name is anonymized for blind review.

#### 7.1 Data

The evaluation of PUTPUT is performed on two datasets: a version of the MNIST (Deng 2012) dataset with binary pixels to allow for reproducability and a private dataset covering a real world problem provided by *Company*. The multivalued private dataset is binarized as described in Section 2.1.

**MNIST** A subset of binarized MNIST, with 250 examples for each digit, thus consisting of 2500 examples. To find the target examples used in PUTPUT, the elbow method as described in Section 6.2 was used.

**Music data by** *Company* Private data provided by *Company* consisting of 360.000 annotated songs and a set of product queries. From this data, 3 datasets where constructed. *Single product concept*: 5 known product concepts with their respective songs, e.g. Rock. *Disjunctive product concepts*: 10 combinations of 2 known concept queries in a disjunctive form, e.g. Rock or Easy Lounge. *Exclusive or product concepts*: 5 concept queries with an xor-structure, e.g. substyle=metal XOR feel=aqqressive.

The goal of these itemsets is to verify whether, given a small subset of the itemset as input, the itemset can be re-covered automatically.

**Setup** For each item of these 4 datasets, 10 subsets with a size of 10% of the target size were randomly selected as training data, with the full itemset as test data.

#### 7.2 Experiment 1: Comparing pruning methods

To answer research question 1, we evaluate the first step of PUTPUT on the MNIST dataset using the newly proposed threshold based pruning method and two methods mentioned in (Dang, Liu, and Van den Broeck 2022): top down probability pruning and pruning based on circuit flows. A PC is learned on each subset of the data using the Hidden Chow Liu Tree (Liu and Van den Broeck 2021) method available in the JUICE package (Dang et al. 2021). The f1-score used in this evaluation is in relation to the target examples.

The results in Table 1 show that pruning by circuit flows optimises the f1-score in relation to the target. The inclusion of the target data in the pruning process increases the recall more then it loses precision compared to pruning by top down probability. In the last column of the results, it is clear that pruning by circuit flows also decreases the circuit size the most, which we assume will also increase comprehensibility. Compared to the baseline, pruning by circuit flows almost prunes half the circuit. In the following experiments, pruning by circuit flows is used as pruning method in the first step of PUTPUT.

#### 7.3 Experiment 2: Effect of pruning input nodes

The input nodes of the circuit are pruned in the second step of PUTPUT to lower incomprehensibility. The evaluation of this step is performed on the MNIST data. Table 2 shows that pruning the input nodes increases comprehensibility significantly, whilst trading some recall for precision in the process. The assumption that decreasing the circuit size increases comprehensibility as well is confirmed.

**Example on MNIST** By applying PUTPUT on a PC learned on a subset of the MNIST data containing 25 examples representing 0's. The resulting logical theory is  $p_{12,22} = White \land p_{14,15} = Black \land p_{14,16} = Black \land (p_{8,15} = White \lor p_{8,17} = White) \land (p_{15,9} = White \lor p_{13,12} = Black)$ 

This theory only looks at seven of the 784 pixels to explain that the PC it is derived from will give an example a high probability to be classified as a zero. As this theory does not have perfect precision, false positives are described as well. Figure 3 shows a correctly covered zero and a falsely covered four, together with a visualisation of the theory.

# 7.4 Experiment 3: Comparing PUTPUT with a state of the art approach on the use case

The evaluation on the use case is performed on the private dataset provided by *Company*. As a baseline, we will compare with the concept learning algorithm that was recently presented by Goyal et al. (2022) for a setting similar to the one in this work, where they used PU-learning in the form of the Rocchio or likelihood approach to find reliable negatives, learned a decision tree on these negatives combined with the input examples and converted the decision tree into a logical theory through dt-queries or item-queries. To simplify the evaluation, we call this method PU+DT.

**Multiple theories** The dt-queries used in PU+DT generate multiple conjunctions, whilst the item-queries generate multiple CNF theories. As they have to be combined in disjunction, the dt-queries result in a DNF theory and the itemqueries in a disjunction of CNFs. In this last case, we simplify the theory by merging all variables of the same class in each clause into one variable, which transforms the disjunction of CNFs into a disjunction of conjunctions (DNF). Both types of query now result in a DNF. We can negate this DNF to get a CNF for which we can compute the incomprehensibility as described in Section 3.

**Results** Table 3 shows the results of the comparison between PUTPUT and PU+DT, with the f1-scores in relation to the examples covered by the given concept query. PUTPUT performs similar or better when comparing the f1-scores. When comparing the comprehensibility on the disjunctive dataset, it is clear that PUTPUT is significantly worse. The reason for this is the simplification made in the metric when having multiple queries. As PUTPUT always generates a single query, arguments can be made to prefer that query over a combination of 10 or more queries.

*Company* prefers high precision over high recall, as it makes it easier to fine-tune the query into a safe query. This makes Rocchio + dt-query not ideal for the use case, as it results in the worst precision. The tradeoff between precision and recall is dependent on the situation, which means that no method clearly outperforms another. If near perfect precision is not expected, PUTPUT gives a good combination of precision and recall as a single, comprehensive theory.

#### 8 Related work

Explainability can be tackled in different ways: (1) Limit the model to an interpretable model, possibly sacrificing accuracy (Murdoch et al. 2019); (2) Reduce the learned model to an interpretable model. For example by combining multiple decision trees into a single, interpretable and explainable tree (Yan et al. 2022) or compiling a bayesian network classifier into a logical decision function (Shih, Choi, and Darwiche 2018); (3) Generate interpretable models for a local part of the model. This is the approach followed by LIME and SHAP where linear models are generated around a point of interest (Ribeiro, Singh, and Guestrin 2016; Lundberg and Lee 2017); (4) Ask questions to the model to identify edge cases or adversarial examples. Such an approach allows a full investigation of the original model, but requires the user to formulate the relevant questions (Devos, Meert, and Davis 2020). In this work we opted for the second strategy as the domain expert is expected to sign of on the entire model before it can be deployed.

Finding a description of a given set of examples is a problem setting that occurs in the field of data mining. KRIMP (Vreeken, Leeuwen, and Siebes 2011) is based on pattern mining and the minimum description length (MDL) principle to find a code table that compresses the data, which is not applicable in our case, as converting this code table into a comprehensive logical theory is not a trivial task. Another approach based on itemset mining is Mistle (Jain et al. 2021), that learns and compresses a logical theory based on positive and negative input data. This is unlike the PUlearning setting used in this work. A last example of the use of pattern mining to find description is constraint-based querying to explore Bayesian networks (Babaki et al. 2015). In this work pattern mining is used to answer explorative queries, which are used to explain what the Bayesian network is representing.

Applying pruning functions on PCs to prune unimportant subcircuits and growing the leftover circuit can increase the capacity of the PC that is meaningfully used when generating probabilities (Dang, Liu, and Van den Broeck 2022). An earlier application of PCs in the field of explainable AI is their use to find explanations that have a high probability to be correct (Wang, Khosravi, and Van den Broeck 2021). Metrics to measure the uncertainty in applications on out of distribution data (Ventola et al. 2023) or fairness of the circuit to avoid discrimination (Selvam, Van den Broeck, and Choi 2023) are two other ways that provide the user with more information about the concepts the circuit has learned.

Automating the generation of playlists as is done in the use case is a recurrent research topic. Recent methods use information registered by wearable physiological sensors to measure the mood of the person (Ayata, Yaslan, and Kamasak 2018), use acoustic features of music extracted by digital signal processing (Elbir et al. 2018) or by examining the MIDI files (Chen and Chen 2005) or use information of the order in which songs are played by the user (Wang et al. 2020).

#### conclusions

This work addresses the challenge of explaining probabilistic circuits by deriving a comprehensible logical theory through pruning based on generative significance. The work's contributions are fourfold: it (1) proposes a new metric to measure comprehensibility; (2) introduces a new problem setting; (3) presents a method to tackle this challenge (PUTPUT) and (4) showcases its relevance by applying the method on a real world use case. The method's evaluation demonstrates its efficacy in generating a comprehensible logical theory that cover the high-density region of a probability distribution modelled by a PC, which provide an explanation for the model. Applied in a real-world context within the music industry, PUTPUT outperforms state of the art methods when exploring the performancecomprehensibility trade-off.

Method	<b>F1</b>			pr	ecisio	n	R	lecall		Circuit size		
No pruning (Baseline)										4542	$\pm$	257
Pruning by threshold (Min)	0.159	$\pm$	0.05	0.096	$\pm$	0.10	0.991	$\pm$	0.08	3893	$\pm$	385
Pruning by threshold (Mean)	0.496	$\pm$	0.17	0.582	$\pm$	0.28	0.557	$\pm$	0.20	3408	$\pm$	616
Pruning by threshold (Max)	0.449	$\pm$	0.19	0.491	$\pm$	0.29	0.584	$\pm$	0.22	3490	$\pm$	595
Pruning by top down probability	0.651	$\pm$	0.11	0.711	$\pm$	0.16	0.636	$\pm$	0.15	3306	$\pm$	378
Pruning by circuit flows	0.764	$\pm$	0.12	0.701	$\pm$	0.15	0.862	$\pm$	0.12	2595	$\pm$	<b>302</b>

Table 1: Results of experiment 1 on the MNIST dataset to determine which pruning method optimises the f1-score in relation to the target in the first step of PUTPUT.

	F1			Incomprehensibility			Precision			R		Circuit size			
After PUTPUT step 1	0.764	$\pm$	0.12	2650	- ±	873	0.701	$\pm$	0.15	0.862	$\pm$	0.12	2595	$\pm$	302
After PUTPUT step 2	0.771	$\pm$	0.11	55	$\pm$	103	0.74	$\pm$	0.13	0.812	±	0.12	391	$\pm$	102

Table 2: Results of experiment 2 on the MNIST dataset to determine if pruning input nodes increases comprehensibility of the logical circuit by decreasing the incomprehensibility measure.

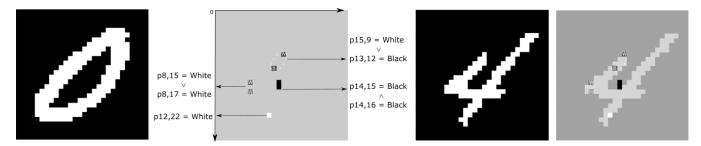


Figure 3: An example of the input, a visualisation of the logical theory, a false positive from the dataset and the proof that the false positive is a model of the theory

		F1		Incomprehensibility			Precision			F	# queries				
Single dataset						•								-	
Rocchio + dt-query	0.704	$\pm$	0.21	83	$\pm$	3	0.606	$\pm$	0.22	0.878	$\pm$	0.19	3	$\pm$	1
Likelihood + dt-query	0.632	$\pm$	0.23	101	$\pm$	12	0.993	$\pm$	0.02	0.507	$\pm$	0.26	10	$\pm$	7
Rocchio + item-query	0.702	$\pm$	0.23	97	$\pm$	8	0.994	$\pm$	0.01	0.589	$\pm$	0.26	3	$\pm$	1
Likelihood + item-query	0.545	$\pm$	0.28	131	$\pm$	33	0.996	$\pm$	0.01	0.427	$\pm$	0.28	10	$\pm$	$\overline{7}$
PUTPUT	0.726	$\pm$	0.19	71	$\pm$	86	0.894	$\pm$	0.11	0.671	$\pm$	0.25		1	
Disjunctive dataset															
Rocchio + dt-query	0.71	$\pm$	0.15	97	$\pm$	<b>14</b>	0.652	$\pm$	0.2	0.832	$\pm$	0.09	10	$\pm$	$\overline{7}$
Likelihood + dt-query	0.763	$\pm$	0.15	114	$\pm$	12	0.978	$\pm$	0.02	0.648	$\pm$	0.19	16	$\pm$	$\overline{7}$
Rocchio + item-query	0.767	$\pm$	0.11	135	$\pm$	36	0.994	$\pm$	0.01	0.638	$\pm$	0.15	9	$\pm$	$\overline{7}$
Likelihood + item-query	0.666	$\pm$	0.21	170	$\pm$	37	0.993	$\pm$	0.01	0.536	$\pm$	0.22	16	$\pm$	$\overline{7}$
PUTPUT	0.732	$\pm$	0.17	380	$\pm$	462	0.816	$\pm$	0.2	0.693	$\pm$	0.19		1	
XOR dataset															
Rocchio + dt-query	0.595	$\pm$	0.2	82	$\pm$	1	0.467	$\pm$	0.21	0.953	$\pm$	0.05	2	$\pm$	1
Likelihood + dt-query	0.59	$\pm$	0.1	99	$\pm$	10	0.935	$\pm$	0.1	0.439	$\pm$	0.11	11	$\pm$	5
Rocchio + item-query	0.483	$\pm$	0.14	94	$\pm$	6	0.638	$\pm$	0.34	0.518	$\pm$	0.13	2	$\pm$	1
Likelihood + item-query	0.469	$\pm$	0.1	137	$\pm$	26	0.994	$\pm$	0.02	0.313	$\pm$	0.09	11	$\pm$	5
PUTPUT	0.656	$\pm$	0.17	99	$\pm$	238	0.75	$\pm$	0.26	0.655	$\pm$	0.19		1	

Table 3: Results of experiment 3 on the private dataset provided by *Company* where PUTPUT is compared to the PU-learning + decision tree approach proposed by (Goyal et al. 2022).

#### References

Ayata, D.; Yaslan, Y.; and Kamasak, M. 2018. Emotion Based Music Recommendation System Using Wearable Physiological Sensors. *IEEE Transactions on Consumer Electronics*, PP: 1–1.

Babaki, B.; Guns, T.; Nijjsen, S.; and De Raedt, L. 2015. Constraint-Based Querying for Bayesian Network Exploration. ISBN 978-3-319-24464-8.

Barredo Arrieta, A.; Díaz-Rodríguez, N.; Del Ser, J.; Bennetot, A.; Tabik, S.; Barbado, A.; Garcia, S.; Gil-Lopez, S.; Molina, D.; Benjamins, R.; Chatila, R.; and Herrera, F. 2020. Explainable Artificial Intelligence (XAI): Concepts, taxonomies, opportunities and challenges toward responsible AI. *Information Fusion*, 58: 82–115.

Bekker, J.; and Davis, J. 2020. Learning from positive and unlabeled data: a survey. *Machine Learning*, 109: 1–42.

Chen, H.-C.; and Chen, A. 2005. A Music Recommendation System Based on Music and User Grouping. *Journal of Intelligent Information Systems*, 24: 113–132.

Choi, Y.; Vergari, A.; and den Broeck, G. V. 2020. Probabilistic Circuits: A Unifying Framework for Tractable Probabilistic Models.

Dang, M.; Khosravi, P.; Liang, Y.; Vergari, A.; and Van den Broeck, G. 2021. Juice: A Julia Package for Logic and Probabilistic Circuits. *Proceedings of the AAAI Conference on Artificial Intelligence*, 35(18): 16020–16023.

Dang, M.; Liu, A.; and Van den Broeck, G. 2022. Sparse Probabilistic Circuits via Pruning and Growing. In *Advances in Neural Information Processing Systems 35 (NeurIPS)*.

Deng, L. 2012. The mnist database of handwritten digit images for machine learning research. *IEEE Signal Processing Magazine*, 29(6): 141–142.

Devos, L.; Meert, W.; and Davis, J. 2020. Versatile Verification of Tree Ensembles. In *International Conference on Machine Learning*.

Elbir, A. M.; Çam, H. B.; Iyican, M. E.; Öztürk, B.; and Aydin, N. 2018. Music Genre Classification and Recommendation by Using Machine Learning Techniques. 2018 Innovations in Intelligent Systems and Applications Conference (ASYU), 1–5.

Goyal, K.; Meert, W.; Blockeel, H.; Van Wolputte, E.; Vanderstraeten, K.; Pijpops, W.; and Jaspers, K. 2022. Automatic Generation of Product Concepts from Positive Examples, with an Application to Music Streaming. Vanderstraten, Koen, Springer.

Jain, A.; Gautrais, C.; Kimmig, A.; and De Raedt, L. 2021. Learning CNF Theories Using MDL and Predicate Invention. 2599–2605.

Liu, A.; and Van den Broeck, G. 2021. Tractable Regularization of Probabilistic Circuits. In Ranzato, M.; Beygelzimer, A.; Dauphin, Y.; Liang, P.; and Vaughan, J. W., eds., *Advances in Neural Information Processing Systems*, volume 34, 3558–3570. Curran Associates, Inc.

Lundberg, S.; and Lee, S.-I. 2017. A Unified Approach to Interpreting Model Predictions.

Muggleton, S. H. 1987. Duce, An Oracle-based Approach to Constructive Induction. In *International Joint Conference on Artificial Intelligence*.

Murdoch, W.; Singh, C.; Kumbier, K.; Abbasi Asl, R.; and Yu, B. 2019. Definitions, methods, and applications in interpretable machine learning. *Proceedings of the National Academy of Sciences*, 116: 201900654.

Ribeiro, M.; Singh, S.; and Guestrin, C. 2016. "Why Should I Trust You?": Explaining the Predictions of Any Classifier. 1135–1144.

Selvam, N. R.; Van den Broeck, G.; and Choi, Y. 2023. Certifying Fairness of Probabilistic Circuits. In *Proceedings of the 37th AAAI Conference on Artificial Intelligence*.

Shih, A.; Choi, A.; and Darwiche, A. 2018. A Symbolic Approach to Explaining Bayesian Network Classifiers. 5103–5111.

Ventola, F.; Braun, S.; Yu, Z.; Mundt, M.; and Kersting, K. 2023. Probabilistic Circuits That Know What They Don't Know.

Vreeken, J.; Leeuwen, M.; and Siebes, A. 2011. KRIMP: Mining itemsets that compress. *Data Min. Knowl. Discov.*, 23: 169–214.

Wang, D.; Zhang, X.; Yu, D.; Xu, G.; and Deng, S. 2020. CAME: Content- and Context-Aware Music Embedding for Recommendation. *IEEE Transactions on Neural Networks and Learning Systems*, PP: 1–14.

Wang, E.; Khosravi, P.; and Van den Broeck, G. 2021. Probabilistic Sufficient Explanations. arXiv:2105.10118.

Yan, S.; Natarajan, S.; Joshi, S.; Khardon, R.; and Tadepalli, P. 2022. Explainable Models via Compression of Tree Ensembles. arXiv:2206.07904.

#### A Proofs

Lemma: All models of a logical circuit constructed from a probabilistic circuit with nonzero weights are the samples that have a positive probability in the psdd We can proof this using the definitions of the logical circuit and PC.

Given probabilistic circuit  $\mathcal{P}$ , logical circuit  $\mathcal{L} = LC(\mathcal{P})$ and a random sample **x**.

As the definitions for probability and logical output of an input node are similar, it is clear that  $p_n(\mathbf{x}) = 1 \Leftrightarrow o_n(\mathbf{x}) = \top$  if n is an input node.

If *n* is a sum node, the probability is given by:

$$p_{n}(\mathbf{x}) = \sum_{c \in C(n)} \theta_{c|n} \cdot p_{c}(\mathbf{x})$$
  

$$\Leftrightarrow \sum_{c \in \phi_{n}} \theta_{c|n} \cdot p_{c}(\mathbf{x}) + \sum_{c \in C(n) \setminus \phi_{n}} \theta_{c|n} \cdot p_{c}(\mathbf{x})$$
  
with  $\phi_{n} = \{u|u \in C(n) \land p_{u}(\mathbf{x}) > 0\}$ 

$$\Leftrightarrow \sum_{c \in \phi_n} \theta_{c|n} \cdot p_c(\mathbf{x}) + 0$$

We can do the same with the output of the *OR*-node in the logical circuit:

$$o_n(\mathbf{x}) = \bigvee_{c \in C(n)} o_c(\mathbf{x})$$
  

$$\Leftrightarrow \bigvee_{c \in \psi_n} o_c(\mathbf{x}) \lor \bigvee_{c \in C(n) \setminus \psi_n} o_c(\mathbf{x})$$
  
with  $\psi_n = \{u | u \in C(n) \land o_u(\mathbf{x}) = \top\}$   

$$\Leftrightarrow \bigvee_{c \in \psi_n} o_c(\mathbf{x}) \lor \bot$$

If  $\phi_n = \psi_n$  (proven later), we get the following cases:

$$\begin{split} \phi_n &= \psi_n = \emptyset \Rightarrow p_n(\mathbf{x}) = 0 \text{ and } o_n(\mathbf{x}) = \bot \\ \phi_n &= \psi_n \neq \emptyset \Rightarrow p_n(\mathbf{x}) = \sum_{c \in \phi_n} \theta_{c|n} \cdot p_c(\mathbf{x}) > 0 \\ \text{and } o_n(\mathbf{x}) &= \bigvee_{c \in \psi_n} o_c(\mathbf{x}) = \top \end{split}$$

If n is a product node, the probability is given by:

$$p_n(\mathbf{x}) = \prod_{c \in C(n)} p_c(\mathbf{x})$$
  

$$\Leftrightarrow \prod_{c \in \phi_n} p_c(\mathbf{x}) \cdot \prod_{c \in C(n) \setminus \phi_n} p_c(\mathbf{x})$$
  
with  $\phi_n = \{u | u \in C(n) \land p_u(\mathbf{x}) > 0\}$ 

We can do the same with the output of the *AND*-node in the logical circuit:

$$o_n(\mathbf{x}) = \bigwedge_{c \in C(n)} o_c(\mathbf{x})$$
$$\Leftrightarrow \bigwedge_{c \in \psi_n} o_c(\mathbf{x}) \land \bigwedge_{c \in C(n) \setminus \psi_n} o_c(\mathbf{x})$$

with 
$$\psi_n = \{ u | u \in C(n) \land o_u(\mathbf{x}) = \top \}$$

$$\Leftrightarrow \top \land \bigwedge_{c \in C(n) \setminus \psi_n} o_c(\mathbf{x})$$

If  $\phi_n = \psi_n$  (proven later), we get the following cases:

$$\phi_n = \psi_n = \emptyset \Rightarrow p_n(\mathbf{x}) = \prod_{c \in C(n) \setminus \phi_n} p_c(\mathbf{x}) > 0$$
  
and  $o_n(\mathbf{x}) = \bigwedge_{c \in C(n) \setminus \psi_n} o_c(\mathbf{x}) = \top$   
 $\phi_n = \psi_n \neq \emptyset \Rightarrow p_n(\mathbf{x}) = 0$   
and  $o_n(\mathbf{x}) = \bot$ 

The only thing needed is to prove that  $\phi_n = \psi_n$ : If *n* is a literal node:  $p_n(\mathbf{x}) = 1 \Leftrightarrow o_n(\mathbf{x}) = \top$  and  $p_n(\mathbf{x}) = 0 \Leftrightarrow o_n(\mathbf{x}) = \bot$ , which proves the lemma. For this proof, literals are noted as  $n_0$ , which indicates it is a leaf node. The index indicates how many inner nodes are maximally needed to reach a literal node.

 $n_1$  is an inner node with children of depth 0, which means that all children are literals. As for all children holds that  $p_0(\mathbf{x}) = 1 \Leftrightarrow o_0(\mathbf{x}) = \top$ , it is trivial that  $\phi_1 = \psi_1$  and that the lemma holds for all nodes  $n_1$ .  $n_2$  is an inner node with children of depth 1 and 0. As for all children is proven that the lemma holds, it is trivial that  $\phi_2 = \psi_2$  and that the lemma holds for all nodes  $n_2$ .

As all children of node  $n_x$  have depth i < x, it is trivial to proof that  $\phi_x = \psi_x$ .

### **B** Algorithms

Algorithm 1: Pruning input nodes to increase comprehensibility

#### **Require:**

- Pruned probabilistic circuit  $\mathcal{P}_p$
- Target  $\mathcal{T}$
- Database  $\mathcal{D}$

**Ensure:** Probabilistic circuit  $\mathcal{P}_f$  with pruned input nodes **Method** lower bound  $lb=f1(\{x \mid x \in \mathcal{D} \land p_{\mathcal{D}_i}(x) > 0\}, \mathcal{T}\}$ 

revious\_size= 0, current\_size= 
$$|\mathcal{P}_p|$$
  
 $\mathcal{P}_i = |\mathcal{P}_p|$   
while current\_size ! =previous\_size do  
previous\_size=current\_size  
for input node  $n$  in  $\mathcal{P}_i$  do  
for parent  $z$  of  $n$  do  
 $\mathcal{P}_{z,n} = prune(\mathcal{P}_i, z, n)$   
if  $f1(\{x \mid x \in \mathcal{D} \land p_{\mathcal{P}_{z,n}}(x) > 0\}, \mathcal{T}\} > lb$   
then  
 $\mathcal{P}_i = \mathcal{P}_{z,n}$   
end if  
end for  
 $\mathcal{P}_f = \mathcal{P}_i$   
current\_size=  $|\mathcal{P}_i|$ 

end while

# C Hardware

All experiments were run on a machine with a NVIDIA GeForce RTX 3050 Laptop GPU, an AMD Ryzen 7 4800H CPU and 16GB RAM.