Lightweight High-Speed Photography Built on Coded Exposure and Implicit Neural Representation of Videos

Zhihong Zhang 1 · Runzhao Yang 1 · Jinli Suo 1,2,3 · Yuxiao Cheng 1 · Qionghai Dai 1,2

Received: date / Accepted: date

Abstract The compact cameras recording high-speed scenes with high resolution are highly demanded, but the required high bandwidth often leads to bulky, heavy systems, which limits their applications on low-capacity platforms. Adopting a coded exposure setup to encode a frame sequence into a blurry snapshot and retrieve the latent sharp video afterward can serve as a lightweight solution. However, restoring motion from blur is quite challenging due to the high ill-posedness of motion blur decomposition, intrinsic ambiguity in motion direction, and diverse motions in natural videos. In this work, by leveraging classical coded exposure imaging technique and emerging implicit neural representation for videos, we tactfully embed the motion direction cues into the blurry image during the imaging process and develop a novel self-recursive neural network to sequentially retrieve the latent video sequence from the blurry image utilizing the embedded motion direction cues. To validate the effectiveness and efficiency of the proposed framework, we conduct extensive experiments on

Zhihong Zhang zhangzh19@mails.tsinghua.edu.cn

Runzhao Yang yangrz20@mails.tsinghua.edu.cn

Jinli Suo jlsuo@tsinghua.edu.cn

Yuxiao Cheng cyx22@mails.tsinghua.edu.cn

Qionghai Dai qhdai@tsinghua.edu.cn benchmark datasets and real-captured blurry images. The results demonstrate that our proposed framework significantly outperforms existing methods in quality and flexibility. The code for our work is available at https://github.com/zhihongz/BDINR

Keywords Blur decomposition \cdot Coded exposure photography \cdot Implicit neural representation \cdot Computational imaging

1 Introduction

Mobile platforms equipped with compact high-speed cameras are of wide applications. On the one hand, with the rapid development of the Internet, it has been a popularity for people to record their daily lives by taking photos or videos and share them with others on social media. Although current smartphones and digital cameras have shown excellent imaging quality in most scenarios, they struggle to capture the details of fast-moving objects and suffer from blur artifacts due to the limited frame rate (Rozumnyi et al., 2021; Li et al., 2022b). This problem becomes even severe in low-light conditions where a longer exposure duration is required to accumulate enough photons for a better signal-to-noise ratio (SNR) (Li et al., 2022a; Sanghvi et al., 2022). On the other hand, acquiring high-quality videos at high speed is also one of the significant demands of photography in industry, agriculture, military, and other fields. The lightweight design applicable for low-capacity platforms is especially important, and holds great potential in a wide range of applications, such as vision navigation of self-driving cars, robots, and drones. Similar to the smartphones, limited load capacity and computing resources impose big challenges

 $^{^{1}}$ Department of Automation, Tsinghua University, Beijing, 100084, China.

 $^{^2}$ Institute for Brain and Cognitive Sciences, Tsinghua University, Beijing, 100084, China

³ Shanghai Artificial Intelligence Laboratory, Shanghai, 200030, China.

on the imaging technologies, and are calling for large efforts in this direction even after decades of studies.

To improve the ability of imaging systems to capture transient moments, a vast body of work in imaging sensors, computer vision, computational photography, and related fields have come up in the last few decades. From the hardware perspective, it has come to a bottleneck to improve the overall throughput of digital cameras due to the limited on-chip memory and readout speed of imaging sensors. This constraint leads to an intrinsic trade-off between the spatial resolution and temporal resolution for video acquisition. Fortunately, the flourishing development of computer vision and deep learning in recent years has shed new light on circumventing this trade-off by exploring data-driven prior of natural images in post-processing algorithms.

On the algorithm side, various lines of works including motion deblurring, video interpolation, and blur decomposition have been proposed to remove the blur artifacts or recover the motion dynamics from the images or videos captured by low-speed cameras. Specifically, motion deblurring aims to remove the blur artifacts and restore the sharp details in the blurry video, but it doesn't improve the frame rate of the video after processing (Zhang et al., 2022; Rota et al., 2023). By contrast, video interpolation takes low-frame-rate videos as input and generates their high-frame-rate counterparts via temporal interpolation (Parihar et al., 2022; Dong et al., 2023). Since most low-frame-rate videos have some degree of blur that cannot be eliminated with simple inter-frame interpolation, video interpolation algorithms typically require additional designs to improve the sharpness of the output video (Zuckerman et al., 2020).

Blur decomposition is another line of algorithms focusing on reversing single blurry images to sharp dynamic video clips thus improving the overall frame rate of the processed video (Jin et al., 2018; Purohit et al., 2019; Argaw et al., 2021; Li et al., 2022b; Zhong et al., 2022). Compared with motion deblurring or video interpolation, it's more complicated and attracts much less attention. The challenge mainly lies in two aspects. On the one hand, extracting video sequences from single blurry images is an ill-posed problem, and the illposedness is much higher than that of image deblurring or video interpolation. On the other hand, motionblurred images are formed by the accumulation of instant frames during the exposure of the sensor. The accumulation operation destroys the temporal order of the instant frames, and this chronological uncertainty will further cause motion direction ambiguity problem in blur decomposition (Jin et al., 2018; Purohit et al., 2019). It is worth noting that, the motion direction ambiguity is independent for different objects in the blurry image, which means there exist multiple combinations of different objects' possible motion directions in the solution space. This makes the complexity of blur decomposition exponentially expand as the number of dynamic objects increases. A detailed analysis of this issue is presented in Sec. 3.1

To cope with these issues, some works simplify the blur decomposition problem with extra assumptions about the number and motion types of the animated objects (Rozumnyi et al., 2021; Li et al., 2022b). These assumptions narrow down the solution space thus making the problem easier to solve, but they also limit corresponding methods' applications and performance in practical scenarios. Other approaches rely on additional information like manually annotated motion guidance (Zhong et al., 2022) or event sequences from event cameras (Pan et al., 2019; Lin et al., 2020) as supplementary clues to finish the video extraction task, but such information may be inaccessible in conventional cases.

Bearing the limitations of pure hardware-based and algorithm-based approaches in mind, we propose a novel computational photography based blur decomposition framework by jointly designing the imaging system and the post-processing algorithm as shown in Fig. 1. Specifically, on the imaging side, we conduct a comprehensive analysis of the blur formation process of different imaging paradigms and figure out their relationship with the motion ambiguity issue in the blur decomposition problem. We find that the classical coded exposure photography technique not only facilitates information preservation in motion-blurred images, but also has potential in implicitly embedding the motion direction cues into the captured coded blurry image to cope with the motion ambiguity challenge. On the algorithm side, inspired by recent advances in implicit neural representation (INR), we propose to represent the latent sharp video sequence encoded in the coded blurry image with a learnable video INR and incorporate it into a selfrecursive neural network to sequentially extract the latent frames by exploiting the embedded motion direction cues. Benefiting from the efficient representation ability of video INR, the designed network encompasses notable properties such as small size, superior blur decomposition performance, and exceptional flexibility in practical applications.

In a nutshell, we propose a novel blur decomposition framework by combining coded exposure photography and a video INR based self-recursive neural network. The main contributions of this work can be summarized as follows:

- We delve into the motion direction ambiguity issue in blur decomposition problem and propose to in-




Fig. 1 The overall schematic and demo results of the proposed blur decomposition framework. On the imaging side, coded exposure photography is employed to embed motion direction cues into the captured coded blurry image. It also facilitates the information preservation of the blurry image across all frequencies. On the algorithm side, a video INR based self-recursive blur decomposition network (BDINR) is developed to extract the latent video sequence collapsed in the coded blurry image by exploiting the embedded motion direction cues.

troduce coded exposure photography technique for implicit motion direction embedding to deal with this issue.

- We develop a video INR based self-recursive neural network to sequentially decompose the latent sharp video sequence from a single coded blurry image by exploiting the embedded motion direction cues. The network features small size, superior performance, and high flexibility.
- We conduct comprehensive experiments on both simulated data and real data to validate the effectiveness and efficiency of the proposed framework. The results demonstrate that the proposed framework significantly outperforms existing approaches.

2 Related Work

In this section, we firstly review the learning-based approaches for blur decomposition and outline the open challenges in this field. Then, we provide a brief overview of coded exposure photography and video INR, along with their recent applications relevant to this research.

2.1 Blur Decomposition

Blur decomposition is an emerging but promising field aiming to extract a video sequence from a single motionblurred image. As mentioned above, the difficulty mainly lies in the high ill-posedness and motion direction ambiguity caused by the accumulation of instant frames during the exposure. with the aid of the powerful representation ability of deep neural networks (DNNs), some learning-based algorithms have been proposed to solve the blur decomposition problem in recent years (Jin et al., 2018; Purohit et al., 2019; Argaw et al., 2021; Zhong et al., 2022; Pan et al., 2019).

In 2018, Jin et al. initially formulated the problem of blur decomposition and gave a comprehensive analysis on the ambiguity of temporal ordering and motion directions which makes the problem challenging (Jin et al., 2018). They also designed the first learning-based method and introduced a temporal-order invariant loss as the regularizer to sequentially extract pairs of frames to generate a video from a single motion-blurred image. Later, Purohit et al. proposed a two-stage deep convolutional architecture for blur decomposition (Purohit et al., 2019). They firstly trained a recurrent video autoencoder in a self-supervised manner to learn motion representation from sharp videos. Then they replaced the video encoder with a blurred image encoder, and optimized the newly formed auto-encoder for video extraction from a blurry image. Argaw et al. also adapted an encoder-decoder structure but introduced the spatial transformer as basic modules in their end-to-end blur decomposition network (Argaw et al., 2021). They further delicately designed their loss functions and introduced extra regularizers with complementary properties to stabilize the training.

It is worth noting that, even though these methods could attain plausible results in some simple cases by incorporating deep neural networks with delicate handcrafted regularizers, none of them substantially address

the ambiguity challenges, and theoretically, they cannot distinguish the forward and backward motions. To circumvent this issue, some works attempted to explicitly introduce additional information on motion directions and achieved superior performance to previous methods. For example, Pan et al. proposed an Event-Based Double Integral (EDI) model for restoring high-framerate videos from a single blurry image (Pan et al., 2019). The model utilizes additional event data from an event camera to provide motion direction clues and outperforms prior methods. Nevertheless, its implementation suffers from increased system bulk and cost. Zhong et al. proposed to introduce supplementary motion guidance to assist the blur decomposition and designed a unified framework that supported various interfaces for motion guidance input (Zhong et al., 2022). However, in practical scenarios, it's difficult even impossible to manually record the motion directions of all the moving objects when taking pictures or artificially recognize the motion directions from a single blurry image afterward.

In summary, as early attempts to solve the blur decomposition problem, existing methods generally circumvent the fundamental issues of high ill-posedness and motion direction ambiguity by designing sophisticated regularizers or introducing additional motion clues. These strategies greatly limit their applications in practice and are prone to fail in cases with multiple objects or complicated motions. In this work, by revisiting the classical coded exposure imaging technique, we tactfully embed the motion direction cues into the blurry images themselves during the imaging process. Cooperated with a specially designed blur decomposition network, the proposed method effectively puts a step forward for improving blur decomposition's performance in practical applications.

2.2 Coded Exposure Photography

Coded exposure photography is a representative computational photography technique originally proposed by Raskar et al. (Raskar et al., 2006) to facilitate motion deblurring (Agrawal et al., 2009; McCloskey, 2010; Harshavardhan et al., 2013; Zhang et al., 2023b). Unlike conventional photography where the camera's shutter remains open throughout the entire exposure duration, the coded exposure technique intermittently opens and closes the camera's shutter based on a predetermined binary sequence during the exposure period. In this manner, we can tailor the blur kernel of motion-blurred images to have no zero points and relatively flat magnitude across the whole frequency spectrum,

which thus preserves information from all the frequencies in the coded blurry image. By contrast, images of moving targets taken under conventional exposure will result in box blur, which has a sinc-function form frequency spectrum. This kind of blur behaves like a low-pass filter and has periodic zero points in the frequency domain causing information loss at corresponding frequency points. Existing works related to coded exposure photography mainly focus on optimizing encoding sequences or designing corresponding algorithms to improve the performance of motion deblurring (Agrawal and Raskar, 2009; Agrawal and Xu, 2009; Jeon et al., 2015, 2017; Cui et al., 2021).

It is worth noting that there is another line of works called pixel-wise coded exposure, which is also known as coded aperture compressive temporal imaging (CACTI) or snapshot compressive imaging (SCI) (Hitomi et al., 2011; Llull et al., 2013; Liu et al., 2014; Deng et al., 2021; Zhang et al., 2021). Different from the aforementioned coded exposure photography which flutters the camera shutter globally during an exposure, the pixel-wise exposure technique enables pixel-level exposure control and can be used for recovering video sequences from blurry images, similar to blur decomposition. However, pixel-wise coded exposure imaging generally requires an additional spatial light modulator and corresponding relay optics, which increase the complexity and cost of the system. Moreover, on account of the strict demand for pixel-level alignment, it's also sensitive to external disturbance and requires tedious calibration before data acquisition. In contrast, the global coded exposure can be directly realized using any commercial camera that supports IEEE DCAM Trigger Mode 5 (Agrawal and Xu, 2009; Jeon et al., 2015; McCloskey et al., 2012). It doesn't require fussy calibration and is robust to diverse environmental conditions in practical application.

In this study, we present an in-depth analysis of the relation between the blurry image formation process and the motion direction ambiguity issue under different exposure conditions (see Sec. 3.1). The analysis demonstrates that employing the cost-efficient and easy-to-implement conventional coded exposure technique (i.e. flutter shutter) can effectively embed the motion direction cues into the coded blurry image, thus providing implicit motion guidance to facilitate the task of blur decomposition.

2.3 Implicit Neural Representation for Videos

Implicit neural representation (INR) provides a novel approach for parameterizing various signals including images, videos, 3D scenes, etc. (Mildenhall et al., 2020;

Chen et al., 2021; Karras et al., 2021; Yang et al., 2022). The fundamental concept behind INR is to model a signal as a function that can be approximated using a neural network. This neural network implicitly encodes the signal's values in its architecture and parameters during training/fitting, and these values can be retrieved through corresponding coordinates afterward. According to the universal approximation theorem of neural networks, an INR implemented with Multi-Layer Perceptron (MLP) is capable of fitting highly intricate functions by utilizing an adequate number of parameters (Pinkus, 1999).

Neural representation for videos is a special line of INR-based approaches focusing on parameterizing videos with neural networks. Currently, image-wise video INR has become dominant in this field (Chen et al., 2021; Li et al., 2022c; Chen et al., 2023). Chen et al. proposed the first image-wise video INR approach called NeRV and demonstrated its applications in video compression and video denoising (Chen et al., 2021). Implemented with an MLP + ConvNets architecture, NeRV takes frame indexes as input and directly outputs corresponding video frames. Compared with conventional pixel-wise representation methods that map pixel coordinates to corresponding RGB values, NeRV shows significant advantages in sampling speed and representation quality. Later, Li et al. proposed E-NeRV by upgrading NeRV's redundant network structure and disentangling the spatial-temporal context in the imagewise INR (Li et al., 2022c). ENeRV significantly expedites NeRV and achieves an 8× faster convergence speed. Most recently, Chen et al. further proposed HNeRV by optimizing NeRV's network architecture with a novel HNeRV block and substituting learnable and content-adaptive frame index embeddings for previous fixed and content-agnostic ones used in NeRV and ENeRV (Chen et al., 2023). Compared with NeRV and ENeRV, HNeRV demonstrates superior performance on both reconstruction quality and convergence speed.

As a novel and efficient scheme for visual signal representation, INR has also been utilized in developing innovative algorithms to address video-related computer vision challenges. For example, Shangguan et al. introduced INR into the problem of temporal video interpolation and proposed a new learning-based algorithm named CURE (Shangguan et al., 2022). Similarly, taking advantage of INR's continuous representation ability, Chen et al. showed video INR's application in continuous space-time super-resolution and significantly outperformed prior approaches (Chen et al., 2022). Mai et al. designed a motion-adjustable video INR by mapping the temporal index of a video frame to the phase-shift information of the frame's Fourier-

based position encoding. By manipulating the phase shift, the proposed method can realize motion magnification, motion smoothing, and video interpolation (Mai and Liu, 2022).

In this work, we incorporate an image-based video INR into a new blur decomposition network called BD-INR to implicitly represent the latent sharp video hidden behind the corresponding blurry image. BDINR conditions the video INR on the physical blurring model and introduces a self-recursive architecture to model the inter-frame correlation among the video frames. By training BDINR with blurry image and corresponding sharp video pairs, it endows the embedded video INR with the ability to learn a prior across multiple videos.

3 The Proposed Method

To deal with the challenges of high ill-posedness and motion direction ambiguity, we present a novel blur decomposition framework by incorporating coded exposure photography and implicit neural representation. Specifically, on the imaging side, we take advantage of coded exposure photography's superior information-preservation ability and further employ it as an efficient tool for motion direction embedding. On the algorithm side, we represent the latent video sequence encoded in the coded blurry image with a video INR and develop a novel self-recursive neural network to sequentially retrieve the latent frames with the aid of data-driven prior and embedded motion direction cues.

3.1 Coded Exposure based Motion Direction Embedding

Mathematical formulation. The imaging process of digital cameras can be physically modeled as the integration of scene radiance on the sensor during an exposure elapse, and generally long-exposure photography of a dynamic scene will result in a blurry image. In coded exposure photography with a binary coding pattern, the entire exposure duration is divided into several isometric segments, and each segment corresponds to a bit in the encoding sequence that controls the flutter's open/close state. Specifically, '1' triggers the open state with scene radiance accumulated on the sensor, while '0' triggers the close state blocking the incoming light. Mathematically, the formation of blurry measurement in coded exposure photography can be formulated as

$$\mathbf{B} = \int_{t=0}^{T} \mathbf{I}(t)\mathbf{c}(t)dt, \tag{1}$$

6 Zhihong Zhang¹ et al.

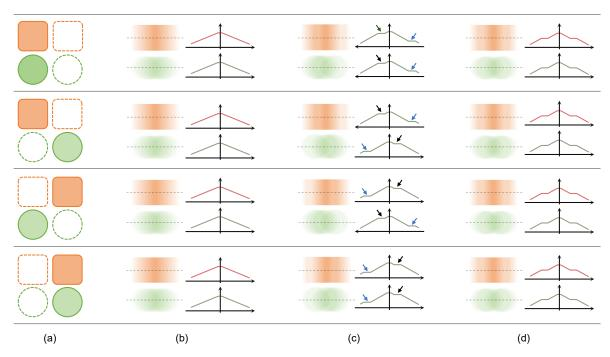


Fig. 2 Motion ambiguity in blur decomposition and motion direction embedding via coded exposure. In this toy example, we use two horizontally translating objects, i.e., the orange cube and the green ball, for a demonstration. (a) shows four possible motion scenarios of these two objects. They translate from current positions to the dashed boxes/circles for the same distance. (b), (c), and (d) show the resulting blurry images captured under conventional exposure ('11111'), coded exposure with an asymmetric encoding sequence ('11101'), and coded exposure with a symmetric encoding sequence ('11011'), respectively. The center-line intensity profiles of the blurry images are also plotted on their right side. (c) demonstrates that employing coded exposure with an asymmetric encoding sequence will result in asymmetric blurry profiles, from which the moving direction can be retrieved (i.e. from the black arrow towards the blue arrow). Conversely, the other two cases shown in (b) and (d) will result in the same blurry images for different combinations of motion directions, thus causing the motion direction ambiguity issue in blur decomposition.

where **B** denotes the coded blurry snapshot, T is the total exposure duration, $\mathbf{I}(t)$ and $\mathbf{c}(t)$ are the scene intensity and shutter's trigger signal at time t, respectively. Note that, for concision and clarity, we omit the camera's response function and post-processing steps like digital gain and gamma transformation, which can be calibrated and compensated beforehand in practical applications. Eq. (1) can be further discretized into

$$\mathbf{B} = \sum_{n=1}^{N} \mathbf{I}[n] * \mathbf{c}[n], \tag{2}$$

where N represents the length of the exposure encoding sequence, i.e. the number of brief exposure segments.

Motion direction embedding. To depict the underlying principles of motion ambiguity in blur decomposition and embedding of motion direction via coded exposure, we illustrate a simple toy example in Fig. 2. This toy example demonstrates two objects (an orange cube and a green ball) shifting horizontally from current positions to the dashed boxes/circles for the same distance, forming four types of motion combinations as shown in column (a). Under conventional exposure

shown in column (b), four acquired blurry images and their center-line intensity profiles plotted on the right are exactly the same. In other words, given the captured blurry image, it is impossible to determine the actual motion directions of these two objects, which is referred to as motion ambiguity in blur decomposition. In real scenarios involving more dynamic objects and complex motion trajectories, the motion ambiguity aggravates and thus the blur decomposition task gets more challenging.

However, by introducing coded exposure imaging with specially designed encoding sequences, this issue can be subtly mitigated. Recalling that coded exposure turns the smearing blur into fringes i.e., discontinuous blur profile (please refer to the right parts of column (c) and (d)), with the intensity variation along the profile corresponding to the coding sequence. Therefore, when a symmetric encoding sequence ('11011') is used (column (d)), the resulting blurry images are still the same for these four cases, but for an asymmetric encoding sequence ('11101') as shown in column (c), things turn around — the intensity profiles become asymmetric accordingly and thus the blurry images for four different

motions are distinguishable. In this case, the asymmetrically located '0's in the encoding sequence act like a unique 'timestamp', which together with the 'milestone', i.e. the asymmetrical discontinuous blur profile, can help retrieve the motion directions successfully.

Based on above analysis, we select the coded-exposure encoding sequence according to the following criteria:

- The encoding sequence should be asymmetric, so that it can achieve the motion direction embedding function to eliminate the motion ambiguity in blur decomposition.
- The frequency spectrum of the encoding sequence should have a relatively large minimum value and a relatively small variance to enhance the preservation of information across different frequencies in the coded blurred image (Raskar et al., 2006).

In practice, we firstly employ Raskar's method (Raskar et al., 2006) to find several encoding sequence candidates with good spectrum properties, and then choose an asymmetric one from them. A detailed investigation into the influence of the encoding sequence on final blur decomposition performance is presented in Sec. 4.6.

3.2 Video INR based Self-recursive Blur Decomposition

To efficiently utilize the motion direction cues embedded in the coded blurry images, we develop a novel video INR empowered self-recursive blur decomposition network named BDINR. Generally, conventional video INR approaches directly map spatial-temporal coordinates to pixel values of latent frames. However, it can be challenging or even impossible to learn such a video INR merely from the given blurry image in light of the highly ill-posed nature of the blur decomposition problem. Therefore, we disentangle the temporal and spatial context information with the temporal embedding module (TEM) and the spatial embedding module (SEM) in BDINR and further develop a learnable image-based video INR module (INRV) to introduce data-driven prior for mitigating the ill-posedness through supervised training.

The overall flowchart of BDINR is illustrated in Fig. 3. As shown in the figure, TEM takes as input the frame order index and corresponding exposure-modulation sequence, encoded as frequency position encoding, to generate the temporal context embedding. Similarly, SEM takes the coded blurry image as input to generate the spatial context embedding. Finally, INRV fuses these temporal and spatial context embeddings to retrieve the corresponding latent video sequence in a self-

recursive manner. The detailed design of each part is depicted in Fig. 4 and described below.

TEM and SEM. Prior to TEM, we employ the frequency position encoding strategy to map the frame index into a high-dimensional embedding space, which enhances the network's capacity in fitting data with high-frequency variations(Tancik et al., 2020; Mildenhall et al., 2020; Li et al., 2022c). Meanwhile, we also incorporate the binary exposure code into the phase of the position encoding, which helps to identify the occurrence of the corresponding frame in the coded blurry image. Mathematically, the position encoding function $\gamma(\cdot)$ can be formulated as

$$\gamma(\mathbf{t}_{i}, \mathbf{c}_{i}) = \left[\sin(b^{0}\pi \mathbf{t}_{i} + \widehat{\mathbf{c}}_{i}\pi), \cos(b^{0}\pi \mathbf{t}_{i} + \widehat{\mathbf{c}}_{i}\pi), \dots, \\ \sin(b^{l-1}\pi \mathbf{t}_{i} + \widehat{\mathbf{c}}_{i}\pi), \cos(b^{l-1}\pi \mathbf{t}_{i} + \widehat{\mathbf{c}}_{i}\pi) \right], \quad (3)$$

$$\widehat{\mathbf{c}}_{i} = 1 - \mathbf{c}_{i}, \quad (4)$$

where \mathbf{t}_i and \mathbf{c}_i denote the normalized frame index and the binary code corresponding to the i_{th} latent frame, respectively. b and l are two hyper-parameters, which are empirically set to 1.25 and 80 in our experiments.

TEM is implemented with a two-layer perceptron, fusing the frequency position encoding of the frame index to efficiently model the temporal correlation. During video extraction, the temporal context embedding generated by TEM helps to provide temporal information for locating the desired latent frame in the INRV. Moreover, it also serves as an index to retrieve the motion direction cues hidden in the blurry image.

SEM is composed of a convolutional layer and three residual blocks, embedding the discrete input coded blurry image into a continuous spatial feature space. The embedded feature serves as an informative spatial context reference for the latent frames encoded by the INRV. In this manner, SEM not only reduces the INRV's representation difficulty but also enables the INRV to learn a prior through supervised training from massive pairs of blurry images and the ground-truth latent video.

INRV module and self-recursive strategy. We represent the latent video sequence underlying the coded blurry image with an image-based video INR due to its powerful representation ability of continuous signals. The video INR module (INRV) is implemented with an encoder-decoder architecture. The encoder firstly takes the spatial context embedding as input and further maps it into a deeper high-dimensional feature space. Then it will be fused with the temporal embedding through a simple linear transformation to combine the spatial-temporal information and eliminate the motion ambiguity. The fused embedding serves as a unique

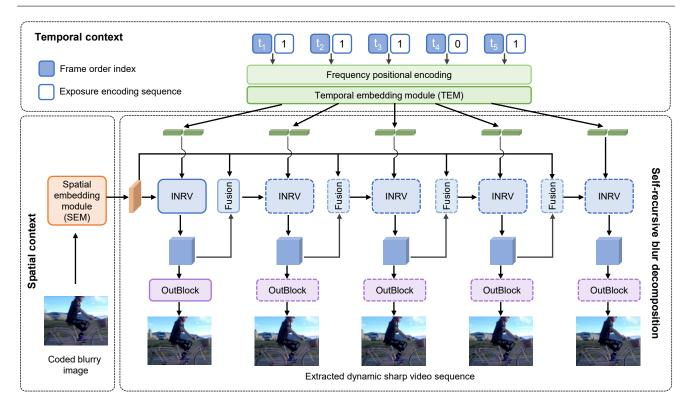


Fig. 3 The overall flowchart of the proposed video INR based self-recursive blur decomposition network (BDINR). The temporal embedding module (TEM) fuses the frame order index and corresponding exposure-encoding sequence to generate the temporal context embedding. The spatial embedding module (SEM) maps the coded blurry image into a continuous feature space to serve as the spatial context embedding. These embeddings are then input to the video INR module (INRV) for latent frame extraction in a self-recursive manner.

index and will finally be input to the decoder for the retrieval of the corresponding latent frame.

To make adequate use of the temporal correlation among the latent video frames and reduce the model size, we further employ a self-recursive strategy during the frame extraction process. Specifically, starting from the second frame, we fuse the spatial context embedding generated from the coded blurry image with the output feature of the previous extracted frame to serve as a new spatial context embedding. In this manner, the retrieval of each frame can receive additional guidance from its previous frames. Note that, in Fig. 3, we unfold the frame extraction process into multiple steps for clear demonstration, but there is essentially only one set of modules including INRV, Fusion, and OutBlock.

Moreover, unlike conventional video INR approaches that fit specific signals with network parameters and form a one-to-one mapping, our proposed BDINR efficiently exploits the powerful representation ability of deep networks and the redundancy of natural images to learn a one-to-more mapping video INR conditioned on the physical model of coded exposure photography. In this sense, the learned video INR can be regarded as a meta-video dictionary, from which specific video

sequences can be retrieved with the coded blurry image and corresponding exposure encoding sequence as indexes.

Loss function. We incorporate a supervised blur decomposition loss and an unsupervised reblur loss to optimize the BDINR. The blur decomposition loss penalizes large deviation of the extracted latent video sequence from the ground truth and comprises three terms, including Charbonnier loss (Charbonnier et al., 1994), SSIM loss, and edge loss defined as

$$\mathcal{L}_{char} = \frac{1}{P} \sum_{n=1}^{N} \sqrt{\|\hat{\mathbf{I}}_n - \mathbf{I}_n\|^2 + \epsilon^2},$$
 (5)

$$\mathcal{L}_{ssim} = \frac{1}{P} \sum_{n=1}^{N} \left(1 - \mathcal{F}_{ssim}(\hat{\mathbf{I}}_n, \mathbf{I}_n) \right), \tag{6}$$

$$\mathcal{L}_{edge} = \frac{1}{P} \sum_{n=1}^{N} \sqrt{\|\Delta \hat{\mathbf{I}}_n - \Delta \mathbf{I}_n\|^2 + \epsilon^2},$$
 (7)

where $\hat{\mathbf{I}}_n$ and \mathbf{I}_n are the n_{th} retrieved sharp frame and corresponding ground truth; P and N respectively denote the number of pixels and frames in the latent video; ϵ is a small constant set to 10^{-3} ; $\mathcal{F}_{ssim}(\cdot)$ and

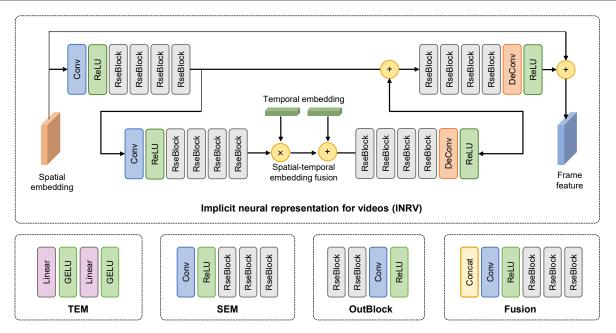


Fig. 4 The specific network structure of different modules involved in BDINR. INRV comprises a two-level encoder-decoder architecture to fuse the spatial and temporal embeddings. TEM is implemented with a two-layer perceptron. SEM and the rest of the modules are mainly composed of convolutional layers and residual blocks.

 Δ represent the function for SSIM calculation and the Laplacian operator. The final blur decomposition loss is calculated as the weighted summation of the above three components:

$$\mathcal{L}_{bd} = \alpha_1 \mathcal{L}_{char} + \alpha_2 \mathcal{L}_{ssim} + \alpha_3 \mathcal{L}_{edge}, \tag{8}$$

where α_1 , α_2 , and α_3 are empirically set to 1.0, 0.05, and 0.05, respectively.

We additionally introduce an unsupervised reblur loss (Chen et al., 2018; Nah et al., 2021; Zhang et al., 2023a) to guarantee the consistency between the extracted video sequence and corresponding coded blurry input

$$\mathcal{L}_{reblur} = \sum_{n=1}^{N} \hat{\mathbf{I}}_n * \mathbf{c}_n - \mathbf{B}, \tag{9}$$

where **c** and **B** denote the exposure encoding sequence and the coded blurry input. The final loss is defined as $\mathcal{L} = \gamma_1 \mathcal{L}_{bd} + \gamma_2 \mathcal{L}_{reblur}$ with the hyper-parameters γ_1 , and γ_2 empirically being set to 1.0 and 0.2, respectively.

4 Experiments and Discussions

4.1 Dataset, Implementation details, and Metrics

Dataset. We employ the widely used high-framerate video dataset GoPro (Nah et al., 2017) in our experiments. GoPro is captured using a GOPRO4 Hero

Black camera at 240 frames per second (FPS). It comprises 33 videos, consisting of approximately 35,000 frames in total. Two-thirds of the videos are used for training and the rest for testing. To evaluate the model's generalization ability, we additionally introduce the WAIC TSR dataset (Zuckerman et al., 2020) which contains 25 videos of very complex fast dynamic scenes for performance evaluation.

Implementation details. We implement the proposed network with PyTorch (Paszke et al., 2019) and utilize Adan optimizer (Xie et al., 2023) with $\beta_1 = 0.98$, $\beta_2 = 0.92$, and $\beta_3 = 0.99$ for parameter updating. The learning rate is initialized to 5×10^{-4} and then gradually decayed to 1×10^{-6} using the cosine annealing strategy (Loshchilov and Hutter, 2017) after two rounds of warmup.

In the training phase, a sliding window method is employed to sample consecutive frames from the video sequences. Unless otherwise stated, the length of the sliding window is set to 8. In addition, we normalize the coded blurry images to [0,1] and add Gaussian noise with standard deviation uniformly sampled from [0,0.01] to improve the trained model's robustness to noise in practical applications. We randomly crop the video clips in each sample to 256×256 pixels and employ random flipping and rotation as data augmentation tricks. The model is trained for 500 epochs with a batch size of 8. All experiments are conducted on a

10 Zhihong Zhang¹ et al.

workstation equipped with an AMD EPYC 7H12 CPU and an NVIDIA GeForce RTX 3090 GPU.

Metrics. To assess the performance of different algorithms, we adopt the peak-signal-to-noise ratio (PSNR), structural similarity index measure (SSIM) (Wang et al., 2004), and learned perceptual image patch similarity (LPIPS) (Zhang et al., 2018) as evaluation metrics. For PSNR and SSIM, higher scores indicate better reconstruction quality, while for LPIPS, lower is better. Additionally, we also provide the model size and the number of multiply-accumulate operations (MACs) to measure the efficiency of models.

4.2 Baseline Algorithms for Performance Comparison

The problem of blur decomposition is a recently emerging challenge with limited available open-source algorithms. To quantitatively demonstrate the advantageous performance of our framework, we compare against the leading methods proposed by Jin et al. (2018), Shedligeri et al. (2021), and Zhong et al. (2022) ¹. Considering that our framework can also be directly applied to blurry videos without modification in a frame-wise manner, we further incorporate two blurry video interpolation algorithms (Jin et al., 2019; Shen et al., 2020) for performance comparison. Note that these interpolation methods take as input multiple adjacent blurry frames to recover a sharp video sequence with a higher frame rate. Therefore, they suffer from much less motion ambiguity and lower ill-posedness. Below is a concise summary of the five baseline methods.

- Jin et al. (2018): The first learning-based blur decomposition method, which trains four separate sub-networks to progressively reconstruct the middle frame and the rest symmetric frames. Requiring to firstly recover the middle frame to serve as a reference for subsequent steps, it can only decompose blurry superimposition of videos comprising an odd number of frames.
- Shedligeri et al. (2021): This method introduces a unified framework for recovering compressive videos from both coded aperture compressive temporal imaging and coded exposure imaging. Since it is originally designed to deal with grey-scale images, we extend it to RGB input by increasing corresponding network channels in the evaluation.
- **Animation from Blur** (Zhong et al., 2022): This method introduces motion guidance to facilitate the

blur decomposition task and designs a unified framework supporting various input interfaces for motion guidance. For a fair comparison, we select the interface implemented with a motion prediction network, which could directly generate plausible motion guidance from a blurry measurement without additional motion annotation.

- Slow Motion (Jin et al., 2019): Targeting to generate a sharp slow-motion video from a low-frame-rate blurry input, this algorithm consists of two main components: the DeblurNet estimating sharp keyframes, and the InterpNet predicting intermediate frames. By recursively calling the InterpNet, we up-convert the frame rate of the blurry test videos eight times to realize an equivalent performance comparison with our method.
- BIN (Shen et al., 2020): This algorithm also focuses on synthesizing high-frame-rate sharp videos from their low-frame-rate blurry counterparts. It incorporates a pyramid module for sharp intermediate frame estimation and an inter-pyramid recurrent module to exploit the temporal relationship. In the evaluation, we also recursively utilize this algorithm to achieve an 8× frame rate enhancement.

To ensure a fair comparison, we retrain all the methods except for Jin et al. (2018) on the training set of GoPro. For Jin et al. (2018), we directly use the pretrained weights on GoPro provided by the authors. During the evaluation, we use the sliding window strategy to select successive frames from every video in the GoPro test set and WAIC TSR dataset to generate the test samples. The length of the sliding window is set to 7 for Jin et al. (2018) as it can only reconstruct videos with an odd number of frames. For other methods, the length of the sliding window is set to 8. Conforming to the physical process of coded exposure photography, there is no overlap between adjacent sliding windows.

4.3 Results on synthetic Data.

We summarize the numerical results of the simulation experiments on GoPro and WAIC TSR datasets in Table 1. In summary, the proposed method achieves the best performance and outperforms the second-ranked method by a large margin on both datasets in terms of all three metrics. Meanwhile, apart from our method, another method Jin et al. (2018) employing the coded exposure technique also achieves relatively good performance, highlighting the intrinsic advantage of coded exposure photography for the blur decomposition problem. The model size and number of MACs for the different algorithms is also listed in Table 1 and shown

 $^{^1\,}$ Methods without open-source codes (Purohit et al., 2019; Zhang et al., 2020; Argaw et al., 2021) are not included in the comparison

Table 1 Quantitative performance comparison with the baseline blur composition and blurry video interpolation algorithms on GoPro and WAIC TSR datasets. MACs are calculated on 256×256 image patches. Bold and <u>underline</u> highlight the best and second-best scores, respectively.

		Jin et al. Jin et al. (2018)	Shedligeri et al. Shedligeri et al. (2021)	Animation from Blur (Zhong et al., 2022)	Slow Motion (Jin et al., 2019)	BIN (Shen et al., 2020)	BDINR (Ours)
GoPro	PSNR (dB) SSIM LPIPS	$26.35 \\ 0.8169 \\ \underline{0.1426}$	26.94 0.8367 0.1940	24.25 0.7785 0.2804	26.20 0.8064 0.2685	25.52 0.8082 0.1953	30.64 0.9155 0.1202
WAIC TSR	PSNR (dB) SSIM LPIPS	$26.47 \\ 0.8468 \\ 0.1762$	26.93 0.8503 <u>0.1708</u>	25.83 0.8361 0.2374	$\begin{array}{r} \underline{27.89} \\ \underline{0.8615} \\ 0.2001 \end{array}$	26.82 0.8525 0.1738	28.46 0.8845 0.1378
Model info.	Param. # (M) MACs (G)	18.21 211.31	8.60 52.26	32.50 224.09	0.85 48.83	1.14 261.80	3.70 242.66

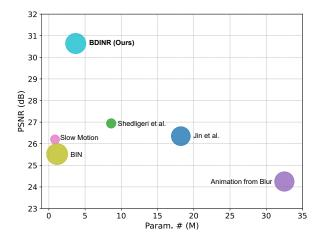


Fig. 5 Params-PSNR-MACs comparation with the comparative methods on GoPro. The size of the bubbles represents the MACs index.

in Fig. 5 for an intuitive comparison. It can be found that BDINR features a lightweight architecture with only 3.7M parameters benefiting from its self-recursive strategy. Although BDINR has no obvious advantage in terms of MACs compared to other methods, it has a particular strength in random access to latent images thanks to the INR-based latent video representation. This feature allows BDINR to retrieve only the desired images rather than all of them to realize a flexible trade-off between the computational burden and the decomposition ratio in practical applications. A detailed discussion of the random access capability is presented in Sec. 4.6.

We further demonstrate some results from BDINR and the competing methods for qualitative comparison in Fig. 6 and Fig. 7. As depicted in the figures, the proposed method successfully restores the details in the latent video frames while maintaining their correct ordering information. On the contrary, the other blur decomposition methods (Jin et al., 2018; Shedligeri et al., 2021; Zhong et al., 2022) either suffer from ob-

vious blur artifacts or have difficulty figuring out the correct order among the retrieved video frames due to the ambiguity of the motion. These issues become even more severe in scenarios with complex object motions, as shown in Fig. 7. In contrast, the temporal superresolution methods (Jin et al., 2019; Shen et al., 2020) face less challenge in retrieving the ordering information because they take multiple adjacent frames as input to mitigate the motion ambiguity. However, they still exhibit strong artifacts in the dynamic regions of the output videos.

4.4 Data Capture and Results on Real Data

Prototype system. We build a prototype system of coded exposure photography to validate the effectiveness of the proposed method in practical settings. Generally, coded exposure photography can be directly realized using a camera that supports IEEE DCAM Trigger Mode 5. But here for high compatibility with most commercial cameras, we implement the system by introducing an extra external shutter synchronized by a microcontroller. As shown in Fig. 8, the system comprises a conventional RGB camera (FLIR Blackfly S BFS-U3-50S5C), a micro-controller (Arduino Nano), and a liquid crystal optical shutter (Thorlabs LCC1620). During acquisition, the micro-controller generates assigned binary voltage signals to control the open/close state of the optical shutter by changing the orientation of the liquid crystal molecules. Meanwhile, the micro-controller also synchronizes the camera with the shutter through a trigger signal.

Real-data results. We capture some coded blurry snapshots with the built prototype system and utilize the pre-trained BDINR to extract the corresponding latent sharp video sequences. Here we examine the output of two kinds of typical blurs—caused by camera shake and object motion, with diverse forms of deterioration

Zhihong Zhang 1 et al.




Fig. 6 Qualitative comparison of BDINR with the baseline blur composition (Jin et al., 2018; Shedligeri et al., 2021; Zhong et al., 2022) and blurry video interpolation (Jin et al., 2019; Shen et al., 2020) methods on GoPro. Note that blurry video interpolation methods take multiple adjacent frames as inputs, but we only demonstrate one of these frames here, similarly hereinafter. Please refer to the supplementary videos for a better visual perception of the temporal variation in the decomposed sequences.




Fig. 7 Qualitative comparison of BDINR with the comparative blur composition (Jin et al., 2018; Shedligeri et al., 2021; Zhong et al., 2022) and blurry video interpolation methods (Jin et al., 2019; Shen et al., 2020) on WAIC TSR. Please check out the supplementary videos for a better visual perception of the temporal variation in the blur decomposition results.



Fig. 8 The prototype system for coded exposure photography. A controllable liquid crystal optical shutter is mounted in front of the camera lens and synchronized with the RGB sensor to realize exposure encoding.

and even extensive spatial variation. The results are demonstrated in Fig. 9, which show that our proposed method can successfully retrieve the individual frames in the correct temporal arrangement in both cases, and can encompass a broad range of blurs.

4.5 Ablation Studies

We conduct several ablation experiments to highlight the contributions of the key designs involved in the proposed framework.

Table 2 Ablation study on the coded exposure photography and BDINR's architecture design. CE, Sr, and TEM refer to coded exposure paradigm, self-recursive strategy, and temporal embedding module, respectively. In each case, the network is retrained from scratch on GoPro training set until convergence and then evaluated on GoPro test set and WAIC TSR dataset in terms of PSNR (dB)/SSIM.

Variants	GoPro	WAIC TSR	Average
BDINR w/o CE BDINR w/o Sr BDINR w/o TEM	26.12/0.8366 30.10/0.9045 30.45/0.9125	27.19/0.8634 28.00/0.8745 28.38/0.8819	26.66/0.8500 29.05/0.8895 29.42/0.8972
BDINR (full)	30.64/0.9155	29.32/0.8805	29.98/0.8980

Coded exposure photography. One of the main contributions of this work lies in introducing the coded exposure imaging technique for implicit embedding of the motion direction, targeting for tackling the motion direction ambiguity in blur decomposition. To demonstrate the advantage of this paradigm, we conduct an ablation study by removing the coded exposure strategy and retraining the network with the same settings as before. As can be seen from the first row and the last row in Table. 2, coded exposure photography prominently boosts the blur decomposition performance by 3.32 dB in PSNR and 0.0480 in SSIM, which proves the effectiveness of coded exposure technique in eliminating the motion ambiguity.

Network architecture of BDINR. Two key modules in the proposed blur decomposition algorithm are the self-recursive video INR module (INRV) and the incorporated temporal embedding module (TEM). The former sequentially extracts the latent sharp video frames from the coded blurry image, while the later efficiently models the temporal correlation and exploits cues of the embedded motion direction. We quantitatively validate the contributions of the self-recursive strategy and TEM by separately removing them from BDINR (i.e., BDINR w/o Sr and BDINR w/o TEM) and retraining the network from scratch on GoPro training set. The evaluation is performed on both GoPro test set and WAIC TSR dataset, and the results are summarized in Table. 2. As shown in the table, the self-recursive strategy and the TEM module significantly promote the PSNR of BDINR by 0.93 dB and 0.56 dB, respectively.

Loss Function. We quantitatively measure the contribution of each term in the loss function by iteratively adding each component and retraining the network from scratch. The performance is evaluated on GoPro and summarized in Table 3. As shown in the table, introducing the SSIM loss and the Reblur loss significantly boost PSNR by 1.33 dB and 0.38 dB, respectively. The edge loss just improves the PSNR and SSIM marginally, but helps to improve the sharpness of the reconstructed videos visually.

Table 3 Ablation study on the loss function design. In each case, the network is retrained from scratch on GoPro training set until convergence and then evaluated on GoPro test set.

Blur de	ecomposit	tion loss	Reblur loss	PSNR / SSIM		
\mathcal{L}_{char}	\mathcal{L}_{ssim}	\mathcal{L}_{edge}	Testal loss			
√				28.89 / 0.8849		
\checkmark	\checkmark			30.22 / 0.9078		
\checkmark	\checkmark	\checkmark		30.26 / 0.9091		
\checkmark	\checkmark	\checkmark	\checkmark	30.64 / 0.9155		

4.6 Discussions and Analysis

This subsection firstly investigates the influence of coded-exposure sequences on the performance of the proposed blur decomposition framework and then highlights BD-INR's flexibility in latent frame random access. Afterward, we summary the limitations and prospects of the current implementation.

Encoding sequences of coded exposure. The length and duty ratio of the temporal encoding sequence are two key hyper-parameters in the implementation of

Coded blurry image Blur decomposition result

Fig. 9 Blur decomposition results of the proposed framework on real-captured coded blurry images. The upper row and the lower row demonstrate the blur decomposition results of different types of blurry images degraded by camera shake and object motion, respectively.

Table 4 The influence of the length and duty ratio of the coded-exposure sequence on BINR's performance. In each case, the network is retrained from scratch on GoPro training set until convergence and then evaluated on GoPro test set.

Performance	Length of sequence (# of bits)					Duty ratio				
1 criormanec	4	6	8	10	12	3/8	4/8	5/8	6/8	7/8
PSNR (dB)	34.60	30.98	30.64	25.72	25.21	26.02	27.17	30.64	30.24	30.25
SSIM	0.9615	0.9196	0.9155	0.8090	0.7898	0.8338	0.8481	0.9155	0.9062	0.9082
LPIPS	0.0527	0.1028	0.1202	0.2197	0.2575	0.1817	0.1785	0.1202	0.1325	0.1273

coded exposure photography. We conduct a series of experiments to investigate their influences on BDINR's performance and present the results in Table. 4.

Assuming each bit in the encoding sequence corresponds to a constant duration during image acquisition, a longer encoding sequence will result in a longer exposure period. In this process, more scenario information will be embedded into the captured coded blurry snapshot, and the blur decomposition network needs to extract more sharp frames during the post-processing accordingly. Briefly speaking, a longer encoding sequence indicates a higher compression ratio and a heavier burden for the blur decomposition algorithm. The results are consistent with the intuition, as shown in Table. 4, from which one can see that as the encoding length increases, the performance of BDINR drops consistently. Furthermore, when the information entropy of the coded blurry image surpasses the maximum representation capacity of the video INR module incorporated in BD-INR, the blur decomposition performance will suffer from a significant decline.

The duty ratio of the encoding sequence is defined as the proportion of '1's in the encoding sequence, which physically determines the light throughput of the coded exposure imaging system and tightly correlates with the signal-to-noise ratio (SNR) of the coded measurement. The results in Table. 4 display two trends: (i) BDINR's performance decreases rapidly as the duty ratio drops below $\frac{5}{8}$ for 8-bit exposure encoding sequences; (ii) a greater duty ratio may also cause a minor decrease in performance due to excessive information coupling.

Latent frame random access. BDINR provides high flexibility in the random access of latent frames during inference, owing to its flexible video representation with INR and efficient temporal modeling by the TEM module. Specifically, if a BDINR model is trained for an 8-frame extraction task but we only require specific frames during inference, we can input the corresponding frame indexes, such as [0,2,4,6], rather than extracting all eight frames. In cases where only one frame is required, BDINR can effectively serve as a motion deblurring algorithm. We demonstrate some motion deblurring examples in Fig. 10 by retrieving only



Fig. 10 Motion deblurring examples with BDINR. Benefiting from the random access ability, BDINR can be regarded as a motion deblurring algorithm by extracting only the middle frame during inference. The deblurring performance in terms of PSNR (dB) / SSIM is labelled on the bottom-right corner of the deblurred images.

the middle frame with BDINR. This feature provides a strategic balance between the decomposition ratio and computational cost. It should be noted that the self-recursive mode of BDINR requires adjacent frame information during both training and inference, so the latent frame random access is only compatible with the BDINR architecture but not utilizing the self-recursive strategy.

Limitations and prospects. The proposed framework primarily focuses on blur decomposition of single blurry images. Therefore, slight temporal inconsistency might exist between the sharp images decomposed from adjacent blurry measurements when applied to blurry videos. Currently, this issue can be alleviated by averaging the transitional frames in the output video to facilitate smooth switching. Extending the proposed method to blurry video temporal super-resolution by exploiting the inter-frame correlation is also a feasible and promising solution for future work. Other prospective research directions for future work include co-optimizing the exposure encoding sequence with the blur decomposition network in an end-to-end manner to achieve an integrated performance promotion, and exploring the use of coded illumination instead of coded exposure to realize more accurate multi-level exposure control in special applications such as microscopy.

Besides, we will build a low-cost high-speed coded shutter and further trim the model to reduce the computing resources, and deploy it as an add-on to the commercial vision platforms such as smartphone cameras.

5 Conclusion

We revisit the coded exposure photography to achieve lightweight high-speed photography at high resolution and low bandwidth, via developing a novel blur decomposition framework incorporating the forward imaging model of coded exposure and implicit neural representation of natural videos. The framework tactfully tackles the challenge of motion direction ambiguity by implicitly embedding the motion direction cues into the coded blurry image during data acquisition. It also incorporates a learnable video INR empowered self-recursive neural network to exploit the embedded cues indicating motion direction for high-quality sharp video sequence retrieval.

Though the framework is proposed for blur decomposition of single blurry images, it can also be flexibly extended to blurry video temporal super-resolution and motion deblurring without any modification or retraining. Compared with existing blur decomposition approaches, the proposed framework has advantages in low system complexity, small model size, and high application flexibility. We believe that it will open a promising avenue for low-bandwidth, low-cost, high-speed imaging and shed new light on applications of mobile vision systems, including video surveillance, video assistant referee, auto-driving, inspection, etc.

Supplementary Information

The supplementary material contains two videos that demonstrate the blur decomposition results of the proposed framework and its comparison with the competing methods.

Acknowledgment

This work was supported by the Ministry of Science and Technology of the People's Republic of China [grant number 2020AAA0108202] and the National Natural Science Foundation of China [grant numbers 61931012, 62088102].

Data Availability

The datasets generated during and/or analysed during the current study are available from the corresponding author on reasonable request.

Conflict of Interest

The authors have no relevant financial or non-financial interests to disclose.

References

- Agrawal A, Raskar R (2009) Optimal single image capture for motion deblurring. In: 2009 IEEE Conference on Computer Vision and Pattern Recognition (CVPR), IEEE, pp 2560–2567
- Agrawal A, Xu Y (2009) Coded exposure deblurring: Optimized codes for PSF estimation and invertibility. In: 2009 IEEE Conference on Computer Vision and Pattern Recognition (CVPR), IEEE, pp 2066–2073
- Agrawal A, Xu Y, Raskar R (2009) Invertible motion blur in video. In: ACM SIGGRAPH 2009 papers, ACM, pp 1–8
- Argaw DM, Kim J, Rameau F, Zhang C, Kweon IS (2021) Restoration of video frames from a single blurred image with motion understanding. In: 2021 IEEE/CVF Conference on Computer Vision and Pattern Recognition Workshops (CVPRW), pp 701–710
- Charbonnier P, Blanc-Feraud L, Aubert G, Barlaud M (1994) Two deterministic half-quadratic regularization algorithms for computed imaging. In: 1994 IEEE International Conference on Image Processing (ICIP), IEEE Comput. Soc. Press, vol 2, pp 168–172

- Chen H, Gu J, Gallo O, Liu MY, Veeraraghavan A, Kautz J (2018) Reblur2Deblur: Deblurring videos via self-supervised learning. In: 2018 IEEE International Conference on Computational Photography (ICCP), IEEE, pp 1–9
- Chen H, He B, Wang H, Ren Y, Lim SN, Shrivastava A (2021) NeRV: Neural representations for videos. In: Advances in Neural Information Processing Systems, vol 34, pp 21557–21568
- Chen H, Gwilliam M, Lim SN, Shrivastava A (2023) HNeRV: A hybrid neural representation for videos. In: 2023 IEEE/CVF Conference on Computer Vision and Pattern Recognition (CVPR)
- Chen Z, Chen Y, Liu J, Xu X, Goel V, Wang Z, Shi H, Wang X (2022) VideoINR: Learning video implicit neural representation for continuous space-time super-resolution. In: 2022 IEEE/CVF Conference on Computer Vision and Pattern Recognition (CVPR), pp 2047–2057
- Cui G, Ye X, Zhao J, Zhu L, Chen Y, Zhang Y (2021) An effective coded exposure photography framework using optimal fluttering pattern generation. Optics and Lasers in Engineering 139:106489
- Deng C, Zhang Y, Mao Y, Fan J, Suo J, Zhang Z, Dai Q (2021) Sinusoidal sampling enhanced compressive camera for high speed imaging. IEEE Transactions on Pattern Analysis and Machine Intelligence 43(4):1380–1393
- Dong J, Ota K, Dong M (2023) Video frame interpolation: A comprehensive survey. ACM Transactions on Multimedia Computing, Communications, and Applications 19(2s):1–31
- Harshavardhan S, Gupta S, Venkatesh KS (2013) Flutter shutter based motion deblurring in complex scenes. In: 2013 Annual IEEE India Conference (INDICON), IEEE, pp 1–6
- Hitomi Y, Gu J, Gupta M, Mitsunaga T, Nayar SK (2011) Video from a single coded exposure photograph using a learned over-complete dictionary. In: 2011 International Conference on Computer Vision, IEEE, pp 287–294
- Jeon HG, Lee JY, Han Y, Kim SJ, Kweon IS (2015) Complementary sets of shutter sequences for motion deblurring. In: 2015 IEEE International Conference on Computer Vision (ICCV), IEEE, pp 3541–3549
- Jeon HG, Lee JY, Han Y, Kim SJ, Kweon IS (2017) Generating fluttering patterns with low autocorrelation for coded exposure imaging. International Journal of Computer Vision 123(2):269–286
- Jin M, Meishvili G, Favaro P (2018) Learning to extract a video sequence from a single motion-blurred image. In: 2018 IEEE/CVF Conference on Computer Vision and Pattern Recognition (CVPR), pp 6334–6342

Jin M, Hu Z, Favaro P (2019) Learning to extract flawless slow motion from blurry videos. In: 2019 IEEE/CVF Conference on Computer Vision and Pattern Recognition (CVPR), IEEE, pp 8104–8113

- Karras T, Aittala M, Laine S, Härkönen E, Hellsten J, Lehtinen J, Aila T (2021) Alias-free generative adversarial networks. In: Advances in Neural Information Processing Systems, vol 34, pp 852–863
- Li C, Guo C, Han L, Jiang J, Cheng MM, Gu J, Loy CC (2022a) Low-light image and video enhancement using deep learning: A survey. IEEE Transactions on Pattern Analysis and Machine Intelligence 44(12):9396–9416, DOI 10.1109/TPAMI.2021. 3126387
- Li D, Bian L, Zhang J (2022b) High-speed large-scale imaging using frame decomposition from intrinsic multiplexing of motion. IEEE Journal of Selected Topics in Signal Processing 16(4):700-712
- Li Z, Wang M, Pi H, Xu K, Mei J, Liu Y (2022c) E-NeRV: Expedite neural video representation with disentangled spatial-temporal context. In: Computer Vision – ECCV 2022, Springer Nature Switzerland, pp 267–284
- Lin S, Zhang J, Pan J, Jiang Z, Zou D, Wang Y, Chen J, Ren J (2020) Learning event-driven video deblurring and interpolation. In: Computer Vision ECCV 2020, Springer International Publishing, pp 695–710
- Liu D, Gu J, Hitomi Y, Gupta M, Mitsunaga T, Nayar SK (2014) Efficient space-time sampling with pixel-wise coded exposure for high-speed imaging. IEEE Transactions on Pattern Analysis and Machine Intelligence 36(2):248–260
- Llull P, Liao X, Yuan X, Yang J, Kittle D, Carin L, Sapiro G, Brady DJ (2013) Coded aperture compressive temporal imaging. Optics Express 21(9):10526– 10545
- Loshchilov I, Hutter F (2017) SGDR: Stochastic gradient descent with warm restarts. In: 2017 International Conference on Learning Representations (ICLR), p 1
- Mai L, Liu F (2022) Motion-adjustable neural implicit video representation. In: 2022 IEEE/CVF Conference on Computer Vision and Pattern Recognition (CVPR), pp 10738–10747
- McCloskey S (2010) Velocity-dependent shutter sequences for motion deblurring. In: Computer Vision ECCV 2010, Springer, pp 309–322
- McCloskey S, Ding Y, Yu J (2012) Design and estimation of coded exposure point spread functions. IEEE Transactions on Pattern Analysis and Machine Intelligence 34(10):2071–2077
- Mildenhall B, Srinivasan PP, Tancik M, Barron JT, Ramamoorthi R, Ng R (2020) NeRF: Representing

- scenes as neural radiance fields for view synthesis. In: Computer vision – ECCV 2020, Springer International Publishing, pp 405–421
- Nah S, Kim TH, Lee KM (2017) Deep multi-scale convolutional neural network for dynamic scene deblurring. In: 2017 IEEE Conference on Computer Vision and Pattern Recognition (CVPR), IEEE, pp 257–265
- Nah S, Son S, Lee J, Lee KM (2021) Clean images are hard to reblur: Exploiting the ill-posed inverse task for dynamic scene deblurring. In: 2021 International Conference on Learning Representations (ICLR)
- Pan L, Scheerlinck C, Yu X, Hartley R, Liu M, Dai Y (2019) Bringing a blurry frame alive at high framerate with an event camera. In: 2019 IEEE/CVF Conference on Computer Vision and Pattern Recognition (CVPR), pp 6820–6829
- Parihar AS, Varshney D, Pandya K, Aggarwal A (2022) A comprehensive survey on video frame interpolation techniques. The Visual Computer 38(1):295–319
- Paszke A, Gross S, Massa F, Lerer A, Bradbury J,
 Chanan G, Killeen T, Lin Z, Gimelshein N, Antiga L, Desmaison A, Kopf A, Yang E, DeVito Z, Raison M, Tejani A, Chilamkurthy S, Steiner B, Fang L, Bai J, Chintala S (2019) PyTorch: An imperative style, high-performance deep learning library. In: Advances in Neural Information Processing Systems, vol 32, Curran Associates, Inc., pp 8024–8035
- Pinkus A (1999) Approximation theory of the MLP model in neural networks. Acta numerica 8:143–195
- Purohit K, Shah A, Rajagopalan AN (2019) Bringing alive blurred moments. In: 2019 IEEE/CVF Conference on Computer Vision and Pattern Recognition (CVPR), pp 6830–6839
- Raskar R, Agrawal A, Tumblin J (2006) Coded exposure photography: motion deblurring using fluttered shutter. ACM Transactions on Graphics 25(3):795–804
- Rota C, Buzzelli M, Bianco S, Schettini R (2023) Video restoration based on deep learning: a comprehensive survey. Artificial Intelligence Review 56(6):5317–5364
- Rozumnyi D, Oswald MR, Ferrari V, Matas J, Pollefeys M (2021) DeFMO: Deblurring and shape recovery of fast moving objects. In: 2021 IEEE/CVF Conference on Computer Vision and Pattern Recognition (CVPR), pp 3456–3465
- Sanghvi Y, Gnanasambandam A, Mao Z, Chan SH (2022) Photon-limited blind deconvolution using unsupervised iterative kernel estimation. IEEE Transactions on Computational Imaging 8:1051–1062
- Shangguan W, Sun Y, Gan W, Kamilov US (2022) Learning cross-video neural representations for highquality frame interpolation. In: Computer Vision –

- ECCV 2022, Springer Nature Switzerland, pp 511–528
- Shedligeri P, S A, Mitra K (2021) A unified framework for compressive video recovery from coded exposure techniques. In: 2021 IEEE Winter Conference on Applications of Computer Vision (WACV), IEEE, pp 1599–1608
- Shen W, Bao W, Zhai G, Chen L, Min X, Gao Z (2020) Blurry video frame interpolation. In: 2020 IEEE/CVF Conference on Computer Vision and Pattern Recognition (CVPR), pp 5114–5123
- Tancik M, Srinivasan P, Mildenhall B, Fridovich-Keil S, Raghavan N, Singhal U, Ramamoorthi R, Barron J, Ng R (2020) Fourier features let networks learn high frequency functions in low dimensional domains. In: Advances in Neural Information Processing Systems, Curran Associates, Inc., vol 33, pp 7537–7547
- Wang Z, Bovik A, Sheikh H, Simoncelli E (2004) Image quality assessment: From error visibility to structural similarity. IEEE Transactions on Image Processing 13(4):600–612
- Xie X, Zhou P, Li H, Lin Z, Yan S (2023) Adan: Adaptive nesterov momentum algorithm for faster optimizing deep models. arXiv preprint arXiv:2208.06677
- Yang R, Xiao T, Cheng Y, Cao Q, Qu J, Suo J, Dai Q (2022) SCI: A spectrum concentrated implicit neural compression for biomedical data. arXiv preprint arXiv:2209.15180
- Zhang K, Luo W, Stenger B, Ren W, Ma L, Li H (2020) Every moment matters: Detail-aware networks to bring a blurry image alive. In: 28th ACM International Conference on Multimedia, ACM, pp 384–392
- Zhang K, Ren W, Luo W, Lai WS, Stenger B, Yang MH, Li H (2022) Deep image deblurring: A survey. International Journal of Computer Vision 130(9):2103–2130
- Zhang R, Isola P, Efros AA, Shechtman E, Wang O (2018) The unreasonable effectiveness of deep features as a perceptual metric. In: 2018 IEEE/CVF Conference on Computer Vision and Pattern Recognition (CVPR), IEEE, pp 586–595
- Zhang Z, Deng C, Liu Y, Yuan X, Suo J, Dai Q (2021) Ten-mega-pixel snapshot compressive imaging with a hybrid coded aperture. Photonics Research 9(11):2277–2287
- Zhang Z, Cheng Y, Suo J, Bian L, Dai Q (2023a) IN-FWIDE: Image and feature space wiener deconvolution network for non-blind image deblurring in low-light conditions. IEEE Transactions on Image Processing 32:1390–1402
- Zhang Z, Dong K, Suo J, Dai Q (2023b) Deep coded exposure: end-to-end co-optimization of flutter shutter and deblurring processing for general motion blur

- removal. Photon Res 11(10):1678
- Zhong Z, Sun X, Wu Z, Zheng Y, Lin S, Sato I (2022) Animation from Blur: Multi-modal blur decomposition with motion guidance. In: Computer Vision – ECCV 2022, Springer Nature Switzerland, pp 599– 615
- Zuckerman LP, Naor E, Pisha G, Bagon S, Irani M (2020) Across scales and across dimensions: Temporal super-resolution using deep internal learning. In: Computer Vision ECCV 2020, Springer International Publishing, pp 52–68