An Attention-Based Denoising Framework for Personality Detection in Social Media Texts

Qirui Tang^{1, 2}, Wenkang Jiang^{1, 2}, Yihua Du¹, Lei Lin^{1*}

¹ Computer Network Information Center, Chinese Academy of Sciences, China
² School of Computer Science and Technology, University of Chinese Academy of Sciences, China (tangqirui21, jiangwenkang21)@mails.ucas.ac.cn, yhdu@cashq.ac.cn, linlei@cnic.cn

Abstract

In social media networks, users produce a large amount of text content anytime, providing researchers with a valuable approach to digging for personality-related information. Personality detection based on user-generated texts is a universal method that can be used to build user portraits. The presence of noise in social media texts hinders personality detection. However, previous studies have not fully addressed this challenge. Inspired by the scanning reading technique, we propose an attention-based information extraction mechanism (AIEM) for long texts, which is applied to quickly locate valuable pieces of information, and focus more attention on the deep semantics of key pieces. Then, we provide a novel attention-based denoising framework (ADF) for personality detection tasks and achieve state-of-the-art performance on two commonly used datasets. Notably, we obtain an average accuracy improvement of 10.2% on the gold standard Twitter-Myers-Briggs Type Indicator (Twitter-MBTI) dataset. We made our code publicly available on GitHub¹. We shed light on how AIEM works to magnify personalityrelated signals.

Introduction

Personality testing is a significant task in psychology and is applied in many scenarios, such as psychological counseling, job screening, and product recommendations. The traditional method of testing a subject's personality is an artificially designed questionnaire, which is relatively reliable but insufficiently efficient. To this end, researchers have proposed a series of new methods for automatically detecting personality, among which user-generated content (UGC) is one of the most important bases for detection. Fortunately, social media provide innumerable available UGC. As the most extensive resource, text content has been proven to contain rich information that significantly reflects the author's individuality. In the era of social media, user portrait construction has become a necessary part of work for service providers because of the need for precision content marketing. Therefore, personality detection based on social media is expected to have numerous promising applications.

Personality traits and word use

Personality detection based on text has a long-term research basis. Researchers have long studied the styles in which people use words and reported high within-person stability of language use, which is linked to personality, psychological interventions, and other aspects (Schnurr et al. 1986; Pennebaker and King 1999; Pennebaker, Mehl, and Niederhoffer 2003). Subsequent research has revealed this relevance in various types of texts written by different means, including stream-of-consciousness writing, essay-writing exercises, and self-narratives in format (Mehl, Gosling, and Pennebaker 2006; Hirsh and Peterson 2009; Ireland and Pennebaker 2010). However, most of the aforementioned studies collected writing samples in laboratory settings, with limitations of writing topics or sample size. To address this issue, researchers have turned to more naturalistic writing texts, such as blogs on websites or other text published on social media networks (Gill, Nowson, and Oberlander 2009; Yarkoni 2010; Golbeck, Robles, and Turner 2011; Schwartz et al. 2013). Moreover, researchers have found inherent consistency in the implied personality between social media texts and normal free writing samples. Gill et al. concluded that bloggers tend to adapt to the possibilities of the medium rather than trying to present themselves differently (Gill, Nowson, and Oberlander 2009).

Widely accepted personality models

The Big Five Personality Traits (Digman 1990) and the Myers–Briggs Type Indicator (MBTI) (Myers 1980) are the two most popular personality models and are accepted by numerous people.

Big Five Personality Traits, also known as the Five-Factor model, measures a person's personality in five dimensions: openness to experience (Opn), conscientiousness (Con), extraversion (Ext), neuroticism (Neu), and agreeableness (Agr). The Five-Factor model is said to be the most widely accepted personality theory in the scientific community.

MBTI is a four-factor model that assigns a value to each of four main categories: introversion (I) or extraversion (E) of the attitude class, sensing (S) or intuition (N) of the perceiving function class, thinking (T) or feeling (F) of the judging function class, and judging (J) or perceiving (P) of the lifestyle preference class. Based on the MBTI, each person

^{*}Corresponding author

¹https://github.com/Once2gain/PersonalityDetection

is said to have one preferred quality from each category, producing 16 unique types, such as "ISTJ" or "ENFP." Despite that its validity has been questioned by some researchers, it is still one of the most popular personality tests worldwide and is considered a quite useful tool in many fields.

Progress in personality detection from text

The method of personality detection is closely related to research findings in psycholinguistics. For example, people who scored high on extraversion used more social words, showed more positive emotions, and tended to write more words but fewer large words (Pennebaker and King 1999; Tausczik and Pennebaker 2010). Early studies on computerized analysis of text mostly used count-based strategies according to various "hand-engineered" dictionaries. Linguistic Inquiry and Word Count (LIWC) (Pennebaker, Francis, and Booth 2001) is one of the most standard tools for analyzing word use. Specialized emotional dictionaries are frequently used together beside LIWC (Poria et al. 2013; Majumder et al. 2017; Mehta et al. 2020; Hans et al. 2021) as emotional experience has proven to be a key factor in personality analysis (Watson and Clark 1992). The aforementioned traditional count-based features are generally called "psycholinguistic features."

Automatic personality detection in text has been a research topic in Natural Language Processing (NLP). Celli et al. summarized two approaches to personality recognition: bottom-up and top-down (Celli et al. 2013). The former seeks cues from data; for example, using n-gram features for text classification (Nowson and Oberlander 2007; Oberlander and Nowson 2006), while the latter significantly uses external resources, such as LIWC, to test their correlations with personality (Mairesse et al. 2007).

For a long time, there has been continuous progress in the aspect of psycholinguistics (Cambria et al. 2018), but it seems that this progress cannot bring more noticeable improvements in personality detection (Mehta et al. 2020). However, using the progress in deep learning, researchers have been able to incorporate deep semantic information into their studies, which is unobtainable by applying n-gram models. Some subsequent studies focused on training neural network language models, such as Glove (Pennington, Socher, and Manning 2014) and Word2Vec (Mikolov et al. 2013), to learn text embeddings from detection texts (Majumder et al. 2017; da Silva and Paraboni 2018; Sun et al. 2018). Glove and Word2Vec are word embedding models trained on large corpora and are able to capture word semantic information. Compared to psycholinguistic features, word embeddings fully utilize the original meanings of words rather than their categories, while the latter may omit some specified meanings (Han, Huang, and Tang 2020).

Most experiments have shown that the addition of semantic knowledge helps to form a set of more comprehensive features for personality detection(Mehta et al. 2020; Jiang, Zhang, and Choi 2020). In recent years, more studies have focused on detecting personality from social media, and the relevant datasets have become more diversified (Han, Huang, and Tang 2020; Hans et al. 2021). Moreover, the rise of transformers (Vaswani et al. 2017) has revolutionized the field of NLP and has significantly improved the ability to process text. Subsequently, researchers began to use bidirectional encoder representations from a transformer (BERT), which is a variant of a transformer, or other pretrained language models (PLMs) to extract deeper semantic features, and they have made encouraging progress (Mehta et al. 2020; Hans et al. 2021).

The contributions of this study are summarized as follows:

- We propose an attention-based information extraction mechanism (AIEM) to overcome the difficulty of finding specific information from long texts. We verify its capacity in a personality detection task to collect personality signals in massive noisy social media texts.
- We introduce multi-task learning based on enhanced data to compensate for the lack of training samples and reduce instability. We validate its effectiveness on a small personality detection dataset by comparing it with the AIEM-only method.
- We conduct our personality detection experiments by building an ADF and surpassing the current state-of-the-art performance on the Twitter-MBTI dataset by 10.2%.

Related Studies

Along with the development of NLP, methods for personality detection have improved from traditional machine learning methods to PLM-based methods, which are also called transfer learning methods. Recently, ensemble learning methods have been frequently adopted to improve prediction performance.

Additionally, a proper dataset for personality detection is key to evaluating the performance of the detection model. Some researchers built their data from beginning to end, including seeking subjects, testing their personalities, and collecting their writing samples. However, their data are not publicly available and do not receive peer evaluations. In general, researchers use a public dataset for the study. Existing commonly used publicly available datasets include Essays-Big Five Personality Traits (Essays-BigFive) dataset and Twitter-MBTI dataset. The samples of two datasets only contain writing samples and their labels to properly protect the privacy of authors.

Essays-BigFive This famous dataset comprises 2468 stream-of-consciousness essays written by students and annotated by self-reports of a 5-factor measure (Pennebaker and King 1999). It is not directly collected from social media platforms. However, each essay is a "free writing" sample, matching most of the characteristics of social media texts. This dataset is available on Kaggle² and has been extensively used in personality detection research all along.

Twitter-MBTI This dataset is collected by the Personality Caf'e forum, including 8675 groups of tweets and MBTI labels. Each group comprised the last 50 tweets posted by a user. This dataset is available on Kaggle³, and permission has been given for its use in academic research.

²https://www.kaggle.com/datasets/manjarinandimajumdar/essayscsv ³https://www.kaggle.com/datasnaek/mbti-type

Traditional machine learning-based method

Majumder et al. (Majumder et al. 2017) in 2017 conducted a foundation study on the Essays-BigFive dataset. Particularly, they used a Word2Vec model to vectorize an essay and feed it into a network. Next, they transformed an essay from word embeddings to sentence representations and then to document representations using a one-dimensional (1-D) convolutional neural network (CNN) model and a 1max pooling layer, respectively. They concatenated the final vector into a psycholinguistic feature vector and used it for classification. As mentioned in their article, the disadvantage is that the end representation is transformed from the sentence level to the document level using a pooling function, during which too much information is lost. Sun et al. built a more generic network by adding a long short-term memory (LSTM) model (Sun et al. 2018). In contrast to Majumder et al.'s work, they used bidirectional LSTMs to learn sentence representation and a CNN to learn the relationship among adjacent sentences, called Latent Sentence Group (LSG) features. Sun et al.'s network achieved better results in both short- and long-text datasets.

The traditional methods are slightly backward, while the double-layer architecture of CNN-pooling or LSTM–CNN is flexible in distilling semantic information from the granularity of words to sentences and then to a whole. In our method, we take advantage of this architecture to build our detection framework and make further improvements on low-noise information extraction.

Transfer learning-based method

In 2018, researchers at Google proposed a pretrained BERT model based on the transformer model architecture. BERT is based on a self-attention mechanism (Vaswani et al. 2017) pretrained on an extensive text corpus. Applying BERT or its variants to the downstream NLP task is called the transfer learning method, as the language knowledge that BERT learned from the pretraining task contributes to the downstream NLP task. Pretrained BERT performs better than traditional language models on almost all NLP tasks.

Keh et al. first investigated the possible uses of a finetuned BERT model on the Twitter-MBTI dataset and found that it outperformed other models and previous benchmarks (Keh, Cheng et al. 2019). Jiang et al. tested four advanced models in personality detection experiments: attentionbased CNN (ABCNN), attention-based bidirectional LSTM (ABLSTM), BERT, and RoBERTa (Jiang, Zhang, and Choi 2020). According to their study, ABCNN achieved the best prediction results for CON, whereas RoBERTa achieved the best prediction results for the other Big-Five traits. Mehta et al. concatenated psycholinguistic features to text embeddings extracted using a PLM as the input for classification (Mehta et al. 2020). They studied the effectiveness of different types of psycholinguistic features and PLMs and demonstrated that language modeling features perform better than conventional psycholinguistic features in all personality trait detections.

Various studies have attempted different combinations of features and models; however, they have not detected what hinders an increase in the detection accuracy. Moreover, most researchers simply obtained embeddings or representations from PLMs without finetuning them. However, the original PLMs are unlikely to learn much downstream knowledge related to personality. In this study, we propose solutions to the noise problem in the dataset and add an extra task to model fine tuning.

Ensemble learning-based method

In recent years, ensemble learning has become a widely used method for improving prediction performance. Kazameini et al. introduced a bagged-support vector machine (Bagged-SVM) classifier for a detection task (Kazameini et al. 2020). They first broke an essay into multiple chunks and then predicted each chunk. The final results were obtained from majority voting for all the predictions. Hans et al. pointed out that few personality detection datasets are the main obstacle to maximizing the model performance (Hans et al. 2021). To address this issue, they proposed a network structure comprising different types of PLMs. Benefitting from the diversity in the structure and initial weights, each model learns a bit differently and contributes to the end prediction. El et al. proposed a revised strategy for fusing datasets in the domain and classifiers over different PLMs to improve the overall performance (El-Demerdash et al. 2022). K. N. et al. proposed a soft voting ensemble classifier that comprises a support vector machine (SVM) and gradient-boosted decision trees (XGBoost) (K. N. and Gavrilova 2022). XGBoost is also an ensemble constructed from decision tree models (Chen and Guestrin 2016). Soft voting means that each classifier provides a probability, and the average value is calculated as the final prediction probability. Compared to others, K. N. et al. did not use a simple linear layer but introduced a more complex classifier for parallel ensemble classification.

It is noteworthy that a recent study revealed that the difficulty in personality detection from texts is caused by high amounts of noise in datasets, among which parts of the samples do not have sufficient or mixed signals (Štajner and Yenikent 2021). The ensemble method helps reduce the sensitivity of the network to data noise and changes and promotes the progress of the personality detection task. El et al. (El-Demerdash et al. 2022) achieved state-of-the-art performance on the Essays-BigFive dataset, and K. N. (K. N. and Gavrilova 2022) achieved it on the Twitter-MBTI dataset. They all utilized ensemble learning although they did not consciously address the noise problems. However, an ensemble of models, especially PLMs, can be heavily memory consuming and may lack good scalability. It does not solve the problem from the root as well. In this study, we design a denoising framework by adding a personality-specific information extraction module and several other effective methods during data processing and model training. Our network achieved better results than all existing ensemble learningbased studies using only a single RoBERTa (Liu et al. 2019) model.

Another limitation is that the maximum tokens that the PLMs can process concurrently are less than the average length of the samples. Some studies have truncated long samples to address this issue, but this is not optimal. K. N.

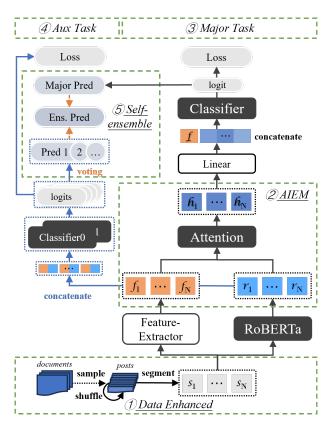


Figure 1: Sketch of ADF

et al. obtained the representation of each post in a sample by PLM, and weighted it according to the number of tokens in the tweet. Finally, they weighted summed all representations into a vector. However, K. N. et al.'s method is somewhat rough and undermines the distribution of semantic representations to some extent after multiple additions. Inspired by Kazameini et al.'s study, we segment the samples to address this problem. Insufficiently, Kazameini et al. did not take further steps to fuse the features of each segment but made direct predictions. Because each prediction depends on local features, their method was unable to achieve the best performance. In this study, we propose the AIEM to help fill this gap. We place a module that implements AIEM after RoBERTa to seek a valuable combination of segment representations. Unrelated information or noise is ignored to a certain extent using AIEM.

Method

Overview

We aim to better learn personality information from long texts scattered with many unwanted contents. We propose an information extraction mechanism that is modified from the attention mechanism (Vaswani et al. 2017) to select valuable semantics from segment representations. We introduce a multi-task learning method to improve the training quality of small samples. Using the idea from ensemble learning, we also design a self-ensemble method to combine predic-

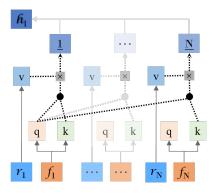


Figure 2: Calculation of AIEM

tions in aux and major tasks. Overall, we build a denoising personality detection framework to implement AIEM, the multi-task learning method, and the self-ensemble method. Figure 1 depicts a sketch of ADF.

Data Enhanced Strategy Based on Segmentation

We prepare our input for AIEM using a data-enhanced strategy, as shown in the first part, the "Data Enhanced" of Figure 1. Considering that personality is a relatively stable trait whereas noise is sporadic, we uniformly divide a text sample into multiple segments so that negative signals can be isolated in few segments, and positive signals are easier to notice and collect at segment levels. As there may be many irregularly distributed irrelevant sentences in a sample, we hope that divided segments can pack more diverse content to facilitate the exposure of signals. Therefore, we perform more than one division after shuffling and obtain a set of abundant text segments.

Attention-Based Information Extraction Mechanism

As its name implies, AIEM fuses more potentially valuable information from all semantic representations learned using language models. We draw inspiration from effective reading strategies recommended by colleges and universities. Scanning is one of the most frequently mentioned techniques in speed reading, which means that you look only for specific pieces of information without reading everything. Scanning involves two key steps summarized below⁴⁵:

- moving your eyes quickly down the page to locate specific (key) words, numbers, or data.
- when you locate information requiring attention, you then slow down to read the relevant section more thoroughly.

In the personality detection task, the semantics that can reflect individuality are what we are looking for, and the segments that contain such semantic information are what we want to read thoroughly. From a scanning perspective,

⁴https://www.student.unsw.edu.au/reading-strategies

⁵https://www.lc.cityu.edu.hk/ELSS/Resource/sas/index.htm

we deem traditional count-based features to be a proper target scope that requires attention during scanning. This is because psycholinguistic features include information about emotions, thinking styles, and social concerns, which provide empirical clues on the existence of words or sentences associated with personality signals. By summarizing and counting the categories of words, we can determine whether a segment is a key part for detection.

Based on this understanding, we build an AIEM module over two information vectors shown in the second part of the "AIEM" of Figure 1: one is the psycholinguistic features vector F and the other is the semantic representations vector R. The calculation details of the AIEM are displayed in Figure 2. Before training, we extract N vectors $f_{1...N}(F)$ of psycholinguistic features using a manually programd feature extractor for each segment $s_{1...N}$ in one sample as well as an overall feature vector \underline{f} for the whole sample S using all texts in it:

$$F = extractor(s_{1...N}); \quad f = extractor(S).$$

During training, we use a RoBERTa to learn semantic representations $r_{1...N}(R)$ of $s_{1...N}$:

$$R = Roberta(s_{1...N})$$

Notably, we choose the hidden state of the "[CLS]" token in the last layer as the representation of the input segment. This is a universal choice as "[CLS]" is added at the beginning of input tokens during pretraining and encodes all information of other words into its hidden state. Based on the attention mechanism (Vaswani et al. 2017), the attention weight is first calculated as follows:

$$Q, K, V = FW_q^T, FW_k^T, RW_v^T,$$
$$Attn = softmax\left(\frac{QK^T}{\sqrt{d_k}}\right).$$

Q and K are the query and key required to calculate the attention distribution over the value V, respectively. W_q, W_k , and W_v are the three trainable parameter matrices. $\sqrt{d_k}$ is the dimension of K. Finally, semantic information is selectively extracted from $r_{1...N}$ using a weighted fusion of V:

$$H = Attn \cdot V.$$

 $H(h_{1...N})$ outputs various combinations of semantic information based on the degree of attention that the segments receive. Similar to scanning, the more a segment is relevant to personality, the more thoroughly it is read.

Multi-task Learning for Personality Detection

To cope with the limited sample condition, we provide an additional learning subject for the network through an auxiliary task (aux task). Specifically, the aux task treats each segment as a training sample and finetunes RoBERTa by predicting personality based on RoBERTa's output and collecting losses. In the absence of an aux task, a major task may be unable to completely consider simultaneously training RoBERTa and the AIRM module. The benefits of the

aux task are as follows: RoBERTa can quickly adapt to personality detection tasks and generate semantic representation distributions that are conducive to the task. From this viewpoint, the aux task is also a denoising strategy that helps reform the RoBERTa output. Major and aux tasks are shown in the third and fourth parts of Figure 1, respectively.

Major Task The major task continues fusing features and finishes personality prediction based on the AIEM. Semantic representations $H(h_{1...N})$ extracted by the AIEM module are mapped into shorter vectors using a linear layer. Next, these vectors are concatenated to an overall psycholinguistic feature vector of the current sample \underline{f} as an advanced feature vector. In our previous study, we established a separate detection model for each trait of the personality model. In this way, the prediction becomes a binary classification question. The end vector is fed into a classifier for a logit value. Then, we adopt the softmax function to generate the probabilities from it. The formulation is described below:

$$logit = Classifier \left(Linear(H), \underline{f}\right),$$
$$P_{major} \left(i \mid x, \sigma\right) = \frac{\exp(logit_i)}{\sum_{j=1}^{2} \exp(logit_j)},$$

where *i* is chosen from 0 (negative) and 1 (positive), σ denotes the parameters of the model, and $logit_i$ denotes the value of the *i*th position in logit. The one in 0 and 1 obtains the highest probability and becomes the prediction label. We adopt Cross Entropy Loss to count the loss of major tasks over input sample x and label y:

$$\mathcal{L}_{major}(x, y) = -\sum_{k=1}^{k} y_k \cdot \log p_k + (1 - y_k) \cdot \log(1 - p_k)$$
$$= -\sum_{k=1}^{k} \log p\left(y_k \mid H'_k, \underline{f_k}, \sigma\right),$$

where k denotes the index of the sample, y_k denotes the true label of the kth sample, and p_k denotes the probabilities of a positive prediction (refers to 1).

Aux Task The aux task supervises the RoBERTa model to predict personality from a single segment. We enable the two classifiers to initialize differently and of different dense layers, mainly for the subsequent self-ensemble method. Each segment's representation vectors r and feature vectors f are fed into either of the classifiers:

$$logit_{n} = Classifier_{0/1}(r_{n}, f_{n}),$$
$$P_{aux}(i \mid s_{n}, \sigma) = \frac{\exp(logit_{n,i})}{\sum_{j=1}^{2} \exp(logit_{n,j})},$$

where s_n denotes the input of the nth segment in the sample. Similar to the major task, we adopt Cross Entropy Loss to count the loss on each prediction. Finally, the losses are summed and then averaged using the number of segments N:

$$\mathcal{L}_{aux}\left(x,y\right) = -\frac{1}{N} \sum_{k=1}^{N} \sum_{n=1}^{N} \log p\left(y_{k} \mid s_{k,n}, \underline{f_{k,n}}, \sigma\right),$$

where k denotes the index of the sample and y_k denotes the true label of the kth sample.

Table 1: Sample Word Count

Dataset	Min	Max	Average
Essays-BigFive	35	2643	672
Twitter-MBTI	11	2014	1344

Self-Ensemble of Predictions

Self-ensemble of predictions is an optional approach that plays a role in integrating the predictions of major and aux tasks, as shown in the fifth part "Self-ensemble" of Figure 1. Based on previous studies, we expect a more lightweight approach to improve the prediction results, while the two tasks prepare natural inputs for the ensemble. However, there is a slight difference from ensemble learning (Sagi and Rokach 2018) because the "learner" of each task shares RoBERTa as a basic model. This is why we named our method "selfensemble." Self-ensemble is not a completely new concept although the existing understanding of it varies. A few studies in other fields have proposed this method under similar conditions (Zhao et al. 2019; Li et al. 2022). Moreover, the aux task is based on a weaker learner compared to a major task and a set of local features. To fix this gap, we changed the way we implement it by narrowing the scope of correcting major predictions.

According to the aux task, two classifiers each predict half of the segments. We regard the prediction distributions from one classifier as a group. Then, we produce an ensemble prediction $P_{soft,0}$ by soft voting and another $P_{hard,0}$ by hard voting for one group of predictions $P_{half,0}$:

$$\begin{split} P_{soft,0} &= soft_vote(P_{half,0}), \\ P_{hard,0} &= hard_vote(P_{half,0}), \end{split}$$

as well as $P_{soft,1}$ and $P_{hard,1}$ for another group of predictions $P_{half,1}$. In hard voting, one of the positive and negative predictions with the highest probability becomes the prediction label, and the most frequently occurring label wins. Soft voting calculates the average probability for each of the positive and negative predictions, and the average one that obtains the highest probability wins.

We correct the major prediction only when the four auxiliary ensemble predictions are the same but opposite to the major prediction:

$$P_{ens} = \begin{cases} P_{soft,0}, & \text{if } P_{soft,0} = P_{hard,0} = P_{soft,1} = P_{hard,1} \\ & \text{and } P_{soft,0} \neq P_{major}, \\ P_{major}, & \text{else.} \end{cases}$$

Finally, the total loss in the personality detection task can be formulated as follows:

$$\mathcal{L}_{pd} = \lambda_{aux} \mathcal{L}_{aux} + \lambda_{major} \mathcal{L}_{major},$$

where λ_{aux} and λ_{major} are weighting factors.

Experiment

Preprocess

Table 2: Label Distribution of Essays-BigFive

Label	Ext	Neu	Agr	Con	Opn
Count	1276	1233	1310	1253	1271

Table 3: Label Distribution of Twitter-MBTI

Label	E/ I	S/ N	T/ F	J/ P
Count	1999/ 6676	1197/ 7478	3981/4694	3434/ 5241

Dataset Process The Essays-BigFive and Twitter-MBTI datasets have 2467 and 8675 valid samples, respectively. The basic attributes of the two datasets are listed in Tables 1, 2 and 3. According to statistics, the labels for each trait of the samples in Essays-BigFive are more balanced, while Twitter-MBTI has twice the average sample length than Essays-BigFive. To meet the different needs of extracting semantic representations and psycholinguistic features, we process datasets in two ways. In the first way, we deeply clean the dataset by removing web links, meaningless numbers or punctuation marks, and other uncommon characters. We try to keep only semantic-related characters because this leads to less training noise. In the other way, because psycholinguistic features are based on word (including punctuation marks or other special symbols) frequency count, which is sensitive to all characters written by authors, we keep the nearly raw text to retain all personality-related signals.

For each cleaned sample, we divide it into segments of a fixed number. The division of the Essays-BigFive dataset is slightly more complex because many essays contain unstandardized punctuation marks and are difficult to split into sentences or uniformly sized segments. To maintain semantic integrity, we set additional rules for segmentation, such as using a first-person subject as a cutting point. For the Twitter-MBTI dataset, we shuffle the posts within a sample and combine the posts in a random order. Owing to the limitation of the training capacity, we make only twice division using big size and small sizes. In the end, each sample contains sets of big and small segments, while there may be some overlapping parts between each other. The attributes of datasets after being processed are listed in Table 4.

Feature Extraction Based on previous studies(Majumder et al. 2017; Mehta et al. 2020), we choose three types of widely used psycholinguistic features and program our tools to extract them from text. We prepare these features for all samples (using all available texts in a sample) and segments.

Table 4: Attributes of Processed Datasets

Dataset	Numbe	r of Se	gments	Average Word Count			
Dataset	Small	Big	Total	Small	Big	Total	
Essays-BigFive	4	2	6	170	340	227	
Twitter-MBTI	5	3	8	263	439	329	

Mairesse Features Mairesse (Mairesse et al. 2007) features comprise LIWC (Pennebaker, Francis, and Booth 2001) features with 64 dimensions, MRC (Coltheart 1981) features with 14 dimensions, and prosodic and utterancetype features with 18 dimensions. The LIWC dictionary annotates a word or a prefix with multiple categories involving parts of speech, emotions, society, and environment, while the MRC psycholinguistic database provides unique annotations in syntactic and psychological information. We apply to the author of LIWC for a LIWC-2015 dictionary only for academic purposes. The resources of MRC database can be obtained from MRC website⁶ and are available for research purposes according to the license.

SenticNet Features The SenticNet (Cambria et al. 2022; Susanto et al. 2020) annotates a word with emotional labels and polarity values. By summing the values of sentiment words that appear in the text, we obtain 5 dimension values corresponding to introspection, temper, attitude, sensitivity, and polarity. By collecting the top five primary-emotional labels with the highest frequency, we obtain 5 other discrete label values, such as #sadness, #fear, and #delight. Emotional labels are only collected at samples-level and vectorized during training. We freely download the SenticNet-7 assets from SenticNet website⁷ and the permission is granted to any person to deal in the SenticNet software without restriction according to the license.

NRC Emotion Lexicon Features The NRC Emotion Lexicon (Mohammad and Turney 2013), also named as NRC Word-Emotion Association Lexicon, annotates a word with 11 dimension polarity values of anger, anticipation, disgust, fear, joy, negative, positive, sadness, surprise, trust, and charged. Emotion lexicon features are supplements to SenticNet features. We freely download the NRC Emotion Lexicon from Saif M. Mohammad's personal website⁸ and the lexicon can be used freely for non-commercial research and educational purposes according to the README file.

Training Details

To validate our proposed methods, we performed three experiments to gradually test the effects of AIEM, the multitask method and the self-ensemble method. The models used in the experiments are named ADF, ADF (&Multi-task), and ADF (&Self-Ens.) in order, where "&" means "adding a method based on the previous experiment". We used 10-fold cross-validation to verify the generalization ability of the models and trained a model with the best performance for each personality trait, as demonstrated in previous studies(Majumder et al. 2017; Hans et al. 2021; El-Demerdash et al. 2022). We downloaded the pretrained RoBERTa-base model from the hugging face and used fairseq (Ott et al. 2019) toolkit to build and valid our network. We used a V100 GPU for training. For the multi-task, we observed a

Table 5: Accuracy reported on Essays-BigFive dataset

Model	EXT	NEU	AGR	CON	OPN	Ave
Baseline	51.7	50.0	53.0	50.8	51.5	51.4
Majumder et al.	58.1	57.3	56.7	56.7	61.1	58.0
SOTA	61.1	62.2	60.8	59.5	65.6	61.9
ADF (AIEM)	61.8	61.9	60.7	60.9	66.4	62.3
ADF (&Multi-task)	63.1	63.6	61.4	61.2	66.4	63.1
ADF (&Self-Ens.)	63.6	63.8	61.5	61.0	66.7	63.3

Table 6: Accuracy reported on Twitter-MBTI dataset

Model	E/I	S/N	T/F	J/P	Ave
Baseline	77.0	85.3	54.1	60.4	69.2
Mehta et al.	78.8	86.3	76.1	67.2	77.1
SOTA	83.4	85.6	82.2	76.3	81.9
ADF	92.1	93.6	89.7	91.2	91.7
ADF (&Multi-task)	92.7	94.7	89.7	91.4	92.1
ADF (&Self-Ens.)	92.4	94.2	89.7	91.6	92.0

fine outcome when setting the value of λ_{major} around 1, λ_{aux} around 0.1. More training details can be found in our repository in GitHub⁹.

Results

We report the best results obtained from our experiments in Tables 5 and 6. For the Essays-BigFive dataset, ADF obtained an accuracy of over 60% for all big-five traits, which has not been achieved by previous studies. ADF outperformed the reported best results in "EXT", "CON", "OPN", and the overall average. Then, ADF (&Multi-task) and ADF (&Self-Ens.) further achieved state-of-the-art performance in all personality traits. For the Twitter-MBTI dataset, ADF achieved approximately 10.0% lead over the existing best results. Subsequently, ADF (&Multi-task) and ADF (&Self-Ens.) made slight improvement and achieved state-of-the-art performance in "E/I", "S/N", the overall average and "J/P", respectively. The highest accuracy of detecting "T/F" was created by three models simultaneously.

Based on these results, significant progress has been made on the Twitter-MBTI dataset using AIEM. Twitter-MBTI has many samples and rich semantic contents in each sample, giving AIEM practicing roomage for finding distinguishing features and denoising. It can also be observed from the results that the role of the aux task is more significant in the experiments for the Essays-BigFive dataset, which conforms to our understanding. Compared to Twitter-MBTI dataset, Essays-BigFive provides fewer opportunities for the RoBERTa model to learn how to accommodate output. Moreover, essays are written in one go, lacking topic changes. RoBERTa needs to try to widen the representation distance between task-related segments and unwanted segments, so AIEM can produce a marked effect by magnifying key semantics. Otherwise, RoBERTa will be easily con-

⁶https://websites.psychology.uwa.edu.au/school/MRCDatabase/ mrc2.html

⁷https://sentic.net/downloads/

⁸https://saifmohammad.com/WebPages/NRC-Emotion-Lexicon.htm

⁹https://github.com/Once2gain/PersonalityDetection

Table 7: Variance of prediction accuracy on Essays-BigFive experiments

Model	Ext	Neu	Agr	Con	Opn	Ave
ADF	3.90	1.62	2.16	2.39	3.11	1.33
ADF (&Multi-task)	2.68	2.16	1.37	2.03	3.04	1.29
ADF (&Self-Ens.)	2.19	2.16	1.26	1.64	2.80	0.93

fused by noise, which causes the whole network over-fitting. Therefore, despite the disadvantage that an additional task may interfere with the flexible overall optimization of the network, a multi-task learning method is needed in this instance.

In the experiments, we noticed that ADF performed poorly over some folds during the 10-fold validation on Essays-BigFive dataset. After the aux task and selfensemble are added to the ADF, the variance of prediction accuracy decreased as a whole except for the "Neu" trait, as shown in Table 7. It should be noted that "Ave" in the table refers to the average variance of the average prediction accuracy for five personality traits in K folds. As we assumed, the addition of the auxiliary task and self-ensemble helped the network adapt better to the task and avoid more uncertainty caused by small noisy datasets. To the Twitter-MBTI dataset, as we disassemble each sample to segments in random order, we conducted a second repeated experiment and got similar results. The randomness of segmentation brings little uncertainty to the experimental results, which verified the rationality of our proposed data enhanced strategy.

Overall, we proved the importance of denoising work or key information extraction work in personality detection tasks using two datasets and verified the detection ability of our proposed ADF.

Evidence of scattered noise in samples

Table 8 presents text snippets composed of consecutive posts to explain the noise mixed in a sample. The labels marked in pink indicate that the snippet reflects positive signals for this trait, while gray indicates no related signals.

As shown in snippets, personality signals are scattered across different posts. For example, "There were plenty of evil people who did good things...Bad situations that had good long term effects" in snippet 1 and "The point is that when you are making a point of thinking critically but not thinking beyond common sense, you aren't using your brain. ... No, that's just a value judgement backed by popular opinion from social stupidity/laziness." in snippet 3 indicates that the author tends to perceive information that is beyond common sense and is interested in future possibilities, which agrees with "intuition" trait in MBTI. "I would go with whatever is more efficient/effective vs what is perceived as good every time ... " in snippet 1, "I use whatever I have at my disposal to get what I want in the most efficient manner possible...I do not modify myself to suit others" in snippet 2, and "The point is that when you are making a point of thinking critically but not thinking beyond common sense, you aren't using your brain. ... No, that's just a value judgement backed

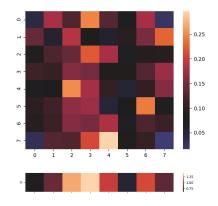


Figure 3: Heatmap of attention weight

by popular opinion from social stupidity/laziness." indicate that the author always makes a rational decision and tends to show his logical side, which agrees with "thinking" and "judging" traits in MBTI.

However, snippet 1 and snippet 3 seem to give no signals about the author's "extraversion" trait. The saying "I don't like dealing with middle men either. You can talk directly to me" may even mislead us to a wrong judgement on this trait. The author's "extraversion" trait is clearly revealed by "I do like the spotlight" and "I'll flirt a woman for a piece of candy at the grocery store" in snippet 2. Moreover, we believe that snippet 2 does not have clear or sufficient information about the lifestyle preferences of the author, so we mark it in red. The snippets provide an understanding of the mixed noise in social media texts that interferes with personality detection.

Interpretation for AIEM

To demonstrate how AIEM operates, we pick an "E" labeled sample from Twitter-MBTI and a trained model to detect EI traits. We feed the sample comprising eight segments into the model and obtain an attention weight vector with a dimension of 8×8 . We transform the vector into a heatmap, as shown in Figure 3. Each row represents the distribution of attention to all segments by the current segment.

From the heatmap, we can distinguish that the segments with indices 2 and 3 gain the most attention, which means that their representations are copied more to the end fusion. From the contents of Segments 2 and 3, we found that they expresses many open emotions, such as such as "happy", "favorite", "high hopes", etc, and writing many phrases about outdoor activity and social interaction, such as "greet hotel staff", "a good nice stroll", "let's just surf around", etc. Closely related to this, Segments 2 and 3 contain many semantic contents directly related to the author's "extraversion" personality trait. Part of these are listed in Table 9.

By contrast, Segments 0 and 5 are almost unnoticed. We noticed that there are quite a few emotional words mixed in their texts, but obviously, what they expresses is somehow divergent and confusing, such as reflected in sentences "When others around you get mad or upset or surprised

Source	Snippet	E/I	S/N	T/F	J/P
Snippet 1	There were plenty of evil people who did good things, and plenty of good people who got blood on their hands achieving and attaining higher goals. Bad situations that had good long term effects, You would have to ask the OP. He is asking ambiguous questions. I would go with whatever is more efficient/effective vs what is perceived as good every time in the good vs evil dichotomy. It in my	Е	N	Т	J
Snippet 2	I'll flirt a woman for a piece of candy at the grocery store. Of course. I use whatever I have at my disposal to get what I want in the most efficient manner possible. If that means flirting that omit two meaningless posts 11/25 I do not modify myself to suit others, however I do like the spotlight.	Е	N	Т	J
Snippet 3	MBTIPC perfect. I don't like dealing with middle men either. You can talk directly to me. ;) I can sell you the dream The point is that when you are making a point of thinking critically but not thinking beyond common sense, you aren't using your brain . A little bit of effort now to have an understanding of the That's just common sense No, that's just a value judgement backed by popular opinion from social stupidity/laziness . That's only doing what works instead of pushing harder and doing what is	Е	N	Т	J

Table 9: Contents in Segments 2 and 3 directly and semantically related to "extraversion" trait

Index	Content			
3	Normally when I have lots of free time and nothing to do,			
3	I like to go out for a stroll.			
	I just happened to wake up 8AM, so I took a good nice			
3	stroll, maybe worth of 20km, from 9AM to 12AM. Made			
	some			
3	I love talking about my boobs with female friends, we			
	can go with talking our boobs for hours			
2	Get a A totally random man asked me to marry him.			
3, 2	So damn happy! Will be seeing one of my favorite bands			
3, 2	again next summer!!!!			
3, 2	I greet hotel staff, cleaners, handymen etc properly every			
3, 2	day during my stay.			
	Gonna check out one of local Ju Jutsu dojos tomorrow. I			
3, 2	have high hopes, I've heard so much good stuff about			
	Hokutoryu Ju Jutsu.			

when you reveal your true feelings and thoughts" and "Trying to keep it lively and happy, but I am no longer able to hide my distress, things get ugly". In another aspect, the two contains so much insignificant discuss about job and sport teams. The complete text of Segments 2,3 and 0,5 can be inquired in appendix 10

The reasons behind the difference in attention weights lies in the fact that if some segments are unable to provide clear signals that are roughly quantified to psycholinguistic features later, AIEM is also hard to abstract out a pattern from these features and associate them with personality polarity. As opposed to this, more segments can establish a similarity among each other through AIEM, due to a frequent occurrence of a certain category of emotion or content-related words in texts.

In other words, a segment retrieval high attention from others depends on whether its text characters are able to concretized as a series of public property. That is why noisy segments like Segments 0 and 5 loss its impact on prediction after being processed by AIEM. Although traditional psycholinguistic features embody a tendency to personality, they are too shallow to be evidences to a certain trait. Fortunately, PLMs detect deep semantics of texts and which are selectively magnified by AIEM.

In conclusion, psycholinguistic features imply clues associated with personality, while AIEM takes inspiration from these features and produces a possible value distribution over semantic representations of segments. Generally, a piece of texts with a set of count-based features that fit into public patterns is more likely to contain decisive semantic content. Benefiting from this, noisy content will be ignored to a certain extent and the negative interference on the result will be reduced.

Discussion

In this study, we proposed an AIEM for extracting specific information from long texts. To validate its effectiveness, we built a denoising framework called ADF that implemented a data-enhanced strategy and the AIEM for personality detection tasks. AIEM builds its attention weight from traditional psycholinguistic features and outputs low-noise reconstructed representations using weighted combinations. In order to further improve the performance of ADF, we introduced multi-tasking and self-ensemble method into training. The predictive performance of our methods surpasses that of the current state-of-the-art network on the Essays dataset by 1.4% and the Twitter-MBTI by 10.2%. These results showed the significance of denoising work in personality detection tasks from social media texts and the effectiveness of AIEM in fusing key semantics. Significantly, the AIEM can be easily used in any long-text classification task requiring a set of features that represents the keyword of information that you want to seek in a task. In the future, we will be committed to extend AIEM to other tasks.

Our proposed methods demonstrates the advantages in personality detection from social media texts, but there are still some limitations. First, we did not further screen for specific psycholinguistic feature items, which may lead to certain inefficiency of the AIEM module. Second, selfensemble method is not always effective, possibly due to the fact that predictions originate from the same baisc learner. Future studies can explore more effective methods that help models to recognize personality signals from noisy text context.

References

Cambria, E.; Liu, Q.; Decherchi, S.; Xing, F.; and Kwok, K. 2022. SenticNet 7: A commonsense-based neurosymbolic AI framework for explainable sentiment analysis. In *Proceedings of the Thirteenth Language Resources and Evaluation Conference*, 3829–3839.

Cambria, E.; Poria, S.; Hazarika, D.; and Kwok, K. 2018. SenticNet 5: Discovering conceptual primitives for sentiment analysis by means of context embeddings. In *Proceedings of the AAAI conference on artificial intelligence*, volume 32.

Celli, F.; Pianesi, F.; Stillwell, D.; and Kosinski, M. 2013. Workshop on computational personality recognition: Shared task. In *Proceedings of the International AAAI Conference on Web and Social Media*, volume 7, 2–5.

Chen, T.; and Guestrin, C. 2016. Xgboost: A scalable tree boosting system. In *Proceedings of the 22nd acm sigkdd international conference on knowledge discovery and data mining*, 785–794.

Coltheart, M. 1981. The MRC psycholinguistic database. *The Quarterly Journal of Experimental Psychology Section* A, 33(4): 497–505.

da Silva, B. B. C.; and Paraboni, I. 2018. Personality recognition from Facebook text. In *Computational Processing of the Portuguese Language: 13th International Conference, PROPOR 2018, Canela, Brazil, September 24–26, 2018, Proceedings 13,* 107–114. Springer.

Digman, J. M. 1990. Personality structure: Emergence of the five-factor model. *Annual review of psychology*, 41(1): 417–440.

El-Demerdash, K.; El-Khoribi, R. A.; Shoman, M. A. I.; and Abdou, S. 2022. Deep learning based fusion strategies for personality prediction. *Egyptian Informatics Journal*, 23(1): 47–53.

Gill, A.; Nowson, S.; and Oberlander, J. 2009. What are they blogging about? Personality, topic and motivation in blogs. In *Proceedings of the International AAAI Conference on Web and Social Media*, volume 3, 18–25.

Golbeck, J.; Robles, C.; and Turner, K. 2011. Predicting Personality with Social Media. In *CHI '11 Extended Abstracts on Human Factors in Computing Systems*, 253–262. Association for Computing Machinery.

Han, S.; Huang, H.; and Tang, Y. 2020. Knowledge of words: An interpretable approach for personality recognition from social media. *Knowledge-Based Systems*, 194: 105550.

Hans, C.; Suhartono, D.; Andry, C.; and Zamli, K. 2021. Text based personality prediction from multiple social media data sources using pre-trained language model and model averaging. *Journal of Big Data*, 8(68). Hirsh, J. B.; and Peterson, J. B. 2009. Personality and language use in self-narratives. *Journal of research in personality*, 43(3): 524–527.

Ireland, M. E.; and Pennebaker, J. W. 2010. Language style matching in writing: synchrony in essays, correspondence, and poetry. *Journal of personality and social psychology*, 99(3): 549.

Jiang, H.; Zhang, X.; and Choi, J. D. 2020. Automatic textbased personality recognition on monologues and multiparty dialogues using attentive networks and contextual embeddings (student abstract). In *Proceedings of the AAAI conference on artificial intelligence*, volume 34, 13821–13822.

K. N., P. K.; and Gavrilova, M. L. 2022. Latent Personality Traits Assessment From Social Network Activity Using Contextual Language Embedding. *IEEE Transactions on Computational Social Systems*, 9(2): 638–649.

Kazameini, A.; Fatehi, S.; Mehta, Y.; Eetemadi, S.; and Cambria, E. 2020. Personality trait detection using bagged svm over bert word embedding ensembles. arXiv:2010.01309.

Keh, S. S.; Cheng, I.; et al. 2019. Myers-Briggs personality classification and personality-specific language generation using pre-trained language models. arXiv:1907.06333.

Li, Z.; Shi, Y.; Ling, H.; Chen, J.; Wang, Q.; and Zhou, F. 2022. Reliability exploration with self-ensemble learning for domain adaptive person re-identification. In *Proceedings of the AAAI Conference on Artificial Intelligence*, volume 36, 1527–1535.

Liu, Y.; Ott, M.; Goyal, N.; Du, J.; Joshi, M.; Chen, D.; Levy, O.; Lewis, M.; Zettlemoyer, L.; and Stoyanov, V. 2019. Roberta: A robustly optimized bert pretraining approach. arXiv:1907.11692.

Mairesse, F.; Walker, M. A.; Mehl, M. R.; and Moore, R. K. 2007. Using linguistic cues for the automatic recognition of personality in conversation and text. *Journal of artificial intelligence research*, 30: 457–500.

Majumder, N.; Poria, S.; Gelbukh, A.; and Cambria, E. 2017. Deep learning-based document modeling for personality detection from text. *IEEE Intelligent Systems*, 32(2): 74–79.

Mehl, M. R.; Gosling, S. D.; and Pennebaker, J. W. 2006. Personality in its natural habitat: manifestations and implicit folk theories of personality in daily life. *Journal of personality and social psychology*, 90(5): 862.

Mehta, Y.; Fatehi, S.; Kazameini, A.; Stachl, C.; Cambria, E.; and Eetemadi, S. 2020. Bottom-up and top-down: Predicting personality with psycholinguistic and language model features. In 2020 IEEE International Conference on Data Mining (ICDM), 1184–1189. IEEE.

Mikolov, T.; Chen, K.; Corrado, G.; and Dean, J. 2013. Efficient estimation of word representations in vector space. arXiv:1301.3781.

Mohammad, S. M.; and Turney, P. D. 2013. Crowdsourcing a word–emotion association lexicon. *Computational intelligence*, 29(3): 436–465.

Myers, I. 1980. Introduction to Type: A Guide to Understanding Your Results on the Myers-Briggs Type Indicator.

Nowson, S.; and Oberlander, J. 2007. Identifying more bloggers. *Proceedings of ICWSM*.

Oberlander, J.; and Nowson, S. 2006. Whose thumb is it anyway? Classifying author personality from weblog text. In *Proceedings of the COLING/ACL 2006 Main Conference Poster Sessions*, 627–634.

Ott, M.; Edunov, S.; Baevski, A.; Fan, A.; Gross, S.; Ng, N.; Grangier, D.; and Auli, M. 2019. Fairseq: A fast, extensible toolkit for sequence modeling. In *Proceedings of the 2019 Conference of the North American Chapter of the Association for Computational Linguistics (Demonstrations)*, 48–53. Association for Computational Linguistics.

Pennebaker, J. W.; Francis, M. E.; and Booth, R. J. 2001. Linguistic inquiry and word count: LIWC 2001. *Mahway: Lawrence Erlbaum Associates*, 71(2001): 2001.

Pennebaker, J. W.; and King, L. A. 1999. Linguistic styles: language use as an individual difference. *Journal of personality and social psychology*, 77(6): 1296.

Pennebaker, J. W.; Mehl, M. R.; and Niederhoffer, K. G. 2003. Psychological aspects of natural language use: Our words, our selves. *Annual review of psychology*, 54(1): 547–577.

Pennington, J.; Socher, R.; and Manning, C. D. 2014. Glove: Global vectors for word representation. In *Proceedings of the 2014 conference on empirical methods in natural language processing (EMNLP)*, 1532–1543.

Poria, S.; Gelbukh, A.; Agarwal, B.; Cambria, E.; and Howard, N. 2013. Common sense knowledge based personality recognition from text. In *Advances in Soft Computing and Its Applications: 12th Mexican International Conference on Artificial Intelligence, MICAI 2013, Mexico City, Mexico, November 24-30, 2013, Proceedings, Part II 12,* 484–496. Springer.

Sagi, O.; and Rokach, L. 2018. Ensemble learning: A survey. *Wiley Interdisciplinary Reviews: Data Mining and Knowledge Discovery*, 8(4): e1249.

Schnurr, P. P.; Rosenberg, S. D.; Oxman, T. E.; and Tucker, G. J. 1986. A methodological note on content analysis: Estimates of reliability. *Journal of personality assessment*, 50(4): 601–609.

Schwartz, H. A.; Eichstaedt, J. C.; Kern, M. L.; Dziurzynski, L.; Ramones, S. M.; Agrawal, M.; Shah, A.; Kosinski, M.; Stillwell, D.; Seligman, M. E.; et al. 2013. Personality, gender, and age in the language of social media: The openvocabulary approach. *PloS one*, 8(9): e73791.

Štajner, S.; and Yenikent, S. 2021. Why is mbti personality detection from texts a difficult task? In *Proceedings of the 16th conference of the European chapter of the association for computational linguistics: main volume*, 3580–3589.

Sun, X.; Liu, B.; Cao, J.; Luo, J.; and Shen, X. 2018. Who am I? Personality detection based on deep learning for texts. In 2018 IEEE international conference on communications (ICC), 1–6. IEEE.

Susanto, Y.; Livingstone, A. G.; Ng, B. C.; and Cambria, E. 2020. The hourglass model revisited. *IEEE Intelligent Systems*, 35(5): 96–102.

Tausczik, Y. R.; and Pennebaker, J. W. 2010. The psychological meaning of words: LIWC and computerized text analysis methods. *Journal of language and social psychology*, 29(1): 24–54.

Vaswani, A.; Shazeer, N.; Parmar, N.; Uszkoreit, J.; Jones, L.; Gomez, A. N.; Kaiser, Ł.; and Polosukhin, I. 2017. Attention is all you need. *Advances in neural information processing systems*, 30.

Watson, D.; and Clark, L. A. 1992. On traits and temperament: General and specific factors of emotional experience and their relation to the five-factor model. *Journal of personality*, 60(2): 441–476.

Yarkoni, T. 2010. Personality in 100,000 words: A largescale analysis of personality and word use among bloggers. *Journal of research in personality*, 44(3): 363–373.

Zhao, Y.-X.; Zhang, Y.-M.; Song, M.; and Liu, C.-L. 2019. Multi-view semi-supervised 3D whole brain segmentation with a self-ensemble network. In *Medical Image Computing* and Computer Assisted Intervention–MICCAI 2019: 22nd International Conference, Shenzhen, China, October 13–17, 2019, Proceedings, Part III 22, 256–265. Springer.

Index	Segment Content
3	I suspect that my honey is ISFP-ish. Also a person that forces me to lead in relationship. Catastrophe in the making So if no one does anything to you, but you just don't like the person, you'd beat him/her up? With no reason at all? Yeah right, you're mental. And your trolling shit is not fucking funny. Get a A totally random man asked me to marry him. Our customers really xDDD I wonder can one consumpt too much green tea? I've lately addicted on matcha lattes. One cup of matcha is said to equal 10 cups of brewed green tea, and i'm drinking 5-10 matcha lattes daily basis Normally when I have lots of free time and nothing to do, I like to go out for a stroll. I just happened to wake up 8AM, so I took a good nice stroll, maybe worth of 20km, from 9AM to 12AM. Made some So damn happy! Will be seeing one of my favorite bands again next summer!!!!<3<3<3<3<3<3<3<3<3<3<3<3<3<3<3<3<3<
2	The surrounding fields are covered with endless white snow as far as the eye can see. I am very happy. I love winter. :tongue: Everything is snowy white now and the weather is the most brilliant. Loving winter so much. :kitteh: So if no one does anything to you, but you just don't like the person, you'd beat him/her up? With no reason at all? Yeah right, you're mental. And your trolling shit is not fucking funny. Get a We had it pretty bad for few weeks, but it's quite ok now. Though I live much, much more south-east than you do. ^Gonna check out one of local Ju Jutsu dojos tomorrow. I have high hopes, I've heard so much good stuff about Hokutoryu Ju Jutsu. So damn happy! Will be seeing one of my favorite bands again next summer!!!! $<3<3<3<3<3$ I remember you :) – Mods, if he behaves well from now on, will you show mercy? O.W. Bro Did not know that orkhis means testicles in Greek. Bought an orchis (orkidea) today. Very pretty, I hope I don't kill it accidentally. 9w1 here too :) Whaat ? I think I'm pretty good holding with bunnies, cats and babies. You just need to make sure that they don't kick, hit or strangle you, and place them on your chest/body, especially if I'm amused about all these high libido comments. When ya'll turn grumpy and grey old men, and your libido decreases, will you suddenly turn into feminine beings? I know lots of war veterans thatMidnight- *let's just surf around a little before going to bed* After a while: *checks clock* 5:30AM Ooooops?:tongue: I greet hotel staff, cleaners, handymen etc properly every day during my stay. Everyone treats them as part of the wall, as if they don't exist until you need something. Usually the staff are really Funny thing is that Baekhyun doesn't bully Tao that much about his skin color although Tao also has same skin tone as Kai. Baekhyun can be extremely stupid and never thinks what he
0	I suspect that my honey is ISFP-ish. Also a person that forces me to lead in relationship. Catastrophe in the making Kik: domieSkype: domieLine:domie WeChat: treeish Kakao: blackmoraltiger (3 underlines) Always welcoming interesting & random peeps, add away. I need more NTs to my life <— that's me. When others around you get mad or upset or surprised when you reveal your true feelings and thoughts. Still waters run deep. It's evil witchery, of an introvert dating introvert. Trying to keep it lively and happy, but I am no longer able to hide my distress, things get ugly. Which is really bad considering how badly I My Fe is butthurt. Hjekjfdfz! I hate when someone is talking back nonsense. Get your shit done and we all could be happy, no? Football & Introversion Ozil, Ronaldo and football's distrust of introverts — FourFourTwo very good article me thinks. I'd jump into moon for happiness. This would totally work on me. Found a technical bug that no one else had discovered. Hah! Made our IT support speechless, feeling quite proud of myself. Me: *gives negative feedback with normal speech tone* other person: Stop yelling at me! me: to yell means raising one's volume level other person: you're then gifted at nagging quietly me: *sigh* I wonder can one consumpt too much green tea? I've lately addicted on matcha lattes. One cup of matcha is said to equal 10 cups of brewed green tea, and i'm drinking 5-10 matcha lattes daily basis Chewiebon Thanks! Two very lost blueberries haha My best feature though :) Me, me me. Frank Lampard <3 Second that. I love talking about my boobs with female friends, we can go with talking our boobs for hours I have some friends who like to touch their friends' boobs, but I personally don't I'm religious but I don't bother argumenting it or converting anyone. People are just not worth it. Sincerely feel sorry for those who still have faith in people, whether it is for promoting atheism
5	Me: *gives negative feedback with normal speech tone* other person: Stop yelling at me! me: to yell means raising one's volume level other person: you're then gifted at nagging quietly me: *sigh* Haven't posted here for a while. New piccu from today. Chewiebon Thanks! Two very lost blueberries haha My best feature though :) I work in a small convenience store chain. In our shop there's two regular workers and a supervisor (shop manager). Current shop manager is leaving, she's been talking about it once before, and asked I'm religious but I don't bother argumenting it or converting anyone. People are just not worth it. Sincerely feel sorry for those who still have faith in people, whether it is for promoting atheism Wait, what? My internet hubby changed into ENTJ and I only heard about it just now? :D -INTP to the core-Football & Introversion Ozil, Ronaldo and football's distrust of introverts — FourFourTwo very good article me thinks. When others around you get mad or upset or surprised when you reveal your true feelings and thoughts. Still waters run deep. Sport teams are just like any other corporation, who are dependable for the money their clients bring in. If there were no clients, there will be no business, no profit and hence no team either. That