Prompt-based Pseudo-labeling Strategy for Sample-Efficient Semi-Supervised Extractive Summarization

Gauray Sahu

University of Waterloo gaurav.sahu@uwaterloo.ca

Olga Vechtomova

University of Waterloo

Issam H. Laradji ServiceNow Research University of British Columbia

Abstract

Semi-supervised learning (SSL) is a widely used technique in scenarios where labeled data is scarce and unlabeled data is abundant. While SSL is popular for image and text classification, it is relatively underexplored for the task of extractive text summarization. Standard SSL methods follow a teacher-student paradigm to first train a classification model and then use the classifier's confidence values to select pseudolabels for the subsequent training cycle; however, such classifiers are not suitable to measure the accuracy of pseudo-labels as they lack specific tuning for evaluation, which leads to confidence values that fail to capture the semantics and correctness of the generated summary. To address this problem, we propose a prompt-based pseudo-labeling strategy with LLMs that picks unlabeled examples with more accurate pseudo-labels than using just the classifier's probability outputs. Our approach also includes a relabeling mechanism that improves the quality of pseudo-labels. We evaluate our method on three text summarization datasets: TweetSumm, WikiHow, and ArXiv/PubMed. We empirically show that a prompting-based LLM that scores and generates pseudo-labels outperforms existing SSL methods on ROUGE-1, ROUGE-2, and ROUGE-L scores on all the datasets. Furthermore, our method achieves competitive G-Eval scores (evaluation with GPT-4) as a fully supervised method that uses 100% of the labeled data with only 16.67% of the labeled data.

1 Introduction

Text summarization is a crucial task in today's data-driven era. Major enterprises store customer service chatlogs and wish to create an automated text summarization system to enhance the user experience (Feigenblat et al., 2021). With the exponential growth of digital content, the need for automated summarization techniques that

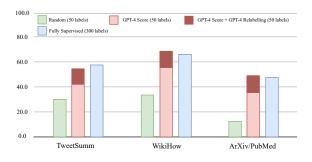


Figure 1: **G-Eval scores of semi-supervised v/s fully supervised models.** The proposed semi-supervised method (middle column for each dataset) combines Pre-Summ's confidence with GPT-4's knowledge to generate better pseudo-labels. The proposed method performs competitively on the three summarization datasets while using $6 \times$ lesser labels than a fully supervised method (rightmost column for each dataset)

swiftly process and distill information has become paramount (Koupaee and Wang, 2018; Cohan et al., 2018). Text summarization systems are broadly categorized into two types: abstractive, where the summaries are concise *paraphrases* of the original text (Barzilay and McKeown, 2005; Nallapati et al., 2016), and extractive, where the summaries combine existing sentences *verbatim* from the original text (Radev et al., 2004; Li et al., 2006; Wong et al., 2008). While both systems have their advantages, in today's fast-paced lifestyle, extractive summarization systems have become increasingly relevant as they are fast and interpretable while preserving the source integrity and reducing potential misinterpretation.

Obtaining a large annotated extractive summarization dataset to train a fully supervised model is financially expensive and it also incurs a high cost of human labor (Wang et al., 2022b). Real-life scenarios often have a small labeled set alongside a large pool of unlabeled data. Semi-supervised learning (SSL) has been successfully used in such scenarios for images and text classification (Guil-

laumin et al., 2010; Gong et al., 2016; Liu et al., 2020; Miyato et al., 2016; Xu et al., 2017), but it is relatively underexplored for extractive text summarization. In this work, we focus on extractive text summarization using SSL techniques.

Standard deep learning-based methods reformulate extractive summarization as a binary text classification problem: given a sentence in the input document, predict its likelihood of appearing in the output summary (Amini and Gallinari, 2001; Wong et al., 2008). SSL techniques, in particular, follow a teacher-student paradigm to train a classifier on the limited labeled data first to generate pseudo-labels for the unlabeled set and then use the same classifier's confidence values to select the best pseudo-labels for the next training cycle. Most recently, Liu and Lapata (2019) and Zhuang et al. (2023) employed this strategy using large language models (LLMs) like BERT (Devlin et al., 2019) as their backbones. While these works have shown promising results, the underlying classification model is not suitable to determine the accuracy of pseudo-labels because it lacks specific fine-tuning for measuring pseudo-label accuracy. On the other hand, recent instruction-tuned LLMs like GPT-4 (OpenAI, 2023) and LLaMA-2 (Touvron et al., 2023) have been successfully used for generating pseudo-labels and evaluation for a wide range of tasks (Sahu et al., 2022, 2023; Dziri et al., 2023; Mishra et al., 2023; Liu et al., 2023; Zhang et al., 2023a).

Motivated by the success, this work uses a generative LLM like GPT-4 to improve the process of pseudo-labeling during the training phase of an SSL algorithm. Scoring all the pseudo-labels with LLMs can quickly get expensive as the number of pseudo-labels increases, so we first use the classification model's confidence values to shortlist a fixed number of pseudo-labels. Then, we prompt GPT-4 with specific instructions to score the pseudo-labels and select top-n pseudo-labels to include in the subsequent training cycle. Our method also includes a prompt-based relabeling mechanism that improves pseudo-labels' accuracy.

We evaluate our approach on three text summarization datasets: TweetSumm (Feigenblat et al., 2021), WikiHow (Koupaee and Wang, 2018), and ArXiv/PubMed (Cohan et al., 2018). We show that our method enhances the performance of a standard teacher-student pipeline to achieve competitive performance to that of a fully supervised model while using $6 \times$ less labeled data. Figure 1 further demon-

strates the effectiveness of our method. In summary, we 1) propose a prompt-based pseudo-label selection strategy for semi-supervised extractive text summarization. 2) We also propose a relabeling mechanism using an LLM (such as GPT-4) to generate high-quality summaries for unlabeled examples. 3) Finally, we show that our method is more sample-efficient and outperforms prior semi-supervised methods for extractive summarization on ROUGE-1, ROUGE-2, ROUGE-L, and G-Eval scores across three benchmark datasets.

2 Related Work

The earliest works on extractive text summarization use unsupervised and supervised algorithms to extract sentence and word-level features. Some early examples of unsupervised approaches include using graph-based ranking techniques like LexRank (Erkan and Radev, 2004) and external knowledge from Wikipedia (Sankarasubramaniam et al., 2014), and fuzzy-logic systems (Kyoomarsi et al., 2008; Suanmali et al., 2009). While these methods improve coherency and reduce redundancy, they rely on surface-level features and cannot handle dangling anaphoras. Our method combines richer sentence representations of pretrained language models like BERT and DistilBERT (Sanh et al., 2019) with GPT-4, which has recently been shown to help in anaphora resolution (Shen and Elhoseiny, 2023).

Prior supervised approaches use probabilistic support vector machines (Wong et al., 2008), Bayes rule (Neto et al., 2002), conditional random fields (Svore et al., 2007), and more recently, pretrained language models like BERT (Liu and Lapata, 2019; Pilault et al., 2020; Zhong et al., 2020) for the task. While supervised methods provide better representation for sentence selection, they need large human-annotated datasets for training, which can be financially expensive to gather. To address this problem, Zhuang et al. (2023) explore the semi-supervised setting and propose a novel objective function to improve the pretraining of BERT for dialog summarization. Their method significantly improves over the traditional pretraining process; however, it lacks flexibility and is heavily tailored for dialog summarization. Our method uses a generic prompt-based strategy with GPT-4 that can be easily adapted across different domains. Additionally, our method uses less data and generates higher-quality pseudo-labels.

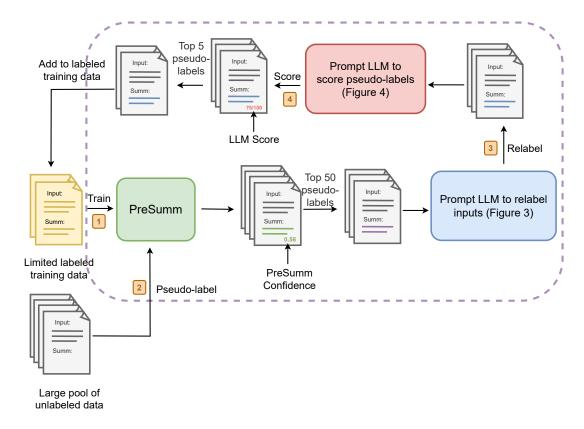


Figure 2: **Proposed method.** Our approach has four main stages. **Stage 1:** train a teacher model M (PreSumm) on the limited labeled dataset. **Stage 2:** generate pseudo-labels for the unlabeled set with M and shortlist 50 based on teacher confidence (see Equation 2). **Stage 3:** prompt an off-the-shelf LLM like GPT-4 to generate an extractive summary of the shortlisted documents from Stage 2. **Stage 4:** score the pseudo-labels in Stage 3 by prompting an LLM and select the top 5. These summaries are then added to the training data for the next iteration.

With the recent advancements in generative language modeling, a new body of literature using GPT-like models for summarization has emerged. However, they have been focused primarily on abstractive setups (Dou et al., 2021; Wang et al., 2022a; Keswani et al., 2024), which makes them prone to hallucination and potential misinterpretation of the original text. Zhang et al. (2023b) propose an extract-then-generate method where they use in-context learning to generate extractivesummary-guided abstractive summaries. However, since they operate in a fully-supervised setting, the method suffers from scalability issues for large datasets. Mishra et al. (2023) propose LLM pseudolabeling for semi-supervised dialog summarization, but our proposed method is more sample-efficient as we use fewer labeled and unlabeled examples.

3 Methodology

This section describes our approach for semisupervised extractive text summarization. As shown in Figure 2, we employ a teacher-student training framework and divide our pipeline into four stages. **First**, we train a teacher model on the available labeled examples. **Second**, we use the trained model to generate pseudo-labels for the unlabeled set and shortlist 50 pseudo-labels based on the model's confidence. **Third**, we prompt a generative LLM like GPT-4 to relabel the shortlisted pseudo-labels. **Lastly**, we prompt the LLM to score the new pseudo-labels and select the top 5 to include in the next training cycle. The following sections describe individual stages in more detail.

3.1 Stage 1: Training the Teacher Model

First, we train a fully-supervised model M (teacher) on the set of available labeled examples D_l . We use PreSumm (Liu and Lapata, 2019) as our summarization model M as it has been shown to perform well for extractive summarization. Notably, PreSumm reformulates the task of generating extractive summaries to binary classification, where, for each sentence in the input document, the model predicts if it will be present in the output summary. Then, the model combines the top-n sentences with the highest probabilities in their order

Input Prompt:

Below is an instruction that describes a task. Write a response that appropriately completes the request.

```
Text to summarize:

1. <Line 1 of the input text>
2. <Line 2 of the input text>
3. <Line 3 of the input text>
.
.
N. <Line N of the input text>
```

For each sentence in the input text, output the probability of it appearing in the summary such that the summary captures the key points of the text. Output in the format <line id>. <probability>.

Response:

```
1. 0.9
2. 0.1
3. 0.8
.
```

Figure 3: **Prompt for generating pseudo-labels.** We attach a line ID to each sentence in the input document and instruct GPT-4 to use those line IDs in its response.

of appearance in the original text to construct the extractive summary.

3.2 Stage 2: Generating Pseudo-labels using the Teacher Model

We use the teacher model M to generate pseudo-labels for the unlabeled set D_u . Next, we shortlist a subset of 50 pseudo-labels with the highest teacher confidence. We compute the teacher confidence for a generated summary (a.k.a pseudo-label) as follows: let p_{ij} denote the probability with which the i-th sentence s_i in an unlabeled document u_j is present in its summary S_j , and let $\mathbbm{1}$ denote the indicator function defined as defined in Equation 1.

$$\mathbb{1}(s_i) = \begin{cases} 1, & \text{if } s_i \in S \\ 0, & \text{otherwise} \end{cases}$$
(1)

We then compute the teacher confidence for the pseudo-label S_j by averaging the probabilities of selected sentences. Formally, we define the teacher confidence (C_j) for an input text u_j as follows:

$$C_{j} = \frac{\sum_{i=1}^{|u_{j}|} \mathbb{1}(s_{i}) \cdot p_{ij}}{n},$$
 (2)

where $|u_j|$ denotes the number of sentences in the unlabeled document u_j and n is the number of sentences in the generated summary.

Input Prompt: Below is an instruction that describes a task. Write a response that appropriately completes the request. Text to summarize: <Input Conversation/Text to Summarize> Summary: <Summary to evaluate> Provide a rating between 0-100 based on the following criteria: 1) The summary should be concise... 2) The summary should capture ... 3) The summary should be extractive, i.e.,... 4) The response should be strictly numerical. Check very carefully before giving your rating.

Response:

85

Figure 4: **Prompt for scoring pseudo-labels.** The prompt has two main parts: Part 1 contains a text and summary pair, and Part 2 lists the evaluation criteria. **Note:** Refer to Section 3.4 for complete details on the evaluation criteria.

We will show in Section 5 that shortlisting a subset of pseudo-labels helps make our method more sample-efficient, as we avoid relabeling a large unlabeled pool. This ultimately minimizes our LLM usage cost in the subsequent stages.

3.3 Stage 3: LLM Relabeling of Teacher's Pseudo-labels

After selecting the top 50 pseudo-labels using teacher confidence defined in Equation 2, we prompt an LLM (GPT-4, in our case) to generate a summary for each shortlisted unlabeled example. This effectively relabels the pseudo-label from Stage 2. Specifically, we follow the prompt template in Figure 3 when generating summaries using GPT-4, which uses the same mechanism as PreSumm, i.e., we instruct GPT-4 to output probabilities for each sentence in the input document and then concatenate the top-n lines in their order of appearance in the input text.

3.4 Stage 4: LLM Scoring of Pseudo-labels

In the last stage of our pipeline, we prompt GPT-4 as shown in Figure 4 to output a rating between 0-100 for the pseudo-labels from Stage 3. Specifically, we list the following criteria for evaluating the pseudo-labels:

• The summary should be concise, ideally with less than *k* sentences.

Algorithm 1: An algorithm for prompt-based semi-supervised text summarization

```
Input : Labeled Data D_l, Unlabeled Data D_u, Number of cycles N_{cycles}
```

Output: Trained summarization model M

- The summary should capture the key points from the input text. Do not penalize if it doesn't include any minor additional details.
- The summary should be extractive, i.e., directly taken from the conversation without any modifications or removal of symbols.
- The response should contain only the numerical rating.

Here, k is a hyperparameter chosen based on the average summary length in the dataset. Finally, we choose the top 5 pseudo-labeled examples with the highest GPT-4 scores and append them to the existing labeled set D_l for the next training cycle.

We repeat Stages 1-4 N_{cycles} times to improve the initial summarization model M and use the model obtained after the last cycle for generating summaries for the unseen test set. Algorithm 1 also provides an overview of the proposed semi-supervised approach. To note, $M(D_l)$ denotes generating summaries for D_l using M, and LLM(Pseudos) denotes the prompt-based relabeling of pseudo-labels from Stage 2. Furthermore, $TopK(\cdot)$ denotes scoring pseudo-labels (based on teacher confidence in Stage 2 and GPT-4 in Stage 4) and selecting the top K pseudo-labels.

4 Experimental Setup

This section describes our experimental setup, including the datasets, training and evaluation details,

	TweetSumm	WikiHow	ArXiv/PubMed
# Train	858	168,000	300,000
# Valid	100	6,000	12,500
# Test	100	6,000	12,500

Table 1: Statistics of the text summarization datasets we use in our experiments.

and the baselines used.

4.1 Datasets

We use three datasets for extractive summarization.

- 1) TweetSumm (Feigenblat et al., 2021) is a real-world customer service chat dataset. The dataset has 1100 conversations between a customer and an agent, and each conversation has three human-annotated extractive summaries. The training set has 858 dialogs, out of which we randomly sample a subset of 50 examples as the initial training set and treat the remaining as the unlabeled set. We use the official validation and test sets for evaluation.
- 2) WikiHow (Koupaee and Wang, 2018) contains WikiHow articles with their headlines as abstractive summaries. The dataset has over 180k articles, with around 168k training articles and 6000 test and validation articles.
- 3) ArXiv/PubMed (Cohan et al., 2018) is a collection of scientific articles from PubMed and ArXiv with their abstracts as their summaries. The dataset has close to 325k articles, with nearly 300k training articles and 12.5k test and validation articles.

Table 1 summarizes the dataset statistics. Notably, the WikiHow and ArXiv/PubMed datasets do not have extractive labels. Therefore, we follow the same steps as the original PreSumm paper (Liu and Lapata, 2019) to obtain the ground truth extractive labels. Additionally, due to the large training corpus size for WikiHow and ArXiv/PubMed, we limit the pool of unlabeled examples by randomly sampling a subset of 1,000 articles in each training cycle.

We choose the above three datasets to cover a diverse set of scenarios: TweetSumm contains real-world conversations and human-annotated extractive summaries, WikiHow contains medium-sized documents, and ArXiv/PubMed contains long documents and summaries.

	1	TweetSumm			WikiHow			ArXiv/Pubmed		
Method	R-1 (%)	R-2 (%)	R-L (%)	R-1 (%)	R-2 (%)	R-L (%)	R-1 (%)	R-2 (%)	R-L (%)	
			Dis	$tilBERT_{base}$						
Random	36.7 (1.5)	25.4 (1.4)	36.7 (1.3)	19.7 (1.4)	1.5 (1.1)	7.2 (1.3)	19.5 (1.3)	2.9 (0.9)	7.8 (1.2)	
Confidence	43.5 (1.4)	35.1 (1.2)	46.8 (1.1)	21.3 (0.4)	3.7(0.8)	10.3 (1.0)	23.4 (1.1)	5.2 (0.7)	12.5 (1.1)	
+ G-4 relabeling	55.4 (1.3)	46.7 (0.6)	56.1 (0.9)	22.1 (0.4)	5.7 (0.6)	13.5 (0.7)	23.8 (0.8)	7.3 (1.3)	15.3 (0.8)	
Confidence + G-4 score	46.8 (1.3)	37.4 (0.4)	48.3 (1.2)	21.7 (0.9)	$\overline{4.6 (0.4)}$	$\overline{12.1\ (1.1)}$	24.1 (0.9)	$\overline{6.7 (0.3)}$	13.8 (1.4)	
+ G-4 relabeling (Ours)	57.6 (1.2)	46.3 (1.7)	56.2 (1.3)	22.7 (0.3)	5.9 (0.4)	13.8 (0.5)	24.7 (0.9)	8.1 (1.3)	15.9 (0.8)	
\mathbf{BERT}_{base}										
TSL (50:500)	49.0	37.7	48.2	-	_	-	_	-	-	
Random	45.4 (1.4)	32.4 (1.9)	42.5 (1.8)	22.1 (1.7)	2.4 (1.5)	9.6 (1.5)	23.3 (1.4)	6.1 (1.2)	12.4 (1.3)	
Confidence	49.7 (1.6)	39.5 (1.4)	49.4 (1.3)	24.5 (0.6)	4.8 (1.1)	12.8 (1.0)	27.6 (1.1)	7.7 (0.7)	14.2 (1.2)	
+ G-4 relabeling	57.8 (1.2)	50.3 (0.5)	58.9 (1.2)	26.4 (0.3)	7.3 (0.5)	16.4 (0.8)	28.7 (0.9)	9.5 (1.1)	17.1 (0.8)	
Confidence + G-4 score	52.3 (1.6)	42.8 (0.7)	51.0 (1.4)	25.2 (0.7)	5.6 (0.5)	13.1 (1.0)	27.7 (0.9)	7.9(0.2)	15.5 (1.3)	
+ G-4 relabeling (Ours)	58.9 (1.4)	50.4 (0.8)	59.4 (1.5)	26.1 (0.4)	7.2 (0.6)	15.9 (0.9)	29.1 (0.7)	9.7 (1.2)	17.7 (0.6)	

Table 2: Mean (Std.) ROUGE F-1 scores of different pseudo-labeling strategies for the three datasets. R-1, R-2, and R-L denote ROUGE-1, ROUGE-2, and ROUGE-L metrics, respectively. Refer to Section 4.3 for method details. **Bold** indicates the best-performing and <u>underline</u> denotes the second-best performing method, respectively.

	TweetSumm		WikiHow		ArXiv/Pubmed	
Method	R-2	G-Eval	R-2	G-Eval	R-2	G-Eval
PreSumm (50 labels)	37.1 (1.1)	29.3 (0.6)	3.2 (0.8)	31.2 (1.7)	7.3 (0.9)	11.4 (2.3)
PreSumm (300 labels)	51.1 (2.1)	58.7 (1.3)	7.6 (0.6)	66.7 (1.2)	10.8 (0.9)	48.5 (3.4)
Random	32.4 (1.9)	31.1 (1.2)	2.4 (1.5)	34.7 (1.8)	6.1 (0.2)	14.1 (2.7)
Confidence + G-4 score	42.8 (0.7)	43.8 (0.7)	5.6 (0.5)	57.5 (1.4)	7.9 (0.2)	37.1 (1.8)
+ G-4 relabeling (Ours)	50.4 (0.8)	56.3 (0.9)	7.2 (0.6)	69.3 (2.1)	9.7 (1.2)	49.3 (1.4)

Table 3: Fully-supervised methods (first two rows) v/s semi-supervised approaches (bottom two rows). All models use $BERT_{base}$ as PreSumm's backbone. The number of labeled examples for fully supervised models is shown in brackets. The semi-supervised methods use 50 labeled and 250 unlabeled examples.

4.2 Training and Evaluation Details.

Training. We use the TransformerSum repository ¹ to implement our training pipeline. We use Pre-Summ as our teacher model M and experiment with two backbones: distilbert-base-uncased and bert-base-uncased. We fix the size of the labeled set D_l to 50 for all the datasets and set N_{cycles} to 50. We add 5 pseudo-labels to the training set in each cycle, thus resulting in a final training set size of 300 (50 labeled + 250 pseudo-labeled examples.) We set the summary size k to 4 for TweetSumm and 8 for WikiHow and ArXiv/PubMed. We base these summary sizes on the average summary size of the labeled training set.

We start with a learning rate of 2×10^{-5} on all the datasets and use a cyclic learning rate scheduler during training (Smith, 2015), which is the default setting in TransformerSum. Additionally, we use AdamW as our optimizer with

 $\epsilon=1\times 10^{-8}, \beta_1=0.9, \beta_2=0.99$. We train all our models on a single V100 GPU with 12G VRAM. We repeat each experiment for three different seeds and report the mean and standard deviation in our results unless otherwise stated.

Evaluation. First, we use the standard ROUGE-n (R-n) and ROUGE-L (R-L) F1 scores (Lin, 2004) on the test set to evaluate summary quality. ROUGE-n measures the n-gram overlap between the predicted and the ground truth summaries, whereas ROUGE-L also takes into consideration the order of n-grams. We use pyrouge to compute ROUGE scores in our setup and report them in Table 2.

Additionally, we use G-Eval (Liu et al., 2023) for evaluation, which is an evaluation framework using an LLM like GPT-4. We use G-Eval as it substantially surpasses ROUGE scores and previous model-based evaluation metrics, such as BERTScore (Zhang et al., 2019) and BARTScore (Yuan et al., 2021), for summarization. More importantly, it is shown to be better aligned with human preferences than the existing automated evaluation metrics for text summarization. We report our G-Eval results in Table 3

4.3 Baselines

We compare our method with the following baselines: 1) **PreSumm** (Liu and Lapata, 2019). The original PreSumm model that pretrains a BERT model for summarization. We train two PreSumm models – one on a limited training set with 50 labeled examples to match the starting point of our semi-supervised setting and another with 300 la-

https://transformersum.readthedocs.io/en/ latest/

beled examples, the same as the dataset size at the end of our training cycle. **2) Teacher-Student Learning (TSL)** (Zhuang et al., 2023). Current state-of-the-art semi-supervised method on Tweet-Summ. The teacher-student learning framework uses a similar formulation for computing model confidence to ours, as given below:

$$C_j = \sum_{i=1}^{n} (C_{ij})/n_j$$
 (3)

In Equation 3, $C_{ij} = p_{ij}q_{ij} + (1 - p_{ij})(1 - q_{ij})$, where p_{ij} is the probability of sentence i being selected for summary for dialog j estimated by the teacher model, and $q_{ij} = 1$ if p_{ij} in top 4, else 0. We report the performance of the TSL (50:500) model from the paper, as it was the closest to our setup (50 labeled examples + 500 unlabeled examples). 3) Confidence + G-4 relabeling + G-4 score (Ours). Our proposed method following the methodology in Section 3. We first use the Pre-Summ teacher model to shortlist 50 pseudo-labels (Stage 1 and 2), relabel them using GPT-4 (Stage 3), and then select the top 5 using GPT-4 score (Stage 4). 4) Confidence + G-4 score. We skip Stage 3 from 3) to directly score the top 50 Pre-Summ pseudo-labels using GPT-4. We run this baseline to measure the effect of relabeling in our pipeline. 5) Confidence + G-4 relabeling. We skip Stage 4 from 3) and select the final 5 pseudo-labels based on PreSumm confidence. We run this baseline to measure the importance of the scoring mechanism. 6) Confidence. We skip Stage 3 and 4 from from 3) and select 5 PreSumm pseudo-labels based on PreSumm confidence. 7) Random. Same as 6) but instead of using teacher confidence defined in Equation 2, we randomly select five PreSumm pseudo-labels to include in each cycle.

5 Results

We now discuss results in Table 2 and Table 3. Table 2 reports the ROUGE scores for different pseudo-labeling strategies for the three datasets. All the methods operate in (50:250) setup, except TSL (50:500), which uses 500 unlabeled examples. Notably, Table 2 has two blocks of results, one for DistilBERT $_{base}$ as the backbone of the PreSumm model and another for BERT $_{base}$ as the PreSumm backbone. Table 3 compares G-Eval scores of our semi-supervised approach with fully-supervised setups.

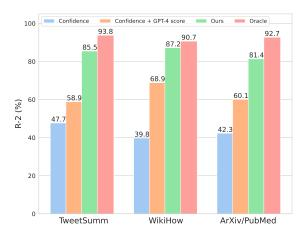


Figure 5: Quality of selected pseudo-labels for different strategies. The y-axis denotes the ROUGE-2 scores of the top 5 pseudo-labels computed against the respective ground truth summaries. All results are for BERT_{base} as the backbone for PreSumm and three random seeds. Refer to Section 5.1 for complete details.

5.1 Comparison of Pseudo-label Selection Strategies

Referring to Table 2, we note that all pseudo-label selection strategies outperform the random baseline. The "Random" baseline performs worse than "PreSumm (50 labels)" on all datasets (R-2 in Table 2 v/s R-2 in Table 3), meaning that the *majority* of the shortlisted PreSumm pseudo-labels are low-quality. Using teacher confidence leads to slight performance gains on all the datasets, and adding GPT-4 score further improves the results ("Confidence" v/s "Confidence + G-4 score" in Table 2). These improvements indicate that the shortlisted PreSumm pseudo-labels include some good-quality pseudo-labels, too, and using GPT-4 to rate those pseudo-labels is crucial to picking them.

To further confirm our findings, we conduct a qualitative study, where we compute the ROUGE scores of the final 5 pseudo-labels for each method against the respective ground truth summaries, and Figure 5 shows the mean ROUGE-2 of the five selected pseudo-labels. To clarify, we obtained the "Oracle" results by directly selecting the final 5 pseudo-labels using ROUGE-2 scores computed against the ground truth. We note a stark difference between "Confidence" and "Oracle," which shows that relying solely on teacher confidence consistently leads to a selection of low-quality pseudolabels. Combining GPT-4 score with teacher confidence is effective ("Confidence + G-4 score"), and adding the GPT-4 relabeling greatly boosts the quality of selected pseudo-labels ("Ours").

5.2 Effect of Relabeling

Referring to Tables 2 and 3, we observe that relabeling with GPT-4 leads to a significant boost in the summarization performance in terms of both ROUGE scores and G-Eval. When using BERT_{base} as the backbone, we note that the ROUGE-1 improves from 52.3 to 58.9 on the TweetSumm dataset, 25.2 to 26.1 on the WikiHow dataset, and 27.7 to 29.1 on the ArXiv/PubMed dataset. GPT-4 relabeling is also effective when using teacher confidence without GPT-4 score ("Confidence" v/s "Confidence + G-4 relabeling"). Our previous qualitative study also supports these results, showing that relabeling improves the quality of pseudo-labels. We observe similar trends when using DistilBERT_{base} as PreSumm's backbone.

We conduct additional testing to analyze the performance of our best- and second-best-performing models, both of which involve relabeling. We find that the p-value < 0.016 for Welch's test for an R-1 of 58.9 (1.4) for "Confidence + G-4 score + G-4 relabelling" v/s 57.8 (1.2) for "Confidence + G-4 relabeling" on the TweetSumm dataset, denoting the differences are significant. We conduct similar tests on the other two datasets and find that the differences between best- and second-best performing models are significant.

5.3 On Sample Efficiency of Different Approaches

Referring to Table 3, we now analyze the sample efficiency of different learning algorithms. For fully supervised methods, we note that including more labeled examples improves G-Eval and ROUGE scores across the board ("PreSumm (50 labels)" v/s "PreSumm (300 labels)"). Our semi-supervised approach using 50 labels with GPT-4 relabeling and GPT-4 score achieves competitive performance to the fully supervised PreSumm model trained on 300 labels. Notably, we get better G-Eval scores than "PreSumm (300 labels)" on WikiHow and ArXiv/PubMed datasets and are competitive on TweetSumm. This is encouraging, as "PreSumm (300 labels)" approximates the best-case scenario of 100% high-quality labels in the training set.

To better understand sample efficiency, we plot the R-1 scores against the number of training cycles, as shown in Figure 6. We note that the "Random" setting is highly unstable, which further explains its worse performance than the "PreSumm (50 labels)" model. Next, "Confidence + G-4 score"

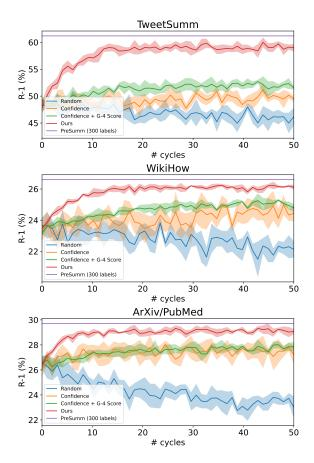


Figure 6: **ROUGE-1 curves v/s # cycles.** All results for BERT $_{base}$ as the backbone for PreSumm. The curves are averaged for three seeds (the width denotes the std).

slightly improves over "Confidence" on Tweet-Summ and WikiHow, but more importantly, it is consistently more stable. Finally, our method with GPT-4 scoring and relabeling not only significantly boosts the R-1 scores (visible gap between "Ours" and the rest) but also does so at a much faster rate. For all the datasets, our method peaks and stabilizes under 20 cycles (100 pseudo-labels), further endorsing the sample efficiency of our method compared to other approaches.

6 Conclusion

To conclude, we propose a novel prompt-based pseudo-labeling strategy for semi-supervised extractive text summarization. Our method effectively combines teacher confidence and knowledge of LLMs like GPT-4 to improve pseudo-labeling in low-resource summarization setups. Adding a GPT-4 critic to relabel and rank pseudo-labels leads to highly performant summarization models that are competitive with their fully supervised counterparts while utilizing $6\times$ fewer labeled examples.

Limitations

Our results indicate a promising potential to use LLMs for semi-supervised extractive text summarization; however, this work has a few limitations, as detailed in this section.

First, we rely completely on GPT's pseudolabels for scoring and relabelling, which is not perfect and we do not currently have a way to automatically judge them. We need a human in the loop to judge the quality of such pseudo-labels. GPT-4 is also a closed-source model, and the performance of open-source models for the task is worth exploring.

Second, we can also potentially improve the sample efficiency of the model. Currently, we relabel all the top 50 pseudo-labels selected by PreSumm in Stage 3. This is cheaper than pseudo-labeling all the pseudo-labels, but there's a chance that GPT-4 relabels an already good-quality summary, as we note from our analysis that the initial shortlist contains some good pseudo-labels. Therefore, we can develop an additional strategy to decide whether to relabel a given pseudo-label. Such a method would further reduce costs for using closed-source models like GPT-4. We hope this work furthers research toward incorporating LLMs to address such problems for low-resource semi-supervised tasks.

Ethics Statement

We use GPT to generate new examples, and even though GPT-4 is instruction-tuned, some generations might depict undesirable biases with respect to the current objective. For the stated reason, we recommend using our proposed models with human monitoring when employing the method for real-world settings. Practitioners may also consider explicitly debiasing language models for their specific use cases (Barikeri et al., 2021; Schick et al., 2021).

References

- Massih-Reza Amini and Patrick Gallinari. 2001. Automatic text summarization using unsupervised and semi-supervised learning. In *Principles of Data Mining and Knowledge Discovery: 5th European Conference, PKDD 2001, Freiburg, Germany, September 3–5, 2001 Proceedings 5*, pages 16–28. Springer.
- Soumya Barikeri, Anne Lauscher, Ivan Vulić, and Goran Glavaš. 2021. Redditbias: A real-world resource for bias evaluation and debiasing of conversational language models. *arXiv preprint arXiv:2106.03521*.

- Regina Barzilay and Kathleen R McKeown. 2005. Sentence fusion for multidocument news summarization. *Computational Linguistics*, 31(3):297–328.
- Arman Cohan, Franck Dernoncourt, Doo Soon Kim, Trung Bui, Seokhwan Kim, Walter Chang, and Nazli Goharian. 2018. A discourse-aware attention model for abstractive summarization of long documents. In Proceedings of the 2018 Conference of the North American Chapter of the Association for Computational Linguistics: Human Language Technologies, Volume 2 (Short Papers), pages 615–621, New Orleans, Louisiana. Association for Computational Linguistics.
- Jacob Devlin, Ming-Wei Chang, Kenton Lee, and Kristina Toutanova. 2019. Bert: Pre-training of deep bidirectional transformers for language understanding. In Proceedings of the 2019 Conference of the North American Chapter of the Association for Computational Linguistics: Human Language Technologies, Volume 1 (Long and Short Papers), pages 4171– 4186.
- Zi-Yi Dou, Pengfei Liu, Hiroaki Hayashi, Zhengbao Jiang, and Graham Neubig. 2021. Gsum: A general framework for guided neural abstractive summarization. In *Proceedings of the 2021 Conference of the North American Chapter of the Association for Computational Linguistics: Human Language Technologies*, pages 4830–4842.
- Nouha Dziri, Ximing Lu, Melanie Sclar, Xiang Lorraine Li, Liwei Jian, Bill Yuchen Lin, Peter West, Chandra Bhagavatula, Ronan Le Bras, Jena D Hwang, et al. 2023. Faith and fate: Limits of transformers on compositionality. *arXiv preprint arXiv:2305.18654*.
- Günes Erkan and Dragomir R. Radev. 2004. Lexrank: graph-based lexical centrality as salience in text summarization. *J. Artif. Int. Res.*, 22(1):457–479.
- Guy Feigenblat, Chulaka Gunasekara, Benjamin Sznajder, Sachindra Joshi, David Konopnicki, and Ranit Aharonov. 2021. TWEETSUMM a dialog summarization dataset for customer service. In *Findings of the Association for Computational Linguistics: EMNLP 2021*, pages 245–260, Punta Cana, Dominican Republic. Association for Computational Linguistics.
- Chen Gong, Dacheng Tao, Stephen J Maybank, Wei Liu, Guoliang Kang, and Jie Yang. 2016. Multi-modal curriculum learning for semi-supervised image classification. *IEEE Transactions on Image Processing*, 25(7):3249–3260.
- Matthieu Guillaumin, Jakob Verbeek, and Cordelia Schmid. 2010. Multimodal semi-supervised learning for image classification. In 2010 IEEE Computer society conference on computer vision and pattern recognition, pages 902–909. IEEE.
- Gunjan Keswani, Wani Bisen, Hirkani Padwad, Yash Wankhedkar, Sudhanshu Pandey, and Ayushi Soni. 2024. Abstractive long text summarization using

- large language models. *International Journal of Intelligent Systems and Applications in Engineering*, 12(12s):160–168.
- Mahnaz Koupaee and William Yang Wang. 2018. Wikihow: A large scale text summarization dataset. *arXiv* preprint arXiv:1810.09305.
- Farshad Kyoomarsi, Hamid Khosravi, Esfandiar Eslami, Pooya Khosravyan Dehkordy, and Asghar Tajoddin. 2008. Optimizing text summarization based on fuzzy logic. In *Seventh IEEE/ACIS International Conference on Computer and Information Science (icis 2008)*, pages 347–352. IEEE.
- Wenjie Li, Mingli Wu, Qin Lu, Wei Xu, and Chunfa Yuan. 2006. Extractive summarization using interand intra-event relevance. In *Proceedings of the 21st International Conference on Computational Linguistics and 44th Annual Meeting of the Association for Computational Linguistics*, pages 369–376.
- Chin-Yew Lin. 2004. ROUGE: A package for automatic evaluation of summaries. In *Text Summarization Branches Out*, pages 74–81, Barcelona, Spain. Association for Computational Linguistics.
- Quande Liu, Lequan Yu, Luyang Luo, Qi Dou, and Pheng Ann Heng. 2020. Semi-supervised medical image classification with relation-driven self-ensembling model. *IEEE transactions on medical imaging*, 39(11):3429–3440.
- Yang Liu, Dan Iter, Yichong Xu, Shuohang Wang, Ruochen Xu, and Chenguang Zhu. 2023. G-eval: NLG evaluation using gpt-4 with better human alignment. In *Proceedings of the 2023 Conference on Empirical Methods in Natural Language Processing*, pages 2511–2522, Singapore. Association for Computational Linguistics.
- Yang Liu and Mirella Lapata. 2019. Text summarization with pretrained encoders. In *Proceedings of the 2019 Conference on Empirical Methods in Natural Language Processing and the 9th International Joint Conference on Natural Language Processing (EMNLP-IJCNLP)*, pages 3730–3740, Hong Kong, China. Association for Computational Linguistics.
- Nishant Mishra, Gaurav Sahu, Iacer Calixto, Ameen Abu-Hanna, and Issam H Laradji. 2023. Llm aided semi-supervision for extractive dialog summarization. *arXiv preprint arXiv:2311.11462*.
- Takeru Miyato, Andrew M Dai, and Ian Goodfellow. 2016. Adversarial training methods for semi-supervised text classification. *arXiv* preprint *arXiv*:1605.07725.
- Ramesh Nallapati, Bowen Zhou, Cicero dos Santos, Çağlar Gülçehre, and Bing Xiang. 2016. Abstractive text summarization using sequence-to-sequence rnns and beyond. In *Proceedings of the 20th SIGNLL Conference on Computational Natural Language Learning*, pages 280–290.

- Joel Larocca Neto, Alex A Freitas, and Celso AA Kaestner. 2002. Automatic text summarization using a machine learning approach. In *Advances in Artificial Intelligence: 16th Brazilian Symposium on Artificial Intelligence, SBIA 2002 Porto de Galinhas/Recife, Brazil, November 11–14, 2002 Proceedings 16*, pages 205–215. Springer.
- R OpenAI. 2023. Gpt-4 technical report. *arXiv*, pages 2303–08774.
- Jonathan Pilault, Raymond Li, Sandeep Subramanian, and Christopher Pal. 2020. On extractive and abstractive neural document summarization with transformer language models. In *Proceedings of the 2020 Conference on Empirical Methods in Natural Language Processing (EMNLP)*, pages 9308–9319.
- Dragomir Radev, Timothy Allison, Sasha Blair-Goldensohn, John Blitzer, Arda Çelebi, Stanko Dimitrov, Elliott Franco Drabek, Ali Hakim, Wai Lam, Danyu Liu, et al. 2004. Mead-a platform for multi-document multilingual text summarization. In *Proceedings of the Fourth International Conference on Language Resources and Evaluation (LREC'04)*.
- Gaurav Sahu, Pau Rodriguez, Issam Laradji, Parmida Atighehchian, David Vazquez, and Dzmitry Bahdanau. 2022. Data augmentation for intent classification with off-the-shelf large language models. In *Proceedings of the 4th Workshop on NLP for Conversational AI*, pages 47–57, Dublin, Ireland. Association for Computational Linguistics.
- Gaurav Sahu, Olga Vechtomova, Dzmitry Bahdanau, and Issam H Laradji. 2023. Promptmix: A class boundary augmentation method for large language model distillation. *arXiv preprint arXiv:2310.14192*.
- Victor Sanh, Lysandre Debut, Julien Chaumond, and Thomas Wolf. 2019. Distilbert, a distilled version of bert: smaller, faster, cheaper and lighter. *arXiv* preprint arXiv:1910.01108.
- Yogesh Sankarasubramaniam, Krishnan Ramanathan, and Subhankar Ghosh. 2014. Text summarization using wikipedia. *Information Processing & Management*, 50(3):443–461.
- Timo Schick, Sahana Udupa, and Hinrich Schütze. 2021. Self-diagnosis and self-debiasing: A proposal for reducing corpus-based bias in nlp. *Transactions of the Association for Computational Linguistics*, 9:1408–1424.
- Xiaoqian Shen and Mohamed Elhoseiny. 2023. Large language models as consistent story visualizers. *arXiv preprint arXiv:2312.02252*.
- Leslie N Smith. 2015. Cyclical learning rates for training neural networks. arxiv. *Preprint at https://arxiv.org/abs/1506.01186*.
- Ladda Suanmali, Mohammed Salem Binwahlan, and Naomie Salim. 2009. Sentence features fusion for text summarization using fuzzy logic. In 2009 Ninth

- International Conference on Hybrid Intelligent Systems, volume 1, pages 142–146. IEEE.
- Krysta Svore, Lucy Vanderwende, and Christopher Burges. 2007. Enhancing single-document summarization by combining ranknet and third-party sources. In *Proceedings of the 2007 joint conference on empirical methods in natural language processing and computational natural language learning (EMNLP-CoNLL)*, pages 448–457.
- Hugo Touvron, Louis Martin, Kevin Stone, Peter Albert, Amjad Almahairi, Yasmine Babaei, Nikolay Bashlykov, Soumya Batra, Prajjwal Bhargava, Shruti Bhosale, et al. 2023. Llama 2: Open foundation and fine-tuned chat models. *arXiv preprint arXiv:2307.09288*.
- Fei Wang, Kaiqiang Song, Hongming Zhang, Lifeng Jin, Sangwoo Cho, Wenlin Yao, Xiaoyang Wang, Muhao Chen, and Dong Yu. 2022a. Salience allocation as guidance for abstractive summarization. In *Proceedings of the 2022 Conference on Empirical Methods in Natural Language Processing*, pages 6094–6106.
- Yiming Wang, Qianren Mao, Junnan Liu, Weifeng Jiang, Hongdong Zhu, and Jianxin Li. 2022b. Noise-injected consistency training and entropy-constrained pseudo labeling for semi-supervised extractive summarization. In *Proceedings of the 29th International Conference on Computational Linguistics*, pages 6447–6456.
- Kam-Fai Wong, Mingli Wu, and Wenjie Li. 2008. Extractive summarization using supervised and semi-supervised learning. In *Proceedings of the 22nd international conference on computational linguistics* (*Coling 2008*), pages 985–992.
- Weidi Xu, Haoze Sun, Chao Deng, and Ying Tan. 2017. Variational autoencoder for semi-supervised text classification. In *Proceedings of the AAAI Conference on Artificial Intelligence*, volume 31.
- Weizhe Yuan, Graham Neubig, and Pengfei Liu. 2021. Bartscore: Evaluating generated text as text generation. *Advances in Neural Information Processing Systems*, 34:27263–27277.
- Chen Zhang, Luis D'Haro, Chengguang Tang, Ke Shi, Guohua Tang, and Haizhou Li. 2023a. xdial-eval: A multilingual open-domain dialogue evaluation benchmark. In Findings of the Association for Computational Linguistics: EMNLP 2023, pages 5579–5601.
- Haopeng Zhang, Xiao Liu, and Jiawei Zhang. 2023b. Extractive summarization via chatgpt for faithful summary generation. *arXiv preprint arXiv:2304.04193*.
- Tianyi Zhang, Varsha Kishore, Felix Wu, Kilian Q Weinberger, and Yoav Artzi. 2019. Bertscore: Evaluating text generation with bert. *arXiv preprint arXiv:1904.09675*.

- Ming Zhong, Pengfei Liu, Yiran Chen, Danqing Wang, Xipeng Qiu, and Xuan-Jing Huang. 2020. Extractive summarization as text matching. In *Proceedings of the 58th Annual Meeting of the Association for Computational Linguistics*, pages 6197–6208.
- Yingying Zhuang, Jiecheng Song, Narayanan Sadagopan, and Anurag Beniwal. 2023. Self-supervised pre-training and semi-supervised learning for extractive dialog summarization. In *Companion Proceedings of the ACM Web Conference* 2023, pages 1069–1076.