Local Computation Algorithms for Maximum Matching: New Lower Bounds

Soheil Behnezhad
Northeastern University

Mohammad Roghani Stanford University

Aviad Rubinstein
Stanford University

Abstract

We study local computation algorithms (LCA) for maximum matching. An LCA does not return its output entirely, but reveals parts of it upon query. For matchings, each query is a vertex v; the LCA should return whether v is matched—and if so to which neighbor—while spending a small time per query.

In this paper, we prove that any LCA that computes a matching that is at most an additive of εn smaller than the maximum matching in n-vertex graphs of maximum degree Δ must take at least $\Delta^{\Omega(1/\varepsilon)}$ time. This comes close to the existing upper bounds that take $(\Delta/\varepsilon)^{O(1/\varepsilon^2)}$ polylog(n) time.

In terms of sublinear time algorithms, our techniques imply that any algorithm that estimates the size of maximum matching up to an additive error of εn must take $\Delta^{\Omega(1/\varepsilon)}$ time. This negatively resolves a decade old open problem of the area (see Open Problem 39 of sublinear.info) on whether such estimates can be achieved in $\operatorname{poly}(\Delta/\varepsilon)$ time.

1 Introduction

Over the last two decades, there has been growing interest in the development and study of algorithms that do not return their output in whole, but instead return parts of it upon query. These algorithms, known as *local computation algorithms* (LCAs), have emerged as a powerful tool in the field of sublinear algorithms, enabling efficient processing of massive data for problems where the output is too large to be stored or reported in its entirety. In this work, we study LCAs for the maximum matching problem. This is one of the most intensively studied problems in the literature of LCAs. We first overview the model and prior work, then describe our contribution.

The LCA Model: Local computation algorithms were formalized in the works of Rubinfeld et al. [16] and Alon et al. [1]. For graph problems, an LCA can access the graph through adjacency list queries. That is, by specifying a vertex v and an integer i, the LCA is either given the i-th neighbor of vertex v or " \perp " if v has less than i neighbors. When questioned about a vertex v, an LCA can make queries to the graph and a tape of randomness to compute its output on that vertex. In the case of matchings—the focus of our paper—this output is whether the questioned vertex is matched and if so to which of its neighbors. These answers must be independent of the order of questions, meaning that the LCA should be able to produce consistent answers even if multiple vertices are questioned in parallel. The worst-case number of queries an LCA conducts to answer any single question is the measure of its complexity.

As standard in the literature, we say a matching M in graph G provides an $(\alpha, \varepsilon n)$ -approximation if $|M| \ge \alpha \mu(G) - \varepsilon n$, where $\mu(G)$ is the size of the maximum matching in G.

Known Algorithms: The (approximate) maximum matching problem has been studied extensively both in the literature of LCAs [16, 1, 12, 11, 9, 6] and the closely related model of sublinear time algorithms [14, 13, 18, 2, 7, 4, 3, 5]. Earlier works in both models only focused on bounded degree graphs where the maximum degree Δ is constant. There has been a sequence of improvements on LCAs [15, 12, 10, 9, 12, 11, 6]. The best-known algorithm for a $(1, \varepsilon n)$ -approximate maximum matching is due to Levi, Rubinfeld, and Yodpinyanee [12] which adapts the elegant sublinear time algorithm of Yoshida, Yamamoto, and Ito [18] to the LCA model, achieving a running time of $(\Delta/\varepsilon)^{O(1/\varepsilon^2)}$ poly log(n) per query. Note that the LCA of [12, 18] runs in time poly(Δ , log n) whenever ε is constant. Thus it runs efficiently even in the case of "graphs of non-constant degree" [12]. If instead of a $(1, \varepsilon n)$ -approximation we desire a (1/2, 0) approximation, then this can be done in $O(\Delta \text{ poly log } n)$ time [2].

We also note that in the orthogonal dense regime (with adjacency matrix queries), Bhattacharya, Kiss, and Saranurak [6] showed in a very recent paper that there is an LCA with complexity $n^{2-\Omega_{\varepsilon}(1)}$ that computes a $(1, \varepsilon n)$ -approximate matching.

Known Lower Bounds: Only two results in the literature give lower bounds for LCAs approximating maximum matching. The first one, due to Parnas and Ron [14] from 2007, proves that any LCA computing a constant approximation of maximum matching needs to spend $\Omega(\Delta)$ time. The essence of the lower bound of [14] is a construction, where each vertex has degree $\Theta(\Delta)$ and has only one "important" edge that has to be in any constant approximate matching. Thus, any LCA that reports a constant approximate matching must scan a constant fraction of neighbors of the

¹We note that the LCA model is not directly studied in [2], but the abovementioned bound follows as a corollary of [2].

vertex being queried to find this important edge, implying the claimed $\Omega(\Delta)$ lower bound. Note that this approach cannot possibly result in an $\omega(\Delta)$ lower bound.

The second, more recent, result by Behnezhad, Roghani, and Rubinstein [3] breaks this linear in Δ barrier. They gave a construction with maximum degree $\Delta = \Theta(n)$, on which any $(2/3 + \Omega(1), \varepsilon n)$ -approximate algorithm must spend at least $n^{1.2-o(1)}$ time. While the result of [3] is stated for sublinear time algorithms, it carries over to the LCA model as well implying a lower bound of $\Delta^{1.2-o(1)}$ for any LCA obtaining a $(2/3+\Omega(1),\varepsilon n)$ -approximation of maximum matching. The key to the lower bound of [3] is a correlation decay based argument that shows queries far away from a vertex v do not help finding the "important edge" of v, and one has to explore $\Delta^{1.2-o(1)}$ neighbors in the 2-hop of v to find this edge. We note that the construction of [3] can be easily solved if one collects the whole 2-hop neighborhood of the queried vertex, thus it does not lead to $\omega(\Delta^2)$ lower bounds even for much larger than 2/3 approximations.

Our Contribution: In this paper, we prove a new lower bound on the complexity of LCAs for $(1, \varepsilon n)$ -approximate matchings. We show that:

Theorem 1. Let $\varepsilon \leq 0.01$. For any choice of $\log^4 n \leq \Delta \leq n^{\varepsilon}$, there is an n-vertex bipartite graph G of maximum degree Δ such that any LCA that with probability at least 0.51 computes a $(1, \varepsilon n)$ -approximate maximum matching of G must make at least $\Delta^{\Omega(1/\varepsilon)}$ queries to G.

Remark 1. The lower bound of Theorem 1 holds even if the queried vertices are chosen uniformly at random from a set of $\Theta(n)$ vertices, and even if the answers produced by the LCA can be a function of the order of queries (i.e. if the LCA is not query oblivious).

Theorem 1 significantly improves prior lower bounds and shows that a large polynomial dependence on Δ is necessary for any LCA computing a $(1, \varepsilon n)$ -approximate maximum matching. It also comes close to the existing $\Delta^{O(1/\varepsilon^2)}$ polylog(n) time LCAs of [12, 18], showing that these algorithms are not far from optimal.

Implications for (1, o(1))-Approximations: Obtaining a poly $(\Delta, \log n)$ bound is a natural target for LCAs (see [9] and its references). Another implication of Theorem 1, by setting $\varepsilon = o(1)$, is that no such poly $(\Delta, \log n)$ time LCA exists for computing a (1, o(n))-approximate maximum matching.

Implications for Sublinear-Time Algorithms: Our construction also has implications in the sublinear time model, where the algorithm is provided adjacency list access to the graph and is only required to return an estimate of the size of maximum matching.

In this sublinear time model, Yoshida, Yamamoto, and Ito [18] showed there exists an $\Delta^{O(1/\varepsilon^2)}/\varepsilon^2$ time algorithm providing a $(1,\varepsilon n)$ -approximation of maximum matching size. Whether there exists a poly (Δ/ε) time algorithm has remained open for more than a decade. See, in particular, Problem 39 on sublinear.info.² Our next Theorem 2 negatively resolves this question by showing that $\Delta^{\Omega(1/\varepsilon)}$ time is necessary.

Theorem 2. Let $\varepsilon \leq 0.01$. For any choice of $\log^4 n \leq \Delta \leq n^{\varepsilon}$, there is an n-vertex bipartite graph G of maximum degree Δ such that any randomized algorithm that with probability at least 0.51 provides a $(1, \varepsilon n)$ -approximation for the size of the maximum matching in G must make $\Delta^{\Omega(1/\varepsilon)}$ adjacency list queries.

²https://sublinear.info/index.php?title=Open_Problems:39

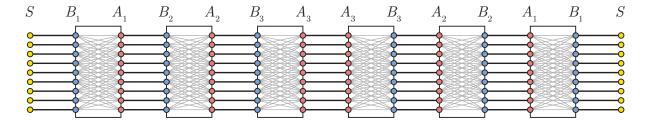


Figure 1: Core of the construction when k=3.

Compared to prior lower bounds, several substantially new ideas are needed in the proof of Theorem 1. The main novelty of our proof is a new notion of delusive vertices. These are a total of $\Theta(\varepsilon n)$ vertices in the graph decomposed into $O(1/\varepsilon)$ levels of $O(\varepsilon^2 n)$ vertices each that essentially do not participate in a $(1, \varepsilon n)$ -approximate maximum matching, but distinguishing them from those vertices that do participate in the matching turns out to require a large number of queries. We present a detailed overview of these delusive vertices and our techniques in Section 2.

Paper Organization: We present a high-level overview of our lower bound in Section 2. Section 3 overviews preliminaries, notation, and some basic tools from the literature. Section 4 formalizes the construction of our hard instance. Section 5 reduces the problem to a certain label guessing game on trees. Finally, in Sections 6 and 7 we prove the lower bound on the complexity of this label guessing game, wrapping up our proof of Theorem 1.

2 A High-Level Overview of Our Lower Bound

In this section, we present a high-level and informal overview of our lower bound of Theorem 1, deferring the formal proofs to the forthcoming sections.

2.1 The Input Graph

We start by describing the input distribution. As the final construction might seem strange at the first glance, we present it step by step, gradually adding all the ingredients that are needed for the final proof. Note that the degree of construction outlined in the technical overview differs slightly from the actual construction, but this overview contains all the essential ideas.

Step 1 — The Core: The first step is simple and intuitive. The "core" of our input graph consists of a set S of vertices of degree 1. The core, in addition, has $k = \Theta(1/\varepsilon)$ vertex subsets A_i, B_i for $i \in [k]$. There are two types of edges in the core as illustrated in Figure 1 for k = 3. There are 'dense blocks' of d-regular graphs between A_i and B_i for any $i \in [k]$. Additionally, there are 'special edges' perfectly matching S to B_1, A_i to B_{i+1} for any $i \in [k-1]$, and A_k to A_k .

Note that the special edges combined form a maximum matching of the core. Importantly, any $(\frac{2k+1/2}{2k+1} \sim 1 - O(\varepsilon))$ -approximate maximum matching of the core must include a constant fraction of the special edges going from A_k to A_k . Our goal is to hide these special edges and show that finding each one of them requires at least $d^{k-o(1)}$ queries to the graph. To do this, it is important not to give away the layer of a vertex. Towards this, our first idea is to assign a random ID to each

of the vertices of the core and sort the adjacency lists randomly.

The nice thing about the core is that the local neighborhoods of all the vertices in higher levels are symmetric. In particular, it is not possible to distinguish an A_k vertex v from a B_k vertex without reaching an S vertex in its neighborhood, which are all at distance at least 2k from v. Note that while there are indeed $\Omega(d^k)$ vertices in the 2k-hop of a vertex $v \in A_k$, an LCA is not obligated to explore the whole 2k-hop of v. In fact, a random walk starting from any vertex v reaches an S vertex in just $O_{\varepsilon}(d)$ steps in expectation. Moreover, the distribution of the length of such a random walk until reaching S (which can be approximated sufficiently well with some $O_{\varepsilon}(\log n)$ repetitions) is enough to determine the layer of its starting vertex correctly with high probability. Therefore, we need more ideas to hide the layers of the core.

Step 2 — Delusive Vertices: Delusive vertices are a key component of our construction. Their main purpose is to guarantee what we showed the core cannot do on its own: hiding its layers. In our final construction, we will have a hierarchy of delusive vertices. But let us start with one level and see how it helps. We add a set D of $\Theta(\frac{\varepsilon}{1+\varepsilon}n)$ delusive vertices to the graph. We connect every vertex in $\{A_i, B_i\}_{i \in [k]}$ to εd delusive vertices in D.³ This can be done in a way such that all the A_i, B_i, D vertices have the same degree $d' = d + \varepsilon d + 1$ overall, and each vertex in D has the same number of edges to all of the A_i, B_i layers.

It turns out that adding these delusive vertices is enough to kill the random-walk based algorithm outlined above. Indeed, because ε fraction of neighbors of each A_i, B_i vertex goes to D, the random walk is expected to hit D every $\Theta(1/\varepsilon)$ steps. As this is much smaller than the $\Omega(d)$ expected steps to hit an S vertex, the random walk, w.h.p., sees a D vertex before reaching S. On the other hand, the moment that we hit D, we completely lose information about where the random walk started. This is because conditioned on having reached a delusive vertex $u \in D$, all the layers have the same probability of being u's predecessor in the walk as u has the same degrees to all the layers.

While one layer of delusive vertices kills the random walk algorithm, it does not yet imply that $d^{k-o(1)}$ queries are needed for determining the label of A_k vertices. In fact, it is still possible to determine the label of any vertex in just $\widetilde{O}(d^2)$ time! To see this, observe first that it is possible to determine whether a vertex is a B_1 vertex in O(d) time by simply scanning its neighbors and checking whether there is an S vertex among them. Now suppose that our task is to determine whether a vertex v belongs to D. Since only the vertices in D have ε fraction of their neighbors in B_1 , we can random sample $\widetilde{O}(1)$ neighbors of v, check which ones belong to B_1 , and report $v \in D$ iff this fraction is sufficiently close to ε . Now that we can check if a vertex belongs to D in $\widetilde{O}(d)$ time, we can modify the random walk algorithm, ensuring that we never step on a D vertex by running this test on each vertex that it visits. This only multiplies the running time of the random walk algorithm by a $\widetilde{O}(d)$ factor, thus it takes $\widetilde{O}(d^2)$ time to determine the core layers with one level of delusive vertices.

Step 3 — A Hierarchy of Delusive Vertices: In our final construction, instead of just a single layer of delusive vertices, we have a hierarchy of $k = \Theta(1/\varepsilon)$ levels of delusive vertices D_1, \ldots, D_k . We ensure that the total number of vertices in D_1, \ldots, D_k is $O(\varepsilon^2 n)$ so that adding them to the graph does not drastically change the maximum matching of the core. As illustrated in Figure 2, for any i, vertices in D_i are made adjacent to A_j, B_j for all $j \geq i$ and to all D_j for j > i. Intuitively, while we can still check whether $v \in D_1$ in $\widetilde{O}(d)$ time by examining what fraction of its neighbors

³We note that after connecting the D vertices to all of A_i, B_i , the resulting graph will no longer be bipartite. Minor modifications will be needed to convert the graph into a bipartite one.

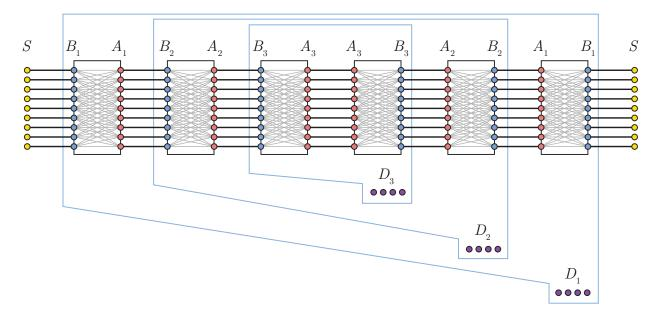


Figure 2: This figure shows how the k levels of delusive vertices are made adjacent to the core. For simplicity, this figure does not show the edges of the delusive vertices, but all the edges of each D_i vertex goes to the vertices in the smallest blue box enclosing it.

belongs to B_1 , the same cannot be done for D_2, D_3, \ldots as they do not have any direct neighbors in B_1 . In particular, determining whether a vertex v belongs to D_i (or even A_i, B_i) will require $d^{i-o(1)}$ queries in the neighborhood of v which effectively hides the core layers.

Step 4 — Binomial Degrees: The 4th and last step of our construction is more of a technical modification to the construction discussed above that is important for our proofs. In the graph illustrated above, each vertex has a fixed number of edges to every layer. Take a vertex $v \in B_1$ for example. It has one neighbor in S, d neighbors in A_1 , and εd neighbors in D_1 . In our final construction, we want every neighbor of $v \in B_1$ to belong to A_1, D_1, S independently from the rest of neighbors of v. To achieve this, we first draw the number of edges of v to each of A_1, D_1, S from a suitable binomial distribution with the right expected value and then try to satisfy these drawn degrees. A challenge that arises is that the drawn degree sequences of all vertices might not be realizable simultaneously. For instance, if the sum of degrees of B_1 to D_1 is not the same as the sum of degrees from D_1 to B_1 , then clearly the graph is not realizable. Nonetheless, we show that by modifying the drawn degrees of a small number of "broken vertices", the resulting degree sequence will be realizable using a theorem of Gale-Ryser (see Proposition 3.4). We also show that the algorithm will, w.h.p., never see a broken vertex. Effectively, this implies that the layers of the neighbors of any vertex that the algorithm sees will be independent.

2.2 Formalizing the Lower Bound: The Label Guessing Game on Trees

Up to this point, we have presented a high-level overview of our input graph and have also explained why a certain random-walk based algorithm cannot find a $(1, \varepsilon n)$ -approximate matching of it with less than $d^{\Omega(1/\varepsilon)}$ queries. In this section, we overview how we prove this lower bound against all algorithms.

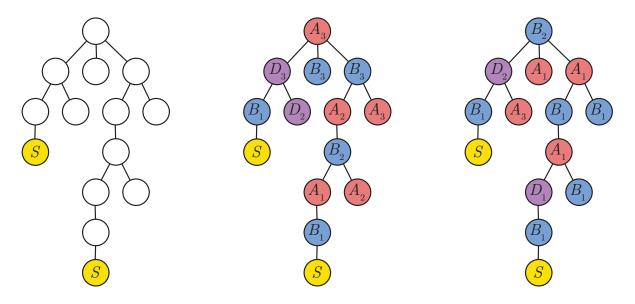


Figure 3: An example of the label guessing game. The tree on the left is what the algorithm sees. In particular, all the labels except for the S labels are hidden from the algorithm. On the right, we have two possible realizations of the labels leading to the same observed tree. The algorithm must pick its queries in such a way that it can guess the label of the root.

The Label Guessing Game on Trees: We reduce our lower bound to a clean "label guessing game" on a Markovian tree (see Figure 3). In this problem, we have a tree T which initially only involves a single vertex v that is going to be the root of T throughout. At each step, the algorithm can adaptively pick a vertex $u \in T$ of its choice. Doing so will add a direct child below u. Each vertex added to T will have a hidden label. The goal is to guess the label of the root vertex v while querying a few vertices in its subtree. The hidden labels correspond to the vertex subsets of our input distribution. That is, each vertex has one label that is either S or A_i, B_i, D_i for some $i \in [k]$. The labels of the children of each vertex u are drawn independently from a distribution that depends only on the label of their parent u. These transition probabilities come from our input distribution. For example, each A_1 vertex in our input graph has d expected neighbors in B_1 , εd expected neighbors in D_1 , and $\widetilde{O}(1)$ expected neighbors in B_2 . Thus, once we open a child w for a vertex u whose hidden label is A_1 , its child w takes label B_1 with probability $1 - \Theta(\varepsilon)$, label D_1 with probability $\Theta(\varepsilon)$, and takes label B_2 with probability $\widetilde{\Theta}(1/d)$ independently. The only information that the algorithm is given is whether the label of each vertex in the tree is S or not. Figure 3 shows an instance of the label guessing game and two of its possible realizations.

The Reduction to the Label Guessing Game: We show that any LCA for $(1, \varepsilon n)$ -approximate matching for our input construction leads to an efficient label guessing algorithm in the tree model. To show this, we prove that any LCA that queries $d^{O(1/\varepsilon)}$ entries of the graph, with high probability, only sees a (rooted) forest. The proof relies heavily on the fact that the edges of the input graph G are sufficiently random (even conditioned on satisfying the degree constraints and conditioned on the previous $d^{O(1/\varepsilon)}$ queries) and thus expand well. Once we prove this, we are immediately done: conditioned on the high probability event that the LCA does not discover a cycle, the problem becomes exactly the same as the label guessing game.

Lower Bounds for the Label Guessing Game: Lower bounding the number of queries needed to solve the label guess game is the crux of our analysis. Our proof consists of two parts. In the first part of the proof, we show that any algorithm that solves the label guessing game must find a path from the root to an S vertex that does not go through a certain subset of delusive vertices that we call mixer vertices (Definition 6.2). To formalize this, via a careful coupling argument, we show that if every path from the root to an S vertex contains a mixer vertex, then the label of the root is equally likely to be, say, A_k or B_k . In the second part of the proof, we prove that to discover a path from root of level k to S that does not contain any mixer vertex, the subtree below the root must include at least $d^{k-o(1)}$ vertices. The proof of this is close (but more general) than the arguments we discussed above for why the random-walk based algorithm does not work.

3 Preliminaries

Notation: In this paper, we let G = (V, E) be the input graph, n to be the number of vertices, Δ to be the maximum degree of the graph, and Q be the number of queries that the algorithm makes. Moreover, we use $\tilde{O}(1)$ to hide polylog Q factors.

Probabilistic tools: We use the following standard form of Chernoff bound in our paper.

Proposition 3.1 (Chernoff Bound). Let X_1, X_2, \ldots, X_k be independent Bernoulli random variables, and let $X = \sum_{i=1}^k X_i$. Then, for any $\delta > 0$, $\Pr[|\mathbf{E}[X] - X| \ge \delta] \le 2 \exp\left(-\frac{\delta^2}{3\mathbf{E}[X]}\right)$.

Graph theory definitions/tools: We use $\mu(G)$ to denote the size of the maximum matching of graph G, $\nu(G)$ to denote the size of the vertex cover of graph G.

Proposition 3.2 (König's Theorem). For any bipartite graph G, it holds $\mu(G) = \nu(G)$.

Bigraphic pairs of sequences: We use the following results on *bigraphic pairs of sequences* defined below.

Definition 3.3 (Bigraphic Pairs of Sequences). Let $a = (a_1, a_2, \dots a_n)$ and $b = (b_1, b_2, \dots, b_m)$ be two sequences of non-negative integers. We say this is a bigraphic pair of sequences if there exists a bipartite graph where a corresponds to the degree sequence of one part of the graph and b corresponds to the degree sequence of the other part.

Proposition 3.4 (Gale–Ryser Theorem). Let $(a_1, a_2, \ldots a_n)$ and (b_1, b_2, \ldots, b_m) be two sequences of non-negative integers such that $a_1 \geq a_2 \geq \ldots \geq a_n$. Then, these two sequences are bigraphic if and only if $\sum_{i=1}^n a_i = \sum_{i=1}^m b_i$, and

$$\sum_{i=1}^{r} a_i \le \sum_{i=1}^{m} \min(b_i, r) \quad \text{for all } 1 \le r \le n.$$

4 Input Distribution and its Characteristics

In this section, we describe the input distribution of our construction. We have two types of input graphs where the first graph has an almost perfect matching and for the second graph, only $(1 - \varepsilon)$ fraction of vertices are matched in the maximum matching. We prove that any deterministic LCA

which with probability at least 0.51 computes a $(1, \varepsilon n)$ -approximate maximum matching of graphs drawn from this distribution, must spend at least $\Delta^{\Omega(1/\varepsilon)}$ time. From Yao's minimax theorem [17], we thus get that any randomized LCA that computes a $(1, \varepsilon n)$ -approximate matching for all inputs with success probability at least 0.51 must also spend at least $\Delta^{\Omega(1/\varepsilon)}$ time per query.

Let N be a parameter that controls the number of vertices in our input distribution. Moreover, in our construction, let $d \leq n^{\varepsilon/3}$ be a parameter that controls the degree of vertices. Graphs in our input distribution have $n = (1/2 + 1/\varepsilon + \varepsilon - \varepsilon^2/2)N$ vertices. We first describe the vertex set of the graphs in our distribution.

The vertex set: The vertex set consists of disjoint subsets $A_i^1, B_i^1, A_i^2, B_i^2$ for each $i \in [1/\varepsilon]$ as well as two subsets S^1 and S^2 . Each of these subsets except $A_{1/\varepsilon}^1, A_{1/\varepsilon}^2, S^1$, and S^2 , has exactly N/4 vertices. Each of $A_{1/\varepsilon}^1$ and $A_{1/\varepsilon}^2$ has $(1-\varepsilon^2)N/4$ vertices. Also, each of S^1 and S^2 has N/4 vertices. Moreover, the vertex set consists of subsets D_i of delusive vertices for $i \in [1/\varepsilon]$, where each of these $1/\varepsilon$ subsets has exactly $\varepsilon^2 N$ vertices. So we have

$$|A_i^1| = |A_i^2| = |B_i^1| = |B_i^2| = \frac{N}{4} \qquad \forall i \in [\frac{1}{\varepsilon} - 1],$$

$$|B_{1/\varepsilon}^1| = |B_{1/\varepsilon}^2| = \frac{N}{4}, \quad |A_{1/\varepsilon}^1| = |A_{1/\varepsilon}^2| = (1 - \varepsilon^2) \frac{N}{4},$$

$$|S^1| = |S^2| = \frac{N}{4},$$

$$|D_i| = \varepsilon^2 N \quad \forall i \in [\frac{1}{\varepsilon}].$$

Hence, the total number of vertices in each graph of our input distribution is $n = (1/2 + 1/\varepsilon + \varepsilon - \varepsilon^2/2)N$.

The edge set: For the edge set, we have two different distributions; \mathcal{D}_{YES} and \mathcal{D}_{NO} . In \mathcal{D}_{YES} , the graph has an almost perfect matching. On the flip side, a maximum matching of \mathcal{D}_{NO} leaves at least εn vertices unmatched. In our input distribution, we draw the graph from \mathcal{D}_{YES} with probability 1/2 and from \mathcal{D}_{NO} with probability 1/2.

Let $X, Y \in \bigcup_{i=1}^{1/\varepsilon} \{A_i^1, A_i^2, B_i^1, B_i^2, D_i\} \cup \{S^1, S^2\}$ be any two vertex subsets. We use $\deg_X^Y(v)$ to denote the number of vertices of subset Y that are adjacent to a single vertex $v \in X$. First, we show how the degree of vertices will be determined in \mathcal{D}_{YES} and \mathcal{D}_{NO} , then we describe how to construct a graph with the corresponding degree sequence. Each vertex except vertices of S has exactly $d' = d + \varepsilon^3 d + \log^4 N$ neighbors. Also, all vertices of S have $\log^4 N$ neighbors. For a vertex $u \in X$, the type of its neighbor $v \in Y$ is determined independently at random according to the following binomial distribution for both \mathcal{D}_{YES} and \mathcal{D}_{NO} (it helps to recall Figure 2 of Section 2):

- Vertices of S^j have $\log^4 N$ neighbors and the neighbors only can be B_1^j for $j \in \{1,2\}$.
- If $X = B_1^j$ for $j \in \{1, 2\}$:

$$\Pr[Y = S^j] = \frac{\log^4 N}{d'}, \quad \Pr[Y = A_1^j] = \frac{d}{d'},$$
$$\Pr[Y = D_1] = \frac{\varepsilon^3 d}{d'},$$

• If $X = B_i^j$ for $j \in \{1, 2\}$ and $1 < i < 1/\varepsilon$:

$$\Pr[Y = A_{i-1}^j] = \frac{\log^4 N}{d'}, \quad \Pr[Y = A_i^j] = \frac{d}{d'},$$

$$\Pr[Y = D_i] = \frac{(1/\varepsilon - i + 1)\varepsilon^4 d}{d'},$$

$$\Pr[Y = D_k] = \frac{\varepsilon^4 d}{d'} \quad \text{for } k < i.$$

• If $X = A_i^j$ for $j \in \{1, 2\}$ and $1 \le i < 1/\varepsilon$:

$$\Pr[Y = B_{i+1}^j] = \frac{\log^4 N}{d'}, \quad \Pr[Y = B_i^j] = \frac{d}{d'},$$

$$\Pr[Y = D_i] = \frac{(1/\varepsilon - i + 1)\varepsilon^4 d}{d'},$$

$$\Pr[Y = D_k] = \frac{\varepsilon^4 d}{d'} \quad \text{for } k < i.$$

• If $X = D_i$ for $i \in [1/\varepsilon - 1]$:

$$\Pr[Y = D_i] = \frac{(1 - 2\varepsilon + 2i\varepsilon^2 - 5\varepsilon^2/2 + 3\varepsilon^4)d + \log^4 N}{d'},$$

$$\Pr[Y = D_j] = \frac{\varepsilon^4 d}{d'} \quad \text{for } j \neq i,$$

$$\Pr[Y = A_{1/\varepsilon}^j] = \frac{(\varepsilon^2 - \varepsilon^4)d}{d'} \quad \text{for } j \neq i,$$

$$\Pr[Y = A_i^j] = \Pr[Y = B_i^j] = \frac{(1/\varepsilon - i + 1) \cdot \varepsilon^2 d/4}{d'}$$

$$\text{for } j \in \{1, 2\},$$

$$\Pr[Y = A_k^j] = \Pr[Y = B_k^j] = \Pr[Y = B_{1/\varepsilon}^j] = \frac{\varepsilon^2 d/4}{d'}$$
 for $j \in \{1, 2\}$ and $i < k < 1/\varepsilon$.

• If $X = D_i$ for $i = 1/\varepsilon$:

$$\Pr[Y = D_i] = \frac{(1 - 5\varepsilon^2/2 + 3\varepsilon^4)d + \log^4 N}{d'},$$

$$\Pr[Y = D_j] = \frac{\varepsilon^4 d}{d'} \quad \text{for } j \neq i,$$

$$\Pr[Y = A_{1/\varepsilon}^j] = \frac{(\varepsilon^2 - \varepsilon^4)d}{d'} \quad \text{for } j \in \{1, 2\},$$

$$\Pr[Y = B_{1/\varepsilon}^j] = \frac{\varepsilon^2 d/4}{d'} \quad \text{for } j \in \{1, 2\}.$$

Distribution of neighbors of vertices in $A^j_{1/\varepsilon}$ and $B^j_{1/\varepsilon}$ for $j \in \{1,2\}$ is different in \mathcal{D}_{YES} and \mathcal{D}_{NO} . The following binomial distribution is the distribution of neighbors in \mathcal{D}_{YES} :

• If
$$X = B_{1/\varepsilon}^j$$
 for $j \in \{1, 2\}$:
$$\Pr[Y = A_{1/\varepsilon - 1}^j] = \frac{\log^4 N}{d'}, \quad \Pr[Y = A_{1/\varepsilon}^j] = \frac{(1 - \varepsilon^2)d}{d'},$$

$$\Pr[Y = B_{1/\varepsilon}^{3-j}] = \frac{\varepsilon^2 d}{d'},$$

$$\Pr[Y = D_k] = \frac{\varepsilon^4 d}{d'} \quad \text{for } k \le 1/\varepsilon.$$

• If $X = A_{1/\varepsilon}^j$ for $j \in \{1, 2\}$:

$$\Pr[Y = A_{1/\varepsilon}^{3-j}] = \frac{\log^4 N}{d'}, \quad \Pr[Y = B_{1/\varepsilon}^j] = \frac{d}{d'},$$
$$\Pr[Y = D_k] = \frac{\varepsilon^4 d}{d'} \quad \text{for } k \le 1/\varepsilon.$$

The following binomial distribution is the distribution of neighbors in \mathcal{D}_{NO} :

• If $X = B_{1/\epsilon}^j$ for $j \in \{1, 2\}$:

$$\Pr[Y = A_{1/\varepsilon - 1}^j] = \frac{\log^4 N}{d'},$$

$$\Pr[Y = A_{1/\varepsilon}^j] = \frac{(1 - \varepsilon^2)(d + \log^4 N)}{d'},$$

$$\Pr[Y = B_{1/\varepsilon}^{3-j}] = \frac{\varepsilon^2(d + \log^4 N) - \log^4 N}{d'},$$

$$\Pr[Y = D_k] = \frac{\varepsilon^4 d}{d'} \quad \text{for } k \le 1/\varepsilon.$$

• If $X = A_{1/\epsilon}^{j}$ for $j \in \{1, 2\}$:

$$\Pr[Y = B_{1/\varepsilon}^j] = \frac{d + \log^4 N}{d'},$$

$$\Pr[Y = D_k] = \frac{\varepsilon^4 d}{d'} \quad \text{for } k \le 1/\varepsilon.$$

Note that for two different subsets X and Y, we only described how to determine $\deg_X^Y(v)$. Unfortunately, it may not be possible to construct a graph with the resulting degree sequence. As described in Section 2, if the sum of degrees from A_1^1 to B_1^1 is different from the sum of degrees from B_1^1 to A_1^1 , then no graph can satisfy this degree sequence. Nonetheless, we prove that by ignoring the degrees of at most $O(\sqrt{nd} \cdot \log n)$ vertices, which we call broken vertices, the degrees of the rest of the vertices can be satisfied with high probability. The following Lemma 4.2 is useful in showing how we add the edges according to the degree sequence.

Definition 4.1 (Broken Vertices). Take a vertex v in our input graph. We say v is a broken vertex if its degree in the final graph is different from the degree initially drawn from the binomial distribution.

Lemma 4.2. Let $a_1 \geq a_2 \geq \ldots \geq a_{k_1}$ and $b_1 \geq b_2 \geq \ldots \geq b_{k_2}$ be two sequences of non-negative integers where a_i is drawn from a Binomial distribution with η_1 trials and success probability ρ_1 , and b_i is drawn from a Binomial distribution with η_2 trials and success probability ρ_2 for all i, and suppose $\sum_{i=1}^{k_1} a_i \geq \sum_{i=1}^{k_2} b_i$. Also, assume that $k_1\eta_1\rho_1 = k_2\eta_2\rho_2$, $\eta_1\rho_1 = \Omega(\log^4 n)$, $\eta_2\rho_2 = \Omega(\log^4 n)$, $\eta_1\rho_1 = O(d)$, $\eta_2\rho_2 = O(d)$, $k_1 = \Theta(n)$, and $k_2 = \Theta(n)$. Then, with high probability, there exists a sequence of non-negative integers $a'_1 \geq a'_2 \geq \ldots \geq a'_{k_1}$ such that all the following hold:

- $0 \le a_i a_i' \le 10\sqrt{\eta_1 \rho_1} \log n \text{ for all } i$,
- $(a'_1, a'_2, \ldots, a'_{k_1})$ and $(b_1, b_2, \ldots, b_{k_2})$ is a bigraphic pair of sequences (see Definition 3.3), and
- there are at most $O(\sqrt{k_1\eta_1\rho_1} \cdot \log n)$ elements in the sequence where $a_i \neq a_i'$.

Proof. First, note that since both sequences are drawn from a binomial distribution, by applying a Chernoff bound, with a probability of at least $1 - 2n^{-5}$, we have $a_i \in (\eta_1 \rho_1 \pm 5\sqrt{\eta_1 \rho_1} \cdot \log n)$ (resp., $b_i \in (\eta_2 \rho_2 \pm 5\sqrt{\eta_2 \rho_2} \cdot \log n)$). Thus, using a union bound, with a high probability this event holds all for a_i 's and b_i 's.

Similarly, using the Chernoff bound, we get that with high probability,

$$\sum_{i}^{k_1} a_i \in \left(k_1 \eta_1 \rho_1 \pm O(\sqrt{k_1 \eta_1 \rho_1} \cdot \log n) \right),$$

$$\sum_{i}^{k_2} b_i \in \left(k_2 \eta_2 \rho_2 \pm O(\sqrt{k_2 \eta_2 \rho_2} \cdot \log n) \right).$$

Let $D = \sum_{i}^{k_1} a_i - \sum_{i}^{k_2} b_i$. Since $k_1\eta_1\rho_1 = k_2\eta_2\rho_2$, by the above bounds, $D \leq O(\sqrt{k_1\eta_1\rho_1} \cdot \log n)$. We construct a degree sequence $a' = (a'_1, a'_2, \dots, a'_{k_1})$ in D iterations. Initially, we set $a'_i = a_i$ for all i. At each iteration, we choose the maximum a'_i and reduce its value by one. In the end, we sort a' in decreasing order. Note that according to the construction, we have $\sum_{i}^{k_1} a_i - \sum_{i}^{k_1} a'_i = D \leq O(\sqrt{k_1\eta_1\rho_1} \cdot \log n)$. Furthermore, the maximum of a' cannot be less than $\eta_1\rho_1 - 5\sqrt{\eta_1\rho_1} \cdot \log n$, as otherwise, $\sum_{i}^{k_1} a_i$ should be significantly less than $k_1\eta_1\rho_1 - O(\sqrt{k_1\eta_1\rho_1} \cdot \log n)$ which is a contradiction. Thus, $0 \leq a_i - a'_i \leq 10\sqrt{\eta_1\rho_1} \cdot \log n$ for all $1 \leq i \leq k_1$. Therefore, it remains to show that $(a'_1, a'_2, \dots, a'_{k_1})$ and $(b_1, b_2, \dots, b_{k_2})$ is a bigraphic pair of sequences.

For this aim, we use Gale–Ryser theorem in Proposition 3.4. We need to show that the conditions in this theorem hold for the pair of sequences. Formally, for each $1 \le r \le k_1$, we claim that $\sum_{i=1}^{r} a_i' \le \sum_{i=1}^{k_2} \min(b_i, r)$. If $r \ge \eta_2 \rho_2 + 5\sqrt{\eta_2 \rho_2} \cdot \log n$, then

$$\sum_{i=1}^{k_2} \min(b_i, r) = \sum_{i=1}^{k_2} b_i \ge \sum_{i=1}^{r} a_i',$$

where the first equality follows by the high probability event of having $b_i \leq \eta_2 \rho_2 + 5\sqrt{\eta_2 \rho_2} \cdot \log n$ for all $1 \leq i \leq k_2$. If $r < \eta_2 \rho_2 + 5\sqrt{\eta_2 \rho_2} \cdot \log n$, then

$$\sum_{i=1}^{r} a_i' \le r \cdot (\eta_1 \rho_1 + 5\sqrt{\eta_1 \rho_1} \cdot \log n)$$

$$\leq O(d^2) \leq n \leq \sum_{i=1}^{k_2} \min(b_i, r),$$

which completes the proof.

Corollary 4.3. Let (a_1, a_2, \ldots, a_n) be the degree sequence that is produced by the construction. Then, there exists a graph with sequences (b_1, b_2, \ldots, b_n) such that there exists at most $O(\sqrt{nd} \log n)$ broken vertices in the constructed graph.

Proof. Proof follows by applying Lemma 4.2 for the degree sequence of induced subgraph for all pairs (X,Y) such that $X,Y \in (S^1 \cup S^2) \cup (\bigcup_{i=1}^{1/\varepsilon} \{A_i^1,A_i^2,B_i^1,B_i^2,D_i\})$.

Remark 2. Note that there are edges inside D_i for each $i \in [1/\varepsilon]$, hence, we cannot use Lemma 4.2 to put edges in $G[D_i]$ since the graph is not bipartite. However, we can assume that the number of vertices in each D_i is even, and there are two parts in each D_i where vertices of each part are only connected to the other part. With this small modification, we can use Lemma 4.2 for $G[D_i]$.

Edges of the graph: We use Corollary 4.3 to construct a graph with the given degree sequence that we determined before. By Corollary 4.3, there are at most $O(\sqrt{nd}\log n)$ broken vertices. Distribution \mathcal{D}_{YES} (resp., \mathcal{D}_{NO}) picks a graph uniformly from the set of all possible graphs that satisfy the modified degree sequence corresponding to \mathcal{D}_{YES} (resp., \mathcal{D}_{NO}).

Now we observe some properties of the input distribution that are immediately implied by the construction and important for the proof.

Observation 4.4. For any graph that is drawn from the input distribution, with high probability, there exists at most $O(\sqrt{nd} \log n)$ broken vertices.

Proof. The proof follows by Corollary 4.3.

Claim 4.5. With high probability, all the following hold:

- 1. There exists a matching of size $(1 \varepsilon^3)N/4$ between vertices of S^j and B_1^j for all $j \in \{1, 2\}$ for all $j \in \{1, 2\}$.
- 2. There exists a matching of size $(1-\varepsilon^3)N/4$ between vertices of A_i^j and B_{i+1}^j for all $i \in [1/\varepsilon-1]$ and $j \in \{1,2\}$.
- 3. If the input graph is drawn from \mathcal{D}_{YES} , then there exists a matching of size $(1-2\varepsilon^2)N/4$ between $A_{1/\varepsilon}^1$ and $A_{1/\varepsilon}^2$.

Proof. Let $v \in A_i^j \cup B_{i+1}^j$. Degree of vertex v in $G[A_i^j, B_{i+1}^j]$ is concentrated around $\log^4 N$ with $10 \log^3 N$ error since the expected degree is $\log^4 N$, we can show that using a standard Chernoff bound, the error is at most $10 \log^3 N$ with high probability. Furthermore, by Lemma 4.2, the degree of a vertex can decrease by $10 \log^3 N$ additive value when we put edges in the graph using Lemma 4.2. Thus, the degree cannot be smaller than $\log^4 N - 20 \log^3 N$ and larger than $\log^4 N + 10 \log^3 N$. We construct a fractional matching such that for each edge e in $G[A_i^j, B_{i+1}^j]$, we set $f_e = 1/(\log^4 N + 10 \log^3 N)$. Since the degree is at most $\log^4 N + 10 \log^3 N$, this fractional matching

is feasible. Let E(v) be the set of edges incident to v in $G[A_i^j, B_{i+1}^j]$, then due to the integrality gap of the fractional matching polytope in bipartite graphs, we have

$$\mu(G[A_i^j, B_{i+1}^j]) \ge \sum_{v \in A_i^j} \sum_{e \in E(v)} f_e \ge \sum_{v \in A_i^j} \frac{\log^4 N - 20 \log^3 N}{\log^4 N + 10 \log^3 N}$$
$$\ge \frac{N}{4} \cdot \left(1 - \frac{40}{\log N}\right)$$
$$\ge (1 - \varepsilon^3) \frac{N}{4},$$

concluding the proof for statement (2).⁴ A similar argument also works for statement (1) since the degrees and sizes of subgraphs are the same.

Proof of the third statement is similar to the second statement since the degree of vertices in $G[A_{1/\varepsilon}^1,A_{1/\varepsilon}^2]$ is concentrated around $\log^4 N$ with $10\log^3 N$ error. Let E(v) be the set of edges incident to v in $G[A_{1/\varepsilon}^1,A_{1/\varepsilon}^2]$. If we construct the same fractional matching, then we get

$$\begin{split} \mu(G[A_{1/\varepsilon}^1,A_{1/\varepsilon}^2]) &\geq \sum_{v \in A_{1/\varepsilon}^1} \sum_{e \in E(v)} f_e \\ &\geq \sum_{v \in A_{1/\varepsilon}^1} \frac{\log^4 N - 20 \log^3 N}{\log^4 N + 10 \log^3 N} \\ &\geq \frac{(1-\varepsilon^2)N}{4} \cdot \left(1 - \frac{40}{\log N}\right) \\ &\geq (1-2\varepsilon^2) \frac{N}{4}, \end{split}$$

concluding the proof for statement (3).

Lemma 4.6. Let $G_{YES} \sim \mathcal{D}_{YES}$ and $G_{NO} \sim \mathcal{D}_{NO}$. Then, with high probability,

- $\mu(G_{YES}) \ge \left(2/\varepsilon + 1 4\varepsilon^2\right) \frac{N}{4}$,
- $\mu(G_{\mathsf{NO}}) \leq (2/\varepsilon + 4\varepsilon) \frac{N}{4}$.

Proof. Consider the graph G_{YES} . For each $i \in [1/\varepsilon - 1]$ and $j \in \{1, 2\}$, by Claim 4.5, we have a matching between A_i^j and B_{i+1}^j that matches $(1 - \varepsilon^3)N/4$ vertices of each part. Also, for each $j \in \{1, 2\}$, we have a matching between S^j and B_1^j that matches $(1 - \varepsilon^3)N/4$ vertices of each part. Moreover, there exists a matching between $A_{1/\varepsilon}^j$ and $A_{1/\varepsilon}^{3-j}$ that matches $(1 - 2\varepsilon^2)N$ vertices of each part. Since the vertex sets are disjoint, by taking the edges of all these matchings, we have

$$\begin{split} \mu(G_{\rm YES}) &\geq 2 \left(\frac{1}{\varepsilon} - 1\right) (1 - \varepsilon^3) \frac{N}{4} + \frac{N}{2} + (1 - 2\varepsilon^2) \frac{N}{4} \\ &\geq \left(\frac{2}{\varepsilon} + 1 - 3\varepsilon^2\right) \frac{N}{4}. \end{split}$$

⁴In the proof of this lemma, we need ε to be constant. However, we might use a slightly modified version of the result by [8] to show that there exists a perfect matching in $G[A_i^j, B_{i+1}^j]$ and $G[A_{1/\varepsilon}^1, A_{1/\varepsilon}^2]$. With this change, we do not need the assumption for ε to be constant.

Now consider G_{NO} . First, we show that $\mu(G_{\text{NO}}[V \setminus \bigcup_{i=1}^{1/\varepsilon} D_i]) \leq N/(2\varepsilon)$. To see this, note that $G_{\text{NO}}[V \setminus \bigcup_{i=1}^{1/\varepsilon} D_i]$ is a bipartite graph which implies that the size of the vertex cover of this graph is equal to the size of the maximum matching by König's Theorem (Proposition 3.2). Since there is no edge in the induced graph $G[\bigcup_{i=1,j\in\{1,2\}}^{1/\varepsilon} A_i^j \cup \{S^1,S^2\}]$, we take $\bigcup_{i=1,j\in\{1,2\}}^{i\le 1/\varepsilon} B_i^j$ as the vertex cover of this graph. Furthermore, since $|\bigcup_{i=1}^{1/\varepsilon} D_i| = \varepsilon N$, the number of maximum matching edges that have at least one endpoint in $|\bigcup_{i=1}^{1/\varepsilon} D_i|$ is at most εN . Thus, we have

$$\mu(G_{NO}) \le \mu \left(G_{NO} \left[V \setminus \bigcup_{i=1}^{1/\varepsilon} D_i \right] \right) + \varepsilon N$$

$$\le \frac{N}{2\varepsilon} + \varepsilon N$$

$$= \left(\frac{2}{\varepsilon} + 4\varepsilon \right) \frac{N}{4}.$$

Corollary 4.7. Let $\varepsilon < 0.07$. Any algorithm that estimates the size of maximum matching of a graph G that is drawn from input distribution within a factor of $(1, \varepsilon n/7)$ with probability at least 0.51, must be able to distinguish whether G belongs to \mathcal{D}_{YES} or \mathcal{D}_{NO} .

Proof. Note that we have

$$\mu(G_{\mathsf{YES}}) - \mu(G_{\mathsf{NO}}) \ge \left(1 - 4\varepsilon - 4\varepsilon^2\right) \frac{N}{4}.$$

Moreover, since $\varepsilon < 0.07$,

$$(1 - 4\varepsilon - 4\varepsilon^2) \frac{N}{4} > \frac{N}{6}.$$

Combining with the fact that $N > 6/7 \cdot (\varepsilon n)$, we obtain the claimed bound.

5 A Reduction to a Label Guessing Game on Trees

In this section, we prove that any algorithm that makes $o(d^{1/\varepsilon})$ queries, cannot discover any cycle and only sees a rooted forest with high probability. This effectively reduces the problem to the label guessing game on trees that we outlined in Section 2.2. The following lemma formalizes the main result of this section.

Lemma 5.1. Let \mathcal{A} be any algorithm that makes at most $o(d^{1/\varepsilon})$ queries. Let F_0 be the empty graph before the algorithm makes any queries, and for t > 0, let F_t be the subgraph that \mathcal{A} discovers after t queries. The following property holds throughout the execution of \mathcal{A} with probability 1 - o(1): Suppose that the t-th query is made to the adjacency list of vertex u and edge (u, v) is returned. Then, vertex v is a singleton vertex in F_{t-1} .

Remark 3. Lemma 5.1 implies that the discovered forest can be thought of as a rooted forest. In other words, if edge (u, v) is discovered by the algorithm at step t and v is the singleton vertex, then v is the leaf of F_t .

The main technical part to prove Lemma 5.1 is to show that at any time during the execution of the algorithm, for any pair of vertices (u, v) that \mathcal{A} has not discovered an edge yet, the probability of having an edge (u, v) is at most O(d/n). To see this, note that if u and v belong to two blocks in the construction that there is no edge between them, then the probability of having an edge between them is zero. Now if they belong to two blocks that we put edges between them, then since we put almost regular graphs with a degree of at most O(d) between any two blocks, the probability of having that edge is O(d/n). This is not a formal argument and in order to formalize this intuition, we use a coupling argument.

Lemma 5.2. Let (u, v) be a pair of vertices that the algorithm has not discovered an edge between them. Then, the probability of having the edge (u, v) in G is O(d/n).

Before proving Lemma 5.2, first we show how we can complete the proof of Lemma 5.1 using Lemma 5.2.

Proof of Lemma 5.1. The proof consists of two parts. First, we show that during the execution of the algorithm at any time t, if u and v are two non-singleton vertices, then there is no edge between u and v. We use induction on t to prove this claim. For t=0 this claim clearly holds. At time t>0, suppose that \mathcal{A} finds an edge (u,v) such that v is a singleton in F_{t-1} (similarly, u can be a singleton vertex). Now we need to show that v does not have any edge to non-singleton vertices in F_{t-1} except v. Note that the probability of having an edge between v and any of non-singleton vertices in F_{t-1} is O(d/n). Since \mathcal{A} make at most $o(d^{1/\varepsilon})$ queries, there are at most $o(d^{1/\varepsilon})$ non-singleton vertices in F_{t-1} . Thus, by union bound, the probability of having an edge between v and non-singleton vertices of F_{t-1} is $o(d^{1/\varepsilon}) \cdot O(d/n) = o(d^{1/\varepsilon+1}/n)$. Moreover, the induction has $o(d^{1/\varepsilon})$ steps since the algorithm makes at most $o(d^{1/\varepsilon})$ queries. Therefore, the probability of failure over all steps is at most $o(d^{1/\varepsilon}) \cdot o(d^{1/\varepsilon+1}/n) = o(1)$ because $d = n^{\varepsilon/3}$.

Second, we show that if we query the adjacency list of a singleton vertex u and the algorithm discovers edge (u,v), then v is also a singleton vertex. Fix a singleton vertex u. By Lemma 5.2, the probability of having an edge between u and each of the non-singleton vertices in the forest is O(d/n). Hence, the expected number of edges between u and non-singleton vertices is at most $o(d^{1/\varepsilon+1}/n)$ since there are at most $o(d^{1/\varepsilon})$ non-singleton vertices. Furthermore, u has $\Omega(d)$ neighbors according to the construction and the adjacency list of u is randomly permuted which implies that the probability of the first neighbor in the adjacency list to be non-singleton is $o(d^{1/\varepsilon}/n)$. Since the algorithm makes at most $o(d^{1/\varepsilon})$ queries, the probability of seeing an edge between a singleton vertex and non-singleton vertex when the algorithm queries the singleton vertex's adjacency list is at most $o(d^{1/\varepsilon}) \cdot o(d^{1/\varepsilon}/n) = o(1)$ by union bound, which completes the proof.

5.1 Proof of Lemma 5.2

Suppose that $u \in X$ and $v \in Y$, where X and Y show the subset in the construction that u and v belong to. If there is no edge in the construction between two subsets X and Y, then the probability of having edge (u, v) is zero. Now we consider two possible scenarios for the types X and Y: 1) one of X or Y is of type S^1 or S^2 , 2) none of X or Y is of type S^1 or S^2 .

In the first case, without loss of generality assume that $X \in S^1$ and $Y \in B_1^1$. Let $v \in B_1^1$. According to the binomial distribution of neighbors of v, the expected number of S^1 neighbors of v is $\log^4 N$. Thus, using the Chernoff bound, the total number of edges between B_1^1 and S_1^1 is not larger than $\frac{N}{3}\log^4 N$ with high probability, which implies that there are at least $\frac{N}{6}\log^4 N$ vertices

of S_1^1 that have a degree equal to zero. Now let \mathcal{G} be the set of all graphs in the input distribution that have edge (u, v), and $\hat{\mathcal{G}}$ be the set of all graphs in the input distribution that does not have edge (u, v). For a graph in \mathcal{G} , we can remove the edge (u, v) and add edge (w, v) for a vertex $w \in S_1^1$ that has degree zero. Since there exists $O(n \log^4 n)$ such w, we can couple the initial graph to $\Omega(n \log^4 n)$ graphs in $\hat{\mathcal{G}}$. On the other hand, each graph of $\hat{\mathcal{G}}$ is coupled to at most $O(\log^4 n)$ graphs in \mathcal{G} since the degree of v is at most $O(\log^4 n)$. Hence, we have $|\mathcal{G}|/|\hat{\mathcal{G}}| \leq O(1/n)$, which concludes the proof for the first case since the number of graphs in the input distribution that have the edge (u, v) is O(1/n) fraction of graphs that does not have the edge (u, v).

For the second case, we use a more complicated coupling argument. Suppose that the expected degree of a vertex in X in the subgraph of G[X,Y] is d_1 and the expected degree of a vertex in Y is d_2 in G[X,Y]. By Lemma 4.2 and using Chernoff bound, the degree of all vertices X is in the range $d_1 \pm d_1/2$ in subgraph G[X,Y]. Similarly, the degree of all vertices Y is in the range $d_2 \pm d_2/2$ in subgraph G[X,Y]. We define \mathcal{G} and $\hat{\mathcal{G}}$ similar to the previous case. The key idea for this case is that if edge (u,v) exists in a graph, we can find many edges (x,y) such that $x \in X$, $y \in Y$, edge (x,y) is not discovered by the algorithm, and there exist exactly two edges (u,v) and (x,y) in $G[\{u,v,x,y\}]$. Then, by removing edges $\{(u,v),(x,y)\}$ and adding edges $\{(u,y),(x,v)\}$ we can obtain a graph that does not have edge (u,v), its degree sequence does not change, and satisfy all properties of input distribution (if the initial graph is in $\mathcal{D}_{\mathsf{YES}}$, the final graph is also in $\mathcal{D}_{\mathsf{YES}}$. The same statement hold for $\mathcal{D}_{\mathsf{NO}}$).

Suppose that H is a graph that has edge (u, v). Since u has $\Theta(d_1)$ neighbors in Y, there exist $\Theta(n-d_1)$ non-adjacent vertices of Y to u. Let C_Y denote the set of non-adjacent vertices of Y to u. Each vertex in C_Y has at least $\Theta(d_2)$ neighbors in X. Therefore, there $\Theta((n-d_1)d_2)$ candidate vertices for x. However, some of these edges from y are already discovered by the algorithm. Note that the number of discovered edges is o(n) at any point during the course of the algorithm because of the choice of d in the construction. So by removing these o(n) edges, there are still $\Theta((n-d_1)d_2)$ candidate for x. Furthermore, at most $\Theta(d_2^2)$ of the edges from a vertex of C_Y to candidates for x, have an incident edge such that one of their endpoints of the incident edge is v. Therefore, there are at least $\Theta((n-d_1)d_2-d_2^2)$ induced subgraphs of four vertices with the required properties.

Note that according to the construction, either $d_1 = \Theta(d)$ and $d_2 = \Theta(d)$, or $d_1 = \Theta(\log^4 n)$ and $d_2 = \Theta(\log^4 n)$ which implies that $\Theta((n-d_1)d_2 - d_2^2) = \Theta(nd_2)$. We couple subgraph H to all $\Theta(nd_2)$ graphs that are obtained by removing edges $\{(u,v),(x,y)\}$ and adding edges $\{(u,y),(x,v)\}$. On the other hand, each graph of $\hat{\mathcal{G}}$ is coupled with $\Theta(d_1d_2)$ graphs in \mathcal{G} since degree of u is $\Theta(d_1)$ and degree of v is $\Theta(d_2)$. Therefore, we have $|\mathcal{G}|/|\hat{\mathcal{G}}| \leq O(d_1/n)$ which completes the proof.

5.2 The Label Guessing Game on Trees

Claim 5.3. Any algorithm A that makes at most $Q = o(d^{1/\epsilon})$ adjacency list queries, does not discover any broken vertex with high probability.

Proof. By Observation 4.4, there are at most $O(\sqrt{nd}\log n)$ broken vertices. Therefore, if we choose a random vertex, the probability of being a broken vertex is at most $O(\sqrt{d}\log n/\sqrt{n})$. Also, by the same 2-switch technique as the proof of Lemma 5.2, we can show that when we query a neighbor of a vertex, the probability of being broken is almost the same as when we choose a vertex uniformly at random. Since the algorithm makes at most $o(d^{1/\varepsilon})$ queries, the total probability of finding a broken vertex is $O(d^{1/\varepsilon}\sqrt{d}\log n/\sqrt{n}) = o(1)$.

Corollary 5.4. Let us condition on the high probability event of Claim 5.3 that none of the broken vertices has been queried by the algorithm. Suppose that the algorithm makes a query to the adjacency list of vertex v that is in subset X and u is the answer to the query. Then, the subset Y that u belongs to is determined by the binomial distribution that is defined in the construction.

Proof. Fix a vertex v. Note that the type of neighbor of v that is connected to v by a non-broken edge is determined by a binomial random variable that is defined in the construction.

By conditioning on the high probability event of Lemma 5.1 that the queried edges make a rooted forest and the properties of the input distribution, by Corollary 5.4, we can assume that we are in a tree model where each vertex has a label according to the subset that it belongs to and the distribution coming from the following transition probabilities. This is exactly the label guessing game outlined in the technical overview of Section 2.2 (see Figure 3).

Labels of vertices: We use S as the label of vertices in subset S^1 and S^2 , A_i for vertices in subset A_i^1 and A_i^2 , B_i for vertices in subset B_i^1 and B_i^2 , and D_i for vertices in subset D_i for $i \in [1/\varepsilon]$.

Transition probabilities: Suppose that we condition on the high probability event that the algorithm does not query any broken vertex. Let (u, v) be an edge in the forest that is queried by the algorithm and u is the parent of v. Then, if u has label X and v has label Y for $X, Y \in \bigcup_{i=1}^{1/\varepsilon} \{A_i, B_i, D_i\} \cup \{S\}$, then the transition probabilities from label X to label Y is according to the binomial distribution for neighbors of X in Section 4.

6 Indistinguishability of the Label of the Root

In this section, we show that if the result of the queried edges is a rooted tree of size $Q = o(d^{1/(2\varepsilon)})$, then the algorithm can distinguish the label of the root with probability at most $\widetilde{O}(Q^2/d^{1/\varepsilon})$ if the label of the root is in $\{A_{1/\varepsilon}, B_{1/\varepsilon}, D_{1/\varepsilon}\}$. Our proof consists of two parts. First, we show that when we have $o(d^{1/(2\varepsilon)})$ queries in the tree, with probability at least $1 - \widetilde{O}(Q^2/d^{1/\varepsilon})$, all paths that start from the root and reach an S vertex must contain a mixer vertex that we define later in the section. We define mixer vertices such that if a path contains such a vertex, then the algorithm does not learn anything about the label of the root from this path. For this, we prove a stronger claim that starting from the root of the tree, there is no path that contains more than $1/\varepsilon - 1$ special edges before crossing a mixer vertex.

Second, conditioning on the above event, we prove that the algorithm will see the same tree if the root is in $\{A_{1/\varepsilon}, B_{1/\varepsilon}, D_{1/\varepsilon}\}$, which implies that the algorithm cannot distinguish the label of the root with probability at least $1 - \widetilde{O}(Q^2/d^{1/\varepsilon})$.

Definition 6.1 (Special Edges). We call an edge (u, v) special, if one of the following holds:

- $u \in B_i$ and $v \in A_{i-1}$, or $u \in A_{i-1}$ and $v \in B_i$ for $1 < i \le 1/\varepsilon$,
- $u \in S$ and $v \in B_1$, or $u \in B_1$ and $v \in S$,
- Let $p = (1 2\varepsilon + 2i\varepsilon^2 5\varepsilon^2/2 + 3\varepsilon^4)d + \log^4 N$. For each vertex in D_i , each of its neighbors to D_i has a probability of $\log^4 N/p$ to be special (in other words, we can assume that there is $\log^4 N$ regular graph of special edges in each D_i),

• (u,v) is among edges that only exists in exactly one of \mathcal{D}_{YES} or \mathcal{D}_{NO} .

Definition 6.2 (Mixer Vertices). Let T be a rooted tree and u be its root. Suppose that we are given that $u \in \{A_{1/\varepsilon}, B_{1/\varepsilon}, D_{1/\varepsilon}\}$. Let v be a vertex in T and suppose that there are k special edges on the path between u and v. If $k < 1/\varepsilon - 1$, we say v is a mixer vertex if and only if $v \in \bigcup_{i=1}^{1/\varepsilon - k - 1} D_j$.

The following observation is directly implied by the Definition 6.1, Definition 6.2, and the construction of the input distribution.

Observation 6.3. Let T be a rooted tree that is queried by the algorithm and u be its root where $u \in \{A_{1/\varepsilon}, B_{1/\varepsilon}, D_{1/\varepsilon}\}$. If there exists a path from u to an S vertex that does not contain a mixer vertex, then it contains at least $1/\varepsilon - 1$ special edges.

The intuition behind defining mixer vertex this way is that if the root of the tree is a level $1/\varepsilon$ vertex and on a path that the algorithm queries, if there are k special edges, then all vertices with a level of at least $1/\varepsilon - k$, have the same probability of having neighbors among vertices of $\bigcup_{j=1}^{1/\varepsilon-k-1} D_j$ which implies that if the path crosses one of those mixer vertices, then the algorithm cannot distinguish the label of the root using that path.

Lemma 6.4. Let \mathcal{A} be any algorithm that makes at most $o(d^{1/\varepsilon})$ queries and T be one of the rooted trees queried by the algorithm. Moreover, assume that the root of the tree is a vertex with level $1/\varepsilon$. Then, with probability at least $1 - \widetilde{O}(|V(T)|/d^{1/\varepsilon-1})$, all paths between the root and a vertex that does not contain a mixer vertex, have at most $1/\varepsilon - 2$ special edges on it.

Proof. First, we prove that each path that \mathcal{A} finds to a vertex v that contains $1/\varepsilon - 1$ special edges on it, has a probability of $\widetilde{O}(1/d^{1/\varepsilon-1})$ of not having any mixer vertex on it. For a mixer vertex v such that $v \in D_j$, we use j to show the index of the mixer vertex. Assume that we have an oracle that each time the algorithm finds a path with $1/\varepsilon - 1$ special edges, it either returns the path that does not contain a mixer vertex or returns the mixer vertex on the path that has the lowest index among all mixers on the path.

Consider a path from the root to an S vertex and a time t that the algorithm has not queried the whole path yet. Suppose that the algorithm has found at most $1/\varepsilon - 2$ special edges until time t. This implies that this path does not reach level 1 or an S vertex yet according to the construction and Observation 6.3. By the transition probability of the tree model, the probability of querying a D_1 vertex from a vertex of level 2 or larger is constant, however, the probability of querying a special edge is $\widetilde{O}(1/d)$ which implies that with probability $\widetilde{O}(1/d)$ the path crosses the $(1/\varepsilon - 1)$ -th special edge before crossing a mixer vertex of level 1. Thus, among all paths that cross at most $1/\varepsilon - 2$ special edges and are going to reach the next special edge, only $\widetilde{O}(1/d)$ fraction of them do not pass through a mixer vertex of level 1. Therefore, $\widetilde{O}(1/d)$ of all paths that have $1/\varepsilon - 1$ special edges, do not contain a mixer vertex of level 1.

Now consider all paths that do not contain a mixer vertex of level 1. With the same argument, for each of these paths, the probability of crossing $(1/\varepsilon - 2)$ -th special edge before crossing a mixer vertex of level 2 is $\widetilde{O}(1/d)$. Therefore, since the oracle only reveals the mixer vertex with the lowest index, then the probability of having a path with $1/\varepsilon - 1$ special edges that do not contain a mixer vertex is $\widetilde{O}(1/d^{1/\varepsilon-1})$. Since there are at most |V(T)| paths from the root, we obtain the claimed bound.

Corollary 6.5. Let A be any algorithm that makes at most $o(d^{1/\varepsilon-1})$ queries and T be one of the rooted trees queried by the algorithm. Moreover, assume that the root of the tree is a vertex with

level $1/\varepsilon$. Then, with probability at least $1-\widetilde{O}(|V(T)|/d^{1/\varepsilon-1})$, all paths between root and S vertices in the tree contain a mixer vertex.

Proof. Note that if there exists a path between the root and an S vertex that does not contain a mixer vertex, it must contain at least $1/\varepsilon - 1$ special edges. To see this, the only way that a vertex from level i can reach level i-1 is to either cross a mixer vertex or a special edge. Combining with Lemma 6.4 we get the claimed bound.

Corollary 6.6. Let \mathcal{T} be a set of root trees such that the roots of all its trees belong to level $1/\varepsilon$. Also, let $r = \sum_{T \in \mathcal{T}} |V(T)|$, and assume that we have $r = o(d^{1/\varepsilon - 1})$. Then, with probability at least $1 - \widetilde{O}(r/d^{1/\varepsilon - 1})$, all paths between the roots of trees and a vertex that in the same tree that does not contain a mixer vertex, have at most $1/\varepsilon - 2$ special edges on it.

Proof. Let T_1, T_2, \ldots, T_k be all trees in F. By Lemma 6.4, for each tree T_i , the probability of having such a path is at most $\widetilde{O}(|V(T_i)|/d^{1/\varepsilon-1})$. Hence, using union bound, the probability of having no path with more $1/\varepsilon - 2$ special edges without any mixer vertex is at most $\widetilde{O}(r/d^{1/\varepsilon-1})$ which completes the proof.

Lemma 6.7. Let T be a tree that is queried by an algorithm A on a graph that is drawn from input distribution, where the root belongs to level $1/\varepsilon$. Also, suppose that on each path from the root of the tree to a vertex in the tree, if there are at least $1/\varepsilon - 1$ special edges, then there exists at least one mixer vertex on the path. Then, the probability of seeing the same tree is equal for all possible roots in $\{A_{1/\varepsilon}, B_{1/\varepsilon}, D_{1/\varepsilon}\}$ up to $(1 + o(d^{1/(2\varepsilon)+1}/n))^{|T|}$ multiplicative factor.

Proof. The proof is involved and we begin by identifying some properties of input distribution that are useful in the proof. Let G = (V, E) be the input graph that is drawn from the input distribution. Note that for all vertices in the graph except S vertices, when \mathcal{A} queries a new edge, the probability of the edge being special is the same.

Observation 6.8. Let u be an arbitrary vertex in a graph that is drawn from input distribution. Also, let (u, v) be a new queried edge by \mathcal{A} . Then, the probability of (u, v) being a special edge is $\log^4 N/d'$.

Proof. The proof follows by the transition probability of the tree model and the way we defined special edges in Definition 6.1.

Let $L_i = \{A_i, B_i, D_i\}$ for $i \in [1/\varepsilon]$. Also, let E_S be the set of all special edges defined in Definition 6.1. Let $G_i = G[\bigcup_{j=i}^{1/\varepsilon} L_j]$. Let u and v be two different vertices in G_i . One important property of our input distribution is that if we query a neighbor of u and v and the queried edge is not a special edge, then the probability that the queried neighbor is a vertex in G_i is equal for both u and v.

Claim 6.9. Let $u, v \in V(G_i)$ for some $i \in [1/\varepsilon]$. Also, let (u, u') and (v, v') be two edges that are queried by \mathcal{A} and both are not special edges. Then, $\Pr[u' \in V(G_i)] = \Pr[v' \in V(G_i)]$.

Proof. By the construction of distribution, there is no edge between $\{u,v\}$ and $\bigcup_{j=1}^{i-1} A_j \cup B_j$. Furthermore, if \mathcal{A} queries an edge of a vertex in $V(G_i)$, with probability $\varepsilon^4 d/d'$ the neighbor is in D_j for j < i. Thus, the probability of the neighbor being in $\bigcup_{j=1}^{i-1} D_j$ is $(i-1)\varepsilon^4 d/d'$. Therefore, we have $\Pr[u' \in V(G_i)] = \Pr[v' \in V(G_i)]$.

Now we are ready to complete the proof. Let $\ell_1, \ell_2 \in \{A_{1/\varepsilon}, B_{1/\varepsilon}, D_{1/\varepsilon}\}$ be two different labels for the root of the tree T. The proof is based on a one-to-one coupling argument that for each tree that is queried by the algorithm if ℓ_1 is the label of the tree, \mathcal{A} will see the same tree with an equal probability if it starts from label ℓ_2 .

For a vertex u in tree T such that there exists no mixer vertex on its path to the root, we define the notion of progress of a vertex, i.e. p_u , which shows the number of special edges on the path of root to u. Because of the assumption in the lemma statement, we have $0 \le p_u < 1/\varepsilon - 1$ for all $u \in T$.

Observation 6.10. Let T be a tree that is queried by A and its root is in level $1/\varepsilon$. Also, let u be a vertex such that there is no mixer vertex on the path of u to the root. Then, we have $u \in V(G_{1/\varepsilon-p_u})$.

Proof. Note that according to the construction of the input distribution, if there is no mixer vertex on the path, each special edge can be used for going at most one level down in the input graph. Therefore, if there are p_u special edges on the path, then $u \in V(G_{1/\varepsilon - p_u})$.

Observation 6.11. Let u be a vertex in T such that there is no mixer vertex on the path of u to the root. Suppose that A queries the adjacency list of u and let ℓ be the label of the neighbor. Then, for each $j \in [1/\varepsilon - p_u - 1]$ it holds that $\Pr[\ell = D_j] = \varepsilon^4 d/d'$.

Proof. By Observation 6.10, we have $u \in V(G_{1/\varepsilon-p_u})$. According to the transition probabilities of the tree model, for a vertex in $G_{1/\varepsilon-p_u}$ the probability of seeing a neighbor with label D_j is $\varepsilon^4 d/d'$ for $j \in [1/\varepsilon - p_u - 1]$.

Let \mathcal{L}_1 be a labeling for T that \mathcal{A} sees when it starts from a root with label ℓ_1 . Let e = (u, v) be an edge in T such that u is the parent of v. There are three possible types for e if there is no mixer vertex on a path between the root and u: 1) the edge is a special edge, 2) v is a mixer vertex, 3) e is an edge in $G_{1/\varepsilon-p_u} \setminus E_S$. We give a labeling \mathcal{L}_2 for the same tree where the root has label ℓ_2 and all S vertices have label S and the probability that S sees this labeling is equal to the probability of seeing S. We maintain the invariant that the progress of each vertex is the same in both labeling S and S.

Now we start to process edges one by one according to the ordering that \mathcal{A} makes queries. If the queried edge e = (u, v) is of type (2), suppose that the label of v is D_j for some $j \in [1/\varepsilon - p_u - 1]$. We assign the same label D_j to v in \mathcal{L}_2 . By Observation 6.11, because of the invariant that u has the same progress in both labeling, then the probability of seeing label D_j is the same for both labelings. Moreover, for the subtree below v, we assume that all the labels are the same since the label of v is the same at this point in both \mathcal{L}_1 and \mathcal{L}_2 . Also, the invariant still holds.

If the queried edge e = (u, v) is of type (1), i.e. is a special edge, we assume that in labeling \mathcal{L}_2 , the edge is also a special edge and determine the label accordingly. Note that v cannot have label S in \mathcal{L}_1 since in this case there is no mixer vertex on the path to v which is a contradiction Corollary 6.5. By Observation 6.8, the probability of querying a special edge is the same in both labelings. Furthermore, the invariant still holds since $p_v = p_u + 1$ in this case and the progress of vertex v is the same in both labelings.

Finally, if the queried edge e = (u, v) is of type (3), we assume that v has a label that is drawn from crossing an edge of $G_{1/\varepsilon - p_u} \setminus E_S$. By Claim 6.9, the probability of crossing the edge of type (3) is the same for both labeling. Also, the invariant still holds since we did not add a special

edge, which completes our coupling argument. It is also important to note that by the proof of Lemma 5.1, the probability that the vertex with a new label is among non-singleton vertices is at most $o(d^{1/(2\varepsilon)+1}/n)$. Since the total number of steps is at most |T|, the probability that the new labeling is also a forest is almost equal within $(1 + o(d^{1/(2\varepsilon)+1}/n))^{|T|}$ multiplicative factor.

7 Indistinguishability of Crucial Edges

Since the algorithm can make $o(d^{1/(2\varepsilon)})$ queries, it might discover several edges that only appear in \mathcal{D}_{YES} because $\widetilde{\Theta}(1/d)$ fraction of total edges is specific to the \mathcal{D}_{YES} . However, we show that no algorithm can distinguish those edges with high probability. More specifically, we prove that the probability of seeing the same forest in \mathcal{D}_{NO} is the same as \mathcal{D}_{YES} up to a 1 + o(1) multiplicative factor

Let $E_Y = \{(u,v) | (u,v) \in E, u \in A^1_{1/\varepsilon}, v \in A^2_{1/\varepsilon}\}$, and E_Y^Q be the subset of E_Y that the algorithm discovers. Moreover, let $V_Y^Q = \{v \mid (u,v) \in E_Y\}$ where u is the parent of v in the queried rooted forest by algorithm \mathcal{A} . Also, assume that we remove all vertices of V_Y^Q that have at least one ancestor in the forest which is in V_Y^Q .

Claim 7.1. Let F be a forest that is queried by an algorithm \mathcal{A} using at most $Q = o(d^{1/(2\varepsilon)})$ queries. Then, with probability at least $1 - \widetilde{O}(Q^2/d^{1/\varepsilon})$, all paths between the vertices of V_Y^Q and a vertex in its subtree that have more than $1/\varepsilon - 2$ special edges, contain a mixer vertex.

Proof. Since the algorithm makes at most $o(d^{1/(2\varepsilon)})$ queries, then we have $|V_Y^Q| \leq Q \leq o(d^{1/(2\varepsilon)})$. Moreover, for each vertex in V_Y^Q , its subtree contains at most $o(d^{1/(2\varepsilon)})$ vertices. Hence, the total number of vertices in all subtrees with root in V_Y^Q is at most $Q^2 = o(d^{1/\varepsilon})$. Therefore, by Corollary 6.6, with probability at least $1 - \widetilde{O}(Q^2/d^{1/\varepsilon})$, there exists a mixer vertex on all paths between vertices of V_Y^Q and vertices of its subtree before crossing $1/\varepsilon - 1$ special edges.

We define a bad event to be the event that \mathcal{A} finds a path between a vertex in V_Y^Q and a vertex in its subtree that has more than $1/\varepsilon - 2$ special edges without any mixer vertex. By Claim 7.1, since we assume that the algorithm makes $o(d^{1/(2\varepsilon)})$ queries, the bad event happens with probability o(1).

Lemma 7.2. Let us condition on having no bad event as we defined above. Let A be an algorithm that makes at most $Q = o(d^{1/(2\varepsilon)})$ queries and F be a rooted forest that is discovered by A on a graph that is drawn from \mathcal{D}_{YES} . Then, the probability of querying the same forest in the graph that is drawn from \mathcal{D}_{NO} is equal to \mathcal{D}_{YES} .

Proof. We say an edge is *crucial* in \mathcal{D}_{YES} , if the edge is in induced subgraph $G[A_{1/\varepsilon}^1, A_{1/\varepsilon}^2]$. In other words, in \mathcal{D}_{YES} , edges of E_Y that we defined in this section are crucial edges. We extend the definition of crucial edges to have all edges that are specific to the \mathcal{D}_{YES} . Also, for \mathcal{D}_{NO} , we define crucial edges to be the set of edges that only exists in \mathcal{D}_{NO} . Note that ignoring the crucial edges, if we query an edge, the probability of the neighbor is the same in both distributions.

Let the height of an edge in the forest be the distance of its closest endpoint to the root of the tree that belongs to. We prove this lemma using coupling between \mathcal{D}_{YES} and \mathcal{D}_{NO} . We iterate over the height of the tree in decreasing order and inductively we show that we can switch from \mathcal{D}_{YES} to \mathcal{D}_{NO} . Consider height i in all trees. If the edge is not crucial, both distributions will sample

similarly according to the construction. Since crucial edges are between vertices of level $1/\varepsilon$, since we condition on not having a bad event for vertices of V_Y^Q , the subtree below the crucial edges are the same regardless of their labels up to a factor of $(1 + o(d^{1/(2\varepsilon)+1}/n))^{|T|}$ by Lemma 6.7 if |T| shows the size of the subtree. Since the total number of vertices in all these subtrees are at most $o(d^{1/\varepsilon})$, and $d = n^{\varepsilon/3}$, the probability of discovering the same forest in both distributions is equal up to a 1 + o(1) multiplicative factor.

Now we are ready to finish the proof of Theorem 2.

Proof of Theorem 2. By Claim 7.1, the probability of having a bad event is o(1). If there is no bad event in the forest that the algorithm queries, the algorithm will discover the same forest with almost equal probability in both \mathcal{D}_{YES} and \mathcal{D}_{NO} , by Lemma 7.2 with 1 + o(1) multiplicative factor. Therefore, combining with Corollary 4.7, any algorithm that computes a $(1, \varepsilon n/7)$ -approximate maximum matching, must make at least $d^{1/(2\varepsilon)}$ queries. Also, by Remark 2, we can assume that each D_i consists of two parts where one of them is connected to label B vertices, the other one connected to label A, and there is no edge inside the induced subgraph of each of the two copies which implies that the graph is bipartite. Choosing $\varepsilon' = \varepsilon/7$ and combining it with the fact that $\Delta < 2d$ concludes the proof.

Proof of Theorem 1. Suppose for the sake of contradiction that there exists an LCA that computes $(1, \varepsilon n)$ -approximate maximum matching of G with running time of $\Delta^{o(1/\varepsilon)}$. We sample t random vertices in the graph, and run this LCA on the selected vertices. Let t' be the number of samples that the LCA returns a match for. We return $(t'/t) \cdot n/2$ as our estimate for the size of maximum matching. A simple Chernoff bound (see e.g. [2, 18]) shows that setting $t = \Theta(1/\varepsilon^2)$ suffices for an estimation that is accurate up to an additive error of εn . From this, we get that there must exist an algorithm that runs in $(1/\varepsilon^2) \cdot \Delta^{o(1/\varepsilon)}$ time and $(1, 2\varepsilon n)$ approximates the size of maximum matching. Since we ruled out the existence of such an algorithm in Theorem 2, there exists no such LCA.

Acknowledgements. Aviad Rubinstein was supported by David and Lucile Packard Fellowship.

References

- [1] Noga Alon, Ronitt Rubinfeld, Shai Vardi, and Ning Xie. Space-Efficient Local Computation Algorithms. In *Proceedings of the Twenty-Third Annual ACM-SIAM Symposium on Discrete Algorithms*, SODA 2012, Kyoto, Japan, January 17-19, 2012, pages 1132–1139, 2012.
- [2] Soheil Behnezhad. Time-Optimal Sublinear Algorithms for Matching and Vertex Cover. In 62nd IEEE Annual Symposium on Foundations of Computer Science, FOCS 2021, Denver, CO, USA, February 7-10, 2022, pages 873–884. IEEE, 2021.
- [3] Soheil Behnezhad, Mohammad Roghani, and Aviad Rubinstein. Sublinear time algorithms and complexity of approximate maximum matching. In *Proceedings of the 55th ACM Symposium on Theory of Computing, STOC 2023, Orlando, Florida, to appear, 2023.*
- [4] Soheil Behnezhad, Mohammad Roghani, Aviad Rubinstein, and Amin Saberi. Beating greedy matching in sublinear time. In Nikhil Bansal and Viswanath Nagarajan, editors, *Proceedings*

- of the 2023 ACM-SIAM Symposium on Discrete Algorithms, SODA 2023, Florence, Italy, January 22-25, 2023, pages 3900-3945. SIAM, 2023.
- [5] Sayan Bhattacharya, Peter Kiss, and Thatchaphol Saranurak. Sublinear algorithms for $(1.5 + \varepsilon)$ -approximate matching. In *Proceedings of the 55th ACM Symposium on Theory of Computing, STOC 2023, Orlando, Florida, to appear, 2023.*
- [6] Sayan Bhattacharya, Peter Kiss, and Thatchaphol Saranurak. Dynamic $(1 + \varepsilon)$ -approximate matching size in truly sublinear update time. CoRR, abs/2302.05030, 2023.
- [7] Yu Chen, Sampath Kannan, and Sanjeev Khanna. Sublinear Algorithms and Lower Bounds for Metric TSP Cost Estimation. In 47th International Colloquium on Automata, Languages, and Programming, ICALP 2020, July 8-11, 2020, Saarbrücken, Germany (Virtual Conference), pages 30:1–30:19, 2020.
- [8] Alan Frieze and Boris Pittel. Perfect matchings in random graphs with prescribed minimal degree. In Michael Drmota, Philippe Flajolet, Danièle Gardy, and Bernhard Gittenberger, editors, Mathematics and Computer Science III, pages 95–132, Basel, 2004. Birkhäuser Basel. ISBN 978-3-0348-7915-6.
- [9] Mohsen Ghaffari. Local computation of maximal independent set. In 63rd IEEE Annual Symposium on Foundations of Computer Science, FOCS 2022, Denver, CO, USA, October 31 - November 3, 2022, pages 438-449, 2022.
- [10] Mohsen Ghaffari and Jara Uitto. Sparsifying Distributed Algorithms with Ramifications in Massively Parallel Computation and Centralized Local Computation. In *Proceedings of the Thirtieth Annual ACM-SIAM Symposium on Discrete Algorithms, SODA 2019, San Diego, California, USA, January 6-9, 2019*, pages 1636–1653. SIAM, 2019.
- [11] Michael Kapralov, Slobodan Mitrovic, Ashkan Norouzi-Fard, and Jakab Tardos. Space Efficient Approximation to Maximum Matching Size from Uniform Edge Samples. In *Proceedings of the 2020 ACM-SIAM Symposium on Discrete Algorithms, SODA 2020, Salt Lake City, UT, USA, January 5-8, 2020*, pages 1753–1772, 2020.
- [12] Reut Levi, Ronitt Rubinfeld, and Anak Yodpinyanee. Local computation algorithms for graphs of non-constant degrees. *Algorithmica*, 77(4):971–994, 2017.
- [13] Huy N. Nguyen and Krzysztof Onak. Constant-Time Approximation Algorithms via Local Improvements. In 49th Annual IEEE Symposium on Foundations of Computer Science, FOCS 2008, October 25-28, 2008, Philadelphia, PA, USA, pages 327-336, 2008.
- [14] Michal Parnas and Dana Ron. Approximating the Minimum Vertex Cover in Sublinear Time and a Connection to Distributed Algorithms. *Theor. Comput. Sci.*, 381(1-3):183–196, 2007.
- [15] Omer Reingold and Shai Vardi. New techniques and tighter bounds for local computation algorithms. *J. Comput. Syst. Sci.*, 82(7):1180–1200, 2016.
- [16] Ronitt Rubinfeld, Gil Tamir, Shai Vardi, and Ning Xie. Fast local computation algorithms. In Innovations in Computer Science ICS 2011, Tsinghua University, Beijing, China, January 7-9, 2011. Proceedings, pages 223–238, 2011.

- [17] Andrew Chi-Chih Yao. Probabilistic computations: Toward a unified measure of complexity (extended abstract). In 18th Annual Symposium on Foundations of Computer Science, Providence, Rhode Island, USA, 31 October 1 November 1977, pages 222–227. IEEE Computer Society, 1977.
- [18] Yuichi Yoshida, Masaki Yamamoto, and Hiro Ito. An improved constant-time approximation algorithm for maximum matchings. In Michael Mitzenmacher, editor, *Proceedings of the 41st Annual ACM Symposium on Theory of Computing, STOC 2009, Bethesda, MD, USA, May 31 June 2, 2009*, pages 225–234. ACM, 2009.