Finding AI-Generated Faces in the Wild

Gonzalo J. Aniano Porcile¹, Jack Gindi¹, Shivansh Mundra¹, James R. Verbus¹, Hany Farid^{1,2} LinkedIn¹ and University of California, Berkeley² Sunnyvale CA, USA¹ and Berkeley CA, USA²

{ganiano, jgindi, smundra, jverbus}@linkedin.com and hfarid@berkeley.edu

Abstract

AI-based image generation has continued to rapidly improve, producing increasingly more realistic images with fewer obvious visual flaws. AI-generated images are being used to create fake online profiles which in turn are being used for spam, fraud, and disinformation campaigns. As the general problem of detecting any type of manipulated or synthesized content is receiving increasing attention, here we focus on a more narrow task of distinguishing a real face from an AI-generated face. This is particularly applicable when tackling inauthentic online accounts with a fake user profile photo. We show that by focusing on only faces, a more resilient and general-purpose artifact can be detected that allows for the detection of AI-generated faces from a variety of GAN- and diffusion-based synthesis engines, and across image resolutions (as low as 128×128 pixels) and qualities.

1. Introduction

The past three decades have seen remarkable advances in the statistical modeling of natural images. The simplest power-spectral model [20] captures the $1/\omega$ frequency magnitude fall-off typical of natural images, Figure 1(a). Because this model does not incorporate any phase information, it is unable to capture detailed structural information. By early 2000, new statistical models were able to capture the natural statistics of both magnitude and (some) phase [25], leading to breakthroughs in modeling basic texture patterns, Figure 1(b).

While able to capture repeating patterns, these models are not able to capture the geometric properties of objects, faces, or complex scenes. Starting in 2017, and powered by large data sets of natural images, advances in deep learning, and powerful GPU clusters, generative models began to capture detailed properties of human faces and objects [16, 18]. Trained on a large number of images from a single category (faces, cars, cats, etc.), these generative adversarial networks (GANs) capture highly detailed properties




Figure 1. The evolution of statistical models of natural images: (a) a fractal pattern with a $1/\omega$ power spectrum; (b) a synthesized textile pattern [25]; (c) a GAN-generated face [17]; and (d) a diffusion-generated scene with the prompt "a beekeeper painting a self portrait" [1].

of, for example, faces, Figure 1(c), but are constrained to only a single category. Most recently, diffusion-based models [2,26] have combined generative image models with linguistic prompts allowing for the synthesis of images from descriptive text prompts like "a beekeeper painting a self portrait", Figure 1(d).

Traditionally, the development of generative image models were driven by two primary goals: (1) understand the fundamental statistical properties of natural images; and (2) use the resulting synthesized images for everything from computer graphics rendering to human psychophysics and data augmentation in classic computer vision tasks. Today, however, generative AI has found more nefarious use cases ranging from spam to fraud and additional fuel for disinformation campaigns.

Detecting manipulated or synthesized images is particularly challenging when working on large-scale networks with hundreds of millions of users. This challenge is made even more significant when the average user struggles to distinguish a real from a fake face [24]. Because we are concerned with the use of generative AI in creating fake online user accounts, we seek to develop fast and reliable techniques that can distinguish real from AI-generated faces. We next place our work in context of related techniques.

1.1. Related Work

Because we will focus specifically on AI-generated faces, we will review related work also focused on, or applicable to, distinguishing real from fake faces. There are two broad categories of approaches to detecting AI-generated content [10].

In the first, hypothesis-driven approaches, specific artifacts in AI-generated faces are exploited such as inconsistencies in bilateral facial symmetry in the form of corneal reflections [13] and pupil shape [15], or inconsistencies in head pose and the spatial layout of facial features (eyes, tip of nose, corners of mouth, chin, etc.) [23, 33, 34]. The benefit of these approaches is that they learn explicit, semantic-level anomalies. The drawback is that over time synthesis engines appear to be – either implicitly or explicitly – correcting for these artifacts. Other non-face specific artifacts include spatial frequency or noise anomalies [5,8,12,21,35], but these artifacts tend to be vulnerable to simple laundering attacks (e.g., transcoding, additive noise, image resizing).

In the second, data-driven approaches, machine learning is used to learn how to distinguish between real and AI-generated images [?, 11, 29, 32]. These models often perform well when analyzing images consistent with their training, but then struggle with out-of-domain images and/or are vulnerable to laundering attacks because the model latches onto low-level artifacts [9].

We attempt to leverage the best of both of these approaches. By training our model on a range of synthesis engines (GAN and diffusion), we seek to avoid latching onto a specific low-level artifact that do not generalize or may be vulnerable to simple laundering attacks. By focusing on only detecting AI-generated faces (and not arbitrary synthetic images), we show that our model seems to have captured a semantic-level artifact distinct to AI-generated faces which is highly desirable for our specific application of finding potentially fraudulent user accounts. We also show that our model is resilient to detecting AI-generated faces not previously seen in training, and is resilient across a large range of image resolutions and qualities.

type	model	category	number
real	-	faces	120,000
AI-GAN	generated.photos	faces	10,000
AI-GAN	StyleGAN 1	faces	10,000
AI-GAN	StyleGAN 2	faces	10,000
AI-GAN	StyleGAN 3	faces	10,000
AI-GAN	EG3D	faces	10,000
AI-GAN	StyleGAN 1	cars	5,000
AI-GAN	StyleGAN 1	bedrooms	5,000
AI-GAN	StyleGAN 1	cats	5,000
- AI-diffusion	DALL-E 2	faces	9,000
AI-diffusion	Midjourney	faces	9,000
AI-diffusion	Stable Diffusion 1	faces	9,000
AI-diffusion	Stable Diffusion 2	faces	9,000
AI-diffusion	Stable Diffusion xl	faces	900
AI-diffusion	DALL-E 2	random	1,000
AI-diffusion	Midjourney	random	1,000
AI-diffusion	Stable Diffusion 1	random	1,000
AI-diffusion	Stable Diffusion 2	random	1,000

Table 1. A breakdown of the number of real and AI-generated images used in our training and evaluation (see also Figure 2).

2. Data sets

Our training and evaluation leverage 18 data sets consisting of 120,000 real LinkedIn profile photos and 105,900 AI-generated faces spanning five different GAN and five different diffusion synthesis engines. The AI-generated images consist of two main categories, those with a face and those without. Real and synthesized color (RGB) images are resized from their original resolution to 512×512 pixels. Shown in Table 1 is an accounting of these images, and shown in Figure 2 are representative examples from each of the AI-generated categories as described next.

2.1. Real Faces

The 120,000 real photos were sampled from LinkedIn members with publicly-accessible profile photos uploaded between January 1, 2019 and December 1, 2022. These accounts showed activity on the platform on at least 30 days (e.g., signed in, posted, messaged, searched) without triggering any fake-account detectors. Given the age and activity on the accounts, we can be confident that these photos are real. These images were of widely varying resolution and quality. Although most of these images are standard profile photos consisting of a single person, some do not contain a face. In contrast, all of the AI-generated images (described next) consist of a face. We will revisit this difference between real and fake images in Section 4.

2.2. GAN Faces

We generated a total of 10,000 images from each Style-GAN version (1, 2, 3, EG3D) [6, 17–19]. For versions 1, 2, and 3, color images were synthesized at a resolution of




Figure 2. Representative examples of AI-generated images used in our training and evaluation (see also Table 1). Some synthesis engines were used to generate faces only and others were used to synthesize both faces and non-faces. In order to respect user privacy, we do not show examples of real photos.

 1024×1024 pixels and with $\psi = 0.5$.¹ For EG3D (Efficient Geometry-aware 3D Generative Adversarial Networks), the so-called 3D version of StyleGAN, we synthesized 10,000 images at a resolution of 512×512 , with $\psi = 0.5$, and with random head poses.

A total of 10,000 images at a resolution of 1024×1024 pixels were downloaded from generated.photos². These GAN-synthesized images generally produce more professional looking head shots because the network is trained on a dataset of high-quality images recorded in a photographic studio.

2.3. GAN Non-Faces

A total of 5,000 StyleGAN 1 images were downloaded³ for each of three non-face categories: bedrooms, cars, and cats (the repositories for other StyleGAN versions do not provide images for categories other than faces). These images ranged in size from 512×384 (cars) to 256×256 (bedrooms and cats).

2.4. Diffusion Faces

We generated 9,000 images from each Stable Diffusion [26] version $(1, 2)^4$. Unlike the GAN faces described above, text-to-image diffusion synthesis affords more control over the appearance of the faces. To ensure diversity, 300 faces for each of 30 demographics with the prompts "a photo of a {young, middle-aged, older} {black, east-asian, hispanic, south-asian, white} {woman, man}." These images were synthesized at a resolution of 512×512 . This dataset was curated to remove obvious synthesis failures in which, for example, the face was not visible.

An additional 900 images were synthesized from the most recent version of Stable Diffusion (xl). Using the same demographic categories as before, 30 images were generated for each of 30 categories, each at a resolution of 768×768 .

We generated 9,000 images from DALL-E 2^5 , consisting of 300 images for each of 30 demographic groups. These images were synthesized at a resolution of 512×512 pixels.

A total of 1,000 Midjourney⁶ images were downloaded at a resolution of 512×512 . These images were manually curated to consist of only a single face.

2.5. Diffusion Non-Faces

We synthesized 1,000 non-face images from each of two versions of Stable Diffusion (1, 2). These images were generated using random captions (generated by ChatGPT) and were manually reviewed to remove any images containing a person or face. These images were synthesized at a resolution of 600×600 pixels. A similar set of 1,000 DALL-E 2 and 1,000 Midjourney images were synthesized at a resolution of 512×512 .

2.6. Training and Evaluation Data

The above enumerated sets of images are split into training and evaluation as follows. Our model (described in Section 3) is trained on a random subset of 30,000 real faces and 30,000 AI-generated faces. The AI-generated faces are comprised of a random subset of 5,250 StyleGAN 1, 5,250 StyleGAN 2, 4,500 StyleGAN 3, 3,750 Stable Diffusion 1, 3,750 Stable Diffusion 2, and 7,500 DALL-E 2 images.

We evaluate our model against the following:

- A set of 5,000 face images from the same synthesis engines used in training (StyleGAN 1, StyleGAN 2, StyleGAN 3, Stable Diffusion 1, Stable Diffusion 2, and DALL-E 2).
- A set of 5,000 face images from synthesis engines not used in training (Generated.photos, EG3D, Stable Diffusion xl, and Midjourney).
- A set of 3,750 non-face images from each of five synthesis engines (StyleGAN 1, DALL-E 2, Stable Diffusion 1, Stable Diffusion 2, and Midjourney).
- A set of 13,750 real faces.

3. Model

We train a model to distinguish real from AI-generated faces. The underlying model is the EfficientNet-B1⁷ convolutional neural network [30]. We found that this architecture provides better performance as compared to other state-of-the-art architectures (Swin-T [22], Resnet50 [14], XceptionNet [7]). The EfficientNet-B1 network has 7.8 million internal parameters that were pre-trained on the ImageNet-1K image dataset [30].

Our pipeline consists of three stages: (1) an image preprocessing stage; (2) an image embedding stage; and (3) a scoring stage. The model takes as input a color image and generates a numerical score in the range [0, 1]. Scores near 0 indicate that the image is likely real, and scores near 1 indicate that the image is likely AI-generated.

¹The StyleGAN parameter ψ (typically in the range [0, 1]) controls the truncation of the seed values in the latent space representation used to generate an image. Smaller values of ψ provide better image quality but reduce facial variety. A mid-range value of $\psi = 0.5$ produces relatively artifact-free faces, while allowing for variation in the gender, age, and ethnicity in the synthesized face.

²https://generated.photos/faces

³https://github.com/NVlabs/stylegan)

⁴https : / / github . com / Stability - AI / StableDiffusion

⁵https://openai.com/dall-e-2

⁶https://www.midjourney.com

⁷We are describing an older version of the EfficientNet model which we have previously operationalized on LinkedIn that has since been replaced with a new model. We recognize that this model is not the most recent, but we are only now able to report these results since the model is no longer in use.

condition	image	TPR	F1
training	face	100.0%	0.998
evaluation (in-engine)	face	98.0%	0.987
evaluation (out-of-engine)	face	84.5%	0.914
evaluation (in/out-engine)	non-face	0.0%	0.000

Table 2. Baseline training and evaluation true positive (correctly classifying an AI-generated image, averaged across all synthesis engines (TPR)). In each condition, the false positive rate is 0.5% (incorrectly classifying a real face (FPR)). Also reported is the F1 score defined as 2TP/(2TP + FP + FN). TP, FP, and FN represent the number of true positives, false positives, and false negatives, respectively. In-engine/out-of-engine indicates that the images were created with the same/different synthesis engines as those used in training.

The image pre-processing step resizes the input image to a resolution of 512×512 pixels. This resized color image is then passed to an EfficientNet-B1 transfer learning layer. In the scoring stage, the output of the transfer learning layer is fed to two fully connected layers, each of size 2,048, with a ReLU activation function, a dropout layer with a 0.8 dropout probability, and a final scoring layer with a sigmoidal activation. Only the scoring layers – with 6.8 million trainable parameters – are tuned. The trainable weights are optimized using the AdaGrad algorithm with a minibatch of size 32, a learning rate of 0.0001, and trained for up to 10,000 steps. A cluster with 60 NVIDIA A100 GPUs was used for model training.

4. Results

Our baseline training and evaluation performance is shown in Table 2. The evaluation is broken down based on whether the evaluation images contain a face or not (training images contained only faces) and whether the images were generated with the same (in-engine) or different (outof-engine) synthesis engines as those used in training (see Section 2.6). In order to provide a direct comparison of the true positive rate⁸ (TPR) for the training and evaluation, we adjust the final classification threshold to yield a false positive rate⁹ (FPR) of 0.5%.

With a fixed FPR of 0.5%, AI-generated faces are correctly classified in training and evaluation at a rate of 98%. Across different synthesis engines (StyleGAN 1,2,3, Stable Diffusion 1,2, and DALL-E 2) used for training, TPR was varied somewhat from a low of 93.3% for Stable Diffusion 1 to a high of 99.5% for StyleGAN 2, and 98.9% for StyleGAN1, 99.9% for StyleGAN3, 94.9% for Stable Diffusion 2, and 99.2% for DALL-E 2.

For faces generated by synthesis engines not used in

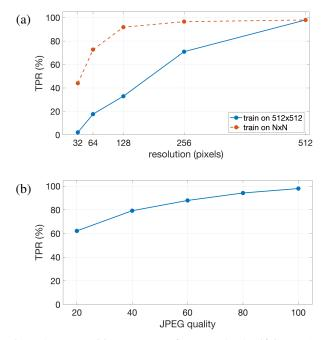


Figure 3. True positive rate (TPR) for correctly classifying an AIgenerated face (with a fixed FPR of 0.5%) as a function of: (a) resolution where the model is trained on 512×512 images and evaluated against different resolution (solid blue) and trained and evaluated on a single resolution $N \times N$ (dashed red); and (b) JPEG quality where the model is trained on uncompressed images and a range of JPEG compressed images and evaluated on JPEG qualities between 20 (lowest) to 100 (highest).

training (out-of-engine), TPR drops to 84.5% at the same FPR, showing good but not perfect out-of-domain generalization. Across the different synthesis engines not used in training, TPR varied widely with a low of 19.4% for Midjourney to a high of 99.5% for EG3D, and 95.4% for generated.photos. Our classifier generalizes well in some cases, and fails in others. This limitation, however, can likely be mitigated by incorporating these out-of-engine images into the initial training.

In a particularly striking result, non-faces – generated by the same synthesis engines as used in training – are all incorrectly classified. This is most likely because some of our real images contain non-faces (see Section 2.1) while all of the AI-generated images contain faces. Since we are only interested in detecting fake faces used to create an account, we don't see this as a major limitation. This result also suggests that our classifier has latched onto a specific property of an AI-generated face and not some low-level artifact from the underlying synthesis (e.g., a noise fingerprint [8]). In Section 4.1, we provide additional evidence to support this hypothesis.

The above baseline results are based on training and evaluating images at a resolution of 512×512 pixels. Shown in Figure 3(a) (solid blue) is the TPR when the training images

⁸True positive rate (TPR) is the fraction of AI-generated photos that are correctly classified.

⁹False positive rate (FPR) is the fraction of real photos that are incorrectly classified.

are down scaled to a lower resolution (256, 128, 64, and 32) and then up scaled back up to 512 for classification. With the same FPR of 0.5%, TPR for classifying an AI-generated face drops fairly quickly from a baseline of 98.0%.

The true positive rate, however, improves significantly when the model is trained on images at a resolution of $N \times N$ (N = 32, 64, 128, or 256) and then evaluated against the same TPR seen in training, Figure 3(a) (dashed red). As before, the false positive rate is fixed at 0.5%. Here we see that TPR at a resolution of 128×128 remains relatively high (91.9%) and only degrades at the lowest resolution of 32×32 (44.1%). The ability to detect AI-generated faces at even relatively low resolutions suggests that our model has not latched onto a low-level artifact that would not survive this level of down-sampling.

Shown in Figure 3(b) is the TPR of the classifier, trained on uncompressed PNG and JPEG images of varying quality, evaluated against images across a range of JPEG qualities (ranging from the highest quality of 100 to the lowest quality of 20). Here we see that TPR for identifying an AIgenerated face (FPR is 0.5%) degrades slowly with a TPR of 94.3% at quality 80 and a TPR of 88.0% at a quality of 60. Again, the ability to detect AI-generated faces in the presence of JPEG compression artifacts suggests that our model has not latched onto a low-level artifact.

4.1. Explainability

As shown in Section 4, our classifier is highly capable of distinguishing AI faces generated from a range of different synthesis engines. This classifier, however, is limited to only faces, Table 2. That is, when presented with non-face images from the same synthesis engines as used in training, the classifier completely fails to classify them as AI-generated.

We posit that our classifier may have learned a semanticlevel artifact. This claim is partly supported by the fact that our classifier remains highly accurate even at resolutions as low as 128×128 pixels, Figure 3(a), and remains reasonably accurate even in the face of fairly aggressive JPEG compression, Figure 3(b). Here we provide further evidence to support this claim that we have learned a structural- or semantic-level artifact.

It is well established that while general-purpose object recognition in the human visual system is highly robust to object orientation, pose, and perspective distortion, face recognition and processing are less robust to even a simple inversion [27]. This effect is delightfully illustrated in the classic Margaret Thatcher illusion [31]. The faces in the top row of Figure 4 are inverted versions of those in the bottom row. In the version on the right, the eyes and mouth are inverted relative to the face. This grotesque feature cocktail is obvious in the upright face but not in the inverted face.

We wondered if our classifier would struggle to classify



Figure 4. The Margaret Thatcher illusion [31]: the faces in the top row are inverted versions of those on the bottom row. The eye and mouth inversion in the bottom right is evident when the face is upright, but not when it is inverted. (Credit: Rob Bogaerts/Anefo https://commons.wikimedia.org/w/index.php? curid=79649613))

vertically inverted faces. The same 10,000 validation images (Section 2.6) were inverted and re-classified. With the same fixed FPR of 0.5%, TPR dropped by 20 percentage points from 98.0% to 77.7%.

By comparison, flipping the validation images about just the vertical axis (i.e., left-right flip) yields no change in the TPR of 98.0% with the same 0.5% FPR. This pair of results, combined with the robustness to resolution and compression quality, suggest that our model has not latched onto a low-level artifact, and may have instead discovered a structural or semantic property that distinguishes AI-generated faces from real faces.

We further explore the nature of our classifier using the method of integrated gradients [28]. This method attributes the predictions made by a deep network to its input features. Because this method can be applied without any changes to the trained model, it allows us to compute the relevance of each input image pixel with respect to the model's decision.

Shown in Figure 5(a) is the unsigned magnitude of the

normalized (into the range [0, 1]) integrated gradients averaged over 100 StyleGAN 2 images (because the StyleGANgenerated faces are all aligned, the averaged gradient is consistent with facial features across all images). Shown in Figure 5(b)-(e) are representative images and their normalized integrated gradients for an image generated by DALL-2, Midjourney, Stable Diffusion 1, and Stable Diffusion 2. In all cases, we see that the most relevant pixels, corresponding to larger gradients, are primarily focused around the facial region and other areas of skin.

4.2. Comparison

Because it focused specifically on detecting GANgenerated faces, the work of [23] is most directly related to ours. In this work, the authors show that a low-dimensional linear model captures the common facial alignment of StyleGAN-generated faces. Evaluated against 3,000 Style-GAN faces, their model correctly classifies 99.5% of the GAN faces with 1% of real faces incorrectly classified as AI. By comparison, we achieve a similar TPR, but with a lower 0.5% FPR.

Unlike our approach, however, which generalizes to other GAN faces like generated.photos, TPR for this earlier work drops to 86.0% (with the same 1% FPR). Furthermore, this earlier work fails to detect diffusion-based faces because these faces simply do not contain the same alignment artifact as StyleGAN faces. By comparison, our technique generalizes across GAN- and diffusion-generated faces and to synthesis engines not seen in training.

We also evaluated a recent state-of-the-art model that exploits the presence of Fourier artifacts in AI-generated images [8]. On our evaluation dataset of real and in-engine AI-generated faces this model correctly classifies only 23.8% of the AI-generated faces at the same FPR of 0.5%. This TPR is considerably lower than our model's TPR of 98.0% and also lower than 90% TPR reported in [8]. We hypothesize that this discrepancy is due to the more diverse and challenging in-the-wild real images of our dataset.

5. Discussion

For many image classification problems, large neural models – with appropriately representative data – are attractive for their ability to learn discriminating features. These models, however, can be vulnerable to adversarial attacks [4]. It remains to be seen if our model is as vulnerable as previous models in which imperceptible amounts of adversarial noise confound the model [3]. In particular, it remains to be seen if the apparent structural or semantic artifacts we seem to have learned will yield more robustness to intentional adversarial attacks.

In terms of less sophisticated attacks, including laundering operations like transcoding and image resizing, we have




Figure 5. Examples of AI-generated faces and their normalized integrated gradients, revealing that our model is primarily focused on facial regions: (a) an average of 100 StyleGAN 2 faces, (b) DALL-E 2, (c) Midjourney, (d,e) Stable Diffusion 1,2.

shown that our model is resilient across a broad range of laundering operations.

The creation and detection of AI-generated content is in-

herently adversarial with a somewhat predictable back and forth between creator and detector. While it may seem that detection is futile, it is not. By continually building detectors, we force creators to continue to invest time and cost to create convincing fakes. And while the sufficiently sophisticated creator will likely be able to bypass most defenses, the average creator will not.

When operating on large online platforms like ours, this mitigation – but not elimination – strategy is valuable to creating safer online spaces. In addition, any successful defense will employ not one, but many different approaches that exploit various artifacts. Bypassing all such defenses will pose significant challenges to the adversary. By learning what appears to be a robust artifact that is resilient across resolution, quality, and a range of synthesis engines, the approach described here adds a powerful new tool to a defensive toolkit.

Acknowledgements

This work is the product of a collaboration between Professor Hany Farid and the Trust Data team at LinkedIn¹⁰. We thank Matyáš Boháček for his help in creating the AIgenerated faces. We thank the LinkedIn Scholars¹¹ program for enabling this collaboration. We also thank Ya Xu, Daniel Olmedilla, Kim Capps-Tanaka, Jenelle Bray, Shaunak Chatterjee, Vidit Jain, Ting Chen, Vipin Gupta, Dinesh Palanivelu, Milinda Lakkam, and Natesh Pillai for their support of this work. We are grateful to David Luebke, Margaret Albrecht, Edwin Nieda, Koki Nagano, George Chellapa, Burak Yoldemir, and Ankit Patel at NVIDIA for facilitating our work by making the StyleGAN generation software, trained models and synthesized images publicly available, and for their valuable suggestions.

References

- [1] Stability AI. https://stability.ai. 1
- [2] David Bau, Alex Andonian, Audrey Cui, YeonHwan Park, Ali Jahanian, Aude Oliva, and Antonio Torralba. Paint by word. arXiv:2103.10951, 2021. 1
- [3] Nicholas Carlini and Hany Farid. Evading deepfake-image detectors with white-and black-box attacks. In *Proceedings* of the IEEE/CVF conference on computer vision and pattern recognition workshops, pages 658–659, 2020. 7
- [4] Nicholas Carlini and David Wagner. Towards evaluating the robustness of neural networks. In *IEEE Symposium on Security and Privacy*, pages 39–57. IEEE, 2017. 7
- [5] Lucy Chai, David Bau, Ser-Nam Lim, and Phillip Isola. What makes fake images detectable? Understanding properties that generalize. In *European Conference on Computer Vision*, pages 103–120, 2020. 2

- [6] Eric R Chan, Connor Z Lin, Matthew A Chan, Koki Nagano, Boxiao Pan, Shalini De Mello, Orazio Gallo, Leonidas J Guibas, Jonathan Tremblay, Sameh Khamis, et al. Efficient geometry-aware 3D generative adversarial networks. In *International Conference on Computer Vision and Pattern Recognition*, pages 16123–16133, 2022. 2
- [7] François Chollet. Xception: Deep learning with depthwise separable convolutions. arXiv:1610.02357, 2017. 4
- [8] Riccardo Corvi, Davide Cozzolino, Giada Zingarini, Giovanni Poggi, Koki Nagano, and Luisa Verdoliva. On the detection of synthetic images generated by diffusion models. In *International Conference on Acoustics, Speech and Signal Processing*, pages 1–5. IEEE, 2023. 2, 5, 7
- [9] Chengdong Dong, Ajay Kumar, and Eryun Liu. Think twice before detecting GAN-generated fake images from their spectral domain imprints. In *International Conference* on Computer Vision and Pattern Recognition, pages 7865– 7874, 2022. 2
- [10] Hany Farid. Creating, using, misusing, and detecting deep fakes. *Journal of Online Trust and Safety*, 1(4), 2022. 2
- [11] Joel Frank, Thorsten Eisenhofer, Lea Schönherr, Asja Fischer, Dorothea Kolossa, and Thorsten Holz. Leveraging frequency analysis for deep fake image recognition. arXiv:2003.08685, 2020. 2
- [12] Diego Gragnaniello, Davide Cozzolino, Francesco Marra, Giovanni Poggi, and Luisa Verdoliva. Are GAN generated images easy to detect? A critical analysis of the state-of-theart. In *IEEE International Conference on Multimedia and Expo*, pages 1–6, 2021. 2
- [13] Hui Guo, Shu Hu, Xin Wang, Ming-Ching Chang, and Siwei Lyu. Eyes tell all: Irregular pupil shapes reveal gan-generated faces. In *IEEE International Conference on Acoustics, Speech and Signal Processing*, pages 2904–2908. IEEE, 2022. 2
- [14] Kaiming He, Xiangyu Zhang, Shaoqing Ren, and Jian Sun. Deep residual learning for image recognition. arXiv: 1512.03385, 2015. 4
- [15] Shu Hu, Yuezun Li, and Siwei Lyu. Exposing GANgenerated faces using inconsistent corneal specular highlights. In *IEEE International Conference on Acoustics*, *Speech and Signal Processing*, pages 2500–2504. IEEE, 2021. 2
- [16] Tero Karras, Timo Aila, Samuli Laine, and Jaakko Lehtinen. Progressive growing of GANs for improved quality, stability, and variation. arXiv:1710.10196, 2017. 1
- [17] Tero Karras, Miika Aittala, Samuli Laine, Erik Härkönen, Janne Hellsten, Jaakko Lehtinen, and Timo Aila. Alias-free generative adversarial networks. In *Neural Information Processing Systems*, 2021. 1, 2
- [18] Tero Karras, Samuli Laine, and Timo Aila. A style-based generator architecture for generative adversarial networks. In *International Conference on Computer Vision and Pattern Recognition*, pages 4401–4410, 2019. 1, 2
- [19] Tero Karras, Samuli Laine, Miika Aittala, Janne Hellsten, Jaakko Lehtinen, and Timo Aila. Analyzing and improving the image quality of StyleGAN. In *International Conference* on Computer Vision and Pattern Recognition, pages 8110– 8119, 2020. 2

¹⁰The model described in this work is not used to take action on any LinkedIn members.

¹¹https://careers.linkedin.com/scholars

- [20] David C Knill, David Field, and Daniel Kerstent. Human discrimination of fractal images. *JOSA A*, 7(6):1113–1123, 1990. 1
- [21] Bo Liu, Fan Yang, Xiuli Bi, Bin Xiao, Weisheng Li, and Xinbo Gao. Detecting generated images by real images. In *European Conference on Computer Vision*, pages 95–110. Springer, 2022. 2
- [22] Ze Liu, Yutong Lin, Yue Cao, Han Hu, Yixuan Wei, Zheng Zhang, Stephen Lin, and Baining Guo. Swin transformer: Hierarchical vision transformer using shifted windows. In *IEEE/CVF International Conference on Computer Vision*, 2021. 4
- [23] Shivansh Mundra, Gonzalo J. Aniano Porcile, Smit Marvaniya, James R. Verbus, and Hany Farid. Exposing gangenerated profile photos from compact embeddings. In *International Conference on Computer Vision and Pattern Recognition Workshop*, 2023. 2, 7
- [24] Sophie J Nightingale and Hany Farid. AI-synthesized faces are indistinguishable from real faces and more trustworthy. *Proceedings of the National Academy of Sciences*, 119(8):e2120481119, 2022. 2
- [25] Javier Portilla and Eero P Simoncelli. A parametric texture model based on joint statistics of complex wavelet coefficients. *International journal of computer vision*, 40:49–70, 2000. 1
- [26] Robin Rombach, Andreas Blattmann, Dominik Lorenz, Patrick Esser, and Björn Ommer. High-resolution image synthesis with latent diffusion models. In *International Conference on Computer Vision and Pattern Recognition*, pages 10684–10695, 2022. 1, 4
- [27] Pawan Sinha, Benjamin Balas, Yuri Ostrovsky, and Richard Russell. Face recognition by humans: Nineteen results all computer vision researchers should know about. *Proceedings of the IEEE*, 94(11):1948–1962, 2006. 6
- [28] Mukund Sundararajan, Ankur Taly, and Qiqi Yan. Axiomatic attribution for deep networks. arXiv: 1703.01365, 2017. 6
- [29] Chuangchuang Tan, Yao Zhao, Shikui Wei, Guanghua Gu, and Yunchao Wei. Learning on gradients: Generalized artifacts representation for GAN-generated images detection. In *International Conference on Computer Vision and Pattern Recognition*, pages 12105–12114, 2023. 2
- [30] Mingxing Tan and Quoc V. Le. Efficientnet: Rethinking model scaling for convolutional neural networks. arXiv: 1905.11946, 2020. 4
- [31] Peter Thompson. Margaret Thatcher: A new illusion. *Perception*, 9(4):483–484, 1980. 6
- [32] Sheng-Yu Wang, Oliver Wang, Richard Zhang, Andrew Owens, and Alexei A Efros. CNN-generated images are surprisingly easy to spot... for now. In *International Conference* on Computer Vision and Pattern Recognition, pages 8695– 8704, 2020. 2
- [33] Xin Yang, Yuezun Li, and Siwei Lyu. Exposing deep fakes using inconsistent head poses. In *IEEE International Conference on Acoustics, Speech and Signal Processing*, pages 8261–8265. IEEE, 2019. 2
- [34] Xin Yang, Yuezun Li, Honggang Qi, and Siwei Lyu. Exposing GAN-synthesized faces using landmark locations. In

ACM Workshop on Information Hiding and Multimedia Security, pages 113–118, 2019. 2

[35] Xu Zhang, Svebor Karaman, and Shih-Fu Chang. Detecting and simulating artifacts in GAN fake images. In *IEEE International Workshop on Information Forensics and Security*, pages 1–6, 2019. 2