Vision-Language Instruction Tuning: A Review and Analysis

Chen Li † palchenli@tencent.com

Yixiao Ge † yixiaoge@tencent.com

Dian Li [‡] goodli@tencent.com

Ying Shan † yingsshan@tencent.com

Abstract

Instruction tuning is a crucial supervised training phase in Large Language Models (LLMs), aiming to enhance the LLM's ability to generalize instruction execution and adapt to user preferences. With the increasing integration of multi-modal data into LLMs, there is growing interest in Vision-Language Instruction Tuning (VLIT), which presents more complex characteristics compared to pure text instruction tuning. In this paper, we systematically review the latest VLIT settings and corresponding datasets in multi-modal LLMs and provide insights into the intrinsic motivations behind their design. For the first time, we offer a detailed multi-perspective categorization for existing VLIT datasets and identify the characteristics that high-quality VLIT data should possess. By incorporating these characteristics as guiding principles into the existing VLIT data construction process, we conduct extensive experiments and verify their positive impact on the performance of tuned multi-modal LLMs. Furthermore, we discuss the current challenges and future research directions of VLIT, providing insights for the continuous development of this field. The code and dataset related to this paper have been open-sourced at https://github.com/palchenli/VL-Instruction-Tuning.

1 Introduction

Recently, there has been growing dissatisfaction with the limited capability of Large Language Models (LLMs) to process only discrete textual information (Brown et al., 2020; Chowdhery et al., 2022; Zhang et al., 2023c). As a result, researchers have been exploring techniques to enhance LLMs by enabling them to process additional modalities of information, primarily visual signals, allowing them to "see" beyond text (Huang et al., 2023a; Liu et al., 2023c; Zhu et al., 2023a). Integrating visual encoding modules into LLMs is currently the primary method for achieving this functionality, which improves the versatility of Multi-modal Large Language Models (MLLMs)¹ by facilitating the perception of visual data. Although the strategies employed by these MLLMs for visual signal conversion vary, their training paradigms follow a consistent pattern (i.e., pre-training and fine-tuning) (Liu et al., 2023c; Dai et al., 2023; Awadalla et al., 2023). Among these, fine-tuning with vision-language instructions plays a vital role throughout the training process.

Instruction tuning is a supervised training procedure that follows the pre-training stage in LLM training, typically encompassing a variety of tasks (Ouyang et al., 2022; Wei et al., 2021). This process offers a twofold benefit: enhancing the ability of LLMs to generalize and execute diverse task instructions while also bridging the gap between user preferences and model output. Vision-Language Instruction Tuning (VLIT) is

 $^{^{\}dagger}ARC\ Lab,\ Tencent\ PCG$

[‡]Foundation Technology Center, Tencent PCG

¹In this paper, MLLMs specifically refer to LLMs capable of processing visual and text signals.

a specialized adaptation of instruction tuning in a multi-modal scenario, tailored to the overall architecture design and training objectives of MLLMs. Compared to traditional instruction tuning, VLIT carries more responsibilities (Liu et al., 2023c; Dai et al., 2023; Zhu et al., 2023a). Numerous state-of-the-art MLLMs now demonstrate strong performance on zero-shot downstream visual tasks and boast exceptional user interaction capabilities, largely attributable to their efficient VLIT.

More specifically, VLIT facilitates the efficient tuning of MLLM, primarily due to two crucial components:

- VLIT setting refers to the decision-making of whether each module in the MLLM architecture is tunable during the VLIT stage. Different MLLMs often integrate their unique frameworks and diverse understandings and requirements of VLIT to establish corresponding VLIT settings, guiding MLLMs to develop the desired capabilities.
- VLIT data, as an element directly influencing MLLM performance, is of paramount importance in
 the VLIT process. On one hand, VLIT data must continuously guide MLLM in comprehending task
 instructions and user preferences. On the other hand, it also assumes the responsibility of directing
 MLLM to enhance cross-modal correlations further and understand more refined information based
 on instructions.

However, existing reviews of instruction tuning (Zhang et al., 2023d; Wang et al., 2023g) are typically limited to language-only LLMs. Discussions of instruction tuning in multi-modal scenarios remain scattered throughout various MLLM papers, lacking systematic summaries and comprehensive solutions (Zhou et al., 2023; Wei et al., 2023; Wang et al., 2023f; Xu et al., 2023a). Therefore, in this paper, we organize and summarize the latest MLLMs with VLIT stages and corresponding VLIT data, providing a reasonable classification and analysis of VLIT settings and data from different perspectives. First, we explore the underlying motivations hidden behind different VLIT settings. Simultaneously, for the first time, we analyze and outline the main characteristics that high-quality VLIT data should possess, formalizing them into a complete set of quantitative evaluation indicators for different perspectives. By thoroughly considering these principles at various stages (data collection, instruction-response generation, and quality control), we propose a pipeline capable of generating higher-quality VLIT data. To verify the effectiveness of these principles and the entire pipeline, we use common public annotation data to construct a VLIT dataset according to the aforementioned design and perform VLIT on three widely used MLLMs with different architectures (LLaVA (Liu et al., 2023c), BLIP-2 (Li et al., 2023h), and OpenFlamingo (Awadalla et al., 2023)) alongside two other classic VLIT datasets (LLaVA (Liu et al., 2023c) and MIMIC-IT (Li et al., 2023b)). Empirical results demonstrate that the VLIT data generated using the method proposed in this paper surpasses existing work. Moreover, the various evaluation indicators proposed in this paper exhibit a strong correlation with the output of tuned MLLMs in downstream tasks, and the quality control module implemented through these indicators can further enhance the performance of the tuned MLLMs. The code and VLIT data are both open source and will be regularly updated with new VLIT data².

In summary, the main contributions of this paper can be outlined as follows: 1) We present a systematic review of all relevant settings and datasets of VLIT in MLLMs. For the first time, we summarize the principles that should be considered when constructing VLIT data and highlight the challenges and directions that still need exploration. 2) We propose a comprehensive pipeline for constructing high-quality VLIT data and provide corresponding implementation details. 3) Based on the proposed construction pipeline and publicly available annotated data, we construct a VLIT dataset and conduct experiments comparing it with existing VLIT datasets on multiple MLLMs with different architectures. The results demonstrate the validity of the summarized principles and the effectiveness of the construction pipeline.

The remainder of this paper is organized as follows: Section 2 introduces the relevant background and preliminaries of VLIT. Section 3 organizes recent MLLMs and corresponding VLIT settings and datasets. Section 4 summarizes the VLIT data construction principles based on the aforementioned information and proposes a VLIT data construction pipeline and example implementation based on these principles. Section 5 primarily includes the design, implementation, and discussion of the verification experiment. Section 6 presents current challenges and future research directions.

²https://github.com/palchenli/VL-Instruction-Tuning.

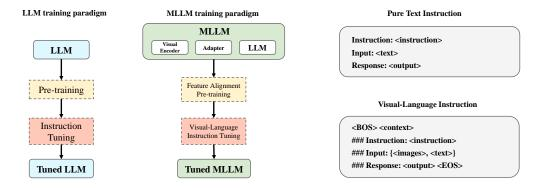


Figure 1: Training paradigms and instruction data format examples of LLM and MLLM.

2 Background and Preliminary

In this section, we provide a brief overview of the background and preliminaries of VLIT.

2.1 Background

Recently, LLMs have developed the ability to perform diverse tasks based on different instruction descriptions, similar to humans. Instruction tuning is the primary technique employed to achieve this functionality. It introduces pre-defined instructions during the fine-tuning stage after pre-training, guiding LLMs to complete tasks while understanding the instructions. Compared with traditional supervised fine-tuning (Touvron et al., 2023), which is limited to solving a single task, and prompt tuning (Lester et al., 2021; Liu et al., 2022), which guides LLMs only to strengthen a certain type of task, instruction tuning is not restricted to adapting to specific tasks but rather enhances its ability to solve any task. Many mature LLMs are equipped with instruction tuning, such as InstructGPT (Ouyang et al., 2022), ChatGPT (OpenAI, 2023a), and LLaMA (Touvron et al., 2023). They follow pre-defined instructions effectively and support unseen new instructions, significantly improving zero-shot performance and greatly enhancing their generalization ability. In addition, some LLMs used as chatbots incorporate instruction tuning to make the output of LLMs more aligned with human preferences. They can adapt to real-world conversation scenarios while solving tasks and significantly improve their performance when directly interacting with users. This makes instruction tuning a critical training phase for enhancing the generalization and usability of LLMs.

There has been a surge in efforts to develop MLLMs due to the desire to go beyond accomplishing only discrete text-based tasks (Liu et al., 2023c; Zhu et al., 2023a; Awadalla et al., 2023; Dai et al., 2023). The introduction of visual signals has led to MLLMs being generally equipped with visual encoders and image-to-text adapters, and the training paradigm has been adjusted accordingly. In the pre-training stage, MLLMs need to use a large number of image-text pairs as training data to achieve feature alignment between modalities and convert visual signals into representations or tokens that LLMs can understand. In the instruction tuning stage, there is an additional requirement for understanding visual information and instructions beyond the original responsibilities. As shown in Figure 1, the main difference between current mainstream vision-language instructions and pure text instructions is that images are included as one of input information sources.

Currently, as a recently emerged and rapidly evolving research area, some recent works have started to summarize existing VLIT studies. Among them, due to the consistent training objectives of VLIT with the pre-training stage, the differences in its settings are primarily reflected in the update strategies of various module parameters within the MLLM framework. Comparatively, more work concentrates on the relationship between VLIT data quality and the performance of tuned MLLMs. However, research on pure text instructions is limited to methodological discussions, lacking both quantitative and qualitative experimental validation, and does not provide guidance for constructing and filtering instructional tuning data (Zhang et al., 2023d; Wang et al., 2023g; Lou et al., 2023). Furthermore, the analysis of VLIT data is only sporadically present in some MLLM literature, without offering a comprehensive and reliable mature experience (Li et al., 2023j;b; Du et al., 2023).

Table 1: MLLMs with VLIT stage. "Training Paradigm" refers to the training phase included in the MLLM, where FA is short for feature alignment (MLLMs lacking this phase either use the pre-trained ckpt directly or do not have this phase). "Pure Text" refers to whether the VLIT data contains pure text instructions. "Data Source" refers to whether the data used for instruction tuning contains instruction data from other existing VLIT data. "Self Construction" refers to whether this MLLM is tuned by VLIT data constructed autonomously.

Name	Training Paradigm	Pure	Data	Self	UR	LL
	Truming Turuungin	Text	Source	Construction	Model	Data
LLaVA (Liu et al., 2023c)	$FA \rightarrow VLIT$	X	Pure	✓	url	url
Mini-GPT4 (Liu et al., 2023c)	$FA \rightarrow VLIT$	×	Pure	√	url	url
mPLUG-Owl (Ye et al., 2023b)	$FA \rightarrow VLIT$	/	Hybrid	×	url	-
VideoChat (Li et al., 2023i)	FA → VLIT	×	Hybrid	· /	url	url
VisionLLM (Wang et al., 2023e)	FA(Object Detection) → VLIT	×	Hybrid	×	url	-
X-LLM (Chen et al., 2023c)	FA(X2L) → VLIT	×	Hybrid	×	url	url
DetGPT (Pi et al., 2023)	FA → VLIT	×	Pure	, , , , , , , , , , , , , , , , , , ,	url	url
ChatBridge (Zhao et al., 2023e)	$FA \rightarrow VLIT$	x	Hybrid	· ·	url	url
PandaGPT (Su et al., 2023)	VLIT	x	Hybrid	×	url	url
MedVInT-TE/TD (Zhang et al., 2023f)	VLIT	x	Pure	· ·	url	url
GPT4Tools (Yang et al., 2023)	VLIT	x	Pure	· ·	url	url
LLaVA-Med (Li et al., 2023e)	FA → VLIT	X	Pure	√	url	-,
Ying-VLM (Li et al., 2023j)	$FA \rightarrow VLIT$	Х	Hybrid	\	-,	url
Otter (Li et al., 2023b)	VLIT	X	Hybrid	√	url	url
Video-ChatGPT (Maaz et al., 2023)	VLIT	Х	Pure	✓.	url	url
OFA _{multiinstruct} (Xu et al., 2022)	VLIT	Х	Pure	✓	url	url
Video-LLaMA (Zhang et al., 2023a)	$FA \rightarrow VLIT$	×	Hybrid	×	url	url
VALLEY (Luo et al., 2023b)	$FA \rightarrow VLIT$	×	Pure	✓	url	url
MultiModal-GPT (Gong et al., 2023)	VLIT	✓	Hybrid	×	url	url
InstructBLIP (Dai et al., 2023)	VLIT	Х	Hybrid	✓	url	-
LaVIN (Luo et al., 2023a)	VLIT	✓	Hybrid	×	url	-
MACAW-LLM (Lyu et al., 2023)	VLIT	/	Pure	√	url	ur
LAMM (Yin et al., 2023)	VLIT	X	Pure	√	url	ur
OphGLM (Gao et al., 2023)	VLIT	/	Pure	✓	url	_
LLaVAR (Zhang et al., 2023g)	FA → VLIT	X	Pure	· /	url	ur
Shikra (Chen et al., 2023e)	FA → VLIT	×	Hybrid	· /	url	url
Clever Flamingo (Chen et al., 2023b)	FA → VLIT	x	Pure	· ·	url	ur
nPLUG-DocOwl (Ye et al., 2023a)	$FA \rightarrow VLIT$ $FA \rightarrow VLIT$	2	Hybrid		url	-
		×	Pure	· ·		
GPT4RoI (Ye et al., 2023a)	FA(Region Adaption) → VLIT			V	url	url
SVIT (Zhao et al., 2023a)	FA → VLIT	X	Pure	· ·	url	url
KOSMOS-2 (Peng et al., 2023)	FA → VLIT	√	Hybrid		url	ur
BuboGPT (Zhao et al., 2023c)	$FA \rightarrow VLIT$	X	Hybrid	×	url	url
ChatSpot (Zhao et al., 2023b)	FA → VLIT	X	Pure	√		
mageBind-LLM (Han et al., 2023)	$FA(Parameter-efficient Tuning) \rightarrow VLIT$	✓	Hybrid	×	url	url
Lynx (Zeng et al., 2023)	$FA \rightarrow VLIT$	✓	Hybrid	✓.	url	ur
LMEye(IPN) (Li et al., 20231)	$FA(Image-Text Matching) \rightarrow VLIT$	X	Hybrid	✓	url	ur
ASM (Wang et al., 2023d)	$FA \rightarrow VLIT(Multi-Task\ Tuning)$	X	Hybrid	√	url	url
Cheetor (Li et al., 2023g)	$FA \rightarrow VLIT$	X	Pure	√	url	url
BLIVA (Hu et al., 2023b)	$FA \rightarrow VLIT$	X	Hybrid	×	url	-
StableLLAVA (Li et al., 2023k)	$FA \rightarrow VLIT$	X	Pure	✓	url	ur
Qwen-VL (Bai et al., 2023)	FA → VLIT(Multi-Task Tuning)	/	Pure	√	url	-
VIGC (Wang et al., 2023a)	VLIT	X	Hybrid	√	url	ur
PointLLM (Xu et al., 2023b)	$FA \rightarrow VLIT$	×	Pure	\	url	ur
MLLM-DataEngine (Zhao et al., 2023d)	VLIT	×	Hybrid	\	url	ur
MM (Tu et al., 2023)	FA → VLIT	×	Hybrid	×	url	-
NEXT-GPT (Wu et al., 2023)	FA → VLIT(Modality-Switching)	7	Pure	· ·	url	111
VIT (Chen et al., 2023a)	FA → VLIT	×	Pure	· ·	url	ur
LLaVA(MS+IR+DM) (Lu et al., 2023)	$FA \rightarrow VLIT$ $FA \rightarrow VLIT$	2	Hybrid	×	uii	ui
TextBind (Li et al., 2023)	$FA \rightarrow VLII$ $FA \rightarrow VLIT$	×	Pure	· •	url	
		x		· ·		ur
DreamLLM (Dong et al., 2023)	FA(Interleaved Generative) → VLIT		Hybrid		url	-
AnyMAL (Moon et al., 2023)	FA → VLIT	V .	Pure	√	-,	-
nternLM-XComposer (Zhang et al., 2023b)	FA → VLIT(Multi-Task Tuning)	\ \ \ \ \ \ \ \ \ \ \ \ \ \ \ \ \ \ \	Hybrid	√	url	-
SparklesChat (Huang et al., 2023b)	FA → VLIT	X	Hybrid	√	url	ur
LLaVA 1.5 (Liu et al., 2023b)	$FA \rightarrow VLIT$	✓	Hybrid	✓		-
CogVLM (Wang et al., 2023c)	$FA \rightarrow VLIT$	×	Hybrid	×	url	-
Ferret (You et al., 2023)	$FA \rightarrow VLIT$	×	Hybrid	✓	url	-
MiniGPT-v2 (Chen et al., 2023d)	FA → VLIT(Multi-Task Tuning)	X	Hybrid	✓	url	ur
GLaMM (Rasheed et al., 2023)	$FA \rightarrow VLIT$	×	Pure	✓	url	ur
SEED-LLaMA (Ge et al., 2023)	$FA \rightarrow VLIT$	✓	Hybrid	×	url	-
OtterHD (Li et al., 2023a)	FA → VLIT	X	Hybrid	×	url	_
	FA → VLIT	x	Hybrid	×		

2.2 Preliminary

Here, we give a formal definition of VLIT. Given a vision-language instruction sample (Instruction, Input, Response), where Instruction is the instruction sentence, $Input = \{ < images >, < text > \}$ is the input images and context text, Response is the response of the given instruction and input. The MLLM predicts the answer of the given instruction and input, i.e., $Predicted = \text{MLLM}(Instruction, Input; \theta)$, where MLLM(·) denotes the MLLM, and θ is the parameters of MLLM. Further, in line with the autoregressive training setting in the pre-training stage, the instruction tuning stage still needs to correctly predict the next token in Response as the training objective.

Table 2: VLIT datasets. "G" (Global), "R" (Regional), and "I" (Interleaved) represent the different compositions of the image, and "I-R" is the abbreviation of Instruction-Response. "Type" refers to the strategy used for data construction, where "AA" indicates annotation adaption, and "SI" indicates Self-Instruct. "-" indicates the absence or absence of clear information.

Name	Model	Inst		Img		#Imgs	Vid	#Vids	#I-R
		1	G	R	I				
LLaVA-Instruct-150K (Liu et al., 2023c)	LLaVA	SI	~	√	х	80K	×	-	158K
cc_sbu_align (Zhu et al., 2023a)	Mini-GPT4	AA	✓	X	Х	3.5K	×	-	3.5K
VideoChat (Li et al., 2023i)	VideoChat	SI	✓	✓	×	7K	✓	11K	18K
X-LLM (Chen et al., 2023c)	X-LLM	AA	✓	X	X	3.5K	√	1K	10K
DetGPT (Pi et al., 2023)	DetGPT	SI	X	✓	X	5K	×	-	30K
MULTIS (Zhao et al., 2023e)	ChatBridge	AA	✓	✓	×	80K	✓	51K	4.6M
pandagpt_vid (Su et al., 2023)	PandaGPT	AA+SI	✓	✓	×	83.5K	×	-	161.5K
PMC-VQA (Zhang et al., 2023f)	MedVInT-TE/TD	AA	✓	X	×	149K	×	-	227K
GPT4Tools (Yang et al., 2023)	GPT4Tools	SI	✓	✓	×	-	×	-	71K
M ³ IT (Li et al., 2023j)	Ying-VLM	AA	/	✓	X	_	/	_	2.4M
MIMIC-IT (Li et al., 2023b)	Otter	SI	1	/	· /	8.1M	/	502K	2.8M
Video-ChatGPT (Maaz et al., 2023)	Video-ChatGPT	SI	1	×	×	-	· /	-	100K
MULTIINSTRUCT (Xu et al., 2022)	$OFA_{multiinstruct}$	AA	1	·	×	_	×	_	235K
Video-LLaMA (Zhang et al., 2023a)	Video-LLaMA	AA+SI	1	· /	X	83.5K	1	11K	164K
Valley-Instruct-73k (Luo et al., 2023b)	VALLEY	SI	×	×	X		/	73K	73K
MultiModal-GPT (Gong et al., 2023)	MultiModal-GPT	AA	1	X	X	_	×	-	284.5K
InstructBLIP (Dai et al., 2023)	InstructBlip	AA	1	~	X	_	~	_	201.011
MACAW-LLM (Lyu et al., 2023)	MACAW-LLM	SI	1	×	x	10K	· /	9.8K	119K
LAMM (Yin et al., 2023)	LAMM	SI	1	<i>'</i>	x	1010	×	3.01	196K
OphGLM (Gao et al., 2023)	OphGLM	SI	· /	×	x	_	x	_	20K
LLaVAR (Zhang et al., 2023g)	LLaVAR	SI	1	<i>'</i>	x	16K	×	_	174K
Shikra-RD (Chen et al., 2023e)	Shikra	SI	×	~	x	1010	x	_	5.9K
PF-1M (Chen et al., 2023b)	Clever Flamingo	AA	1	~	x	_	x	_	975K
GPT4RoI (Zhang et al., 2023e)	GPT4RoI	AA	×	~	x	_	x	_	37310
SVIT (Zhao et al., 2023a)	SVIT(MMLLM)	SI	1	~	x	108.1K	x	_	3.2M
GRIT-20M (Peng et al., 2023)	KOSMOS-2	AA	×	~	x	108.1K	x	_	20.5M
	BuboGPT	AA+SI	1	~	x	83.5K	x	_	161.5K
BuboGPT (Zhao et al., 2023c) MGVLID (Zhao et al., 2023c)	ChatSpot	AA+SI	\ \ \	· /	x	1.2M	x	-	3M
						1.2M		_	3 IVI
Lynx (Zeng et al., 2023)	Lynx	AA	\(\)	×	X	-	\	_	7.03.5
Multimodal_id_v1 (Li et al., 2023l)	LMEye(IPN) ASM	SI	\ \ \ \ \ \ \ \ \ \ \ \ \ \ \ \ \ \ \	Ź	X	1126	√	l .	7.3M
AS-1B (Wang et al., 2023d)		AA+SI	X			11M	X	-	3.3B
I4 (Li et al., 2023g)	Cheetor	AA+SI	×	×	~	1.77M	X	-	477.7K
StableLLaVA (Li et al., 2023k)	StableLLaVA	AA	\(\)		Х	-	Х	-	126K
M-HalDetect (Gunjal et al., 2023)	-	SI	\(\)	X	Х	4K	Х	-	16K
VIGC (Wang et al., 2023a)	VIGC	AA+SI	\(\)	<	Х	-	Х	-	-
PointLLM (Xu et al., 2023b)	PointLLM	SI	1		Х	4.075	X	-	730K
CIEM (Hu et al., 2023a)		SI	\	<	Х	4.9K	Х	-	72.9K
GPTVQA (Zhao et al., 2023d)	MLLM-DataEngine	SI	\ \ \ \ \ \ \ \ \ \ \ \ \ \ \ \ \ \ \	√	Х	-	X		23K
T2M (Wu et al., 2023)	NExT-GPT	SI	×	×	X	4.9K	√	4.9K	14.7K
MosIT (Wu et al., 2023)	NExT-GPT	SI	~	×	X	4K	√	4K	5K
PVIT (Chen et al., 2023a)	PVIT	SI	×	✓.	X		Х	-	146K
TextBind (Li et al., 2023f)	TextBind	SI	✓.	✓.	✓.	63K	X	-	86.1K
DreamLLM (Dong et al., 2023)	DreamLLM	SI	√	✓	✓	120K	Х	-	120K
AnyMAL (Moon et al., 2023)	AnyMAL	AA	✓	✓	√	-	√	-	210K
InternLM-XComposer (Zhang et al., 2023b)	InternLM-XComposer	AA+SI	×	×	✓.	-	Х	-	-
SparklesDialogue-VG (Chen et al., 2023a)	SparklesChat	SI	✓		✓	7K	Х	-	4.4K
SparklesDialogue-CC (Chen et al., 2023a)	SparklesChat	SI	✓	✓	✓	12.9K	Х	-	2K
Ferret (You et al., 2023)	Ferret	AA+SI	×	✓	×	-	X	-	95K
MiniGPT-v2 (Chen et al., 2023d)	MiniGPT-v2	AA+SI	✓	✓	X	-	Х	-	-
ComVint (Du et al., 2023)	-	SI	✓	✓	X	-	Х	-	32K
GranD (Rasheed et al., 2023)	GLaMM	SI	✓	✓	X	-	Х	-	-
LVIS-INSTRUCT4V (Wang et al., 2023b)	l <u>-</u>	SI	✓	✓	X	110K	×		220K

Then, the loss function of the instruction tuning stage can be written as

$$\mathcal{L}(\theta) = -\sum_{i=1}^{N} \log p(Response_{[i+1]}|Instruction, Input, Response_{[0:i]}; \theta). \tag{1}$$

3 A Review of Vision-Language Instruction Tuning

In this section, we thoroughly sort out all VLIT-related work, analyzing the instruction tuning paradigm and the corresponding tuning data. For relevant statistics, please refer to Table 1 and Table 2.

3.1 Setting for Vision-Language Instruction Tuning

As illustrated in Figure 1, the current MLLM structure primarily comprises three parts. The *visual encoder*, serving as the visual signal entry point for MLLM, is mainly responsible for encoding the image. *LLM* processes various input information and generates response content. The *adapter* is tasked with connecting the above two relatively mature modules by querying and projecting the representation of the input visual signal, enabling the information output by the visual encoder to be processed by LLM. Given the clear function of the adapter and the unrestricted implementation method, the adapter can be a simple linear

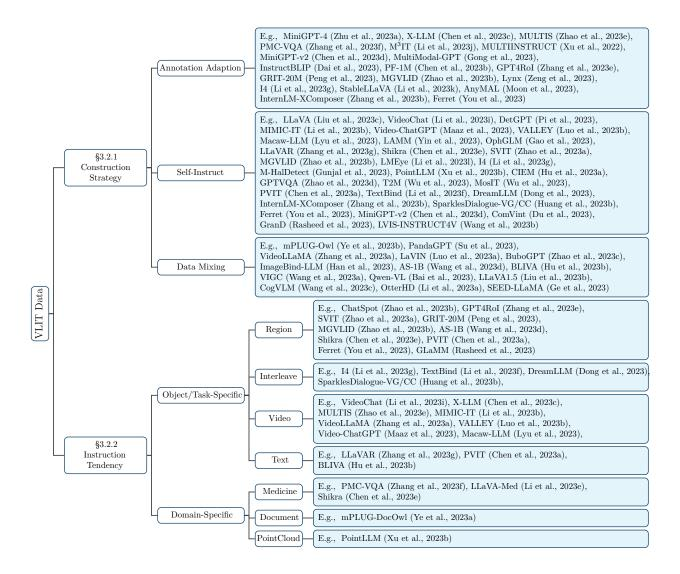


Figure 2: Tree category diagram of existing VLIT Data (The dataset without a name is replaced by its MLLM name).

projection layer (Liu et al., 2023c; Pi et al., 2023) or projection matrix (Wu et al., 2023), or a more complex structure such as a perceive resampler (Alayrac et al., 2022) or Q-former (Zhu et al., 2023a; Dai et al., 2023).

To equip the aforementioned MLLM with the capability to understand and process multi-modal data, it undergoes approximately two training processes, similar to LLM: pre-training and fine-tuning. In contrast to LLM pre-training, which is based on massive text, the pre-training stage of MLLM typically relies on image-text pairs to achieve the initial projection from visual semantics to text semantics, which can be understood as cross-modal feature alignment. In the fine-tuning stage (i.e., VLIT stage), MLLM assumes more responsibilities than LLM. On one hand, it needs to continue guiding LLM to understand additional visual data and instructions. On the other hand, it must further direct LLM to associate instructions with different granularity visual data to provide support for successfully executing corresponding instructions. As demonstrated in Table 1, all MLLMs essentially follow the above training paradigm. Some methods have also made fine adjustments to the training process to enhance the performance of VLIT. For instance, some work further decomposes the tuning steps by subjectively defining the before and after relationships of tasks, aiming to progressively endow MLLM with new capabilities (Wang et al., 2023d; Bai et al., 2023; Zhang et al., 2023b; Chen et al., 2023d).

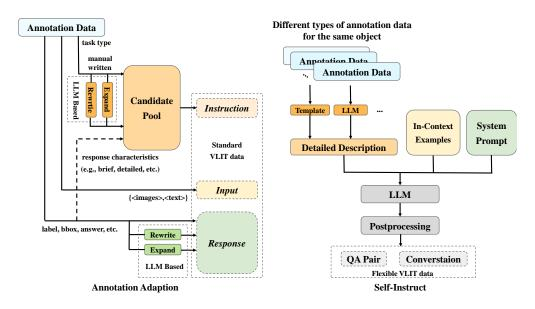


Figure 3: Two different construction paradigms for VLIT data.

Additionally, it is worth noting that not all module parameters will be updated within the entire VLIT framework. Some MLLMs (Liu et al., 2023c; Wang et al., 2023e; Li et al., 2023e; Luo et al., 2023b; Zhao et al., 2023c;b; Bai et al., 2023; Xu et al., 2023b; Chen et al., 2023a; Li et al., 2023f; Dong et al., 2023; Chen et al., 2023d), represented by LLaVA, typically make their adapters and LLM tunable during VLIT to achieve the main goal of VLIT. That involves continuing to tune the adapter to further adapt to the information conversion between modalities and opening LLM tuning to improve its understanding of instructions, associating instructions with fine-grained visual information, and ultimately completing the ability to execute instructions. Simultaneously, some methods employ LoRA (Hu et al., 2022) instead of full tuning to control the scale of LLM updates, preventing the impact of VLIT on the original capabilities of LLM (Su et al., 2023; Ye et al., 2023b; Yang et al., 2023; Li et al., 2023j; Gong et al., 2023; Yin et al., 2023; Han et al., 2023; Zhao et al., 2023d; Tu et al., 2023; Wu et al., 2023; Moon et al., 2023). Moreover, some other MLLMs directly freeze the LLM parameters and only update the adapter parameters (Chen et al., 2023c; Pi et al., 2023; Zhang et al., 2023f; Maaz et al., 2023; Zhang et al., 2023a; Lyu et al., 2023; Liu et al., 2023a; Zeng et al., 2023; Huang et al., 2023b), as the adapter possesses the ability to understand instructions (Dai et al., 2023; Li et al., 2023g; Hu et al., 2023b; Wang et al., 2023a) or directly insert visual information into the LLM structure through the adapter (Zhao et al., 2023e; Zhang et al., 2023b; Wang et al., 2023c; You et al., 2023). Lastly, there are some MLLMs that aim to achieve VLIT from the visual encoder Li et al. (2023i) and even open the tuning of all modules (Peng et al., 2023), which can also yield positive application results.

3.2 Data for Vision-Language Instruction Tuning

As the key to guiding MLLMs to enhance their ability to understand instructions and generalize instruction execution, VLIT data has consistently been the focus of all MLLM-related work. In this section, we categorize existing work from two independent perspectives: data construction strategies and instruction tendencies. The overall classification of the tuning data can be observed in Figure 2.

3.2.1 Construction Strategy

The source of VLIT data generally comes from publicly annotated data, and the primary difference in its construction strategy lies in the organization of the annotated data. Specifically, as illustrated in Figure 3, it can be divided into two categories: Annotation Adaption and Self-Instruct.

Annotation Adaption In recent years, the rapid advancement of visual models has led to the creation of large-scale, diverse, and high-quality annotated data (Lin et al., 2014; Patterson & Hays, 2016; Veit et al., 2016; Antol et al., 2015). This data is suitable for a wide range of downstream tasks and can be easily adapted for use as instructional data. As shown in Figure 3, many studies specifically tailor the annotated data to adhere to the standard format found in instructional data. The Instruction component, which serves as a formal statement explaining the task's nature, is typically derived from manually written candidate instruction pools (Zhu et al., 2023a; Wang et al., 2023e; Chen et al., 2023c; Zhang et al., 2023f; Li et al., 2023; Xu et al., 2022; Dai et al., 2023; Ye et al., 2023a; Zhang et al., 2023e; Peng et al., 2023; Zhao et al., 2023b; Zeng et al., 2023; Moon et al., 2023; You et al., 2023). Some researchers use manual instructions as seeds to guide LLMs in rewriting (Zhu et al., 2023a) or expanding (Wang et al., 2023e; Zhao et al., 2023e; Gong et al., 2023; Zeng et al., 2023) the instruction pool and enhancing instructional diversity. The Input consists of images and optional context, generally obtained from the original annotation data, and forms an integral part of the instructional data. The Response corresponds to the result found in the annotation data and represents the output portion of the instructional data. If the original annotation data meets the user's needs, it is usually transferred without any alterations. However, it is crucial to recognize that for specific downstream tasks, such as classification, judgment, and brief captions, which typically generate outputs of only words or short sentences, the original answer may need to be expanded based on input information using LLMs as necessary to prevent potential overfitting and other related issues (Zhu et al., 2023a; Zhang et al., 2023f; Zeng et al., 2023). Notably, some studies consider such concise responses as a form of instruction and thus choose to incorporate suitable limiting language in the instruction to address this concern.

Self-Instruct The scale, diversity, and creativity of instructions are often constrained by existing tasks and corresponding annotation data, hindering the universality of MLLMs that are tuned using this data. The standard instruction format faces challenges in adapting to evolving real-world application scenarios and addressing user needs. Therefore, to obtain additional instructional data that is more relevant to real-world situations, Self-Instruct is initiating the integration of a broader variety of annotation data (Wang et al., 2022). This approach will prompt LLMs to generate a more diverse and content-rich range of instruction-following data. Specifically, such methods leverage the powerful understanding and generation capabilities of LLMs. As illustrated in Figure 3, they organize the annotation information (e.g., caption, bbox, label, etc.) into a detailed description of the image based on the template, LLM, etc., and then guide the language-only LLM to generate QA pairs or directly into multi-round conversations. Among them, to guide LLM correctly, these methods will manually customize detailed system prompts and some examples and further improve the quality of generated content through in-contextual learning (Liu et al., 2023c; Pi et al., 2023; Li et al., 2023e;b; Yin et al., 2023; Liu et al., 2023a; Zhang et al., 2023g; Li et al., 2023k; Zhao et al., 2023d; Wu et al., 2023; Chen et al., 2023a; Li et al., 2023f; You et al., 2023) (Zhao et al. believes that this will limit diversity). Self-Instruct eliminates strict restrictions on the data, allowing for increased diversity and complexity in both instructions and responses.

Data Mixing Of course, to expand the scale of VLIT data while ensuring that VLIT data has good diversity and other properties, many methods use the above two methods at the same time and construct large-scale VLIT data. Recently, some MLLMs have even merged VLIT data from multiple sources with different origins to further improve the performance of MLLMs, as shown in Figure 3.

3.2.2 Instruction Tendency

Due to the excellent ability of MLLM to process multi-modal information, some works have begun to explore its capacity to understand and execute more granular and domain-specific data. As shown in Figure 2, we have conducted statistics based on the design of specific objects, forms, or domains in different VLIT datasets.

Among them, the main focus of the VLIT data related to specific objects is on different granularity or forms of visual information. For example, for data with different granularity, some works explore the performance of MLLM on data types such as single region, multiple regions, and image-text interleaving. Some works, represented by (Zhang et al., 2023g), focus on images with rich text information and enhance their performance on text-related tasks by constructing VLIT data. There is also a large number of video-related data, which introduces the modeling of temporal information into the VLIT process.

In addition, there are corresponding VLIT data and MLLMs in fields such as medicine (Li et al., 2023e; Zhang et al., 2023f; Gao et al., 2023), documents (Ye et al., 2023a), and point clouds (Xu et al., 2023b). These works combine their domain-specific data and instruction characteristics to propose VLIT data that is more suitable for their scenarios.

3.2.3 Data Quality Optimization

In general, the VLIT data constructed by the methods outlined in Sec. 3.2.1 may contain a significant number of defects, particularly inherent issues (such as hallucination and expression ambiguity) introduced by LLM during the construction process. These issues tend to be concentrated in the generated VLIT data. In order to mitigate these problems as much as possible, enhance data quality, and further improve the performance of the tuned MLLM, numerous researchers have optimized the construction of VLIT data based on their own understanding.

Firstly, to ensure the accuracy of individual VLIT data samples, some methods employ manual annotation (Zhu et al., 2023a; Li et al., 2023j; Xu et al., 2022; Wang et al., 2023d), while others utilize classification based on the causes of correctness issues (Zhao et al., 2023d) (such as hallucination (Wang et al., 2023a), recognition errors (Zhang et al., 2023e), external knowledge (Zhang et al., 2023f), etc.). Secondly, from a broader perspective, some methods emphasize the diversity of VLIT data from various angles. For instance, numerous methods enrich the types of tasks by designing additional tasks (Dai et al., 2023; Li et al., 2023j). Some methods introduce pure text instructions (Ye et al., 2023b; Luo et al., 2023a; Lyu et al., 2023; Peng et al., 2023; Zeng et al., 2023; Bai et al., 2023) and rewrite or expand existing instructions (as mentioned in Sec. 3.2.1) to enhance the diversity of instructions within a single task. Other methods also control the length of the output text to consider the diversity of responses (Gong et al., 2023; Liu et al., 2023a). Thirdly, many researchers have started to recognize the importance of instruction complexity. Consequently, some methods attempt to increase the complexity of VLIT data by introducing multi-round dialogues (Lyu et al., 2023), adding negative samples (Yang et al., 2023; Liu et al., 2023a; Zhao et al., 2023c; You et al., 2023), and incorporating more complex task formats (Xu et al., 2023b). Lastly, some studies acknowledge the significance of balance in VLIT and introduce methods for balancing distributions within VLIT data (Zhao et al., 2023a; Zeng et al., 2023).

However, there are two main problems in the construction of the current VLIT dataset.

- Most existing VLIT data construction methods are based on intuition and some scattered unverified practical experience, and lack reasonable, reliable, and systematic construction principles to guide the construction of VLIT data.
- The current instruction data filtering strategy is still very rough and cannot quantitatively and qualitatively evaluate a single data sample and the overall data distribution. As a result, the existing VLIT data is generally very large and noisy, which greatly affects the downstream performance and tuning efficiency of MLLMs.

4 How to Construct High-Quality VLIT Data?

In this section, we begin by meticulously summarizing the characteristics of high-quality VLIT data. Subsequently, we integrate these characteristics as guiding principles into the existing construction process, thereby forming a pipeline that generates superior-quality VLIT data. Simultaneously, we also provide a sample implementation of this pipeline and construct a VLIT dataset.

4.1 Characteristics and Principles

Combining the discussion in Sec. 3.2.3, we describe in detail the characteristics that high-quality VLIT data should possess and organize them into several principles as follows:

First of all, as the data input to MLLM to train MLLM, it must be correct, so that it will not have a negative impact on MLLM. So the first principle of correctness can be summarized as:

Principle 1. Correctness: The visual information and textual content in each VLIT data (i.e., instruction-response pair) must be perfectly matched, ensuring that there are no inaccuracies in the descriptions of visual information or external knowledge within the generated content.

Diversity has long been a focal point in natural language generation and a crucial aspect of evaluating content quality (Tevet & Berant, 2020; Zhang et al., 2020). In particular, diversity plays a critical role in the tuning of LLM instructions, as it determines the LLM's ability to generalize instructions (Zhang et al., 2023d). Specifically, in the field of VLIT, diversity exhibits more distinct characteristics, which can be summarized into the following three aspects:

Principle 2. Task Diversity: VLIT data should encompass an adequate variety of tasks, encompassing both textual and visual tasks.

Principle 3. Instruction Diversity: In VLIT data, it is essential for each task to comprise a sufficient variety of distinct instruction sentences.

Principle 4. Response Diversity: In VLIT data, the response text for each task needs to maintain sufficient distinguishability.

LLM with text instructions is the task's complexity, which has resulted in the development of the chain of thought tuning. In a multi-modal scenario, high-quality VLIT data with appropriate complexity can further guide MLLMs to jointly comprehend visual and textual semantics at varying granularities. Consequently, when constructing VLIT, two complexity-related principles must be taken into account:

Principle 5. Instruction Complexity: In VLIT data, it is essential to ensure that some instruction texts necessitate a sufficiently complex logic for completion.

Principle 6. Object/Granularity Complexity: In VLIT data, the granularities of the instruction's objects operation must exhibit a sufficient level of complexity.

Maintaining data balance is crucial for both traditional machine learning and LLMs. Research has shown that uneven data settings may lead to forgetting phenomena in large models, seriously hindering their overall performance (Wei et al., 2023; Zhai et al., 2023). Therefore, the following principle related to balance is equally important.

Principle 7. In VLIT data, the distribution of tasks needs to be uniform and there is no obvious long tail.

4.2 Principle Guided VLIT Data Construction

Based on the aforementioned principles, we incorporate corresponding considerations into each step of the classic VLIT data generation pipeline and added filtering measures that cover all principles in the final quality control module. In the following sections, we provide a comprehensive description and an example implementation of the VLIT data generation pipeline guided by these principles.

4.2.1 Data Collection

Multi-modal annotation data used to generate VLIT data typically originates from various visual tasks, such as recognition, segmentation, and classification. These tasks often serve as the source of supervision for training traditional machine learning models, providing large-scale, high-quality data, which makes them highly practical.

When collecting data, it is essential to thoroughly consider factors such as the type, source, scale, and quality of the annotation data. This can ensure that the collected information generates VLIT data that meets the requirements of correctness, diversity, and complexity. Specifically, annotation data that has been manually reviewed and widely used has higher credibility and will not cause subsequent errors due to annotation inaccuracies. Simultaneously, different types of annotation data can usually be extended to define various tasks, significantly enhancing the diversity of the final VLIT data. When multi-modal data from the same source contains different types of annotations, it can even generate more complex contexts and new task types on top of the original simple visual tasks, ensuring complexity.

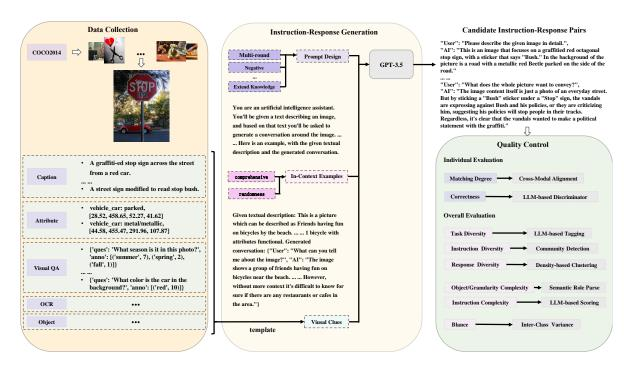


Figure 4: VLIT data generation data flow diagram based on GPT-3.5.

In this paper, we provide a simple implementation based on the above pipeline to quickly construct VLIT data, as shown in Figure 4. Specifically, we first select COCO 2014 (Lin et al., 2014) as the image source, and $\{caption, object, attribute, OCR, visualQA\}$ as the selected sources of annotation data (Antol et al., 2015; Patterson & Hays, 2016; Veit et al., 2016).

4.2.2 Instruction-Response Generation

Currently, using LLMs (such as ChatGPT, GPT4, and LLaMA) to assist in generating VLIT data has become mature. In contrast, annotation adapton is significantly less flexible, so we refer to self-instruct to generate VLIT data. Specifically, when providing an image and corresponding annotation data of various types, it is necessary to design appropriate templates for each type of annotation data to ensure that the inserted annotation data conforms to standard language representation. By combining all annotation data sources, a detailed and accurate description of the image can be obtained, which is an understandable visual clue for language-only LLMs. To ensure the diversity and complexity of the generated content, it is necessary to write sufficiently detailed prompts to guide the LLMs, and manually write a sufficient number of example instruction-response pairs. In the system prompt design, we follow the principles proposed in Sec. 3.2.3 and guide the generator to generate more diversified and complex instruction-response pairs by flexibly using system prompts with different additional constraints (e.e.g, extended knowledge, negative samples, multi-round dialogues, etc.). At the same time, the context examples we design are sufficiently sufficient, meet the characteristics of comprehensiveness and randomness, correspond to the boundaries involved, and provide appropriate examples of all possible scenarios so that the generator can correctly understand the meaning of the prompts. In addition, to ensure sufficient diversity during generation, we also redundantly set the key points of the system prompts and context examples, that is, repeat certain key points multiple times (such as not generating uncertain content, avoiding fuzzy answers, etc.).

In implementation, we employ GPT-3.5 (OpenAI, 2023a) as the generator for LLM, and formulate corresponding system cues and in-context examples³. Specifically, based on the annotated data and different system prompts, we introduce different granularities of tasks, add negative samples, generate multi-turn complex dialogues, and extend external knowledge in the generation process to enhance the diversity and

³See the Appendix for all system prompts used during the generation process

complexity of the generated VLIT data. In addition, to further enhance diversity, we set the temperature value of GPT-3.5 to 0.8 and the number of generations to 5.

4.2.3 Quality Control

Owing to the potential errors in LLM itself and the uncontrollable nature of the generated data distribution, it is crucial to conduct quality control on the VLIT data directly output by LLM. Recently, numerous studies have started to address this issue and have filtered the data based on established experience (Li et al., 2023b;j). In this paper, we design appropriate data filtering strategies based on the principles proposed in Sec. 4.1, and carry out local and global quality control on the generated VLIT data.

Correctness. In accordance with the two aspects mentioned in Sec. 4.1, it is vital to assess the degree of alignment between visual and textual information in the given candidate VLIT data, as well as the overall accuracy. In this paper, we opt for the classic pre-training model, CLIP (Radford et al., 2021), to implement the matching function. Specifically, we calculate the representations of visual and textual information separately and evaluate the degree of alignment through similarity. For accuracy evaluation, we introduce MLLM and manually written guiding examples to conduct multiple accuracy assessments on the given VLIT data, taking the highest frequency as the final accuracy score.

Diversity. To prevent the influence of the inherent correlation of original tasks themselves (e.g., detection and classification) when evaluating task diversity, we attempt to establish new task categories for the generated instructions. In practice, we employ a zero-shot labeler TagGPT (Li et al., 2023d) to assign category labels to the instructions based on their content. Among them, TagGPT is a labeler that can be cold-started. It generates labels to sample by introducing the semantic understanding capability of LLM, retains high-quality labels based on indicators such as label coverage and redundancy, and finally assigns labels to samples. When evaluating instruction diversity, since there is still some semantic similarity in the instruction text for tasks with the same task type, it is not possible to directly use semantic calculations to evaluate instruction diversity. Although some methods try to avoid this problem by counting predicate verbs, some noun information also affects the calculation of diversity. In this paper, we use a graph-based method to calculate instruction diversity, namely, converting instruction texts with the same task label into an element graph based on co-occurrence relationships after removing stop words and using the overlapping community partitioning method (i.e., Ego-Splitting (Epasto et al., 2017)) to count the number of clusters to evaluate instruction diversity. Ego-Splitting is a generative model with overlapping clusters in which it is able to reconstruct most of the clusters exactly by using the connected component algorithm as a non-overlapping partition algorithm both in the ego-net clustering phase and in the persona graph clustering phase. When evaluating response diversity, we directly utilize an efficient unsupervised text representation method (i.e., SimCSE (Gao et al., 2021)) to represent response texts and employ a density-based clustering algorithm (i.e., DBScan (Schubert et al., 2017)) to mine semantic clusters as indicator. SimCSE generates unsupervised positive samples by randomly sampling dropout masks to improve contrastive learning performance. That is, during the training phase, the same sample is input into the same encoder twice to obtain two different representation vectors z, z', z' will be used as a positive sample, then the training target of the model is:

$$l_{i} = -\log \frac{e^{sim(h_{i}^{z_{i}}, h_{i}^{z'_{i}})/\tau}}{\sum_{j=1}^{N} e^{sim(h_{i}^{z_{i}}, h_{j}^{z'_{j}})/\tau}}.$$
(2)

DBScan is a clustering method that treats clusters as dividing high-density areas by low-density areas in the data space, and divides sufficiently high-density areas into clusters. It cycles through labeling candidate samples to corresponding clusters and deleting them, and finally achieves clustering after all samples are labeled.

Complexity. to evaluate complexity, we first use classical semantic dependency analysis to count the number of elements in the instructions (Màrquez et al., 2008), and then utilize LLaMA-2 as the discriminative model to provide a quantitative difficulty score under the guidance of the given sample. Specifically, semantic dependency analysis refers to the task of extracting important semantic elements in a text and assigning

corresponding roles. In this paper, we use mature tools⁴ for semantic role extraction as a data source for counting the number of instruction elements. When evaluating the complexity of instructions, similar to existing work, we input given instruction-reply pairs into LLM and rely on manually scored examples to give all candidate pairs a complexity score of 1-10.

Balance. When assessing balance, we can utilize the obtained task labels to calculate the variance of sample sizes across different tasks, serving as a balance indicator. Simultaneously, by randomly and uniformly sampling from various task labels, we can acquire VLIT data with category balance.

5 Experiments

In this section, we will test in detail the correlation between the evaluation indicators proposed in Sec 4.2.3 and the performance of tuned MLLM. Specifically, we select two common VLIT data and the generated VLIT data in Sec 4.1, for a total of three types of VLIT data, which were used for instruction tuning of MLLMs with different architectures. Subsequently, by jointly analyzing the evaluation indicators of the VLIT data and their performance in different tunned MLLMs, we can determine the rationality and usability of these evaluation indicators.

5.1 Implementation Details

We list the relevant settings of these experiments in detail as follows.

5.1.1 Multi-Modal Large Language Model

To fairly verify the influence of instruction data on tuning results, we choose three MLLMs with different frameworks, respectively:

LLaVA (Liu et al., 2023c), is a representative MLLM consisting of a visual encoder, an LLM, and a trainable linear projection layer. It shows good session performance after two-stage training (i.e., pre-trained feature alignment and end-to-end instruction tuning). In this paper, we use LLaVA library⁵ for implementation. We select LLaVA-7B as MLLM, in which the visual encoder is CLIP (ViT-L-14) (Radford et al., 2021) and the LLM is Vicuna-7B⁶. And we refer to the original paper setting and directly use the open-source checkpoint⁷ as the pre-trained MLLM.

BLIP-2 (Li et al., 2023h), a new structure Q-former is proposed to connect visual information with textual information. After Q-former has been trained on three pre-defined image-text tasks (i.e., matching, contrastive, and generation), visual information can be extracted by trainable queries and combined with the fully connected layer to realize the conversion of visual features to textual features. In this paper, we use its official library, i.e., LAVIS⁸ and utilize checkpoints pre-trained on the COCO-Caption as the initial MLLM. Its visual encoder is CLIP and its language model is OPT-2.7B⁹ (Zhang et al., 2022).

OpenFlamingo (Awadalla et al., 2023), is an open-source version¹⁰ of Flamingo (Alayrac et al., 2022). It includes a visual information conversion module composed of a visual encoder and perceiver resampler, which can convert images into a few visual tokens and put them into LLM. In this paper, we use its official version: OpenFlamingo-3B, in which the visual encoder is CLIP (ViT-L-14) and the LLM is OPT-1.3¹¹ (Zhang et al., 2022). And we utilize the checkpoint¹² of OpenFlamingo-3B, which is pre-trained on MMC4 (Zhu et al., 2023b) and LAION (Schuhmann et al., 2022), as the initial MLLM.

```
4https://hanlp.hankcs.com/demos/sdp.html
5https://github.com/haotian-liu/LLaVA.
6https://huggingface.co/lmsys/vicuna-7b-v1.1.
7https://huggingface.co/liuhaotian/llava-pretrain-vicuna-7b-v1.3.
8https://github.com/salesforce/LAVIS.
9https://huggingface.co/facebook/opt-2.7b.
10https://github.com/mlfoundations/open_flamingo.
11https://huggingface.co/facebook/opt-1.3b.
```

12https://huggingface.co/openflamingo/OpenFlamingo-3B-vitl-mpt1b.

	Table 3: Performan	ce of different	VLIT data	a in three	MLLMs.
--	--------------------	-----------------	-----------	------------	--------

MLLM	VLIT Data	Overall	$\mathbf{s}\mathbf{u}$	II	IL	IA	IC	\mathbf{SR}	IIR	VR	TR
LLaVA	LLAVA MIMIC-IT	28.0 26.3	$25.3 \\ 24.4$	$28.3 \\ 25.4$	$33.9 \\ 30.7$	$24.3 \\ 24.3$	$25.8 \\ 23.1$	$27.6 \\ 25.7$	$10.0 \\ 10.0$	10.3 14.8	18.2 21.5
	Ours -with quality control	28.3 28.7	$25.0 \\ 26.3$	$27.0 \\ 29.1$	$35.0 \\ 36.1$	$24.3 \\ 26.5$	$25.8 \\ 26.4$	$26.3 \\ 26.3$	$10.0 \\ 20.0$	$17.2 \\ 18.3$	45.5 47.1
BLIP-2	LLaVA MIMIC-IT	27.3 26.5	25.7 24.1	$25.3 \\ 24.4$	33.9 31.2	22.7 20.1	22.4 21.7	22.4 21.8	20.0 20.0	10.3 13.8	8.6 9.1
	Ours -with quality control	27.5 28.4	$26.3 \\ 27.7$	$26.5 \\ 27.0$	$33.9 \\ 35.0$	$25.2 \\ 25.2$	$23.6 \\ 25.8$	$23.7 \\ 25.7$	$20.0 \\ 20.0$	13.8 19.4	9.1 17.5
OpenFlamingo	LLaVA MIMIC-IT	25.5 25.8	25.7 23.9	27.0 24.4	30.7 33.9	22.7 22.7	23.6 24.0	25.2 24.6	10.0 20.0	13.8 10.8	21.5 20.4
	Ours -with quality control	28.1 29.1	$28.2 \\ 30.5$	$26.0 \\ 29.6$	33.9 37.9	$21.4 \\ 26.5$	$25.5 \\ 27.5$	$22.4 \\ 24.6$	$20.0 \\ 20.0$	$17.2 \\ 20.6$	27.3 30.7

These MLLMs are all trained utilizing 8 Telsa V100 (32G) GPUs with the Python environment and other detailed settings (e.g., hyperparameters) of the three models can be found in Section A.2 in the Appendix.

5.1.2 Vision-Language Instruction Tuning Data

To verify the correlation between the quality of VLIT data and the proposed characteristics, as well as the usefulness of the proposed VLIT data construction pipeline, we use the example VLIT data constructed in Sec. 4.1 and selected LLaVA (LLaVA-Instruct-150K) (Liu et al., 2023c) and MIMIC-IT (Li et al., 2023b) as the comparison data. In the quality evaluation process, to ensure fairness, we use the smallest dataset size as the scale of all the test VLIT data and randomly sample VLIT datasets larger than this scale. In addition to incorporating thoughts on high-quality VLIT data during construction, we also rely on the designed quality control strategy to filter the sample data constructed in this paper to further verify the correctness and rationality of the conclusions of this paper¹³.

5.1.3 Metrics

To more comprehensively evaluate the understanding and generation capabilities of MLLMs, we use SEED-Bench (Li et al., 2023c) as the evaluation indicator for MLLMs after instruction tuning. SEED-Bench consists of a large number of multiple-choice questions, and we selected nine tasks related to vision-language tasks for evaluation. Specifically, as shown in Table 4, "SU" represents Scene Understanding, "II" represents Instance Identity, "IL" represents Instance Location, "IA" represents Instance Attribute, "IC" represents Instance Counting, "SR" represents Spatial Relation, "IIR" represents Instance Interaction, "VR" represents Visual Reasoning, "TR" represents Text Recognition.

5.1.4 Comparison of VLIT Data

The quality assessment of three different VLIT data and the performance of different MLLMs tuned with them can be seen in Table 3 and Table 4 respectively.

Firstly, by observing the results in Table 3, we can find that the example VLIT data constructed in this paper significantly outperforms the other two in the vast majority of metrics. At the same time, the VLIT data after filtering by the quality control strategy perform better, which shows that the characteristics of high-quality VLIT data summarized in this paper are correct, and the quality control scheme designed in the text is reasonable. In order to ensure the robustness and credibility of the experimental results, we evaluate the consistency (i.e., the inter-class correlation coefficient (Koo & Li, 2016)) of the performance of the same VLIT data in different MLLM frameworks, and the results are shown in Table 4. It can be seen that the performance of the same dataset in different MLLMS is basically or highly consistent. This further ensures the reliability of the conclusions we derive.

 $^{^{13}}$ See Section B in the Appendix for more generated instruction-response examples

Table 4: Quality assessment results of different VLIT data. Among them, the Matching Degree (MD) and Correctness (C) of a single sample is the average of all samples in VLIT data; the Task (T) diversity index is the number of tasks, the Instruction (I) diversity index is the number of clusters in the element graph, and the response diversity index is the log value of the number of spatial semantic clusters; the Object/Granularity (O/G) complexity index is the number of objects, the Instruction (I) complexity is the average score given by LLM; the balance index is the variance of the number of samples in different tasks.

			Qualit	y Evaluation			IC	CC
Dataset	Sins	gle		Overall				
	`	[Diversit	y Comple	exity	.		43.5
	MD ↑	$C\uparrow\ \ T\uparrow$	I ↑	$R\uparrow\ \ O/G\uparrow$	Ι ↑	Balance \downarrow	SM	$\mathbf{A}\mathbf{M}$
LLaVA MIMIC-IT	30.7	91.1 9 93.4 9	14.5 13.3	2.2 1.6 2.3 1.3	6.5 4.4	14.6 10.5	0.7978 0.7239	0.9221 0.8872
Ours -with quality control	33.2	94.6 10 94.8 10	20.5 22.6	2.3 1.9 2.5 2.0	6.8 7.1	16.8 12.3	0.3028 0.4398	$0.5658 \\ 0.7019$

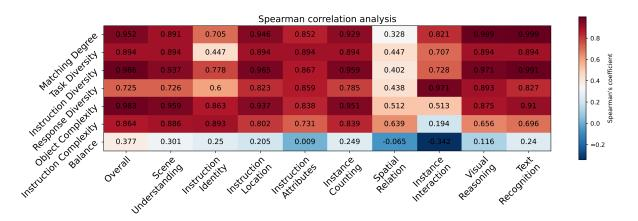


Figure 5: Correlation analysis between the quality control indicators of VLIT data and the performance of tuned MLLM in different downstream tasks.

At the same time, as shown in Table 4, we make statistics on the performance of the mentioned VLIT data under the evaluation indicators proposed in Sec. 4.1. In order to further verify the rationality of the proposed evaluation indicators, we conduct a correlation analysis between each quality control indicator and the performance of MLLM on different tasks after using its tuning. Since it has been shown above that all VLIT data have good consistency on three different MLLMs, we use the performance mean of VLIT data on three MLLMs for analysis, and the results are shown in Figure 5. Through observation, we can find that the results of most quality evaluation indicators are directly proportional to the performance of the tuned MLLM on downstream tasks (balance is inversely proportional because lower indicators indicate better quality). Except for the spatial relationship indicator, there is only a certain correlation between object/granularity complexity and instruction complexity. This may be due to the fact that the spatial positional relationship usually only has a certain correlation with the number of elements appearing in the instruction and the related instructions.

6 Challenges and Future Directions

Although a considerable amount of data and research exist pertaining to vision-language instruction tuning, the field is still in its infancy. There is therefore much left to explore and many obstacles left to overcome. We outline several relevant directions for future exploration.

Mature Multi-Modal Language Model. Recently, with the disclosure of GPT-4V(ision) (OpenAI, 2023b), a large number of MLLMs have matured visual understanding capabilities, and they no longer need to use text to describe visual signals for language-only LLMs to generate VLIT. However, we still need to note that hallucinations, information loss, and other phenomena are more serious in MLLM than in LLM. Therefore, how to reasonably use only MLLM to guide the generation of VLIT data is a direction worth studying.

Hallucination and Bias. Similar to LLM (OpenAI, 2023a; Touvron et al., 2023), the MLLM model is prone to hallucinations and biases. Hallucinations occur when the MLLM generates non-existent content, as it unconsciously imitates data in its training corpus. In the multi-modal environment, this issue has resulted in the creation of non-existent visual targets, which can significantly mislead users. The issue of bias arises when content generated caters towards specific groups or delivers prejudiced outcomes, compromising user experience, impartiality, and equality, among other aspects. This is typically the result of partial training data distribution. To address the problem, this paper suggests employing additional, more detailed image-text fully aligned samples, numerous negative samples, as well as data quality modules. However, obtaining corresponding data on a large scale can often be difficult due to the absence of detailed annotations.

Difficult Sample. Existing MLLMs have demonstrated strong instruction execution and generalization abilities in some simple tasks. However, they generally have shortcomings when dealing with some special difficult samples, such as fine-grained content understanding, complex reasoning, and multimodal content editing. The chain-of-thought (Wei et al., 2022) and in-context learning (Dong et al., 2022) can alleviate the occurrence of the above problems to some extent, but the cost of obtaining high-quality annotated data is too high, and the model computation cost it brings is also unacceptable. Therefore, how to efficiently solve such difficult samples is a problem worthy of attention.

Selective Forgetting. As pointed out by Zhai et al.., fine-tuning LLMs can easily cause them to forget their original capabilities (e.g., the classification ability of the original CLIP) or instructions, which is catastrophic. In fact, this phenomenon is prevalent in LLM, and abundant research has demonstrated that supervised fine-tuning in downstream tasks frequently causes overfitting of the LLM in the corresponding downstream tasks, leading to the loss of some or all of its original capabilities. Currently, existing studies generally address this issue by regulating the learning rate and minimising the overall loss, achieving certain outcomes. The training data in instructional tuning serves as the learning object of the model. It is equipped with appropriate settings, such as the repetition of old samples and the balancing of task ratios, to mitigate the forgetting phenomenon to a certain extent. Nonetheless, further research is necessary to tackle this matter.

Limited Emergence. As a significant purpose of instruction tuning, instruction generalization is an advantage that LLM (and MLLM) should possess, stemming from the emergence phenomenon. In the multimodal scenario, emergence shows more characters, such as supporting visual objects that have not appeared. However, recently, a large number of MLLMs have not shown good performance in either of the above two scenarios. Therefore, deeper consideration is needed on how to design MLLMs and corresponding instruction tuning data.

7 Conclusion

In this paper, we have compiled recent research on vision-language instruction tuning, presenting succinct summaries and analyses, along with categorization, details, and shortcomings of existing literature. To construct high-quality vision-language instruction data, we suggested several construction principles and a complete set of construction processes based on the existing research summaries. Extensive experimentation has demonstrated that MLLMs, when tuned on the instruction data constructed via our proposed method, yield better overall performance. To conclude, we lay out the remaining issues and potential future research directions.

A Appendix

A.1 vision-language Tasks

We summarise the visual tasks covered in all current MLLMs and datasets. Since the names used to describe tasks are inconsistent across different tasks, we unified similar tasks as much as possible. All statistical results are shown in Table 5.

A.2 Experimental Details

A.2.1 Settings

In this paper, we used three different MLLMs to tune on VLIT data. Table 6, Table 7, and Table 8 respectively list all their hyperparameter settings during instruction tuning.

A.2.2 Generation Details

System Prompts. Depending on the requirements for the generated command-response pairs, we use the following system prompts as setting input to GPT3.5.

You are an artificial intelligence assistant. You'll be given a text describing an image, and based on that text you'll be asked to generate a conversation around the object circled by a square box in the image. The conversation context is a question-and-answer session between the visual AI assistant and the user around the image. Specifically, the generated dialogue needs to meet the following requirements: 1. Answer confidently to the content described in the text. 2. The conversation must be about the object in the circle. 3. The visual artificial assistant's tone is that it sees the picture, not the text description. 4. It is necessary to ask more complex questions about the content in the image, appropriately combine it with external knowledge that does not appear in the image, and expand the discussion on the people, places, brands, and other information known to the public in the image. 5. The answers in the conversation need to be as detailed as possible, and examples or reasoning steps need to be given when necessary to make the answer more convincing. 6. A certain number of negative answers need to be included in the generated dialogue, such as questions about non-occurring objects, and misdescriptions. 7. The generated conversation starts with the user asking a question. 8. Don't have anything like "the description", or "the given text" in the generated conversation. 9. The format of the output dialogue must refer to {"User": "Question?", "AI": "Answer."}.

In-Context Examples. In this paper, we generally obtain about 10 generated samples through manual writing, randomly select 2 of them as context, and input them to GPT3.5 in advance. The following is an example:

Here is an example, with the given textual description and the generated conversation. Given textual description: This is a picture which can be described as Two women preparing food in a kitchen, one at the sink and one at the table. A set table with silverware, glasses and a bottle of wine. A woman having a slice of bread with jelly. A woman sitting at a table with win and bread. A women who is tearing off a piece of bread. The image contains 2 kitchen bottle, 1 furniture dining table, 2 person person, 5 kitchen cup, 3 kitchen fork, 4 kitchen knife, 2 kitchen spoon, 1 food banana, 2 food orange, 2 food apple, 2 furniture chair. The image also contains a number of question and answer pairs: 'Q: IS there flowers on the table? A: no.', 'Q: How many bottles are on the table? A: 2.', 'Q: Is he woman making sandwiches? A: yes or no.', 'Q: How many glasses on the table are ready to receive a liquid immediately? A: 4.', 'Q: What type of patterns are featured? A: stripes.' The following characters can be recognized in the image: BARDOLING. Generated conversation: {"User": "Are there any flowers on the table?", "AI": "No, there are no flowers on the table.", "User": "Is one of the women making sandwiches?", "AI": "One of the two women in the picture is actually making something, but it's not clear if it's a sandwich. The other person in the picture is handling bread.", "User": "Who do you think the women are in the picture?", "AI": "Based on the image alone, I cannot determine the identity of the women. However, it's possible that they could be friends or family members preparing a meal together.", "User": "What kind of fruit can you see in the picture?", "AI": "I see



Figure 6: Image of in-context example.

some bananas, oranges, and apples in the picture.", "User": "Can you tell me more about the furniture in the picture?", "AI": "The furniture in the picture includes a dining table and chairs."}

B Examples of Generated Instruction-Response Pair

Below, as shown in Table 9, Table 10, Table 11, Table 12, Table 13, and Table 14, we give several examples of instruction-response pairs generated in this paper.

C Correlation Analysis

The data in Table 15 is the detailed numerical content of the data in Figure 5.

References

Jean-Baptiste Alayrac, Jeff Donahue, Pauline Luc, Antoine Miech, Iain Barr, Yana Hasson, Karel Lenc, Arthur Mensch, Katherine Millican, Malcolm Reynolds, et al. Flamingo: a visual language model for few-shot learning. *Advances in Neural Information Processing Systems*, 35:23716–23736, 2022.

Stanislaw Antol, Aishwarya Agrawal, Jiasen Lu, Margaret Mitchell, Dhruv Batra, C Lawrence Zitnick, and Devi Parikh. Vqa: Visual question answering. In *Proceedings of the IEEE international conference on computer vision*, pp. 2425–2433, 2015.

Anas Awadalla, Irena Gao, Josh Gardner, Jack Hessel, Yusuf Hanafy, Wanrong Zhu, Kalyani Marathe, Yonatan Bitton, Samir Gadre, Shiori Sagawa, et al. Openflamingo: An open-source framework for training large autoregressive vision-language models. arXiv preprint arXiv:2308.01390, 2023.

Jinze Bai, Shuai Bai, Shusheng Yang, Shijie Wang, Sinan Tan, Peng Wang, Junyang Lin, Chang Zhou, and Jingren Zhou. Qwen-vl: A frontier large vision-language model with versatile abilities. arXiv preprint arXiv:2308.12966, 2023.

Tom Brown, Benjamin Mann, Nick Ryder, Melanie Subbiah, Jared D Kaplan, Prafulla Dhariwal, Arvind Neelakantan, Pranav Shyam, Girish Sastry, Amanda Askell, et al. Language models are few-shot learners. Advances in neural information processing systems, 33:1877–1901, 2020.

Chi Chen, Ruoyu Qin, Fuwen Luo, Xiaoyue Mi, Peng Li, Maosong Sun, and Yang Liu. Position-enhanced visual instruction tuning for multimodal large language models. arXiv preprint arXiv:2308.13437, 2023a.

- Delong Chen, Jianfeng Liu, Wenliang Dai, and Baoyuan Wang. Visual instruction tuning with polite flamingo. arXiv preprint arXiv:2307.01003, 2023b.
- Feilong Chen, Minglun Han, Haozhi Zhao, Qingyang Zhang, Jing Shi, Shuang Xu, and Bo Xu. X-llm: Bootstrapping advanced large language models by treating multi-modalities as foreign languages. arXiv preprint arXiv:2305.04160, 2023c.
- Jun Chen, Deyao Zhu, Xiaoqian Shen, Xiang Li, Zechun Liu, Pengchuan Zhang, Raghuraman Krishnamoorthi, Vikas Chandra, Yunyang Xiong, and Mohamed Elhoseiny. Minigpt-v2: large language model as a unified interface for vision-language multi-task learning. arXiv preprint arXiv:2310.09478, 2023d.
- Keqin Chen, Zhao Zhang, Weili Zeng, Richong Zhang, Feng Zhu, and Rui Zhao. Shikra: Unleashing multimodal llm's referential dialogue magic. arXiv preprint arXiv:2306.15195, 2023e.
- Aakanksha Chowdhery, Sharan Narang, Jacob Devlin, Maarten Bosma, Gaurav Mishra, Adam Roberts, Paul Barham, Hyung Won Chung, Charles Sutton, Sebastian Gehrmann, et al. Palm: Scaling language modeling with pathways. arXiv preprint arXiv:2204.02311, 2022.
- Wenliang Dai, Junnan Li, Dongxu Li, Anthony Meng Huat Tiong, Junqi Zhao, Weisheng Wang, Boyang Li, Pascale Fung, and Steven Hoi. Instructblip: Towards general-purpose vision-language models with instruction tuning, 2023.
- Qingxiu Dong, Lei Li, Damai Dai, Ce Zheng, Zhiyong Wu, Baobao Chang, Xu Sun, Jingjing Xu, and Zhifang Sui. A survey for in-context learning. arXiv preprint arXiv:2301.00234, 2022.
- Runpei Dong, Chunrui Han, Yuang Peng, Zekun Qi, Zheng Ge, Jinrong Yang, Liang Zhao, Jianjian Sun, Hongyu Zhou, Haoran Wei, et al. Dreamllm: Synergistic multimodal comprehension and creation. arXiv preprint arXiv:2309.11499, 2023.
- Yifan Du, Hangyu Guo, Kun Zhou, Wayne Xin Zhao, Jinpeng Wang, Chuyuan Wang, Mingchen Cai, Ruihua Song, and Ji-Rong Wen. What makes for good visual instructions? synthesizing complex visual reasoning instructions for visual instruction tuning, 2023.
- Alessandro Epasto, Silvio Lattanzi, and Renato Paes Leme. Ego-splitting framework: From non-overlapping to overlapping clusters. In *Proceedings of the 23rd ACM SIGKDD International Conference on Knowledge Discovery and Data Mining*, pp. 145–154, 2017.
- Tianyu Gao, Xingcheng Yao, and Danqi Chen. Simcse: Simple contrastive learning of sentence embeddings. arXiv preprint arXiv:2104.08821, 2021.
- Weihao Gao, Zhuo Deng, Zhiyuan Niu, Fuju Rong, Chucheng Chen, Zheng Gong, Wenze Zhang, Daimin Xiao, Fang Li, Zhenjie Cao, et al. Ophglm: Training an ophthalmology large language-and-vision assistant based on instructions and dialogue. arXiv preprint arXiv:2306.12174, 2023.
- Yuying Ge, Sijie Zhao, Ziyun Zeng, Yixiao Ge, Chen Li, Xintao Wang, and Ying Shan. Making llama see and draw with seed tokenizer. arXiv preprint arXiv:2310.01218, 2023.
- Tao Gong, Chengqi Lyu, Shilong Zhang, Yudong Wang, Miao Zheng, Qian Zhao, Kuikun Liu, Wenwei Zhang, Ping Luo, and Kai Chen. Multimodal-gpt: A vision and language model for dialogue with humans. arXiv preprint arXiv:2305.04790, 2023.
- Anisha Gunjal, Jihan Yin, and Erhan Bas. Detecting and preventing hallucinations in large vision language models. arXiv preprint arXiv:2308.06394, 2023.
- Jiaming Han, Renrui Zhang, Wenqi Shao, Peng Gao, Peng Xu, Han Xiao, Kaipeng Zhang, Chris Liu, Song Wen, Ziyu Guo, et al. Imagebind-llm: Multi-modality instruction tuning. arXiv preprint arXiv:2309.03905, 2023.

- Edward J Hu, Yelong Shen, Phillip Wallis, Zeyuan Allen-Zhu, Yuanzhi Li, Shean Wang, Lu Wang, and Weizhu Chen. LoRA: Low-rank adaptation of large language models. In *International Conference on Learning Representations*, 2022. URL https://openreview.net/forum?id=nZeVKeeFYf9.
- Hongyu Hu, Jiyuan Zhang, Minyi Zhao, and Zhenbang Sun. Ciem: Contrastive instruction evaluation method for better instruction tuning. arXiv preprint arXiv:2309.02301, 2023a.
- Wenbo Hu, Yifan Xu, Y Li, W Li, Z Chen, and Z Tu. Bliva: A simple multimodal llm for better handling of text-rich visual questions. arXiv preprint arXiv:2308.09936, 2023b.
- Shaohan Huang, Li Dong, Wenhui Wang, Yaru Hao, Saksham Singhal, Shuming Ma, Tengchao Lv, Lei Cui, Owais Khan Mohammed, Qiang Liu, et al. Language is not all you need: Aligning perception with language models. arXiv preprint arXiv:2302.14045, 2023a.
- Yupan Huang, Zaiqiao Meng, Fangyu Liu, Yixuan Su, Nigel Collier, and Yutong Lu. Sparkles: Unlocking chats across multiple images for multimodal instruction-following models. arXiv preprint arXiv:2308.16463, 2023b.
- Terry K Koo and Mae Y Li. A guideline of selecting and reporting intraclass correlation coefficients for reliability research. *Journal of chiropractic medicine*, 15(2):155–163, 2016.
- Brian Lester, Rami Al-Rfou, and Noah Constant. The power of scale for parameter-efficient prompt tuning. arXiv preprint arXiv:2104.08691, 2021.
- Bo Li, Peiyuan Zhang, Jingkang Yang, Yuanhan Zhang, Fanyi Pu, and Ziwei Liu. Otterhd: A high-resolution multi-modality model, 2023a.
- Bo Li, Yuanhan Zhang, Liangyu Chen, Jinghao Wang, Fanyi Pu, Jingkang Yang, Chunyuan Li, and Ziwei Liu. Mimic-it: Multi-modal in-context instruction tuning. arXiv preprint arXiv:2306.05425, 2023b.
- Bohao Li, Rui Wang, Guangzhi Wang, Yuying Ge, Yixiao Ge, and Ying Shan. Seed-bench: Benchmarking multimodal llms with generative comprehension. arXiv preprint arXiv:2307.16125, 2023c.
- Chen Li, Yixiao Ge, Jiayong Mao, Dian Li, and Ying Shan. Taggpt: Large language models are zero-shot multimodal taggers. arXiv preprint arXiv:2304.03022, 2023d.
- Chunyuan Li, Cliff Wong, Sheng Zhang, Naoto Usuyama, Haotian Liu, Jianwei Yang, Tristan Naumann, Hoifung Poon, and Jianfeng Gao. Llava-med: Training a large language-and-vision assistant for biomedicine in one day. arXiv preprint arXiv:2306.00890, 2023e.
- Huayang Li, Siheng Li, Deng Cai, Longyue Wang, Lemao Liu, Taro Watanabe, Yujiu Yang, and Shuming Shi. Textbind: Multi-turn interleaved multimodal instruction-following. arXiv preprint arXiv:2309.08637, 2023f.
- Juncheng Li, Kaihang Pan, Zhiqi Ge, Minghe Gao, Hanwang Zhang, Wei Ji, Wenqiao Zhang, Tat-Seng Chua, Siliang Tang, and Yueting Zhuang. Empowering vision-language models to follow interleaved vision-language instructions. arXiv preprint arXiv:2308.04152, 2023g.
- Junnan Li, Dongxu Li, Silvio Savarese, and Steven Hoi. Blip-2: Bootstrapping language-image pre-training with frozen image encoders and large language models. arXiv preprint arXiv:2301.12597, 2023h.
- KunChang Li, Yinan He, Yi Wang, Yizhuo Li, Wenhai Wang, Ping Luo, Yali Wang, Limin Wang, and Yu Qiao. Videochat: Chat-centric video understanding. arXiv preprint arXiv:2305.06355, 2023i.
- Lei Li, Yuwei Yin, Shicheng Li, Liang Chen, Peiyi Wang, Shuhuai Ren, Mukai Li, Yazheng Yang, Jingjing Xu, Xu Sun, et al. M³it: A large-scale dataset towards multi-modal multilingual instruction tuning. arXiv preprint arXiv:2306.04387, 2023j.
- Yanda Li, Chi Zhang, Gang Yu, Zhibin Wang, Bin Fu, Guosheng Lin, Chunhua Shen, Ling Chen, and Yunchao Wei. Stablellava: Enhanced visual instruction tuning with synthesized image-dialogue data. arXiv preprint arXiv:2308.10253, 2023k.

- Yunxin Li, Baotian Hu, Xinyu Chen, Lin Ma, and Min Zhang. Lmeye: An interactive perception network for large language models. arXiv preprint arXiv:2305.03701, 2023l.
- Tsung-Yi Lin, Michael Maire, Serge Belongie, James Hays, Pietro Perona, Deva Ramanan, Piotr Dollár, and C Lawrence Zitnick. Microsoft coco: Common objects in context. In *Computer Vision–ECCV 2014: 13th European Conference, Zurich, Switzerland, September 6-12, 2014, Proceedings, Part V 13*, pp. 740–755. Springer, 2014.
- Fuxiao Liu, Kevin Lin, Linjie Li, Jianfeng Wang, Yaser Yacoob, and Lijuan Wang. Aligning large multi-modal model with robust instruction tuning. arXiv preprint arXiv:2306.14565, 2023a.
- Haotian Liu, Chunyuan Li, Yuheng Li, and Yong Jae Lee. Improved baselines with visual instruction tuning, 2023b.
- Haotian Liu, Chunyuan Li, Qingyang Wu, and Yong Jae Lee. Visual instruction tuning. arXiv preprint arXiv:2304.08485, 2023c.
- Xiao Liu, Kaixuan Ji, Yicheng Fu, Weng Tam, Zhengxiao Du, Zhilin Yang, and Jie Tang. P-tuning: Prompt tuning can be comparable to fine-tuning across scales and tasks. In *Proceedings of the 60th Annual Meeting of the Association for Computational Linguistics (Volume 2: Short Papers)*, pp. 61–68, 2022.
- Renze Lou, Kai Zhang, and Wenpeng Yin. Is prompt all you need? no. a comprehensive and broader view of instruction learning, 2023.
- Yadong Lu, Chunyuan Li, Haotian Liu, Jianwei Yang, Jianfeng Gao, and Yelong Shen. An empirical study of scaling instruct-tuned large multimodal models. arXiv preprint arXiv:2309.09958, 2023.
- Gen Luo, Yiyi Zhou, Tianhe Ren, Shengxin Chen, Xiaoshuai Sun, and Rongrong Ji. Cheap and quick: Efficient vision-language instruction tuning for large language models. arXiv preprint arXiv:2305.15023, 2023a.
- Ruipu Luo, Ziwang Zhao, Min Yang, Junwei Dong, Minghui Qiu, Pengcheng Lu, Tao Wang, and Zhongyu Wei. Valley: Video assistant with large language model enhanced ability. arXiv preprint arXiv:2306.07207, 2023b.
- Chenyang Lyu, Minghao Wu, Longyue Wang, Xinting Huang, Bingshuai Liu, Zefeng Du, Shuming Shi, and Zhaopeng Tu. Macaw-llm: Multi-modal language modeling with image, audio, video, and text integration. arXiv preprint arXiv:2306.09093, 2023.
- Muhammad Maaz, Hanoona Rasheed, Salman Khan, and Fahad Shahbaz Khan. Video-chatgpt: Towards detailed video understanding via large vision and language models. arXiv preprint arXiv:2306.05424, 2023.
- Lluís Màrquez, Xavier Carreras, Kenneth C Litkowski, and Suzanne Stevenson. Semantic role labeling: an introduction to the special issue, 2008.
- Seungwhan Moon, Andrea Madotto, Zhaojiang Lin, Tushar Nagarajan, Matt Smith, Shashank Jain, Chun-Fu Yeh, Prakash Murugesan, Peyman Heidari, Yue Liu, et al. Anymal: An efficient and scalable any-modality augmented language model. arXiv preprint arXiv:2309.16058, 2023.
- OpenAI. Chatgpt. https://openai.com/blog/chatgpt, 2023a.
- OpenAI. Gpt-4v(ision). https://openai.com/research/gpt-4v-system-card, 2023b.
- Long Ouyang, Jeffrey Wu, Xu Jiang, Diogo Almeida, Carroll Wainwright, Pamela Mishkin, Chong Zhang, Sandhini Agarwal, Katarina Slama, Alex Ray, et al. Training language models to follow instructions with human feedback. *Advances in Neural Information Processing Systems*, 35:27730–27744, 2022.
- Genevieve Patterson and James Hays. Coco attributes: Attributes for people, animals, and objects. In Computer Vision–ECCV 2016: 14th European Conference, Amsterdam, The Netherlands, October 11-14, 2016, Proceedings, Part VI 14, pp. 85–100. Springer, 2016.

- Zhiliang Peng, Wenhui Wang, Li Dong, Yaru Hao, Shaohan Huang, Shuming Ma, and Furu Wei. Kosmos-2: Grounding multimodal large language models to the world. arXiv preprint arXiv:2306.14824, 2023.
- Renjie Pi, Jiahui Gao, Shizhe Diao, Rui Pan, Hanze Dong, Jipeng Zhang, Lewei Yao, Jianhua Han, Hang Xu, and Lingpeng Kong Tong Zhang. Detgpt: Detect what you need via reasoning. arXiv preprint arXiv:2305.14167, 2023.
- Alec Radford, Jong Wook Kim, Chris Hallacy, Aditya Ramesh, Gabriel Goh, Sandhini Agarwal, Girish Sastry, Amanda Askell, Pamela Mishkin, Jack Clark, et al. Learning transferable visual models from natural language supervision. In *International conference on machine learning*, pp. 8748–8763. PMLR, 2021.
- Hanoona Rasheed, Muhammad Maaz, Sahal Shaji, Abdelrahman Shaker, Salman Khan, Hisham Cholakkal, Rao M. Anwer, Eric Xing, Ming-Hsuan Yang, and Fahad S. Khan. Glamm: Pixel grounding large multimodal model. *ArXiv* 2311.03356, 2023.
- Erich Schubert, Jörg Sander, Martin Ester, Hans Peter Kriegel, and Xiaowei Xu. Dbscan revisited: why and how you should (still) use dbscan. *ACM Transactions on Database Systems (TODS)*, 42(3):1–21, 2017.
- Christoph Schuhmann, Romain Beaumont, Richard Vencu, Cade Gordon, Ross Wightman, Mehdi Cherti, Theo Coombes, Aarush Katta, Clayton Mullis, Mitchell Wortsman, et al. Laion-5b: An open large-scale dataset for training next generation image-text models. *Advances in Neural Information Processing Systems*, 35:25278–25294, 2022.
- Yixuan Su, Tian Lan, Huayang Li, Jialu Xu, Yan Wang, and Deng Cai. Pandagpt: One model to instruction-follow them all. arXiv preprint arXiv:2305.16355, 2023.
- Guy Tevet and Jonathan Berant. Evaluating the evaluation of diversity in natural language generation. arXiv preprint arXiv:2004.02990, 2020.
- Hugo Touvron, Thibaut Lavril, Gautier Izacard, Xavier Martinet, Marie-Anne Lachaux, Timothée Lacroix, Baptiste Rozière, Naman Goyal, Eric Hambro, Faisal Azhar, et al. Llama: Open and efficient foundation language models. arXiv preprint arXiv:2302.13971, 2023.
- Haoqin Tu, Bingchen Zhao, Chen Wei, and Cihang Xie. Sight beyond text: Multi-modal training enhances llms in truthfulness and ethics. arXiv preprint arXiv:2309.07120, 2023.
- Andreas Veit, Tomas Matera, Lukas Neumann, Jiri Matas, and Serge Belongie. Coco-text: Dataset and benchmark for text detection and recognition in natural images. arXiv preprint arXiv:1601.07140, 2016.
- Bin Wang, Fan Wu, Xiao Han, Jiahui Peng, Huaping Zhong, Pan Zhang, Xiaoyi Dong, Weijia Li, Wei Li, Jiaqi Wang, et al. Vigc: Visual instruction generation and correction. arXiv preprint arXiv:2308.12714, 2023a.
- Junke Wang, Lingchen Meng, Zejia Weng, Bo He, Zuxuan Wu, and Yu-Gang Jiang. To see is to believe: Prompting gpt-4v for better visual instruction tuning, 2023b.
- Weihan Wang, Qingsong Lv, and Wenmeng Yu. Cogvlm: Visual expert for large language models. In *Github*, 2023c.
- Weiyun Wang, Min Shi, Qingyun Li, Wenhai Wang, Zhenhang Huang, Linjie Xing, Zhe Chen, Hao Li, Xizhou Zhu, Zhiguo Cao, et al. The all-seeing project: Towards panoptic visual recognition and understanding of the open world. arXiv preprint arXiv:2308.01907, 2023d.
- Wenhai Wang, Zhe Chen, Xiaokang Chen, Jiannan Wu, Xizhou Zhu, Gang Zeng, Ping Luo, Tong Lu, Jie Zhou, Yu Qiao, et al. Visionllm: Large language model is also an open-ended decoder for vision-centric tasks. arXiv preprint arXiv:2305.11175, 2023e.

- Xiao Wang, Guangyao Chen, Guangwu Qian, Pengcheng Gao, Xiao-Yong Wei, Yaowei Wang, Yonghong Tian, and Wen Gao. Large-scale multi-modal pre-trained models: A comprehensive survey. *Machine Intelligence Research*, pp. 1–36, 2023f.
- Yizhong Wang, Yeganeh Kordi, Swaroop Mishra, Alisa Liu, Noah A Smith, Daniel Khashabi, and Hannaneh Hajishirzi. Self-instruct: Aligning language model with self generated instructions. arXiv preprint arXiv:2212.10560, 2022.
- Yufei Wang, Wanjun Zhong, Liangyou Li, Fei Mi, Xingshan Zeng, Wenyong Huang, Lifeng Shang, Xin Jiang, and Qun Liu. Aligning large language models with human: A survey. arXiv preprint arXiv:2307.12966, 2023g.
- Jason Wei, Maarten Bosma, Vincent Y Zhao, Kelvin Guu, Adams Wei Yu, Brian Lester, Nan Du, Andrew M Dai, and Quoc V Le. Finetuned language models are zero-shot learners. arXiv preprint arXiv:2109.01652, 2021.
- Jason Wei, Xuezhi Wang, Dale Schuurmans, Maarten Bosma, Fei Xia, Ed Chi, Quoc V Le, Denny Zhou, et al. Chain-of-thought prompting elicits reasoning in large language models. Advances in Neural Information Processing Systems, 35:24824–24837, 2022.
- Lai Wei, Zihao Jiang, Weiran Huang, and Lichao Sun. Instructiongpt-4: A 200-instruction paradigm for fine-tuning minigpt-4. arXiv preprint arXiv:2308.12067, 2023.
- Shengqiong Wu, Hao Fei, Leigang Qu, Wei Ji, and Tat-Seng Chua. Next-gpt: Any-to-any multimodal llm. arXiv preprint arXiv:2309.05519, 2023.
- Peng Xu, Xiatian Zhu, and David A Clifton. Multimodal learning with transformers: A survey. *IEEE Transactions on Pattern Analysis and Machine Intelligence*, 2023a.
- Runsen Xu, Xiaolong Wang, Tai Wang, Yilun Chen, Jiangmiao Pang, and Dahua Lin. Pointllm: Empowering large language models to understand point clouds. arXiv preprint arXiv:2308.16911, 2023b.
- Zhiyang Xu, Ying Shen, and Lifu Huang. Multiinstruct: Improving multi-modal zero-shot learning via instruction tuning. arXiv preprint arXiv:2212.10773, 2022.
- Rui Yang, Lin Song, Yanwei Li, Sijie Zhao, Yixiao Ge, Xiu Li, and Ying Shan. Gpt4tools: Teaching large language model to use tools via self-instruction. arXiv preprint arXiv:2305.18752, 2023.
- Jiabo Ye, Anwen Hu, Haiyang Xu, Qinghao Ye, Ming Yan, Yuhao Dan, Chenlin Zhao, Guohai Xu, Chenliang Li, Junfeng Tian, et al. mplug-docowl: Modularized multimodal large language model for document understanding. arXiv preprint arXiv:2307.02499, 2023a.
- Qinghao Ye, Haiyang Xu, Guohai Xu, Jiabo Ye, Ming Yan, Yiyang Zhou, Junyang Wang, Anwen Hu, Pengcheng Shi, Yaya Shi, et al. mplug-owl: Modularization empowers large language models with multimodality. arXiv preprint arXiv:2304.14178, 2023b.
- Zhenfei Yin, Jiong Wang, Jianjian Cao, Zhelun Shi, Dingning Liu, Mukai Li, Lu Sheng, Lei Bai, Xiaoshui Huang, Zhiyong Wang, et al. Lamm: Language-assisted multi-modal instruction-tuning dataset, framework, and benchmark. arXiv preprint arXiv:2306.06687, 2023.
- Haoxuan You, Haotian Zhang, Zhe Gan, Xianzhi Du, Bowen Zhang, Zirui Wang, Liangliang Cao, Shih-Fu Chang, and Yinfei Yang. Ferret: Refer and ground anything anywhere at any granularity. arXiv preprint arXiv:2310.07704, 2023.
- Yan Zeng, Hanbo Zhang, Jiani Zheng, Jiangnan Xia, Guoqiang Wei, Yang Wei, Yuchen Zhang, and Tao Kong. What matters in training a gpt4-style language model with multimodal inputs? arXiv preprint arXiv:2307.02469, 2023.
- Yuexiang Zhai, Shengbang Tong, Xiao Li, Mu Cai, Qing Qu, Yong Jae Lee, and Yi Ma. Investigating the catastrophic forgetting in multimodal large language models. arXiv preprint arXiv:2309.10313, 2023.

- Hang Zhang, Xin Li, and Lidong Bing. Video-llama: An instruction-tuned audio-visual language model for video understanding. arXiv preprint arXiv:2306.02858, 2023a.
- Hugh Zhang, Daniel Duckworth, Daphne Ippolito, and Arvind Neelakantan. Trading off diversity and quality in natural language generation. arXiv preprint arXiv:2004.10450, 2020.
- Pan Zhang, Xiaoyi Dong Bin Wang, Yuhang Cao, Chao Xu, Linke Ouyang, Zhiyuan Zhao, Shuangrui Ding, Songyang Zhang, Haodong Duan, Hang Yan, et al. Internlm-xcomposer: A vision-language large model for advanced text-image comprehension and composition. arXiv preprint arXiv:2309.15112, 2023b.
- Renrui Zhang, Jiaming Han, Aojun Zhou, Xiangfei Hu, Shilin Yan, Pan Lu, Hongsheng Li, Peng Gao, and Yu Qiao. Llama-adapter: Efficient fine-tuning of language models with zero-init attention. arXiv preprint arXiv:2303.16199, 2023c.
- Shengyu Zhang, Linfeng Dong, Xiaoya Li, Sen Zhang, Xiaofei Sun, Shuhe Wang, Jiwei Li, Runyi Hu, Tianwei Zhang, Fei Wu, et al. Instruction tuning for large language models: A survey. arXiv preprint arXiv:2308.10792, 2023d.
- Shilong Zhang, Peize Sun, Shoufa Chen, Min Xiao, Wenqi Shao, Wenwei Zhang, Kai Chen, and Ping Luo. Gpt4roi: Instruction tuning large language model on region-of-interest. arXiv preprint arXiv:2307.03601, 2023e.
- Susan Zhang, Stephen Roller, Naman Goyal, Mikel Artetxe, Moya Chen, Shuohui Chen, Christopher Dewan, Mona Diab, Xian Li, Xi Victoria Lin, et al. Opt: Open pre-trained transformer language models. arXiv preprint arXiv:2205.01068, 2022.
- Xiaoman Zhang, Chaoyi Wu, Ziheng Zhao, Weixiong Lin, Ya Zhang, Yanfeng Wang, and Weidi Xie. Pmc-vqa: Visual instruction tuning for medical visual question answering. arXiv preprint arXiv:2305.10415, 2023f.
- Yanzhe Zhang, Ruiyi Zhang, Jiuxiang Gu, Yufan Zhou, Nedim Lipka, Diyi Yang, and Tong Sun. Llavar: Enhanced visual instruction tuning for text-rich image understanding. arXiv preprint arXiv:2306.17107, 2023g.
- Bo Zhao, Boya Wu, and Tiejun Huang. Svit: Scaling up visual instruction tuning. arXiv preprint arXiv:2307.04087, 2023a.
- Liang Zhao, En Yu, Zheng Ge, Jinrong Yang, Haoran Wei, Hongyu Zhou, Jianjian Sun, Yuang Peng, Runpei Dong, Chunrui Han, et al. Chatspot: Bootstrapping multimodal llms via precise referring instruction tuning. arXiv preprint arXiv:2307.09474, 2023b.
- Yang Zhao, Zhijie Lin, Daquan Zhou, Zilong Huang, Jiashi Feng, and Bingyi Kang. Bubogpt: Enabling visual grounding in multi-modal llms. arXiv preprint arXiv:2307.08581, 2023c.
- Zhiyuan Zhao, Linke Ouyang, Bin Wang, Siyuan Huang, Pan Zhang, Xiaoyi Dong, Jiaqi Wang, and Conghui He. Mllm-dataengine: An iterative refinement approach for mllm. arXiv preprint arXiv:2308.13566, 2023d
- Zijia Zhao, Longteng Guo, Tongtian Yue, Sihan Chen, Shuai Shao, Xinxin Zhu, Zehuan Yuan, and Jing Liu. Chatbridge: Bridging modalities with large language model as a language catalyst. arXiv preprint arXiv:2305.16103, 2023e.
- Chunting Zhou, Pengfei Liu, Puxin Xu, Srini Iyer, Jiao Sun, Yuning Mao, Xuezhe Ma, Avia Efrat, Ping Yu, Lili Yu, et al. Lima: Less is more for alignment. arXiv preprint arXiv:2305.11206, 2023.
- Deyao Zhu, Jun Chen, Xiaoqian Shen, Xiang Li, and Mohamed Elhoseiny. Minigpt-4: Enhancing vision-language understanding with advanced large language models. arXiv preprint arXiv:2304.10592, 2023a.
- Wanrong Zhu, Jack Hessel, Anas Awadalla, Samir Yitzhak Gadre, Jesse Dodge, Alex Fang, Youngjae Yu, Ludwig Schmidt, William Yang Wang, and Yejin Choi. Multimodal c4: An open, billion-scale corpus of images interleaved with text. arXiv preprint arXiv:2304.06939, 2023b.

Table 5: Visual task statistics in VLIT data. Name Visual-Langage Task LLaVA (Liu et al., 2023c) conversation, detailed description, complex reasoning Mini-GPT4 (Liu et al., 2023c) detailed description mPLUG-Owl (Ye et al., 2023b) conversation, detailed description, complex reasoning VideoChat (Li et al., 2023i) (video) conversation, (video) detailed description, complex reasoning VisionLLM (Wang et al., 2023e) object detection, instance segmentation, visual grounding, image captioning, visual question answering X-LLM (Chen et al., 2023c) (video) detailed description, visual question answering, dialogue generation DetGPT (Pi et al., 2023) image captioning, object detection ChatBridge (Zhao et al., 2023e) image captioning, visual question answering, (video) conversation, (video) detail description, (video) complex reasoning PandaGPT (Su et al., 2023) conversation, detailed description, complex reasoning MedVInT-TE/TD (Zhang et al., 2023f) visual question answering GPT4Tools (Yang et al., 2023) object grounding, object segmentation, image generating, visual question answering LLaVA-Med (Li et al., 2023e) visual question answering Ying-VLM (Li et al., 2023j) image captioning, visual question answering, reasoning, classification, image generation Otter (Li et al., 2023b) llava-interleaved, spot the difference, visual storytelling, dense captions, TV show captions, indoor event planning, ego4d Video-ChatGPT (Maaz et al., 2023) video reasoning, creation and generation, action recognition, video understanding, video conversation, visual question answering, temporal understanding $visual\ question\ answering,\ visual\ relationship,\ temporal\ ordering,\ grounded\ generation,$ $OFA_{multiinstruct}$ (Xu et al., 2022) grounded matching, commonsense reasoning, miscellaneous, image understanding, region understanding, image text matching Video-LLaMA (Zhang et al., 2023a) (video) conversation, (video) detailed description, (video) complex reasoning (video) conversation, (video) detailed description, complex reasoning VALLEY (Luo et al., 2023b) MultiModal-GPT (Gong et al., 2023) conversation, detailed description, complex reasoning, image captioning, visual question answering InstructBLIP (Dai et al., 2023) image captioning, visual reasoning, conversation, visual question answering, image question generation, image classification LaVIN (Luo et al., 2023a) conversation, detailed description, complex reasoning, visual question answering MACAW-LLM (Lyu et al., 2023) image captioning, video captioning, visual question answering LAMM (Yin et al., 2023) conversation, complex reasoning, detailed description, visual task dialogue OphGLM (Gao et al., 2023) medical imaging description, causes and symptoms, diagnosis and examination, treatment and prevention, prognosis and lifestyle LLaVAR (Zhang et al., 2023g) visual question answering (text-rich) Shikra (Chen et al., 2023e) conversation, detailed description, complex reasoning, visual question answering, image captioning, grounding caption image captioning, image classification, change captioning, visual question answering Clever Flamingo (Chen et al., 2023b) mPLUG-DocOwl (Ye et al., 2023a) visual question answering, information extraction, natural language inference, image captioning, conversation, detailed description, complex reasoning GPT4RoI (Ye et al., 2023a) single-region captioning, multi-region captioning, single-region reasoning, multi-region SVIT (Zhao et al., 2023a) conversation, detailed description, complex reasoning KOSMOS-2 (Peng et al., 2023) conversation, detailed description, complex reasoning BuboGPT (Zhao et al., 2023c) conversation, detailed description, complex reasoning ChatSpot (Zhao et al., 2023b) image captioning, visual question answering, object detection, OCR, region caption ImageBind-LLM (Han et al., 2023) conversation, detailed description, complex reasoning Lynx (Zeng et al., 2023) visual question answering, image captioning, video captioning, classification, conversation, complex reasoning LMEye(IPN) (Li et al., 2023l) conversation, detailed description, complex reasoning, image-text matching ASM (Wang et al., 2023d) visual question answering, visual captioning Cheetor (Li et al., 2023g) conversation, visual relation inference, visual storytelling, multi-modal cloze, grounded question answering, text-rich question answering, complex reasoning BLIVA (Hu et al., 2023b) image captioning, visual question answering, conversation, OCR, detailed description, complex reasoning StableLLAVA (Li et al., 2023k) visual reasoning Qwen-VL (Bai et al., 2023) visual question answering, grounding, OCR VIGC (Wang et al., 2023a) conversation, detailed description, complex reasoning PointLLM (Xu et al., 2023b) brief description, conversation MLLM-DataEngine (Zhao et al., 2023d) visual question answering conversation, detailed description, complex reasoning MM (Tu et al., 2023) NExT-GPT (Wu et al., 2023) conversation PVIT (Chen et al., 2023a) small object recognition, same-category object discrimination, object relationshipbased reasoning, object attribute-based reasoning, OCR TextBind (Li et al., 2023f) image creation, image comparison, intrinsic & extrinsic image understanding DreamLLM (Dong et al., 2023) conversation, detailed description, complex reasoning AnyMAL (Moon et al., 2023) visual question answering InternLM-XComposer (Zhang et al., 2023b) image captioning, visual question answering, image question generation, conversation, detailed description, complex reasoning SparklesChat (Huang et al., 2023b) conceptual caption, visual genome LLaVA 1.5 (Liu et al., 2023b) conversation, detailed description, complex reasoning CogVLM (Wang et al., 2023c) conversation, detailed description, complex reasoning, visual question answering Ferret (You et al., 2023) conversation, detailed description, complex reasoning

visual question answering, captioning, grounded captioning, referring expression comprehension, referring expression generation, object parsing and grounding

MiniGPT-v2 (Chen et al., 2023d)

Table 6: Hyperparameters of LLaVA

version		v1
vision_tower	clip-vit-la	arge-patch14
pretrain_mm_mlp_adapter	LLaVA-7b-pretrain-projector-v1-1-LCS-558K-blip_	$_{ m caption.bin}$
$mm_vision_select_layer$		-2
$mm_use_im_start_end$		False
$mm_use_im_patch_token$		False
fp16		True
num_train_epochs		1
$per_device_train_batch_size$		4
$per_device_eval_batch_size$		2
$gradient_accumulation_steps$		2
learning_rate		2e-5
$weight_decay$		0.
warmup_ratio		0.03
$lr_scheduler_type$		cosine
tf32		False
$model_max_length$		2048
$dataloader_num_workers$		4
lazy_preprocess		True

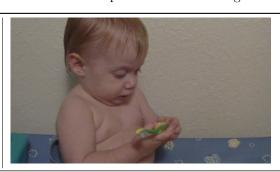
Table 7: Hyperparameters of BLIP-2 $\,$

$model_type$	$caption_coco_opt2.7b$
$load_finetuned$	False
$use_grad_checkpoint$	True
$freeze_vit$	False
lr_sched	$linear_warmup_cosine_lr$
init _lr	1e-5
$\min_{}$ lr	0
warmup_lr	1e-8
$warmup_steps$	1000
$weight_decay$	0.05
\max_epoch	1
$batch_size_train$	4
$num_workers$	4
$accum_grad_iters$	1
$\max_{\underline{}}$ len	50
\min _len	1
num_beams	3
$num_ans_candidates$	128
$inference_method$	rank
seed	42

Table 8: Hyperparameters of OpenFlamingo

$cross_attn_every_n_layers$	1
$dataset_resampled$	True
batch_size	1
$train_num_samples$	158000
loss_multiplier	0.2
workers	4
$freeze_lm_embeddings$	True
run_name	OpenFlamingo-3B-vitl-mpt1b-us
num_epochs	6
warmup_steps	1000

Table 9: An example of a conversation generated from an image as a whole.



User AI Assistant Can you tell me more about the child in the picture?

Certainly, the image showcases a small child, possibly a baby, who is engaging with a toothbrush. The child appears to be inspecting or playing with the toothbrush, which is colored green and yellow. The child seems to be feeling comfortable and cozy, and there's a sense of adorable curiosity about him. There's also a hint of seriousness in his actions, as if he's truly trying to figure out the purpose of the toothbrush.

User

How does the baby feel about the toothbrush?

AI Assistant

Based on the image, the baby seems intrigued by the toothbrush. The child doesn't show any signs of fear or discomfort; instead, he appears curious, as if he's trying to understand what the toothbrush is. It's a common behavior for children of this age to be curious about the objects around them.

User

Is the baby being fed in the photo?

AI Assistant

No, the image doesn't show any signs of the child being fed. The primary focus is on the child's interaction with the toothbrush. Any feeding utensils like spoons or bottles are not visible in the picture.

User

You mentioned the child looks serious. Can you elaborate on that?

AI Assistant

Sure, the term 'serious' here refers to the child's focused attention on the toothbrush. Even though he is just a baby, his intent gaze and the way he's holding the toothbrush suggest a sense of earnest exploration, as if he's trying to understand how this object works or what its purpose might be. It's an adorable demonstration of a child's natural curiosity and learning process.

User

Can you tell me about the toothbrush?

AI Assistant

Yes, the child is holding a toothbrush that is green and yellow in color. Given the size and the color combination, it seems like a typical toothbrush designed for children. It's quite common for children's toothbrushes to be colorful and attractive to help make the process of learning to brush their teeth more enjoyable.

User

Does the image suggest anything about the baby's mood?

AI Assistant

Yes, based on the attributes present in the image, the baby seems to be comfortable and curious. They look serious while inspecting the toothbrush, which suggests they are deeply engaged in the activity. Although there's no definitive way to tell, it's reasonable to say that the baby appears content and intrigued by their surroundings.

User

Is there anything else of note in the photo?

AI Assistant

The focus of this picture is mostly on the baby and their interaction with the toothbrush. There's no additional information about the surrounding environment. However, the fact that the baby feels comfortable playing naked suggests that they are probably in a familiar and safe space, most likely their home.

Table 10: An example of a conversation generated from an image as a whole.



AI Assistant

User

Can you tell me more about the scene in this image?

Absolutely! The image shows an office that is quite a bit cluttered. There is a desk equipped with two computer monitors, all of which are displaying various data. There's also additional computer equipment scattered around, including a laptop, a keyboard and couple of mice. There is a presence of other electronic devices as well, such as a TV. Interestingly, it's not just an office space, as I also see a sink and a refrigerator, and kitchenware like a cup, which suggests this might be a home office or a small startup office. The workspace seems to be quite disordered or messy.

User Are the monitors up-to-date or old?

The monitors in the image appear to be of an older model. AI Assistant

User What can you tell me about the lighting for the workspace on the left?

AI Assistant The workspace on the left seems to be using a lamp for illumination. It's quite common in

home offices or personal workspaces to have such setup.

User Is there any music-related equipment on the desk?

AI Assistant From what I can observe, there might be a CD present on the tabletop, suggesting a

possible interest in music or use of software stored on CDs by the person working here.

User Would you describe this as an organized workspace?

AI Assistant Yes, based on the attributes present in the image, the baby seems to be comfortable and

> curious. They look serious while inspecting the toothbrush, which suggests they are deeply engaged in the activity. Although there's no definitive way to tell, it's reasonable to say

that the baby appears content and intrigued by their surroundings.

User Is there anything else of note in the photo?

AI Assistant Based on the scene in the image, this workspace does not appear to be organized. There

are various pieces of equipment strewn about haphazardly, which suggests that the area is fairly messy.

User Any idea what kind of work is being done in this office?

AI Assistant Given the presence of soldering equipment and multiple computers, it could be an office

> where hardware development or repair is done. This might include tasks like assembling or fixing computer parts, or working with other electronic components. However, without

more specific details in the image, it's difficult to say for certain.

User Can you identify any other items in the picture?

AI Assistant Sure, beyond the computer hardware, I can also see two chairs, indicating that there

might be space for another person to work or meet. There is a keyboard and two mouses, suggesting that at least two computer systems are in use. There's a laptop present as well, which adds to the versatility of the workspace. Additionally, there's a lamp offering light,

which can be particularly useful for detailed work like soldering.

Table 11: An example of a generated conversation with negative responses.



User | Can you tell me what the people in the picture are doing?

AI Assistant | The people in the picture, who seem to be a family, are gathered around a television. They

seem to be watching TV together in their living room.

User What time of year does this scene seem to be set in?

AI Assistant | Given that there is a lit Christmas tree in the room, it strongly suggests that this scene is

set during the holiday season, most probably around Christmas time.

User Are there any books in the picture?

AI Assistant | Yes, there are indeed two books in the picture.

User What's on top of the Christmas tree?

AI Assistant | The top of the Christmas tree is adorned with a bow. It's a common tradition to place a

decorative item on the top of a Christmas tree, such as a star, angel, or in this case, a bow.

User Are there any pets in the room?

AI Assistant | No, the description of the image doesn't mention any animals or pets being present in the

room.

User What are the kids looking at?

AI Assistant | The kids are looking out of a window. It's unclear what they're looking at specifically, as

that detail isn't provided in the image.

User Do you know what show they are watching on the TV?

AI Assistant | Unfortunately, the image doesn't provide specific information about what's being displayed

on the television. They could be watching any number of things, such as a holiday-themed

movie, a Christmas special of a television show, or even the news.

User Is the Christmas tree the main focus of the image?

AI Assistant | While the Christmas tree is a significant element in the picture, it's not the main focus.

The main focus appears to be the group of people, particularly the three kids looking out

of a window and the family gathered around the television.

User Are there any other significant objects in the picture?

AI Assistant Yes, besides the Christmas tree and the television, the image also contains two books and

a vase. However, it's not clear from the image how these objects relate to the people or the

overall scene.

User Are there any adults in the picture?

AI Assistant | From the information provided, it's not clear whether there are any adults in the picture.

It mentions three people, who could be adults, children, or a combination of both.

Table 12: An example of a generated conversation with negative responses.



User What are the women doing in the picture?

AI Assistant | The women in the picture are enjoying their time in a field with tall grass where they are

flying a kite that resembles a dragon.

User Can you describe the kite in more detail?

AI Assistant | The kite in the picture has a design that makes it look like a dragon. Interestingly, its

wings are reported to be pink. It sounds quite vibrant and playful.

User Are the women in the image friends?

AI Assistant | Based on the image, both women appear to be friendly and are enjoying their time together.

It's quite likely they are friends, though the image doesn't provide explicit confirmation of

their relationship.

User Does the field look like a public place?

AI Assistant | Yes, based on the image, it seems that the field is a public place. The women are dressed

casually which also suggests that this is a relaxed, informal setting.

User Do the women seem to be experts at flying kites?

AI Assistant | The image doesn't provide enough information to determine if they are experts at kite

flying. However, since they seem to be enjoying themselves, it's clear they know at least

the basics of how to fly a kite.

User Is there any sign of a crowd or other people in the image?

AI Assistant | No, the available information doesn't mention the presence of other people or a crowd. The

focus seems to be solely on the two women and their kite flying activity.

User Do you know what season it is based on the image?

AI Assistant | The image doesn't give specific information about the season, though the presence of

tall, dry grass might suggest it's late summer or early autumn. However, this is simply a

conjecture based on the given image.

User Are they in a park or a private property?

AI Assistant | The picture doesn't provide clear information about whether the field is part of a public

park or private property.

User What is the condition of the grass in the field?

AI Assistant | The grass in the field is quite tall and appears to be dry. It's probably in need of being cut,

based on the information given.

User Is there any wildlife in the picture?

AI Assistant | The image does not mention any wildlife. It primarily focuses on the two women and their

activities with the kite in the field.

Table 13: A generation conversation for regions where the image is marked.



User What is the person in the circle doing?

AI Assistant | The person appears to be sitting and holding something, perhaps a utensil or one of the

food items on the table.

User Can we tell what the person is holding?

AI Assistant | From the image, it's uncertain exactly what the person is holding. It might be a spoon or

knife.

User Can you tell me something about the brand mentioned in the image?

AI Assistant Yes, the brand Tim Hortons or Timbits is mentioned in the context of the image. Tim

Hortons is a famous coffee shop chain in Canada known for its coffee and doughnut holes called 'Timbits'. It seems that the box of doughnut holes on the table might be from this

brand.

User Is the person alone or are there other people in the picture?

AI Assistant | From the given image, it appears that there's only one person visible in the image. However,

without seeing the entire picture, it's hard to conclusively say if there are others present

but not visible within the frame.

User Do you think the person is about to eat the food?

AI Assistant | While it's difficult to definitively confirm without more context, the fact that the person is

sitting at the table with a variety of food items in front of them, and appears to be holding something, suggests that they might be about to eat the food. However, they could also be

in the process of setting the table or packing up leftovers.

User Can we tell who this person is?

AI Assistant | As an AI, I can't identify individuals unless they are publicly recognizable and their

information is part of my built-in knowledge. However, in this picture, the individual

appears to be just a regular person sitting and holding something.

User Are they eating healthy?

AI Assistant | The meal includes a sandwich and a soup, both of which have been described as healthy.

However, they also have donut balls which are typically high in sugar and fats. So, while parts of their meal are healthy, the overall meal could be considered a mix of healthy and


less healthy options.

User Is there any beverage visible in the picture?

AI Assistant No, there isn't any visible beverage in the picture. The image mostly showcases the food

on the table, such as the sandwich, soup, and donuts, but doesn't show any drinks.

Table 14: A generation conversation for regions where the image is marked.



User What is marked in the image?

AI Assistant | The marked word in the image is 'PROCTOR'.

User Could 'Proctor' denote the name of the baseball team?

AI Assistant | Yes, considering the background, 'Proctor' could indeed be the name of the baseball team

depicted in the photograph.

User Can you tell me more about the significance of 'Proctor' in relation to baseball?

AI Assistant | Unfortunately, I don't have any specific information about a baseball team named 'Proctor'.

It could be a school team, a local community team, or even a professional team from the past. The name could also possibly refer to a location or sponsor. Without additional

context, it's challenging to be certain.

User Are there any well-known baseball players in the photo?

AI Assistant | Based on the given description, it is not possible to determine if there are any well-known

players in this black-and-white photograph. The image features 14 individuals, presumably members of the 'Proctor' team, but without clear identification or further context, it's

impossible to specify if any of them are famous.

User Are all the people in the picture players?

AI Assistant | No, not everyone in the picture is a player. They may be coaches or team staff rather than

players.

User Is there any indication in the picture of the era or time period this game was played in?

AI Assistant | The fact that the photograph is in black and white suggests that it could be quite old,

possibly from the early 20th century. However, without more context or specific details,

it's hard to pinpoint an exact era.

User Are there any spectators or fans visible in the picture?

AI Assistant | No, there are no spectators or fans visible in the picture. The image focuses on the baseball

team named 'PROCTOR'.

Table 15: Correlation coefficient data. The values in the table are correlation coefficients and p-values, respectively. Where ***, **, * represent

_	Overall	$^{ m SC}$	II	IL	IA	IC	$_{ m SR}$	IIR	VR	$_{ m TR}$
MD	MD 0.952(0.048**)	0.891(0.109)	0.705(0.295)	0.946(0.054*)	0.852(0.148)	0.929(0.071*)	0.328(0.672)	0.821(0.179)	0.989(0.011**)	0.999(0.001***)
TD	0.932(0.068*)	0.842(0.158)	0.631(0.369)	0.885(0.115)	0.741(0.259)	0.874(0.126)	0.195(0.805)	0.707(0.293)	0.931(0.069*)	0.972(0.028**)
А	0.986(0.014**)	0.937(0.063*)	0.778(0.222)	0.965(0.035**)	0.867(0.133)	0.959(0.041**)	0.402(0.598)	0.728(0.272)	0.971(0.029**)	0.991(0.009***)
RD		0.726(0.274)	0.6(0.400)	0.823(0.177)	0.859(0.141)	0.785(0.215)	0.438(0.562)	0.971(0.029**)	0.893(0.107)	0.827(0.173)
0C	0.983(0.017**)	0.959(0.041**)	0.863(0.137)	0.937(0.063*)	0.838(0.162)	0.951(0.049**)	0.512(0.488)	0.513(0.487)	0.875(0.125)	0.91(0.090*)
C	0.864(0.136)	0.886(0.114)	0.893(0.107)	0.802(0.198)	0.731(0.269)	0.839(0.161)	0.639(0.361)	0.194(0.806)	0.656(0.344)	$0.69\dot{6}(0.304)$
Bal	0.377(0.623)	0.301(0.699)	0.25(0.750)	0.205(0.795)	0.009(0.991)	0.249(0.751)	-0.065(0.935)	-0.342(0.658)	0.116(0.884)	0.24(0.760)