

About the quantum-kinetic derivation of boundary conditions for quasiparticle Boltzmann equations at interfaces

F. X. Bronold and F. Willert

Institut für Physik, Universität Greifswald, 17489 Greifswald, Germany

Quite a many electron transport problems in condensed matter physics are analyzed with a quasiparticle Boltzmann equation. For sufficiently slowly varying weak external potentials it can be derived from the basic equations of quantum kinetics, provided quasiparticles can be defined and lead to a pole in the quantum-mechanical propagators. The derivation breaks down, however, in the vicinity of an interface which constitutes an abrupt strong perturbation of the system. In this contribution we discuss in a tutorial manner a particular technique to systematically derive, for a planar, nonideal interface, matching conditions for the quasi-particle Boltzmann equation. The technique is based on pseudizing the transport problem by two auxiliary interface-free systems and matching Green functions at the interface. Provided quasiparticles exist in the auxiliary systems, the framework can be put onto the semiclassical level and the desired boundary conditions result. For ideal interfaces, the conditions can be guessed from flux conservation, but for complex interfaces this is no longer the case. The technique presented in this work is geared towards such interfaces.

I. INTRODUCTION

A cornerstone of nonequilibrium statistical mechanics is the Boltzmann equation. Applying to situations where the motion of the constituents of a many-body system can be split into free flights and randomly occurring scattering events, it provides the spatio-temporal evolution of the constituents' distribution function¹. Although rigorously valid only for classical dilute gases with short range interactions², with the proper modifications and interpretations the Boltzmann equation can be also applied to classical ionized gases with long range interactions³ as well as to the various microscopic degrees of freedom of condensed matter⁴.

In the realm of transport processes in condensed matter, the Boltzmann equation can be rigorously derived from quantum kinetics⁵⁻⁹ for electrons in metals at sufficiently low temperature where the electronic quasiparticles behave approximately like a weakly interacting dilute gas (see also the review by Rammer and Smith¹⁰). Originally performed by Landau¹¹, who also coined the name Fermi liquid for this type of electron system, the mapping of a degenerate interacting electron gas to a weakly interacting gas of quasiparticles can be systematically put in place within the quasiclassical theory of Fermi liquids^{12,13}. The transport properties of normal as well as superfluid Fermi liquids turn out to be very well described by Boltzmann-type equations. For semiconductors and dielectrics the situation is different, since the transport properties of interest are caused by nondegenerate conduction band electrons for which a quasiparticle description cannot be as rigorously derived as for metals. Still, under some assumptions, the Boltzmann equation applies^{14,15}, justifying its wide use also for this class of materials^{16,17}. In fact, it is the basis for the kinetic modeling of the miniaturized electronic semiconductor devices^{18,19} on which modern technology heavily relies.

Besides the presence of sufficiently long-lived quasiparticles, the second necessary condition for the quantum kinetic derivation of an electron Boltzmann equation is a sufficiently slowly varying external potential. In the vicinity of an interface, however, as it occurs at electronic contacts between different materials or at the solid walls confining an ionized gas, this condition breaks down. Hence, additional considerations are necessary to obtain for interface electron transport problems a Boltzmann equation from the fundamental quantum kinetic description. Not surprisingly, it turns out that the Boltzmann equation has to be augmented by a boundary (or matching) condition at the interface. For superconducting metal contacts the boundary condition has been derived some time ago within the framework of the quasiclassical theory²⁰⁻²² and ever since it has been applied in various forms²³⁻²⁷. The boundary conditions for normal metal contacts arise as limiting cases, but they can be also obtained less rigorously from the single electron Schrödinger equation and an heuristic construction of the distribution function via the single electron density matrix^{28,29}. For planar, ideal contacts, where the electron's lateral momentum is conserved, the matching conditions can be moreover intuitively guessed from flux conservation³⁰. In our work³¹ concerning electron transport across a semiconductor-plasma interface, as it occurs, for instance, in semiconductor-based microdischarges³², we also employed this reasoning.

The aim of the present work is to derive from quantum kinetics the boundary conditions we used before and to extend them to nonideal interfaces. Having semiconductor-plasma interfaces in mind, we focus on nondegenerate electrons propagating across a planar interface containing surface roughness and/or surface defects. Instead of heuristically constructing the single electron density matrix, and deducing from it the matching conditions, we employ the method Kieselmann²¹ developed for and applied with coworkers^{23,24} to superconducting metal contacts in thermal equilibrium. It is based on pseudizing the interface problem by two auxiliary interface-free systems and matching propagators at the interface with the help of surface Green functions³³. In contrast to Kieselmann²¹, who pseudized the Eilenberger equation in Nambu space³⁴, we pseudize the matrix Dyson equation for the Keldysh propagator required for the description of electron transport across the interface. Within the constraints under which Boltzmann equations for the auxiliary systems can be derived quantum-kinetically, the pseudization approach can be put onto the semiclassical level resulting in boundary conditions for the halfspace's electron distribution functions. Although the conditions we end up with have been obtained before²⁹, the pseudization approach is more general. Being based on manybody Green functions, the renormalization of quasiparticles due to interaction processes may be systematically incorporated. Besides its initial field of application, superconducting metal contacts²⁰⁻²⁷, and the semiconductor-plasma interface we are looking at, the pseudization approach works also for metallic³⁵⁻³⁷ as well as semiconducting³⁸ magnetic interfaces and may thus be also of interest to spintronic applications.

In the next section we present the derivation of the matching conditions using Kieselmann's²¹ approach. From the conditions he obtains for superconducting proximity contacts, the conditions we are looking for cannot be read off. It is thus appropriate to provide a selfcontained derivation, although some of the details can be also found in Kieselmann's thesis²¹. A concluding section puts our derivation into perspective and indicates routes of further studies.

II. FORMALISM

In this section we derive the matching conditions for electron transport across the nonideal interface depicted in Fig. 1 using the approach developed by Kieselmann²¹. Gearing towards a description of semiconductor-metal or semiconductor-plasma interfaces, where electrons are typically nondegenerate, we cannot rely on the presence of a Fermi surface. The derivation of the matching conditions is thus subject to the same limitations as the derivation of the Boltzmann equation for nondegenerate

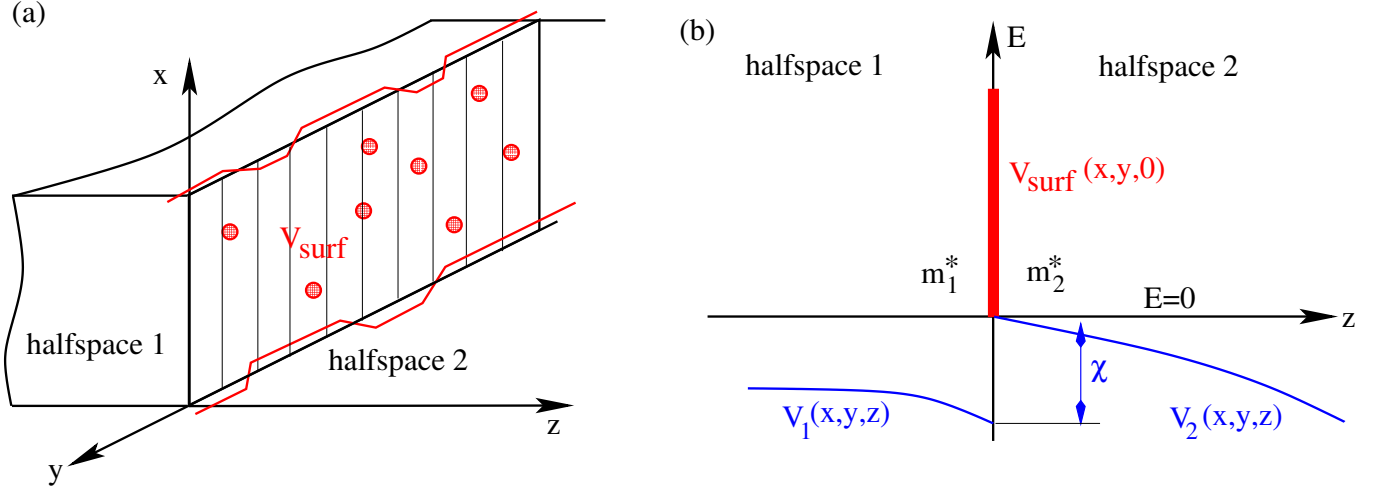


Figure 1. (a) Illustration of a nonideal interface between a halfspace 1 and a halfspace 2. Roughness and defects at the interface give rise to a random potential $V_{\text{surf}}(x, y, 0)$ located at $z = 0$, which is assumed to be also the plane where the effective electron mass $m^*(z) = m_1^* \Theta(-z) + m_2^* \Theta(z)$ and the external potential energy $V_{\text{ext}}(x, y, z) = V_1(x, y, z) \Theta(-z) + V_2(x, y, z) \Theta(z)$ change abruptly. (b) The net profile of the potential energy seen by electrons crossing an unbiased semiconductor-plasma interface. In addition to the surface potential V_{surf} , into which the nonideality of the interface is encoded, a potential step occurs at $z = 0$ due to the electron affinity χ of the semiconductor. The variations away from $z = 0$ are due to the electric field arising from charge separation across the interface. The purpose of this work is to derive, starting from quantum kinetic equations, conditions for matching electron distribution functions at $z = 0$, as it is required for modeling interface electron transport by semiclassical Boltzmann equations.

electrons in semiconductors itself.

A. Dyson equation for the Keldysh matrix propagator

We start with the Keldysh matrix propagator. In the notation of Rammer and Smith¹⁰, which we use throughout this work, it reads in terms of the retarded (R), advanced (A), and Keldysh (K) components,

$$\underline{G}(1, 1') = \begin{pmatrix} G^R(1, 1') & G^K(1, 1') \\ 0 & G^A(1, 1') \end{pmatrix} \quad (1)$$

with $1 = (\vec{r}_1, t_1)$ and $1' = (\vec{r}_1', t_1')$. Defining the selfenergy

$$\underline{\Sigma}(1, 1') = \begin{pmatrix} \Sigma^R(1, 1') & \Sigma^K(1, 1') \\ 0 & \Sigma^A(1, 1') \end{pmatrix} \quad (2)$$

and the \otimes product,

$$(\underline{A} \otimes \underline{B})(1, 1') = \int d2 \underline{A}(1, 2) \underline{B}(2, 1'), \quad (3)$$

the Dyson equation for the matrix propagator can be written in the form

$$[\underline{G}_0^{-1} - \underline{\Sigma}] \otimes \underline{G} = \underline{E}, \quad (4)$$

where $\underline{E} = \delta(1 - 1') \underline{1}$ and $(\hbar = 1)$

$$\underline{G}_0^{-1}(1, 1') = \left[i \frac{\partial}{\partial t_1} + \frac{1}{2} \nabla_1 \frac{1}{m^*(1)} \nabla_1 - V_{\text{ext}}(1) - V_{\text{surf}}(1) \right] \underline{1} \delta(1 - 1') \quad (5)$$

with $m^*(1) = m_1^* \Theta(-z_1) + m_2^* \Theta(z_1)$, $V_{\text{ext}}(1) = V_1(1) \Theta(-z_1) + V_2(1) \Theta(z_1)$, and

$$V_{\text{surf}}(1) = \int d^2 r_{\parallel} \left[V_{s1}(\vec{r}_{\parallel}, t_1) \delta(\vec{r}_1 - \vec{r}_{s1}) + V_{s2}(\vec{r}_{\parallel}, t_1) \delta(\vec{r}_1 - \vec{r}_{s2}) \right] \quad (6)$$

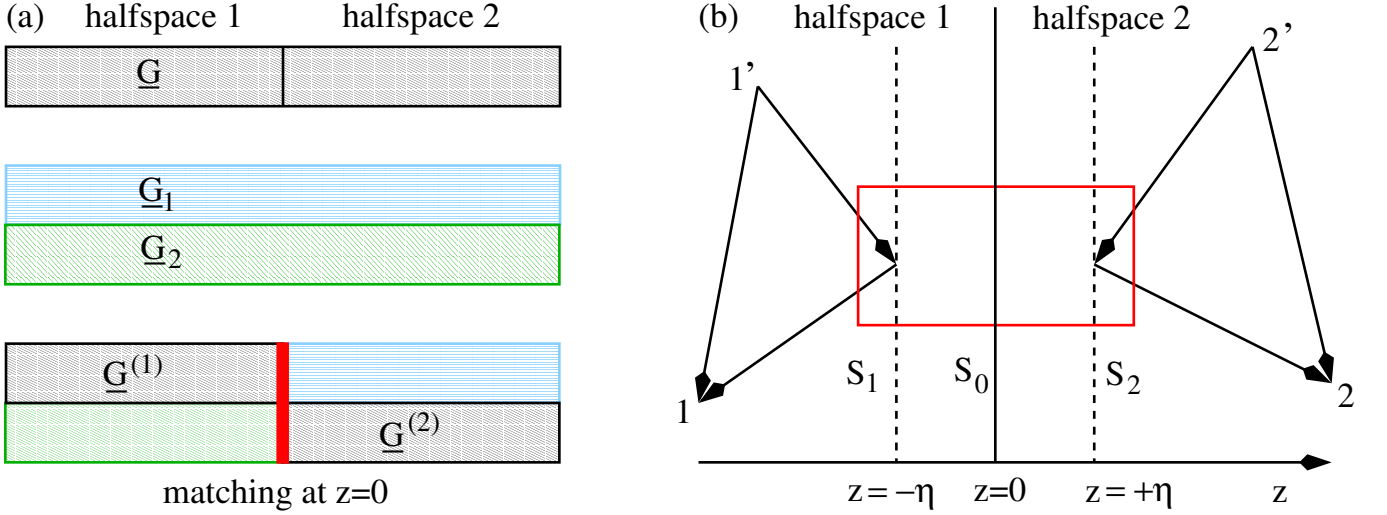


Figure 2. (a) Quintessence of the pseudization approach. The physical system, whose Green function \underline{G} has to be determined, consists of two halfspaces, separated by an interface, and each with its own material parameters and potential energies, as shown in the first row. Instead of calculating \underline{G} directly, one considers initially two auxiliary, interface-free systems obtained by continuing the left and right side of the original system, respectively, to the other side of the interface, as depicted in the second row. With the auxiliary Green functions \underline{G}_1 and \underline{G}_2 , a condition, shown in red in the third row, can be constructed, which connects the Green functions $\underline{G}^{(1)}$ and $\underline{G}^{(2)}$ applicable to the two sides of the original problem. Due to the flexibility of the continuation process, things can be arranged such that after matching \underline{G}_k drops out and only $\underline{G}^{(k)}$ remains ($k = 1, 2$). Put onto the semiclassical level, matching conditions for the electron distribution functions emerge from this approach. (b) The two possibilities within a halfspace an electron has to propagate between two points. Besides the direct path there is also a path involving a point at the interface. To construct matching conditions for the distribution functions, two auxiliary planes S_1 and S_2 , shifted infinitesimally to the left and the right of S_0 , the plane where the abrupt changes of the material parameters occur, are required. The matching condition takes care of the processes occurring within the red box and in effect eliminates the direct propagation of an electron between the two halfspaces.

with $\vec{r}_{s_1} = (\vec{r}_{\parallel}, -\eta)$ and $\vec{r}_{s_2} = (\vec{r}_{\parallel}, \eta)$, where η is infinitesimally small. Following Kieselmann²¹, the interface potentials V_{s_k} are infinitesimally off $z = 0$, the geometrical position of the interface, defined by the abrupt changes of the material parameters (see Fig. 1). The shifts are required for the construction of definite matching conditions for the distribution functions. At the end of the construction η is set to zero leading to an interface potential characterized by a strength $V_s = V_{s_1} + V_{s_2}$.

Due to the continuity of the electron wave function, the propagator defined in (1) is continuous across the interface if one stays on the atomic scale. The distribution function, however, which is an object applicable to the larger semiclassical scale, suffers a jump. It is our aim to calculate this jump, starting from the equations on the atomic scale given in this section.

B. Pseudizing the interface transport problem

A Boltzmann equation for the electron distribution function can be derived rigorously from (4) for weakly interacting electrons in a slowly varying external field. The latter condition is obviously not fulfilled in the presence of an interface, where material properties and potentials change on an atomic scale. Hence, the standard tool of deriving a Boltzmann equation from quantum kinetics, the gradient expansion, cannot be applied. It is however possible to cast the problem in a manner enabling the gradient expansion despite the rapid variation of the system parameters in the vicinity of the interface.

The idea we describe in this work is based on pseudizing the interface by defining two auxiliary interface-free systems. Originally, the method arose in the context of electronic structure calculations³³ but Kieselmann^{21,24} and his coworkers²³ applied it to the Eilenberger equation³⁴ for Matsubara Green functions in Nambu space to study proximity effects at superconducting metal-metal contacts. We adopt this approach to deduce from (4) the matching conditions for the electron distribution function at a planar nonideal interface. The quintessence of the approach is illustrated in Fig. 2.

To obtain the two auxiliary systems, we continue the halfspace systems throughout the whole space, as shown in Fig. 2a. Denoting the propagators for the two auxiliary systems by \underline{G}_1 and \underline{G}_2 , satisfying

$$[\underline{G}_{0,k}^{-1} - \underline{\Sigma}_k] \otimes \underline{G}_k = \underline{E}, \quad (7)$$

where $\underline{\Sigma}_k$ is the selfenergy of the interface-free system $k = 1, 2$ and

$$G_{0,k}^{-1}(1, 1') = \left[i \frac{\partial}{\partial t_1} + \frac{1}{2m_k^*} \Delta - V_k(1) \right] \underline{1} \delta(1 - 1'), \quad (8)$$

we can make the Ansatz

$$\underline{G} = \underline{G}^{(1)} \Theta(-z) + \underline{G}^{(2)} \Theta(z) \quad (9)$$

with

$$\underline{G}^{(k)} = \underline{G}_k + \underline{G}_k \otimes \underline{T}_k \otimes \underline{G}_k \quad (10)$$

and an interface T-matrix \underline{T}_k to be determined from the atomic scale Dyson equations (4) and (7). The two terms on the right hand side of the last equation reflect the two possibilities, shown in Fig. 2b, an electron has within a halfspace to reach two of its points.

Since the auxiliary propagators \underline{G}_k apply to interface-free systems, they can be connected to electron distribution functions in the standard manner and under the standard restrictions concerning the existence of quasiparticles and the spatio-temporal variation of the potentials⁷. The abrupt changes are confined to the interface T-matrix. Following standard procedure in the notation of Rammer and Smith¹⁰, we hence apply the left-right trick, that is, we multiply (10) from the left with \underline{G}_k^{-1} and subtract from it (10) after it was multiplied from the right with \underline{G}_k^{-1} . With (7), the result is

$$[\underline{G}_{k,0}^{-1} - \underline{\Sigma}_k, \underline{G}^{(k)}]_{\otimes} = [\underline{T}_k, \underline{G}_k]_{\otimes}. \quad (11)$$

Utilizing the slow spatio-temporal variation of \underline{G}_k and $\underline{\Sigma}_k$, a first-order gradient expansion¹⁰ applies to (11) yielding for the Keldysh component,

$$\begin{aligned} [G_{k,0}^{-1} - \text{Re}\Sigma_k, G^{(k)K}]_p - [\Sigma_k^K, \text{Re}G^{(k)}]_p - \Sigma_k^K A^{(k)} + \Gamma_k G^{(k)K} &= \frac{1}{2} [T_k^R + T_k^A, G_k^K]_p \\ &+ \frac{1}{2} [T_k^K, G_k^R + G_k^A]_p + T_k^K A_k - i(T_k^R - T_k^A) G_k^K, \end{aligned} \quad (12)$$

and for the difference of the diagonal components,

$$[G_{k,0}^{-1} - \text{Re}\Sigma_k, A^{(k)}]_p - [\Gamma_k, \text{Re}G^{(k)}]_p = \frac{1}{2} [T_k^R + T_k^A, A_k]_p - i[T_k^R - T_k^A, \text{Re}G_k]_p, \quad (13)$$

where we introduced, in accordance with standard procedure¹⁰, the spectral function,

$$A^{(k)} = i(G^{(k)R} - G^{(k)A}), \quad (14)$$

and the combinations

$$\Gamma_k = i(\Sigma_k^R - \Sigma_k^A), \quad \text{Re}\Sigma_k = \frac{1}{2}(\Sigma_k^R + \Sigma_k^A), \quad (15)$$

$$\text{Re}G^{(k)} = \frac{1}{2}(G^{(k)R} + G^{(k)A}), \quad \text{Re}G_k = \frac{1}{2}(G_k^R + G_k^A). \quad (16)$$

The functions entering (12) and (13) are the Fourier transforms of the original functions with respect to the difference variables, $t = t_1 - t'_1$ and $\vec{r} = \vec{r}_1 - \vec{r}'_1$, that is, they are all of the form

$$F(\vec{R}, T, \vec{p}, E) = \int d^3r \int dt \exp[iEt - i\vec{p} \cdot \vec{r}] F(\vec{R} + \vec{r}/2, T + t/2, \vec{R} - \vec{r}/2, T - t/2), \quad (17)$$

where $\vec{R} = (\vec{r}_1 + \vec{r}'_1)/2$ and $T = (t_1 + t'_1)/2$ are sum variables. The Poisson bracket reads

$$[A, B]_p = \frac{\partial A}{\partial E} \frac{\partial B}{\partial T} - \frac{\partial A}{\partial T} \frac{\partial B}{\partial E} + (\nabla_R A) \cdot (\nabla_p B) - (\nabla_p A) \cdot (\nabla_R B), \quad (18)$$

where the subscripts of the Nabla operator indicates whether it affects the vector \vec{R} or the vector \vec{p} .

Since our goal is to derive the matching conditions for the distribution functions, which do not contain derivatives, at least in the form arising from the single electron Schrödinger equation²⁸, we drop the Poisson brackets involving the interface T-matrix. Equation (13) for the spectral function has then the canonical form studied by Kadanoff and Baym⁷. Its solution is given by

$$\begin{aligned} A^{(k)}(\vec{R}, T, \vec{p}, E) &= \frac{\Gamma_k(\vec{R}, T, \vec{p}, E)}{[E - \frac{\vec{p}^2}{2m_k^*} - V_k(\vec{R}, T, \vec{p}, E) - \text{Re}\Sigma_k(\vec{R}, T, \vec{p}, E)]^2 + [\frac{\Gamma_k(\vec{R}, T, \vec{p}, E)}{2}]^2} \\ &= A_k(\vec{R}, T, \vec{p}, E). \end{aligned} \quad (19)$$

Hence, only the spectral functions of the auxiliary systems are required. The equation for the Keldysh component, which eventually becomes the Boltzmann equation, reads, after ignoring Poisson brackets containing the interface T-matrix,

$$[G_{k,0}^{-1} - \text{Re}\Sigma_k, G^{(k)K}]_p - [\Sigma_k^K, \text{Re}G^{(k)}]_p - \Sigma_k^K A^{(k)} + \Gamma_k G^{(k)K} = T_k^K A_k - i(T_k^R - T_k^A)G_k^K. \quad (20)$$

Up to this point it was not necessary to specify the properties of the interface-free systems. However, to proceed we now have to assume that the propagators \underline{G}_k have a quasiparticle pole. Only then is it possible to derive from (20) a Boltzmann-type kinetic equation for the electron distribution function. The range of validity of the distribution function's matching conditions is thus the one of the Boltzmann equation itself.

For metals, for instance, where quasiparticles are well defined in the vicinity of the Fermi surface, the derivation of the matching condition can be pushed through rather rigorously as long as the thermal energy and the excitation energies are much smaller than the Fermi energy and the external potential varies on a scale much larger than the inverse of the Fermi wave number. The result is a matching condition for the ξ -integrated propagator. We are however interested in interfaces where at least one side is semiconducting. The derivation of the matching conditions can thus not be based on the presence of a Fermi scale. Instead it rests on the same ad hoc approximations as the derivation of the Boltzmann equation for a homogeneous semiconductor. As for the Boltzmann equation itself, which is successfully used for the modeling of electron transport in semiconductors, although it cannot be rigorously justified from a quantum kinetic point of view, the matching conditions we obtain may have a wider range of validity than the derivation suggests.

To avoid a discussion of the selfenergies Σ_k , which affects the analytical structure of the matrix propagator, we proceed by considering the simplest situation: a weakly interacting electron gas in a sufficiently slowly varying external field (besides the discontinuities at the interface). Hence, the spectral function (19) becomes

$$A_k(\vec{R}, T, \vec{p}, E) = 2\pi\delta\left(E - \frac{\vec{p}^2}{2m_k^*} - V_k(\vec{R}, T)\right), \quad (21)$$

which together with

$$G^{(k)K}(\vec{R}, T, \vec{p}, E) = -iA_k(\vec{R}, T, \vec{p}, E)h^{(k)}(\vec{R}, T, \vec{p}) \quad (22)$$

leads to

$$h^{(k)}(\vec{R}, T, \vec{p}) = i \int \frac{dE}{2\pi} G^{(k)K}(\vec{R}, T, \vec{p}, E) \quad (23)$$

and a similar equation for G_k^K . Retarded and advanced Green functions, G_k^R and G_k^A , required for the calculation of the interface T-matrix, follow straight from (14) using (21), resulting in

$$G_k^R(\vec{R}, T, \vec{p}, E) = [G_k^A(\vec{R}, T, \vec{p}, E)]^* = \left(E + i\eta - \frac{\vec{p}^2}{2m_k^*} - V_k(\vec{R}, T)\right)^{-1}. \quad (24)$$

To be consistent with the spectral function (21), the Poisson brackets on the left hand side of (20), affecting $\text{Re}G^{(k)}$ and $\text{Re}\Sigma_k$, will be also ignored. Applying then $i \int dE/(2\pi)$ on both sides of the emerging equation yields

$$\left[\frac{\partial}{\partial T} + \frac{\vec{p}}{m_k^*} \cdot \nabla_R - \nabla_R V_k(\vec{R}, T) \cdot \nabla_p\right] h^{(k)}(\vec{R}, T, \vec{p}) - C_k(\vec{R}, T, \vec{p}) = \delta(Z)U_k(\vec{R}, T, \vec{p}), \quad (25)$$

with the collision integral

$$C_k(\vec{R}, T, \vec{p}) = i\Sigma_k^K(\vec{R}, T, \vec{p}, \vec{E}_k) - \Gamma_k(\vec{R}, T, \vec{p}, \vec{E}_k)h^{(k)}(\vec{R}, T, \vec{p}) \quad (26)$$

and the inhomogeneity on the right hand side

$$U_k(\vec{R}, T, \vec{p}) = i\tau_k^K(\vec{R}_{||}, T, \vec{p}_{||}, \vec{E}_k) - i[\tau_k^R(\vec{R}_{||}, T, \vec{p}_{||}, \vec{E}_k) - \tau_k^A(\vec{R}_{||}, T, \vec{p}_{||}, \vec{E}_k)]h_k(\vec{R}, T, \vec{p}), \quad (27)$$

where $\vec{E}_k = \vec{E}_k(\vec{R}, T, \vec{p}) = \vec{p}^2/2m_k^* + V_k(\vec{R}, T)$, $\vec{R}_{||} = (X, Y)$, and $\vec{p}_{||} = (p_x, p_y)$. Using (21) also for the internal propagators of the selfenergies making up the collision integral leads to an equation for the function $h^{(k)}$ in terms of the function h_k .

The components of the function $\underline{\tau}_k$, making up the inhomogeneity U_k of the Boltzmann equation (25), are the projections of the components of the function \underline{T}_k onto the interface plane S_k . Using summation convention, we write

$$\underline{\tau}_k(\vec{r}, t, \vec{r}'t') = \delta(\vec{r} - \vec{r}_{s_k})\delta(t - t_{s_k})\underline{\tau}_k(\vec{r}_{s_k}, t_{s_k}, \vec{r}'_{s_k}, t'_{s_k})\delta(\vec{r}'_{s_k} - \vec{r}')\delta(t'_{s_k} - t'), \quad (28)$$

which yields by applying the transformation (17)

$$\underline{T}_k(\vec{R}, T, \vec{p}, E) = \delta(Z)\underline{\tau}_k(\vec{R}_{||}, T, \vec{p}_{||}, E) \quad (29)$$

with

$$\underline{\tau}_k(\vec{R}_{||}, T, \vec{p}_{||}, E) = \int d^2r_{||} \int dt \exp[iEt - i\vec{p}_{||} \cdot \vec{r}_{||}] \underline{\tau}_k(\vec{R}_{||} + \vec{r}_{||}/2, T + t/2, \vec{R}_{||} - \vec{r}_{||}/2, T - t/2). \quad (30)$$

Thus, the matching conditions for the functions $h^{(k)}$, and hence for the distribution functions $f^{(k)}$, which are closely related to it, as we will see below, are hidden in the inhomogeneity U_k , which in turn depends on the interface T-matrix $\underline{\tau}_k$. The latter is the central object of the pseudization approach and will be calculated in the next section.

C. Calculation of the function $\underline{\tau}_k(\vec{R}_{||}, T, \vec{p}_{||}, E)$

We now adopt Kieselmann's strategy²¹ to calculate the surface projection of the interface T-matrix to the situation we are interested in. Initially, the calculation stays on the atomic scale, at the end however, the result will be put onto the semiclassical scale by a first order gradient expansion.

Projecting (10) onto the plane S_k yields, after multiplying from the left and the right with the inverse $\underline{\mathcal{G}}_k^{-1}$ of the surface projection of the propagator of the interface-free system,

$$\underline{\mathcal{G}}_k(\vec{r}_{||}, t, \vec{r}'_{||}, t') = \underline{\mathcal{G}}_k(\vec{r}_{s_k}, t, \vec{r}'_{s_k}, t'), \quad (31)$$

the useful equation

$$\begin{aligned} \underline{\tau}_k(\vec{r}_{||}, t, \vec{r}'_{||}, t') &= \underline{\mathcal{G}}_k^{-1}(\vec{r}_{||}, t, \vec{r}''_{||}, t'') \\ &\circ \left[\underline{\mathcal{G}}^{(k)}(\vec{r}''_{||}, t'', \vec{r}'''_{||}, t''') - \underline{\mathcal{G}}_k(\vec{r}''_{||}, t'', \vec{r}'''_{||}, t''') \right] \circ \underline{\mathcal{G}}_k^{-1}(\vec{r}'''_{||}, t''', \vec{r}'_{||}, t'), \end{aligned} \quad (32)$$

where \circ is the \otimes product for the lateral spatial coordinates and times only. The interface T-matrix can thus be determined from the surface projections of the propagators of the two interface-free auxiliary systems, provided an expression for the surface projection

$$\underline{\mathcal{G}}^{(k)}(\vec{r}_{||}, t, \vec{r}'_{||}, t') = \underline{\mathcal{G}}^{(k)}(\vec{r}_{s_k}, t, \vec{r}'_{s_k}, t') \quad (33)$$

can be also worked out.

As for the selfenergy $\underline{\Sigma}_k$, we compute $\underline{\mathcal{G}}^{(k)}$ and thus the interface T-matrix $\underline{\tau}_k$ with the spectral function (21). Hence, the starting point of the calculation are the Dyson equations (4) and (7) without the selfenergies. Writing Eq. (7) in the conjugated form, the two equations we start from read

$$\underline{\mathcal{G}}_0^{-1} \otimes \underline{\mathcal{G}}^{(k)} = \underline{\mathcal{E}}, \quad (34)$$

$$\underline{\mathcal{G}}_k \otimes \overleftarrow{\underline{\mathcal{G}}_{0,k}^{-1}} = \underline{\mathcal{E}}, \quad (35)$$

where the overleftarrow in the second equation indicates that the differential operators inside $\underline{\mathcal{G}}_{0,k}^{-1}$ act to the left. Multiplying now Eq. (34) from the left with $\underline{\mathcal{G}}_k$ and subtracting from it Eq. (35), premultiplied from the right with $\underline{\mathcal{G}}^{(k)}$, yields after integrations over the halfspace R_k and the time axis the following equation²¹

$$\begin{aligned} \underline{\mathcal{G}}_k(\vec{r}', t', \vec{r}'', t'') - \underline{\mathcal{G}}^{(k)}(\vec{r}', t', \vec{r}'', t'') &= \int_{R_k} d^3r \int dt \underline{\mathcal{G}}_k(\vec{r}', t', \vec{r}, t) \\ &\times \left[\frac{1}{2} \nabla_r \frac{1}{m_k^*} \nabla_r - V_{\text{surf}}(\vec{r}, t) - \frac{1}{2m_k^*} \overleftarrow{\Delta}_r \right] \underline{\mathcal{G}}^{(k)}(\vec{r}, t, \vec{r}'', t''). \end{aligned} \quad (36)$$

The term involving the time derivative dropped out after a partial integration because the time dependence of the components of the matrix propagator eliminates the boundary term of the time integration.

Setting, following Kieselmann²¹, $\vec{r}' = \vec{r}'_{s_k}$ and $\vec{r}'' = \vec{r}''_{s_k}$, produces, after applying the second Green theorem, an equation connecting the surface projections $\underline{\mathcal{G}}_k$ of the interface-free systems with the surface projections $\underline{\mathcal{G}}^{(k)}$ of the interface-carrying system. Defining

$$\underline{\mathcal{E}}(1, 1') = \delta(\vec{r}_{\parallel} - \vec{r}'_{\parallel})\delta(t - t') \underline{1}, \quad (37)$$

$${}'\underline{\mathcal{G}}^{(k)} = \frac{1}{2m_k^*} \frac{\partial}{\partial z} \underline{\mathcal{G}}^{(k)}(\vec{r}_{s_k}, t, \vec{r}''_{s_k}, t''), \quad (38)$$

$$\underline{\mathcal{G}}'_k = \frac{1}{2m_k^*} \frac{\partial}{\partial z} \underline{\mathcal{G}}_k(\vec{r}''_{s_k}, t'', \vec{r}_{s_k}, t), \quad (39)$$

where in the last two definitions the position of the prime indicates whether the derivative is taken with respect to the first or second spatial variable, the desired relation reads

$$\left[\underline{\mathcal{G}}_k^{-1} \circ \left(\underline{\mathcal{E}} + (-1)^k \underline{\mathcal{G}}'_k \right) - V_{s_k} \right] \circ \underline{\mathcal{G}}^{(k)} = \underline{\mathcal{E}} + {}'\underline{\mathcal{G}}^{(k)}(-1)^k. \quad (40)$$

Performing finally the limit $\eta \rightarrow 0$ and using the matching conditions for the surface projections onto S_0 ,

$${}^{(+)}\underline{\mathcal{G}}'_k - {}^{(-)}\underline{\mathcal{G}}'_k = -\underline{\mathcal{E}}, \quad (41)$$

$${}'\underline{\mathcal{G}}^{(2)(+)} - {}'\underline{\mathcal{G}}^{(1)(-)} = -\underline{\mathcal{E}}, \quad (42)$$

$$\underline{\mathcal{G}}^{(1)} = \underline{\mathcal{G}}^{(2)} = \underline{\mathcal{G}}, \quad (43)$$

where the superscripts $(-)$ and $(+)$ indicate whether in the limit $\eta \rightarrow 0$ the plane S_0 is approached from the left or the right, and summing up (40) for $k = 1$ and $k = 2$ yields

$$\left[\underline{\mathcal{G}}_2^{-1} \circ {}^{(-)}\underline{\mathcal{G}}'_2 - \underline{\mathcal{G}}_1^{-1} \circ {}^{(+)}\underline{\mathcal{G}}'_1 - V_s \right] \circ \underline{\mathcal{G}} = \underline{\mathcal{E}}, \quad (44)$$

where we set $V_s = V_{s_1} + V_{s_2}$. Since all functions appearing in the bracket on the left hand side of the above equation are known, inverting the bracket yields the surface projection $\underline{\mathcal{G}}$ required for the calculation of $\underline{\mathcal{T}}_k$.

The matching conditions (41)–(43) can be obtained from the interaction-free Dyson equations for $\underline{\mathcal{G}}_k$ and $\underline{\mathcal{G}}$ following the strategy developed by Kieselmann²¹. Since the conditions are rather important we give the details. In order to derive (42) one integrates $\underline{\mathcal{G}}_0^{-1} \otimes \underline{\mathcal{G}} = \underline{\mathcal{E}}$ along z from S_1 to S_0 choosing, respectively, the starting and end point of the z -integration infinitesimally smaller than z_{s_1} and z_{s_0} while setting the second spatial variable to \vec{r}'_{s_k} . The result is (suppressing the time variables)

$$\frac{1}{2m_1^*} \frac{\partial}{\partial z} \underline{\mathcal{G}}(\vec{r}_{s_0}^{0-}, \vec{r}'_{s_k}) - \frac{1}{2m_1^*} \frac{\partial}{\partial z} \underline{\mathcal{G}}(\vec{r}_{s_1}^{0-}, \vec{r}'_{s_k}) = \delta(\vec{r}_{\parallel} - \vec{r}'_{\parallel})\delta(t - t') \underline{1}_{\delta_{1k}} + V_{s_1} \underline{\mathcal{G}}(\vec{r}_{s_1}, \vec{r}'_{s_k}), \quad (45)$$

where the superscript of the vector \vec{r}_{s_k} indicates the infinitesimal shift of the z -component of the vector with respect to the position of the plane S_k . Integrating, on the other hand, the Dyson equation across $z = 0$ without crossing S_1 and S_2 gives after projection onto S_0

$$\frac{1}{2m_1^*} \frac{\partial}{\partial z} \underline{\mathcal{G}}(\vec{r}_{s_0}^{0-}, \vec{r}'_{s_k}) = \frac{1}{2m_2^*} \frac{\partial}{\partial z} \underline{\mathcal{G}}(\vec{r}_{s_0}^{0+}, \vec{r}'_{s_k}) \quad (46)$$

since the surface potentials are not embraced by the procedure. Inserting (46) into (45) for $k = 2$ yields

$$\frac{1}{2m_2^*} \frac{\partial}{\partial z} \underline{\mathcal{G}}(\vec{r}_{s_0}^{0+}, \vec{r}'_{s_2}) - \frac{1}{2m_1^*} \frac{\partial}{\partial z} \underline{\mathcal{G}}(\vec{r}_{s_1}^{0-}, \vec{r}'_{s_2}) = V_{s_1} \underline{\mathcal{G}}(\vec{r}_{s_1}, \vec{r}'_{s_2}), \quad (47)$$

which combined with (45) for $k = 1$ leads to

$$\begin{aligned} \frac{1}{2m_2^*} \frac{\partial}{\partial z} \underline{\mathcal{G}}(\vec{r}_{s_0}^{0+}, \vec{r}'_{s_2}) - \frac{1}{2m_1^*} \frac{\partial}{\partial z} \underline{\mathcal{G}}(\vec{r}_{s_0}^{0-}, \vec{r}'_{s_1}) &= -\delta(\vec{r}_{\parallel} - \vec{r}'_{\parallel})\delta(t - t') \underline{1} \\ &+ V_{s_1} \underline{\mathcal{G}}(\vec{r}_{s_1}, \vec{r}'_{s_2}) - V_{s_1} \underline{\mathcal{G}}(\vec{r}_{s_1}, \vec{r}'_{s_1}) \\ &+ \frac{1}{2m_1^*} \frac{\partial}{\partial z} \underline{\mathcal{G}}(\vec{r}_{s_1}^{0-}, \vec{r}'_{s_2}) - \frac{1}{2m_1^*} \frac{\partial}{\partial z} \underline{\mathcal{G}}(\vec{r}_{s_1}^{0-}, \vec{r}'_{s_1}). \end{aligned} \quad (48)$$

In the limit $\eta \rightarrow 0$, $S_k \rightarrow S_0$ and due to continuity of the Green functions on the atomic scale, which is also condition (43), we obtain (42). Finally, condition (41) follows for $k = 1$ by applying the same procedure to $\underline{\mathbf{G}}_{0,1}^{-1} \otimes \underline{\mathbf{G}}_1 = \underline{\mathbf{E}}$ while for $k = 2$ it is obtained by integrating $\underline{\mathbf{G}}_{0,2}^{-1} \otimes \underline{\mathbf{G}}_2 = \underline{\mathbf{E}}$ from S_2 towards S_0 .

Going back to (44), we now solve this equation in first order gradient expansion. The \circ operation is then simply a matrix product for functions of the form

$$\underline{\mathcal{F}}(\vec{R}_{\parallel}, T, \vec{p}_{\parallel}, E) = \underline{\mathbf{E}}(\vec{R}, T, \vec{p}_{\parallel}, z, E), \quad (49)$$

where on the right hand side $\vec{R} = (\vec{R}_{\parallel}, 0)$, $z = 0$, and

$$\underline{\mathbf{E}}(\vec{R}, T, \vec{p}_{\parallel}, z, E) = \int \frac{dp_z}{2\pi} \exp[-ip_z z] \underline{\mathbf{E}}(\vec{R}, T, \vec{p}, E). \quad (50)$$

To be able to perform this transformation is crucial for the construction of the matching conditions. It eventually connects the surface projections with the functions h_k . The pole structure of the propagators in turn is essential for this step. Without a pole, the backtransformation (50) cannot be performed. Since we work with (21), the transformation is straightforward. Treating a somewhat more general case, based on the extended quasiparticle approximation^{14,15}, may be also possible, but then the interaction selfenergies have to be calculated and analyzed explicitly. This case will thus not be pursued in the present work.

For the spectral function (21) the components of the interaction-free propagator $\underline{\mathbf{G}}_k$ are given by (22) and (24). Transforming the expressions according to (49) and (50), we obtain for the surface projections of the interaction-free propagators and their derivatives,

$$\underline{\mathcal{G}}_k(\vec{R}_{\parallel}, T, \vec{p}_{\parallel}, E) = \frac{1}{iv_{kz}} \begin{pmatrix} 1 & s_k(\vec{R}_{\parallel}, T, \vec{p}_{\parallel}, E) \\ 0 & -1 \end{pmatrix}, \quad (51)$$

$$^{(\pm)}\underline{\mathcal{G}}'_k(\vec{R}_{\parallel}, T, \vec{p}_{\parallel}, E) = -\frac{1}{2} \begin{pmatrix} \pm 1 & d_k(\vec{R}_{\parallel}, T, \vec{p}_{\parallel}, E) \\ 0 & \pm 1 \end{pmatrix} \quad (52)$$

with

$$s_k(\vec{R}_{\parallel}, T, \vec{p}_{\parallel}, E) = h_k^+(\vec{R}_{\parallel}, T, \vec{p}_{\parallel}, E) + h_k^-(\vec{R}_{\parallel}, T, \vec{p}_{\parallel}, E), \quad (53)$$

$$d_k(\vec{R}_{\parallel}, T, \vec{p}_{\parallel}, E) = h_k^+(\vec{R}_{\parallel}, T, \vec{p}_{\parallel}, E) - h_k^-(\vec{R}_{\parallel}, T, \vec{p}_{\parallel}, E), \quad (54)$$

where

$$h_k^+(\vec{R}_{\parallel}, T, \vec{p}_{\parallel}, E) = h_k(\vec{R}_{\parallel}, T, \vec{p}_{\parallel} + |p_{kz}| \hat{e}_z), \quad (55)$$

$$h_k^-(\vec{R}_{\parallel}, T, \vec{p}_{\parallel}, E) = h_k(\vec{R}_{\parallel}, T, \vec{p}_{\parallel} - |p_{kz}| \hat{e}_z), \quad (56)$$

and

$$|p_{kz}|(\vec{R}_{\parallel}, T, \vec{p}_{\parallel}, E) = m_k^* v_{kz}(\vec{R}_{\parallel}, T, \vec{p}_{\parallel}, E) = \sqrt{2m_k^*[E - V_k(\vec{R}_{\parallel}, T)] - \vec{p}_{\parallel}^2}. \quad (57)$$

Inserting (51) and (52) into (44) we thus get

$$\underline{\mathcal{G}}^{-1} = \underline{\mathcal{G}}_0^{-1} - V_s \underline{\mathbf{1}}, \quad (58)$$

where

$$\underline{\mathcal{G}}_0^{-1} = \underline{\mathcal{G}}_2^{-1} \circ (-) \underline{\mathcal{G}}'_2 - \underline{\mathcal{G}}_1^{-1} \circ (+) \underline{\mathcal{G}}'_1 = \frac{i}{2} \begin{pmatrix} v_{1z} + v_{2z} & 2v_{1z}h_1^+ + v_{2z}h_2^- \\ 0 & -(v_{1z} + v_{2z}) \end{pmatrix} \quad (59)$$

and the arguments of the functions are suppressed for clarity. The surface projection $\underline{\mathcal{G}}$ follows from (58) by inverting the right hand side. In case V_s represents just an interface potential barrier, for instance, due to an epitaxial oxide layer, we are done after inversion. For a random V_s , however, mimicking interface roughness or scattering on surface defects, ensemble averaging is necessary in addition to the inversion. It is the latter case to which we now turn in the next section.

D. Derivation of the matching conditions

Now everything is in place for deriving the matching conditions for the electron distribution functions. To be specific, we consider a static random surface potential V_s with vanishing ensemble average,

$$\langle V_s(\vec{R}_{\parallel}) \rangle = 0, \quad (60)$$

and variance

$$\langle V_s(\vec{R}_{\parallel}) V_s(\vec{R}'_{\parallel}) \rangle = W(\vec{R}_{\parallel} - \vec{R}'_{\parallel}) = \int \frac{d^2 q_{\parallel}}{(2\pi)^2} \exp[i\vec{q}_{\parallel} \cdot (\vec{R}_{\parallel} - \vec{R}'_{\parallel})] W(\vec{q}_{\parallel}), \quad (61)$$

where $W(\vec{q}_{\parallel})$ is a Gaussian, whose width and height are adjustable parameters. Very often interfaces are not well characterized microscopically because of lack of surface diagnostics. A stochastic description is then mandatory. The fit parameters can then be used to reproduce experimental data quantitatively.

Assuming V_s to be weak, we iterate the inverse of (58) up to second order in V_s , leading, after ensemble averaging, to

$$\langle \underline{\mathcal{G}} \rangle(\vec{p}_{\parallel}) = \underline{\mathcal{G}}_0(\vec{p}_{\parallel}) + \underline{\mathcal{G}}_d(\vec{p}_{\parallel}) \quad (62)$$

with

$$\underline{\mathcal{G}}_d(\vec{p}_{\parallel}) = \underline{\mathcal{G}}_0(\vec{p}_{\parallel}) \int \frac{d^2 q_{\parallel}}{(2\pi)^2} W(\vec{p}_{\parallel} - \vec{q}_{\parallel}) \underline{\mathcal{G}}_0(\vec{q}_{\parallel}) \underline{\mathcal{G}}_0(\vec{p}_{\parallel}). \quad (63)$$

In first-order gradient expansion the ensemble average of the interface T-matrix (32) becomes thus, after inserting the inverse of (59),

$$\langle \underline{\tau}_k \rangle(\vec{p}_{\parallel}) = \tau_k^{(b)}(\vec{p}_{\parallel}) + \tau_k^{(d)}(\vec{p}_{\parallel}) \quad (64)$$

with

$$\tau_k^{(b)}(\vec{p}_{\parallel}) = \frac{2i v_{kz}^2}{v_{12}^2} \begin{pmatrix} v_{12} & 2s_k v_{12} - h_{12} \\ 0 & -v_{12} \end{pmatrix} - i v_{kz} \begin{pmatrix} 1 & s_k \\ 0 & -1 \end{pmatrix}, \quad (65)$$

$$\tau_k^{(d)}(\vec{p}_{\parallel}) = -\frac{8i v_{kz}^2}{v_{12}^4} \int \frac{d^2 q_{\parallel}}{(2\pi)^2} W(\vec{p}_{\parallel} - \vec{q}_{\parallel}) \left[\frac{v_{12}}{\bar{v}_{12}} \begin{pmatrix} v_{12} & 2v_{12}s_k - 2h_{12} \\ 0 & -v_{12} \end{pmatrix} + \frac{v_{12}^2}{\bar{v}_{12}^2} \begin{pmatrix} 0 & \bar{h}_{12} \\ 0 & 0 \end{pmatrix} \right] \quad (66)$$

denoting, respectively, the ballistic (b) and diffusive (d) parts of the interface T-matrix, that is, the part conserving the lateral momentum and the part which does not. For clarity we introduced the abbreviations

$$v_{12} = v_{1z}(\vec{p}_{\parallel}) + v_{2z}(\vec{p}_{\parallel}), \quad \bar{v}_{12} = v_{1z}(\vec{q}_{\parallel}) + v_{2z}(\vec{q}_{\parallel}), \quad (67)$$

$$h_{12} = 2v_{1z}(\vec{p}_{\parallel}) h_1^+(\vec{p}_{\parallel}) + 2v_{2z}(\vec{p}_{\parallel}) h_2^-(\vec{p}_{\parallel}), \quad \bar{h}_{12} = 2v_{1z}(\vec{q}_{\parallel}) h_1^+(\vec{q}_{\parallel}) + 2v_{2z}(\vec{q}_{\parallel}) h_2^-(\vec{q}_{\parallel}). \quad (68)$$

Inserting the components of $\langle \underline{\tau}_k \rangle$ into (27), the inhomogeneity U_k of the Boltzmann equation follows straight after some matrix algebra.

In order to obtain the Boltzmann equation in its canonical form, we follow Rammer and Smith¹⁰ and set $h_k = 1 - 2f_k$ and $h^{(k)} = 1 - 2f^{(k)}$, where f_k and $f^{(k)}$ are the electron distribution functions. Introducing moreover distribution functions separately for left- and right-moving electrons, $f_{\pm}^{(k)}$ and f_k^{\pm} , and rewriting the drift term on the left hand side of (25) in terms of $Z, T, \vec{p}_{\parallel}$, and E , the Boltzmann equation becomes

$$\left[\frac{\partial}{\partial T} \pm v_{kz} \frac{\partial}{\partial Z} \right] f_{\pm}^{(k)} - C_{\pm}^{(k)} = \delta(Z) W_{\pm}^{(k)}, \quad (69)$$

where $C_{\pm}^{(k)}$ follows from (26) by rewriting the collision integral in terms of forward and backward scattering processes and distribution functions, and

$$\begin{aligned} W_{\pm}^{(k)} = & \frac{v_{kz}^2}{v_{12}^2} [2\tilde{h}_{12} + 4v_{12}f_k^{\pm} - 4v_{12}\tilde{s}_k] + v_{kz} [\tilde{s}_k - 2f_k^{\pm}] \\ & - \frac{4v_{kz}^2}{v_{12}^3} \int \frac{d^2 q_{\parallel}}{(2\pi)^2} \frac{W(\vec{p}_{\parallel} - \vec{q}_{\parallel})}{\bar{v}_{12}} [4\tilde{h}_{12} - 4v_{12}\tilde{s}_k + 4v_{12}f_k^{\pm}] \\ & + \frac{8v_{kz}^2}{v_{12}^2} \int \frac{d^2 q_{\parallel}}{(2\pi)^2} \frac{W(\vec{p}_{\parallel} - \vec{q}_{\parallel})}{\bar{v}_{12}^2} \tilde{h}_{12} \end{aligned} \quad (70)$$

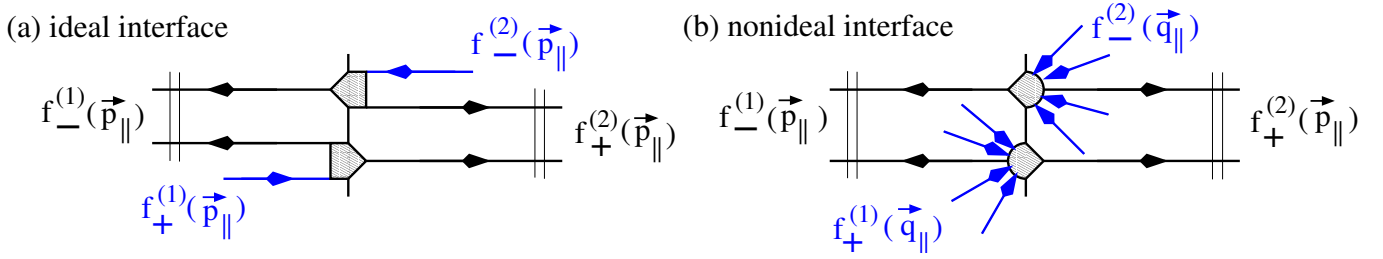


Figure 3. Illustration of the matching conditions (73)–(74) for the electron distribution functions at an ideal (a) and a nonideal (b) interface. The momenta \vec{q}_{\parallel} and \vec{p}_{\parallel} denote two-dimensional lateral momenta and the subscripts + and – indicate distribution functions for right- and left-moving electrons, that is, electrons having, respectively, momenta with positive and negative z -component. For the ideal interface, the lateral momentum is conserved and all the distribution functions involved carry the lateral momentum \vec{p}_{\parallel} . For the nonideal interface this is not the case and electrons with all possible lateral momenta \vec{q}_{\parallel} get transmitted or reflected into a state with lateral momentum \vec{p}_{\parallel} .

with \tilde{s}_k and \tilde{h}_{12} defined similarly to (53) and (68), but with h_i^{\pm} replaced by f_i^{\pm} . In the last term \tilde{h}_{12} depends on \vec{q}_{\parallel} as indicated by the notation \tilde{h}_{12} .

In applications it is better to replace the inhomogeneity by a matching/boundary condition at $Z = 0$. Hence, one solves (69) for $k = 1$ and $k = 2$ with the right hand side set to zero, but with conditions connecting at $Z = 0$ the solutions of the two halfspaces. To find the matching conditions, which are jump conditions for the distribution function $f_{\pm}^{(k)}$, we integrate (69) from $Z = 0^-$ to $Z = 0^+$. Taking into account that, quite generally¹, the boundary condition for a Boltzmann equation can only specify the distribution function of inward bound particles, the physically relevant conditions are (suppressing all variables except the coordinate Z)

$$f_{-}^{(1)}(Z = 0^-) - f_{-}^{(1)}(Z = 0^+) = \frac{W_{-}^{(1)}}{v_{1z}} \Big|_{Z=0}, \quad (71)$$

$$f_{+}^{(2)}(Z = 0^+) - f_{+}^{(2)}(Z = 0^-) = \frac{W_{+}^{(2)}}{v_{2z}} \Big|_{Z=0}, \quad (72)$$

whereas the conditions for $f_{+}^{(1)}$ and $f_{-}^{(2)}$ are unphysical and hence abandoned.

Inserting (70) for $k = 1$ and $k = 2$ into (71) and (72), respectively, and taking advantage of the flexibility of extending \mathbf{G}_k to the unphysical side, which should enable us to arrange things such that (i) on the physical side of the interface f_k is identical to $f^{(k)}$ and that (ii) at the interface $f_1^{-}(0) = f_{-}^{(1)}(0^+)$ and $f_2^{+}(0) = f_{+}^{(2)}(0^-)$ hold, we obtain (suppressing this time all variables except the lateral momentum)

$$\begin{aligned} f_{-}^{(1)}(\vec{p}_{\parallel}) &= [D(\vec{p}_{\parallel}) - \Delta D_{12}(\vec{p}_{\parallel})] f_{-}^{(2)}(\vec{p}_{\parallel}) + \int \frac{d^2 q_{\parallel}}{(2\pi)^2} K_{12}(\vec{p}_{\parallel}, \vec{q}_{\parallel}) f_{-}^{(2)}(\vec{q}_{\parallel}) \\ &\quad + [R(\vec{p}_{\parallel}) - \Delta R_{12}(\vec{p}_{\parallel})] f_{+}^{(1)}(\vec{p}_{\parallel}) + \int \frac{d^2 q_{\parallel}}{(2\pi)^2} K_{11}(\vec{p}_{\parallel}, \vec{q}_{\parallel}) f_{+}^{(1)}(\vec{q}_{\parallel}), \end{aligned} \quad (73)$$

$$\begin{aligned} f_{+}^{(2)}(\vec{p}_{\parallel}) &= [D(\vec{p}_{\parallel}) - \Delta D_{21}(\vec{p}_{\parallel})] f_{+}^{(1)}(\vec{p}_{\parallel}) + \int \frac{d^2 q_{\parallel}}{(2\pi)^2} K_{21}(\vec{p}_{\parallel}, \vec{q}_{\parallel}) f_{+}^{(1)}(\vec{q}_{\parallel}) \\ &\quad + [R(\vec{p}_{\parallel}) - \Delta R_{21}(\vec{p}_{\parallel})] f_{-}^{(2)}(\vec{p}_{\parallel}) + \int \frac{d^2 q_{\parallel}}{(2\pi)^2} K_{22}(\vec{p}_{\parallel}, \vec{q}_{\parallel}) f_{-}^{(2)}(\vec{q}_{\parallel}) \end{aligned} \quad (74)$$

with the abbreviations

$$D(\vec{p}_{\parallel}) = \frac{4v_{1z}v_{2z}}{v_{12}^2} = 1 - R(\vec{p}_{\parallel}), \quad (75)$$

$$\Delta D_{ij}(\vec{p}_{\parallel}) = \frac{32 v_{iz} v_{jz}}{v_{12}^3} \int \frac{d^2 q_{\parallel}}{(2\pi)^2} \frac{W(\vec{p}_{\parallel} - \vec{q}_{\parallel})}{\bar{v}_{12}}, \quad (76)$$

$$\Delta R_{ij}(\vec{p}_{\parallel}) = \frac{16 v_{iz} (v_{iz} - v_{jz})}{v_{12}^3} \int \frac{d^2 q_{\parallel}}{(2\pi)^2} \frac{W(\vec{p}_{\parallel} - \vec{q}_{\parallel})}{\bar{v}_{12}}, \quad (77)$$

$$K_{ij}(\vec{p}_{\parallel}, \vec{q}_{\parallel}) = \frac{16 v_{iz} \bar{v}_{jz}}{v_{12}^2} \frac{W(\vec{p}_{\parallel} - \vec{q}_{\parallel})}{\bar{v}_{12}^2}. \quad (78)$$

The velocity sums v_{12} and \bar{v}_{12} have been defined in (67) and $\bar{v}_{iz} = v_{iz}(\vec{q}_{\parallel})$.

Equations (73) and (74), specifying at the interface for each halfspace the distribution functions for the inward bound electrons, are our main result. From the structure of these equations it is clear that the distribution functions of the two halfspaces are coupled. Hence, a numerical solution of the interface problem requires an iterative approach. In each step, one has to solve for each halfspace the homogeneous part of (69), using (73) and (74) with distribution functions of the previous step as boundary conditions, and iterate until selfconsistency.

The terms in (73) and (74) involving the quantum-mechanical transmission and reflection probabilities, D and R , respectively, conserve the lateral momentum. They are the only ones left for an ideal interface. The remaining terms are due to the randomness of the interface potential V_s , modeling either surface roughness or the scattering on surface defects. These terms do not conserve the lateral momentum and should thus be considered as diffusive matching/boundary conditions. An illustration of (73) and (74) is given in Fig. 3.

III. CONCLUDING REMARKS

Starting from the atomic scale Dyson equation for the Keldysh matrix propagator, we derived for a planar, nonideal interface Boltzmann equations for the halfspace's electron distribution functions together with matching conditions at the interface. The approach, developed by Kieselmann²¹, who applied it to superconducting proximity contacts in thermal equilibrium, is based on a pseudization of the interface transport problem by introducing two auxiliary, interface-free systems, for which the canonical procedure of obtaining Boltzmann equations from quantum kinetics can be applied, and a matching procedure for Green functions at the interface. Due to the flexibility of defining the auxiliary systems on the unphysical side of the interface, the distribution functions belonging to the auxiliary propagators can be eliminated. At the end, one is thus left with equations containing only distribution functions of the interface-carrying system.

The matching conditions (73) and (74) are not new. They have been obtained before. Specifically for white noise, where $W(\vec{q}_{\parallel}) = \text{const}$, Eqs. (73) and (74) are identical to the matching conditions derived by Dugaev and coworkers²⁹ using Falkovsky's approach²⁸ based on the single electron Schrödinger equation, an expansion of its solution for fixed energy in terms of plane waves, and an identification of the distribution function with the diagonal element of the density matrix in momentum space. For $W(\vec{q}) = 0$, Eqs. (73) and (74) reduce to the matching conditions of an ideal interface, containing only the quantum-mechanical transmission and reflection probabilities due to the potential step and the mismatch of the effective masses. They could be guessed in fact from flux conservation at the interface³⁰. Still, it is gratifying to be able to construct the conditions also systematically from quantum kinetics.

Pseudizing the quantum-kinetic interface transport problem is a quite powerful technique. From Kieselmann's work²¹ it is clear that by extending the Keldysh matrix structure to Nambu space, nonideal superconducting interfaces in nonequilibrium can be described along the lines presented above as an alternative to the widespread use of transfer Hamiltonians and scattering matrices^{25–27}. One would then obtain Boltzmann-type equations and matching conditions for the ξ -integrated propagators instead of the electron distribution functions. For this object the derivation would be moreover rather rigorous due to the presence of a Fermi scale making the full spectral function (19), containing the real and imaginary parts of the selfenergy, a peaked function in $\xi = \vec{p}^2/2m_*$ in case energy is measured from the Fermi energy. Even for semiconductors some of the interaction effects buried in (19), leading to a renormalization of the electronic quasiparticle, can be most probably treated within the extended quasiparticle approximation^{14,15}. As long as the selfenergy corrections are such that a quasiparticle dispersion can still be sufficiently well defined, the derivation of the matching conditions goes through smoothly. It depends however on the details of the interaction process. A case by case study is thus required. It is also conceivable to treat the randomness of the interface potential beyond second order perturbation theory. Equation (58) has the structure of a Dyson equation for noninteracting electrons in a random potential. Using \underline{G}_0 defined in (59) as the unperturbed, bare propagator, a diagrammatic approach can thus be envisaged to treat arbitrarily strong interface roughness or strong scattering on surface defects. Finally, it is straightforward to augment the matrix structure by the electron spin, enabling thereby the construction of matching conditions for magnetically active interfaces.

Support from the Deutsche Forschungsgemeinschaft through project 495729137 is greatly acknowledged.

¹ C. Cercignani, *The Boltzmann equation and its applications* (Springer-Verlag, New York, 1988).

² M. N. Kogan, *Rarefied gas dynamics* (Plenum Press, New York, 1969).

³ G. Ecker, *Theory of fully ionized plasmas* (Academic Press, New York, 1972).

⁴ H. Smith and H. H. Jensen, *Transport Phenomena* (Clarendon Press, Oxford, 1989).

⁵ N. N. Bogolyubov, *The Problems of Dynamical Theory in Statistical Physics* (Gostechizdat, Moscow-Leningrad, 1946).

⁶ N. N. Bogolyubov and K. P. Gurov, *J. Exp. Theor. Phys.* **17**, 614 (1947).

- ⁷ L. P. Kadanoff and G. Baym, *Quantum statistical mechanics* (Addison-Wesley, Redwood City, 1962).
- ⁸ L. V. Keldysh, Sov. Phys. JETP **20**, 1018 (1965).
- ⁹ M. Bonitz, *Quantum kinetic theory* (Springer, Cham, 2016).
- ¹⁰ J. Rammer and H. Smith, Rev. Mod. Phys. **58**, 323 (1986).
- ¹¹ L. D. Landau, Sov. Phys. JETP **3**, 920 (1958).
- ¹² R. E. Prange and L. P. Kadanoff, Phys. Rev. **134**, A566 (1964).
- ¹³ J. W. Serene and D. Rainer, Phys. Rep. **101**, 221 (1983).
- ¹⁴ V. Špička and P. Lipavský, Phys. Rev. Lett. **73**, 3439 (1994).
- ¹⁵ V. Špička and P. Lipavský, Phys. Rev. B **52**, 14615 (1995).
- ¹⁶ L. Roth, in *Handbook on Semiconductors*, edited by T. S. Moss (Elsevier Science Publishers B. V., Amsterdam, NL, 1992), p. 489.
- ¹⁷ S. Smirnov and C. Jungemann, J. Appl. Phys. **99**, 063707 (2006).
- ¹⁸ M. V. Fischetti and S. E. Lax, Phys. Rev. B **38**, 9721 (1988).
- ¹⁹ K. Rupp, C. Jungemann, S.-M. Hong, M. Bina, T. Grasser, and A. Jüngel, J. Comput. Electron. **15**, 939 (2016).
- ²⁰ A. V. Zaitsev, Sov. Phys. JETP **59**, 1015 (1984).
- ²¹ G. Kieselmann, *Quasiklassische Theorie supraleitender Metall-Metall-Kontakte* (PhD thesis, Universität Bayreuth, 1985).
- ²² A. Millis, D. Rainer, and J. A. Sauls, Phys. Rev. B **38**, 4504 (1988).
- ²³ B. Ashauer, G. Kieselmann, and D. Rainer, J. Low Temp. Phys. **63**, 349 (1986).
- ²⁴ G. Kieselmann, Phys. Rev. B **35**, 6762 (1987).
- ²⁵ J. C. Cuevas and M. Fogelström, Phys. Rev. B **64**, 104502 (2001).
- ²⁶ S. Graser and T. Dahm, Phys. Rev. B **75**, 014507 (2007).
- ²⁷ M. Eschrig, A. Cottet, W. Belzig, and J. Linder, New J. Phys. **17**, 083037 (2015).
- ²⁸ L. A. Falkovsky, Adv. Phys. **32**, 753 (1983).
- ²⁹ V. K. Dugaev, V. I. Litvinov, and P. P. Petrov, Phys. Rev. B **52**, 5306 (1995).
- ³⁰ D. Schroeder, J. Appl. Phys. **72**, 964 (1992).
- ³¹ F. X. Bronold and H. Fehske, J. Phys. D: Appl. Phys. **50**, 294003 (2017).
- ³² J. G. Eden, S.-J. Park, J. H. Cho, M. H. Kim, T. J. Houlahan, B. Li, E. S. Kim, T. L. Kim, S. K. Lee, K. S. Kim, et al., IEEE Trans. Plasma Sci. **41**, 661 (2013).
- ³³ F. García-Moliner and J. Rubio, Proc. Roy. Soc. Lond. A. **324**, 257 (1971).
- ³⁴ G. Eilenberger, Zeitschrift f. Physik **214**, 195 (1968).
- ³⁵ S. Zhang and P. M. Levy, Phys. Rev. B **57**, 5336 (1998).
- ³⁶ V. P. Amin and M. D. Stiles, Phys. Rev. B **94**, 104419 (2016).
- ³⁷ V. P. Amin and M. D. Stiles, Phys. Rev. B **94**, 104420 (2016).
- ³⁸ A. A. Shokri and T. Khiabani, Int. J. Thermal Sci. **50**, 1900 (2011).