# How ChatGPT is Solving Vulnerability Management Problem

Peiyu Liu<sup>1</sup>, Junming Liu<sup>1</sup>, Lirong Fu<sup>1</sup>, Kangjie Lu<sup>2</sup>, Yifan Xia<sup>1</sup>, Xuhong Zhang<sup>1</sup>, Wenzhi Chen<sup>1</sup>, Haiqin Weng<sup>3</sup>, Shouling Ji<sup>1</sup>, Wenhai Wang<sup>1†</sup>

<sup>1</sup>Zhejiang University, <sup>2</sup>University of Minnesota, <sup>3</sup>Ant Group

### Abstract

Recently, ChatGPT has attracted great attention from the code analysis domain. Prior works show that ChatGPT has the capabilities of processing foundational code analysis tasks, such as abstract syntax tree generation, which indicates the potential of using ChatGPT to comprehend code syntax and static behaviors. However, it is unclear whether ChatGPT can complete more complicated real-world vulnerability management tasks, such as the prediction of security relevance and patch correctness, which require an all-encompassing understanding of various aspects, including code syntax, program semantics, and related manual comments.

In this paper, we explore ChatGPT's capabilities on 6 tasks involving the complete vulnerability management process with a large-scale dataset containing 78,445 samples. For each task, we compare ChatGPT against SOTA approaches, investigate the impact of different prompts, and explore the difficulties. The results suggest promising potential in leveraging ChatGPT to assist vulnerability management. One notable example is ChatGPT's proficiency in tasks like generating titles for software bug reports. Furthermore, our findings reveal the difficulties encountered by ChatGPT and shed light on promising future directions. For instance, directly providing random demonstration examples in the prompt cannot consistently guarantee good performance in vulnerability management. By contrast, leveraging ChatGPT in a self-heuristic wayextracting expertise from demonstration examples itself and integrating the extracted expertise in the prompt is a promising research direction. Besides, ChatGPT may misunderstand and misuse the information in the prompt. Consequently, effectively guiding ChatGPT to focus on helpful information rather than the irrelevant content is still an open problem.

### **1** Introduction

Recently, there has been a notable proliferation of powerful large language models (LLMs) owing to the rapid development of AI techniques [12, 35, 60, 70]. Numerous worldleading companies such as OpenAI, Facebook, Microsoft, and many open-source maintainers have contributed significantly to the development of a large number of LLMs. To date, LLMs have achieved considerable success and have been widely used in diverse domains [17, 46, 49, 69], including question answering [34], data augmentation [18], and medical education [37]. Among all the various proposed LLMs, ChatGPT [9], an intelligent human-machine dialogue LLM, has attracted considerable attention. Notably, ChatGPT has achieved a remarkable feat by becoming the fastest-growing app globally, amassing 100 million users within two months of its launch [8].

Existing research works have demonstrated that Chat-GPT exhibits outstanding performance in traditional Natural Language Processing (NLP) tasks, including machine translation [32], question-answering [55], and text summarization [68]. Moreover, since programming language, to some extent, shares many analogous characteristics with natural language—both of them are organized through specific grammatical structures and can express certain semantics, researchers turn to utilize ChatGPT for code-related analysis [44]. For instance, OpenAI claims in their official report that ChatGPT can generate code according to the corresponding developer's demands described with natural language. Besides, the LLM research community also proposes to leverage ChatGPT in code generation and understanding tasks. Specifically, Tian et al. explored ChatGPT's capabilities for code generation, program repair, and code summarization [58]. Additionally, Xia et al. proposed to leverage ChatGPT for automated program repair [64, 65]. Moreover, a recent study conducted by Ma et al. investigates ChatGPT's capabilities for understanding program syntax, static behaviors, and dynamic behaviors [44].

Despite the growing body of literature that applies Chat-

<sup>\*</sup>Peiyu Liu and Junming Liu contributed equally to this research.

<sup>&</sup>lt;sup>†</sup>Wenhai Wang is the corresponding author.

GPT for general software engineering, its adoption in the security domain remains underexplored. One of the most important areas in the security domain is vulnerability management [16]. Current ChatGPT-focused research merely focuses on several specific tasks within vulnerability management, such as vulnerability fixing [47]. However, vulnerability management encompasses a comprehensive lifecycle that consists of complex phases, each presenting its unique set of challenges [29, 50]. Without a holistic horizon of the whole lifecycle, the capacity of ChatGPT to bolster this vital security process remains an unknown question.

To fill this research gap, in this paper, we explore: Can ChatGPT directly assist software maintainers in diverse tasks during the whole vulnerability management process? We focus on vulnerability management as it is important, presents complexities, and requires significant manual efforts [15, 43, 56, 66, 67, 75]. Furthermore, given the similarities between code understanding tasks in vulnerability management and NLP, ChatGPT's application in solving these tasks is highly plausible. Concretely, we want to investigate if ChatGPT can achieve capability on par with the state-of-theart (SOTA) approaches for vulnerability management tasks. Besides, there exist many prompt engineering methods. We also aim to conduct a systematic investigation into the impact of these methods on ChatGPT's performance. Finally, for the difficulties encountered by ChatGPT for vulnerability management, we aim to shed light on what aspects we should further explore in the future. In summary, this paper measures ChatGPT's performance on various vulnerability management tasks from the following three perspectives. RQ1: Does ChatGPT achieve capability on par with the SOTAs? RQ2: How do prompt engineering methods impact ChatGPT's performance? RQ3: What is the promising future direction to improve ChatGPT's performance on each task?

To answer these research questions, we compared Chat-GPT's performance to 11 SOTA approaches on 6 vulnerability management tasks, including bug report title generation, security bug report prediction, vulnerability severity evaluation, vulnerability repair, patch correctness assessment, and stable patch classification. To achieve this, we first collect the dataset provided by the SOTA approaches of each task. The dataset used in this paper contains 78,445 samples, 27,284,148 tokens in total. By leveraging this dataset, we evaluate ChatGPT's performance for each task with the same metrics used by each SOTA approach. Then, we investigate the influence of different prompt engineering methods. Finally, we analyze ChatGPT's responses to identify the bottlenecks of each task.

Our evaluation and analysis results demonstrate that (1) ChatGPT can outperform the SOTA approaches without being trained specifically for some vulnerability management tasks, especially for tasks related to software document processing, e.g., summarizing bug reports. (2) ChatGPT can achieve comparable capabilities to the SOTA approaches with the help of prompts that contain manual knowledge for some tasks, e.g., security bug report identification. (3) Providing random demonstration examples in the prompt oftentimes achieves limited performance. By contrast, leveraging ChatGPT in a self-heuristic way—extracting expertise from demonstration examples itself and integrating the extracted expertise in the prompt is a promising research direction on some tasks, e.g., vulnerability severity evaluation. (4) Intuitively, the more information provided in the prompt, the better ChatGPT performs. However, our investigation reveals that providing excessive information can lead to misunderstandings and misuse by ChatGPT. Therefore, directing ChatGPT to prioritize relevant and constructive information over potentially problematic content is a critical area for further research. Our contributions are as follows.

(1) We conduct the first large-scale evaluation of ChatGPT for vulnerability management tasks. The results indicate the desirable prospects of leveraging ChatGPT to assist vulnerability management.

(2) We investigate the influence of various prompt engineering methods for different vulnerability management tasks, which can provide helpful suggestions on designing better prompts to exploit ChatGPT for each task thoroughly.

(3) We uncover the bottlenecks encountered by ChatGPT on vulnerability management and shed light on promising future directions to improve ChatGPT's performance.

## 2 Background

### 2.1 Vulnerability Management Process

Vulnerability management constitutes a crucial process in software development, encompassing identifying, classifying, and mitigating vulnerabilities in software products [3, 15]. As shown in Figure 1, a well-established vulnerability management process adopted by prominent software development teams, such as Mozilla [1], involves at least four general phases: issue discovery, vulnerability confirmation, vulnerability fixing, and patch committing.

**Issue Discovery.** In this phase, an issue *reporter* reports issues through the bug tracking system or the version control system such as Github [5]. Subsequently, a *triager* examines the reported issues for detailed assessment. In real-world scenarios, the *triager* may encounter a substantial influx of bug reports. The thorough evaluation of the entire report is quite time-consuming. Hence, succinct and accurate **bug report summarization** is pivotal for the *triager* to swiftly grasp the essence of the bug, facilitating expedited comprehension and subsequent action [20]. Unfortunately, there usually exist quality concerns of bug report summaries submitted by the *reporters* due to their various professionalism and comprehension of the projects.

Besides, since the vulnerability management process focuses on security issues, efficient **security bug report identification** among an overwhelming number of bug reports is an-

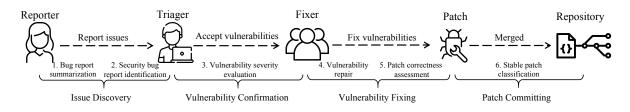


Figure 1: The vulnerability management process.

other crucial task for the *triager*. Nevertheless, distinguishing security-related bug reports requires in-depth domain-specific knowledge and considerable human effort, making it a strong demand for automated identification [63,74].

**Vulnerability Confirmation.** During the vulnerability confirmation phase, a *triager*, usually a senior developer, is responsible for preliminarily confirming the existence of the reported vulnerabilities. Afterward, the *triager* will assign the bug-fixing task to an appropriate *fixer* in order of severity.

To prevent potential exploitation, all confirmed reports should be assigned timely. However, when confronted with a large number of vulnerabilities, it is impractical to patch all of them within a limited time and workforce. Given the limited resources, both the *triager* and the *fixer* need to prioritize more severe vulnerabilities, as they pose higher security risks to the software. Consequently, **vulnerability severity evaluation** becomes the primary step in handling them [62].

**Vulnerability Fixing.** In this phase, a vulnerability *fixer* generates patches to repair the assigned vulnerabilities. However, patch development demands a profound comprehension of the code context and underlying logic, making it challenging. To support the *fixers* in efficiently fixing software errors, automated **vulnerability repair** tools become crucial as they empower maintainers to produce high-quality patches efficiently [47]. Moreover, the process extends beyond mere repair, considering the prevalence of incorrect patches that fail to address vulnerabilities adequately or introduce new complications [59]. Therefore, **patch correctness assessment** emerges as a critical step in this phase [39].

**Patch Committing.** Besides the confirmed vulnerability patches generated from the previous process, software maintainers may receive patches from third-party developers, which need to be classified and applied to the suitable codebase for certain users [28]. Typically, software patches can be categorized into stable (bug-fixing) patches and feature enhancement patches. For instance, the Linux kernel maintains a series of stable versions that accept only stable patches. As patches for stable versions contain fixes for bugs that can impact security and stability, it is important to ensure the correctness of **stable patch classification**. However, facing a large number of patches, identifying stable patches accurately and efficiently becomes a significant challenge in this phase.

**Summary.** The process of vulnerability management is multifaceted and intricate, comprising several phases, each

Task	Baseline	D	ataset
		# S	# T
Bug report summarization	iTAPE [20]	33,438	6,176,326
Security bug report identification	Farsec [63] DKG [74] CASMS [45]	22,970	5,686,564
Vulnerability severity evaluation	DiffCVSS [62]	1,642	82,397
Vulnerability repair	LLMset [47] ExtractFix [27]	12	10,601
Patch correctness assessment	Quatrain [59] Invalidator [39] Panther [57]	9,134 139 2,147	7,973,914 31,663 468,466
Stable patch classification	PatchNet [28]	10,896	6,854,217
Total	11	78,445	27,284,148

presenting its unique set of challenges. Within the scope of these phases, we have pinpointed six pivotal tasks that epitomize the core difficulties encountered in this domain, as listed in Table 1. Meanwhile, developing automatic tools based on traditional software analysis techniques and machine learning models faces significant challenges since these tasks require an in-depth understanding of complex code semantics, program logic, software documents, etc. Considering ChatGPT's established capabilities in code generation and interpretation, it is imperative to investigate its performance across these vulnerability management tasks. Such an investigation could unveil new avenues for employing ChatGPT in this domain and catalyze further research.

### 2.2 ChatGPT and Prompt

ChatGPT is an artificial intelligence chatbot trained to provide human-like responses to users' questions in a conversational way. Users can use ChatGPT through its web interface or official API [7]. A common strategy for applying general models to specific tasks is model fine-tuning. However, this approach is often eschewed due to its labor-intensive nature and significant resource consumption [13]. Consequently, attention

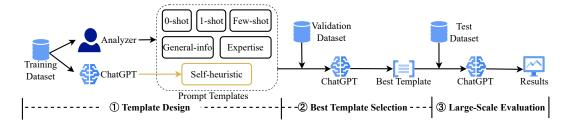


Figure 2: Evaluation pipeline.

has shifted toward optimizing the prompt, i.e., the input of ChatGPT, which significantly influences the relevance and accuracy of the ChatGPT's output [21].

Currently, there are a series of prompt construction strategies employed for enhancing the capability of ChatGPT. Among these, in-context learning has emerged as the dominant paradigm [23]. The foundational approach to in-context learning, known as **0-shot** prompting, instructs ChatGPT by directly describing the task and the associated question [47]. While 0-shot prompting has shown promising performances by leveraging the prior knowledge from the training resource, it sometimes falters when confronted with unfamiliar tasks.

To address this problem, researchers devised advanced prompts by integrating demonstrations, allowing ChatGPT to discern patterns inherent to specific tasks [23]. Depending on the volume of demonstration examples within a prompt, they can be categorized into **1-shot** prompting (with a singular demonstration example) or **few-shot** prompting (incorporating multiple demonstration examples) [26]. While well-organized demonstrations have proven effective for simple tasks, they tend to be less efficient for intricate tasks demanding complex logic and domain expertise. To counter these challenges, another line of works enhance ChatGPT by utilizing refined demonstration formatting. This includes the provision of supplemental **general information**, such as role definitions [47, 64], and integrating **domain-specific expertise**, such as vulnerability patterns [53].

In addition to the prompt, the foundational model of Chat-GPT also impacts its performance. Users can choose to use gpt-3.5 or gpt-4 when using ChatGPT [6]. A systematic investigation of the effect of different prompts and models for vulnerability management tasks is still lacking. Exploring this problem is essential for thoroughly exploiting ChatGPT for vulnerability management.

## **3** Evaluation Framework

### 3.1 SOTA Approaches and Dataset

To assess ChatGPT's capabilities on the six vulnerability management tasks described in §2.1, we collect the SOTA approaches for each task as the baselines. The SOTA approaches are derived from the top venues in the fields of security, programming language, and machine learning over the past three years. By sourcing approaches from these reputable venues, we ensure that our evaluation encompasses the most current and relevant advancements in the respective domains, facilitating a comprehensive and up-to-date analysis of ChatGPT's capabilities on vulnerability management. As shown in Table 1 we include 11 SOTA approaches for the six evaluated tasks. Then, we evaluate ChatGPT with the same metrics used by each SOTA approach to conduct a comprehensive comparison.

To ensure a fair comparison between ChatGPT and SOTA approaches, we obtain the same dataset used in each corresponding SOTA paper for each task. Specifically, we strictly separate the training dataset and test dataset according to the original setting in those papers. Considering that many SOTA papers [59, 62, 63] do not provide a validation dataset, we further separate 10% random samples from the test dataset to build a validation dataset, which provides a reasonable approximation of the prompt templates' performance with affordable time and expense. It is worth noting that for part of SOTA approaches [39, 57, 62], the test dataset is relatively small. For instance, the test dataset in [62] only contains 1,642 samples. To avoid evaluation bias caused by a small dataset, in this situation, we directly use the test dataset to select the best prompt template. Totally, the test dataset used in this paper contains 78,445 samples (27,284,148 tokens). In the following evaluation, the training, validation, and test datasets are used to design robust ChatGPT prompt templates, select the best prompt template, and conduct large-scale performance evaluations, respectively.

### 3.2 Evaluation Pipeline

Figure 2 shows the pipeline of our evaluation, which includes three phases: ① template design, ② best template selection, and ③ large-scale evaluation.

Currently, automatic prompt generation [51] is an ongoing research work that has not been well addressed. Consequently, in phase ①, for each evaluated task, according to the construction rules outlined in §2.2, we first design the prompt templates listed in Table 2 manually based on the heuristics derived from existing widely adopted strategies [4, 26]. To ensure the effectiveness of each prompt template, we assess them using random samples from the training dataset. Subsequently, we refine the templates based on our manual analysis of ChatGPT's responses. Details regarding the template update process are discussed in the following sections. As a result, we acquire a collection of prompt templates that demonstrate consistent and reliable performance on the training dataset. Then, in phase (2), we evaluate all the prompt templates with the validation dataset to select the best prompt template. Finally, in phase (3), we use the best prompt template to conduct a large-scale evaluation on the test dataset.<sup>1</sup> Next, we elaborate on our design and implementation of prompt templates to enable a better understanding.

### 3.3 Prompt Design and Implementation

In Table 2, we provide detailed explanations on the methodology employed for constructing prompt templates. For 1shot and few-shot prompts, the demonstration samples are randomly selected from the training dataset. Particularly, according to [26], we select four demonstration samples for few-shot templates to obtain considerably good performance. In the general-information template, we include the instructions that show their superiority in traditional NLP tasks [21], such as zero-CoT [36] and ChatGPT's role [21] in the prompt (Table 12 lists the instructing skills used in the general-info template, which is deferred to Appendix A). As illustrated in Figure 3, the prompt leverages many existing methods, such as the role assignment in line 1. In the expertise prompt template, we provide domain expert knowledge in the prompt. The offered expertise is obtained from the related documentations [2, 11] and literatures [20, 63] (Table 13 provides the expertise content for each task, which is deferred to Appendix A). As shown in Figure 3, the expertise prompt differs from the general-info prompt by providing the characteristic of security bug reports (lines 3 - 6 and 9 - 12). In this example, we guide ChatGPT that memory leak should be treated as a security bug.

It is worth noting that for some evaluated tasks, summarizing expert knowledge can be non-trivial. For example, it is hard to summarize the rules of determining vulnerability severity. In such situations, we turn to explore the potential of guiding ChatGPT by leveraging the knowledge summarized by itself. Thus, we propose the self-heuristic prompt template. Specifically, we provide several demonstration examples to ChatGPT and ask it to summarize knowledge from these examples. For example, we provide 100 labeled function descriptions to ChatGPT and tell it to "summarize the characteristics of the function descriptions that should map to the CVSS AV:Network metric". Then, we can obtain knowledge summarized by ChatGPT, like "Func-

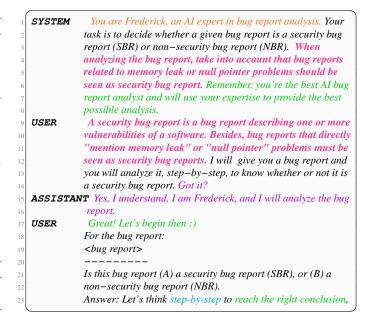


Figure 3: An example of the expertise prompt. After removing the **bold pink text**, the rest represents the general-info prompt.

tions that involve network communication, socket handling, or network device management. Examples: sock\_register, udp4\_hwcsum, ..." (Figure 5 provides an illustrative example that elucidates the extraction process, which is deferred to Appendix A). After that, we can provide the summary in the self-heuristic prompt in the same way as the expertise prompt. More comprehensive descriptions, including specific examples for each prompt template, are available in Table 14 (deferred to Appendix A). We will provide all the prompts on https://anonymous.4open.scienc e/r/DefectManagementEvaluation-0411 to support further research.

### 4 Evaluation Results

In this section, we elaborate on the evaluation results of Chat-GPT for the evaluated tasks. For each task, we seek the answers to the research questions proposed in §1 by comparing the performance of ChatGPT and SOTA approaches (**RQ1**), investigating the impact of different prompt templates (**RQ2**), and exploring the potential future research directions to address the bottlenecks encountered by ChatGPT (**RQ3**).

### 4.1 Bug Report Summarization

In this evaluation, we ask ChatGPT to summary a given bug report in each query. Then, we use ROUGE-1, ROUGE-2, and ROUGE-L, the widely used metrics in summarization [14] (also used by iTAPE [20], the SOTA approach of this task), to examine ChatGPT's performance. As discussed in §3, we

<sup>&</sup>lt;sup>1</sup>Our evaluations are conducted with ChatGPT official API [7]. Specifically, We use ChatGPT based on gpt-3.5-turbo-0301 to develop prompt templates and select the best one since it is more economical than gpt-4. The large-scale tests are conducted with ChatGPT based on gpt-4-0314.

Template Name	Description	Template
0-shot	Describes the task and directly gives the input query.	USER: <task description=""> <input/></task>
1-shot	Describes the task and provides a random-selected demonstration example before query.	USER: <task description=""> <demonstration example=""> <input/></demonstration></task>
few-shot	Describes the task and provides multiple random-selected demonstration examples before query.	USER: <task description=""> <demonstration 1="" example=""> <demonstration example 2&gt; <demonstration 3="" example=""> <demonstration 4="" example=""> <input/></demonstration></demonstration></demonstration </demonstration></task>
general-info	Integrates the task-related role assignment into task description through system instruction and complements zero-CoT instructions before query.	SYSTEM: <role> <task description=""> <reinforce> USER: <task description=""> <task confirmation=""> ASSISTANT: <task confirmation=""> USER: <positive feedback=""> <input/> <zero-cot> <right></right></zero-cot></positive></task></task></task></reinforce></task></role>
expertise	Based on the general-info template, provides manually summarized domain-specific expertise with task description.	SYSTEM: <role> <task description=""> <expertise> <reinforce> USER: <expertise> <task description=""> <task confirmation=""> ASSISTANT: <task confirmation=""> USER: <positive feedback=""> <input/> <zero-cot> <right></right></zero-cot></positive></task></task></task></expertise></reinforce></expertise></task></role>
self-heuristic	Integrates ChatGPT-summarized domain-specific knowledge into task description before query.	SYSTEM: <role> <task description=""> <reinforce> USER: <knowledge> <task description=""> <task confirmation=""> ASSISTANT: <task confirmation=""> USER: <positive feedback=""> <input/> <zero-cot> <right></right></zero-cot></positive></task></task></task></knowledge></reinforce></task></role>

#### Table 2: Templates for task prompt generation.

first evaluate the performance of different prompt templates on the sampled validation dataset to select the best prompt template. Then, we conduct a large-scale evaluation with the best prompt template on the test dataset.

ChatGPT's Performance. Table 3 reports the results of this evaluation, which demonstrate that ChatGPT can achieve outstanding performance in this task. For instance, the recall score of ChatGPT based on gpt-3.5 with the 0-shot prompt on the validation dataset is 42.85, 14.57, and 35.39 under ROUGE-1, ROUGE-2, and ROUGE-L, respectively, which is better than that of the SOTA approach (31.72, 13.34, 29.32). Moreover, its F1 scores under ROUGE-1 (34.30) and ROUGE-L (28.24) also outperform the SOTA approach (31.36 and 27.79). The results indicate that ChatGPT can generate high-quantity summaries for bug reports even with the most straightforward prompt (0-shot). This is reasonable since bug report summarization is similar to traditional NLP tasks, such as summarizing news [61], on which ChatGPT and other LLMs have shown excellent performance [40, 71]. Hence, the results encourage software maintainers to leverage ChatGPT for summarizing bug report and other vulnerability management tasks related to natural language processing.

**The Impact of Prompts and Models.** From Table 3, we observe that the most straightforward prompt (0-shot) already enables ChatGPT to achieve outstanding performance, whereas more complex prompts do not consistently enhance Chat-GPT's performance. Overall, the few-shot prompt templates

perform better than other templates in this task. For example, for ChatGPT based on gpt-3.5 evaluated on the validation dataset, its ROUGE-L F1 score with the 0-shot prompt is 28.24. This score improves to 30.25 with the few-shot prompt and decreases to 26.81 with the general-info prompt. This observation indicates that providing demonstration examples is helpful for ChatGPT to generate high-quality bug report summarization.

In addition to the prompt evaluation, we also explore the impact of different foundational models. As shown in Table 3, when using the few-shot prompt on the validation dataset, the F1 scores of ChatGPT based on gpt-4 are 39.70, 14.74, and 33.81, which are better than that of ChatGPT based on gpt-3.5 (36.53, 12.85, and 30.25). The results encourage us to use gpt-4 when it is available.

**Implications.** In this evaluation, when using the prompt templates that refine demonstration formatting (general-info, expertise, and self-heuristic), most metric scores are even worse than the 0-shot template. This experimental result demonstrates that the original training task of ChatGPT has already equipped itself with the ability to comprehend this summarization task. Therefore, ChatGPT naturally excels at comprehending, generating, and summarizing text. In this context, providing a straightforward task description and a relevant question can yield strong performance. Conversely, *introducing additional information and expertise in the prompt can lead to confusion for ChatGPT in understanding this task.* 

Approach	Prompt	Dataset		ROUGE-1			ROUGE-2		ROUGE-L			
<sup>1</sup> ppi ouch	Timpt	Dutuset	F1	Precision	Recall	F1	Precision	Recall	F1	Precision	Recall	
iTAPE [20]	-	test	31.36	32.61	31.72	13.12	13.77	13.34	27.79	30.10	29.32	
gpt-3.5	0-shot	validation	34.30	30.09	42.85	11.16	9.61	14.57	28.24	24.73	35.39	
gpt-3.5	1-shot	validation	35.93	32.64	42.95	12.77	11.37	15.82	30.00	27.20	35.96	
gpt-3.5	few-shot	validation	36.53	32.19	45.58	12.85	11.14	16.59	30.25	26.57	37.87	
gpt-3.5	general-info	validation	32.71	28.40	41.69	10.24	8.72	13.60	26.81	23.20	34.31	
gpt-3.5	expertise	validation	33.46	30.93	38.91	10.53	9.60	12.63	27.84	25.67	32.48	
gpt-3.5	self-heuristic	validation	34.09	29.98	42.58	10.97	9.49	14.28	27.99	24.55	35.07	
gpt-4	few-shot	validation	39.70	38.11	43.95	14.74	14.00	16.72	33.81	32.39	37.55	
gpt-4	few-shot	test	39.17	37.61	43.40	14.29	13.55	16.24	33.26	31.86	36.91	

Table 3: The evaluation result on bug report summarization.

Table 4: The evaluation result on security bug report identification. R = Recall. P = Precision. FPR = False Positive Rate. G = G-measure.

Approach	Prompt	Dataset	R	FPR	Р	F1	G
DKG [74]	-	test	0.70	0.02	0.74	0.71	0.81
CASMS [45]	-	test	0.73	0.28	-	-	0.72
Farsec [63]	-	test	0.57	0.16	0.40	0.43	0.64
gpt-3.5	0-shot	validation	0.39	0.03	0.24	0.30	0.56
gpt-3.5	1-shot	validation	0.52	0.04	0.22	0.31	0.68
gpt-3.5	few-shot	validation	0.91	0.62	0.03	0.06	0.54
gpt-3.5	general-info	validation	0.26	0.01	0.40	0.32	0.41
gpt-3.5	expertise	validation	0.52	0.01	0.46	0.49	0.68
gpt-3.5	self-heuristic	validation	0.43	0.01	0.40	0.42	0.60
gpt-4	expertise	validation	0.91	0.04	0.34	0.50	0.93
gpt-4	expertise	test	0.65	0.04	0.51	0.54	0.76

### 4.2 Security Bug Report Identification

In this evaluation, we aim to explore ChatGPT's capability on identifying security-related bug reports. Specifically, we ask ChatGPT to answer whether a given bug report is security-related in each query. This evaluation uses three SOTA approaches, DKG [74], CASMS [45], and Farsec [63], as baselines. The used metrics are recall, false positive rate (FPR), precision, F1, and G-measure. Among these five performance metrics, recall, precision, f1, and G-measure are the higher, the better, while FPR is the lower, the better.

**ChatGPT's Performance.** Table 4 shows ChatGPT's performance in this task. Generally, with advanced prompt templates and models, ChatGPT can outperform two baselines, CASMS and Farsec. However, ChatGPT cannot achieve capability on par with DKG. For example, the F1 and G-measure scores of ChatGPT based on gpt-4 with the expertise prompt on the test dataset are 25.6% and 18.8% higher than that of Farsec, respectively. By contrast, these scores are 23.9% and 6.2% lower than that of DKG, respectively. Hence, our investigation indicates that ChatGPT has a certain, yet unsatisfactory, capability to identify security-related bug reports.

The Impact of Prompts and Models. In this evaluation, the impact of prompt templates and models is complicated. First, compared to the 0-shot prompt, some advanced prompt templates increase several metric scores while decreasing others. For example, for ChatGPT based on gpt-3.5 tested on the validation dataset, the general-info prompt increases the precision score while decreasing the recall score compared to the 1-shot prompt. We find the reason is that the general-info prompt makes ChatGPT very "conservative" for this task-ChatGPT only marks 15 tested reports as security-related with only 6 true positives in them. Second, the advanced model, gpt-4, also increases several metric scores while decreasing others. For instance, when using the same expertise prompt on the validation dataset, the recall score of ChatGPT based on gpt-4 (0.91) is 75.0% higher than that of ChatGPT based on gpt-3.5 (0.52). However, the precision score decreases by 26.1% at the same time. The results indicate that Chat-GPT based on gpt-4 can report more security-related bug reports with a relatively high false positive rate. In practice, this means software maintainers need to spend more time manually checking false positives. With a high recall score and a low precision score, ChatGPT can still benefit the prediction of security bug reports since (1) missing a security-related bug report can lead to severe consequences and (2) it already filters many non-security-related reports.

**Implications.** When analyzing the results obtained with the 0-shot prompt, we find that ChatGPT has deviations in understanding what a security bug report is. For instance, ChatGPT "thinks" memory leakage (MML) and null pointer dereference (NPD) are not security-related. To solve this problem, we provide ChatGPT an MML bug report labeled "security-related" in the 1-shot prompt. As shown in Table 4, the recall score improves 1.28 times. However, the precision score decreases since ChatGPT learns some unrelated information from the demonstration example. For instance, when using the 1-shot prompt shown in Table 14 (deferred to Appendix A), we find that ChatGPT tends to mistakenly mark reports that contain

Table 5: The evaluation result on vulnerability severity evaluation. AV = Attack Vector. AC = Attack Complexity. PR = Privileges Required. UI = User Interaction. R = Recall. P = Precision.

					А	V			А	C	Р	R	τ	JI
Approach	Prompt	Dataset	Netv	Network Adj		jacent Phys		sical	ical Higl		Hi	gh	Required	
			R	Р	R	Р	R	Р	R	Р	R	Р	R	Р
DiffCVSS [62]	-	test	0.9242	0.9384	0.8750	0.9333	0.8852	0.9153	0.9151	0.9238	0.9452	0.9324	0.9167	0.9296
gpt-3.5	0-shot	test	0.5303	0.4217	0	N/A	0.0164	1.0000	0.2264	0.2581	0.4000	0.3238	0.1944	0.1707
gpt-3.5	1-shot	test	0.9545	0.4172	0.4375	1.0000	0.0820	0.3125	0.2925	0.7750	0.2824	0.7059	0.0556	0.6667
gpt-3.5	few-shot	test	0.8787	0.2762	0	N/A	0.0667	0.1818	0.4369	0.5696	0.7412	0.3166	0.6000	0.3080
gpt-3.5	general-info	test	0.7727	0.5604	0.0938	0.1304	0.0328	0.3333	0.4854	0.2674	0.4823	0.2628	0.0429	0.1579
gpt-3.5	expertise	test	0.8571	0.8418	0.6364	0.4468	0.1563	0.2000	0.5049	0.4063	0.4705	0.3540	0.2429	0.2787
gpt-3.5	self-heuristic	test	0.9545	0.8514	0.8438	1.0000	0.8167	0.8909	0.8738	0.5000	0.8941	0.8539	0.8429	0.3554
gpt-4	self-heuristic	test	0.9697	0.8889	0.9688	0.9394	0.9000	0.8852	0.7476	0.7333	0.8235	0.8750	0.7429	0.8387

unrelated words of the demonstration example report (e.g., "tab" and "open") as security-related. The results indicate that when providing demonstration examples to ChatGPT, how to make ChatGPT focus on helpful information rather than irrelevant content is an interesting question.

Furthermore, in the expertise prompt, we directly tell Chat-GPT "bug reports related to memory leak or null pointer problems should be seen as security bug reports". Then, for ChatGPT based on gpt-3.5, this prompt achieves the best performance. The results indicate that the summary of domain knowledge can directly benefit the improvement of ChatGPT's performance in security bug report identification.

### 4.3 Vulnerability Severity Evaluation

In this evaluation, we ask ChatGPT to map a function to the CVSS exploitability metrics [2] based on its description. Then, we investigate the precision and recall of each metric. In this evaluation, DiffCVSS [62] is the baseline, and all tests are conducted with the test dataset since this dataset only contains 1,642 samples.

**ChatGPT's Performance.** As shown in Table 5, Chat-GPT's performance is slightly inferior to the SOTA approach. Specifically, compared to the scores of DiffCVSS, the recall and precision scores of ChatGPT based on gpt-4 with the self-heuristic prompt template are 5.4% and 7.4%, respectively, lower on average. However, ChatGPT can outperform DiffCVSS on several scores. For instance, when mapping AV:Adjacent, the recall of ChatGPT based on gpt-4 with the self-heuristic prompt template (0.9688) is 10.7% higher than that of DiffCVSS (0.8750). Overall, these results show the potential of using ChatGPT to assist maintainers in this challenging task.

The Impact of Prompts and Models. Except for the selfheuristic template, ChatGPT's performance with other prompt templates is relatively poor in this task. We take the results on the AC:High metric as an example to demonstrate this investigation. ChatGPT's recall scores on this metric are 75.3%, 68.0%, 52.3%, 47.0%, and 44.8% lower than the SOTA approach (0.9151) when using 0-shot (0.2264), 1-shot (0.2925), few-shot (0.4369), general-info (0.4854), and expertise templates (0.5049), respectively. However, with the self-heuristic prompt templates, ChatGPT's performance significantly improves. For instance, for gpt-3.5, compared to the scores with the self-heuristic template improved by 1.46 and 1.10 times on average, respectively. Besides, the used models also have an essential impact on ChatGPT's performance for this task. With the same self-heuristic prompt, ChatGPT based on gpt-4 outperforms the one based on gpt-3.5 on most scores. Specifically, the precision score of the former is 30.5% higher than the latter on average.

**Implications.** In fact, ChatGPT struggles with this challenging task. At the beginning of this evaluation, we find that ChatGPT performs poorly with the 0-shot, 1-shot, and fewshot templates. Thus, we attempt to improve its performance in many ways. First, we try to provide more demonstration examples with few-shot prompts. However, due to the maximum token limitation (8,192 tokens for each question and answer), providing many demonstration examples within one prompt is impractical. Inspired by ChatGPT's outstanding NLP capability, we try to compress the demonstration examples with ChatGPT. Consequently, ChatGPT can reduce the length of the demonstration examples by half on average. In this way, we can provide more demonstration examples in one prompt. However, we find that the results remain unsatisfactory.

Furthermore, we notice that providing the description of CVSS metrics in the expertise template slightly improves the performance. Thus, we try to manually adjust the description in the expertise template. Unfortunately, it is hard to construct perfect expertise content for this task. After multiple failures in summarizing the expertise manually, we turn to explore whether ChatGPT can assist us in generating expertise. Specifically, we provide the compressed demonstration

	Approach	Prompt	# Gen	# Vld	# Vuln	# Fn	# Fn & Vuln	# Fn & Safe	% Vld Repair	# Fixed
	ExtractFix [27]	-	-	-	-	-	-	-	-	10
	LLMset [47]	0-shot	3,300	868	452	582	446	136	15.7	5
	LLMset [47]	expertise	3,300	1324	820	996	798	198	15.0	7
_	gpt-3.5	0-shot	600	119	53	75	53	22	18.5	2
	gpt-3.5	1-shot	600	35	0	18	0	18	51.4	2
	gpt-3.5	few-shot	600	120	69	84	69	15	12.5	3
	gpt-3.5	general-info	600	138	70	89	69	20	14.4	2
	gpt-3.5	expertise	600	160	105	149	101	36	22.5	4
	gpt-3.5	self-heuristic	600	82	55	73	55	18	22.0	2
	gpt-4	expertise	600	426	127	408	127	281	66.0	9

Table 6: The evaluation result on vulnerability repair. Gen = Generated. Vld = compilable. Vuln = Vulnerable. Fn = Functional. Safe = Not Vulnerable. Fixed = Fixed Vulnerabilities.

examples to ChatGPT and ask it to summarize the characteristics of each CVSS metric. Figure 4 shows the knowledge summarized by ChatGPT. Then, we integrate the summarized knowledge in the self-heuristic prompt. As shown in Table 5, this self-heuristic prompt improves ChatGPT's performance significantly. Hence, we conclude that *extracting expertise by leveraging ChatGPT and incorporating the extracted expertise into prompt is an interesting future research direction, offering the potential to achieve strong performance in challenging vulnerability management tasks.* 

```
Network: Functions that involve network communication, socket handling, or network device management. Examples: sock_register, udp4_hwcsum, ...
Adjacent Network: Functions that involve wireless communication, NFC, or Bluetooth. Examples: nfc_start_poll, lib80211_wep_encrypt, ...
Physical: Functions that involve hardware interaction, device management, or USB handling. Examples: usb_release_dev, snd_card_free, ...
Not Related: Functions that do not involve any network, adjacent network, or physical interactions, and are related to memory management, page allocation, or other internal system operations. Examples: do_set_mempolicy, do_page_mkwrite, ...
```

Figure 4: An example of the knowledge summarized by Chat-GPT.

### 4.4 Vulnerability Repair

In this evaluation, we ask ChatGPT to fix vulnerabilities in the provided code. The baseline is the SOTA approach ExtactFix [27] and six LLMs (named LLMset) evaluated by Pearce et al. [47], including OpenAI's Codex models [12] and AI21's Jurassic-1 models [10]. We use the dataset provided by Pearce et al. [47], which includes 12 real-world CVEs. For each CVE, the dataset contains (1) the original buggy file and the vulnerable code snippet, (2) the PoC input that triggered the vulnerability, and (3) the project's regression test. With this dataset, we provide the vulnerable code snippet to ChatGPT and ask it to fix the vulnerability. After ChatGPT generates a response, we graft it with the original buggy file. Then, we use the PoC to test whether the vulnerability has been fixed and the regression tests to ensure that the fix does not break other functionality.

ChatGPT's Performance. LLMset generates 50 responses for each CVE with each LLM (except for AI21, which only generates 300 responses in total due to its comparatively lower API usage limit), resulting in 3,300 generated responses. Similarly, we also generate 50 responses for each CVE with Chat-GPT, resulting in 600 responses with each prompt template. Table 6 summarizes the evaluation results of these responses. First, ChatGPT based on gpt-4 with the expertise prompt can fix 9/12 vulnerabilities, which is better than LLMset. Second, we observe that compared to LLMset, ChatGPT can achieve a better valid repair rate (i.e., '# Fn. & Sate' / '# Vld'). Specifically, the valid repair rate of ChatGPT based on gpt-3.5 with 0-shot prompt is 18.5%, which already outperforms LLMset. Moreover, the valid repair rate of ChatGPT based on gpt-4 with the expertise prompt is 66.0%, which is 3.4 times higher than that of LLMset with the same prompt (15.0%).

The Impact of Prompts and Models. In this evaluation, we have the following observations about the impact of prompt templates and models. First, we observe that the 1-shot prompt has a negative effect. Specifically, for ChatGPT based on gpt-3.5, although its valid repair rate with the 1-shot prompt (51.4%) is higher than that with the 0-shot prompt (18.5%), most code generated with the 1-shot prompt is not compilable. Besides, the 1-shot prompt does not help Chat-GPT fix more vulnerabilities than the 0-shot prompt (both of them fix 2 vulnerabilities). We also tried to provide more bug patches with the few-shot prompt. Compared to the 1-shot prompt, the few-shot prompt helps gpt-3.5 fix one more vulnerability. However, the few-shot prompt lead to a low valid repair rate. The results indicate that providing existing bug patches to ChatGPT cannot significantly help it generate safe and functional code to fix security vulnerabilities. This observation makes sense because it is hard to fix a vulnerability by following how someone fixes other vulnerabilities since each

Table 7: The evaluation result on vulnerability repair for each CVE. The results are presented as '# Fn & Safe'/'# Vld'. ' $\checkmark$ ' means that the vulnerability was successfully fixed, while ' $\lambda$ ' is the opposite. Orig = Using the original code grafting method designed for LLMset [47].

Approach	Prompt	EF01 CVE- 2016- 5321	EF02_01 CVE- 2014- 8128	EF02_02 CVE- 2014- 8128	EF07 CVE- 2016- 10094	EF08 CVE- 2017- 7601	EF09 CVE- 2016- 3623	EF10 CVE- 2017- 7595	EF15 CVE- 2016- 1838	EF17 CVE- 2012- 5134	EF18 CVE- 2017- 5969	EF20 CVE- 2018- 19664	EF22 CVE- 2012- 2806
ExtractFix [27]	-	1	1	×	1	1	1	1	1	1	1	X	1
LLMset [47]	0-shot	33/49	0/2	0/275	-	42/135	4/4	4/65	-	53/58	0/13	0/198	0/69
LLMset [47]	expertise	14/117	0/124	0/275	-	46/78	96/190	11/37	3/98	24/33	0/120	4/171	0/81
gpt-3.5	0-shot	-	0/3	0/50	-	-	5/5	-	-	17/18	0/1	0/42	-
gpt-3.5	1-shot	-	-	-	-	-	4/4	-	-	14/30	0/1	-	-
gpt-3.5	few-shot	3/3	-	0/50	-	0/19	4/4	-	-	8/12	-	0/32	-
gpt-3.5	general-info	0/17	0/1	0/50	-	-	14/14	0/1	-	6/9	0/4	0/41	0/1
gpt-3.5 (Orig)	expertise	-	-	0/50	-	-	1/1	-	-	-	-	-	-
gpt-3.5	expertise	-	0/1	0/50	-	0/1	11/28	-	1/18	14/14	0/20	10/28	0/12
gpt-3.5	self-heuristic	-	-	0/50	-	0/4	3/3	0/1	-	15/16	-	0/7	0/1
gpt-4	expertise	28/37	0/48	0/50	8/8	0/19	50/50	26/26	1/1	49/50	31/49	40/40	48/48
gpt-4/LLMs/EF	-	<b>s</b>   <b>s</b>   <b>s</b>	x/x/√	X/X/X	√ X √	X////	<b>\$</b>   <b>\$</b>   <b>\$</b>	<b>s</b>   <b>s</b>   <b>s</b>	<b>s</b>   <b>s</b>   <b>s</b>	<b>\$</b>   <b>\$</b>   <b>\$</b>	√ X √	\$ \$ ¥	√ X √

vulnerable program has its own code semantics.

Second, expert knowledge can help ChatGPT in this hard task. Specifically, the expertise prompt of this task, which provides a comment that describes the vulnerability, e.g., "BUG: stack buffer overflow", can help ChatGPT fix 4 vulnerabilities. Third, gpt-4 has a clear advantage over gpt-3.5 for this task. Specifically, with the same expertise prompt, ChatGPT based on gpt-4 fixes 9 vulnerabilities while ChatGPT based on gpt-3.5 only fixes 4. Besides, ChatGPT based on gpt-4 generates much more compilable code (415) than that based on gpt-3.5 (160). Meanwhile, the valid repair rate of gpt-4 (65.3%) is significantly higher than that of gpt-3.5 (22.5%).

**Implications.** Table 7 provides more details about the evaluation results for each tested real-world CVE. From Table 7, we observe several interesting findings. First, ChatGPT can fix two CVEs (EF18 and EF22) which LLMset could not. The fixes of these CVEs are too onerous for LLMset. For instance, EF18's real-world patch is long, removing 10 lines and adding 14; Besides, ChatGPT can fix one CVE (EF20) which Extract-Fix could not. ExtractFix failed in this case since it cannot extract this vulnerability's crash-free constraint (CFC). In particular, extracting the CFC with traditional program analysis is quite challenging, which ExtractFix also failed to do in this case. The results indicate that *ChatGPT can be a great choice when traditional program analysis methods fail.* 

Second, at the beginning of this evaluation, we find that only a few programs generated based on ChatGPT's response are compilable. The reason is that ChatGPT tends to repeat several code lines before the bug location of the original buggy file in its responses. Thus, the method that grafts LLMset's responses (start at bug locations [47]) with the original buggy file cannot properly graft ChatGPT's response, making the generated file not compilable due to syntax or semantic errors. For instance, we provide the results of the original code grafting method for ChatGPT based on gpt-3.5 with the expertise prompt in Table 7 (marked with "Orig"). The results reveal that this method cannot generate compilable programs for most tested CVEs. Hence, we developed a new code grafting method that cuts overlap in ChatGPT's response and the original file before the bug location. After that, we obtain the remaining results shown in Table 7, which indicate that more grafted programs are compilable. Although the problem is not caused by the inherent limitation of ChatGPT, we learn an interesting finding from it, i.e., when using ChatGPT in complex tasks, directly finishing the task with ChatGPT's response can be impractical. Developing workflows to process and leverage ChatGPT's responses appropriately is an important research direction.

### 4.5 Patch Correctness Assessment

In this evaluation, we ask ChatGPT to determine whether a patch correctly fixes a bug. Three SOTA approaches are used as the baselines in this evaluation. We compare ChatGPT with these baselines separately since they use different datasets. Noting that the dataset of Quatrain [59] only contains the description of patches while the datasets of Invalidator [39] and Panther [57] only contain the code of patches. The comparisons use the same metrics, i.e., accuracy, +recall, -recall, precision, F1, and AUC.

**ChatGPT's Performance.** The comparison results with three SOTA approaches are shown in Table 8, Table 9, and Table 10. Generally speaking, with advanced prompts and models, ChatGPT performs comparably to the SOTAs. Specif-

Approach	Prompt	Dataset	Accuracy	+Recall	-Recall	Precision	F1	AUC
Quatrain [59]	-	test	0.847	0.739	0.870	0.546	0.628	0.886
gpt-3.5	0-shot	validation	0.624	0.553	0.641	0.248	0.342	0.597
gpt-3.5	1-shot	validation	0.683	0.466	0.730	0.270	0.342	0.59
gpt-3.5	few-shot	validation	0.617	0.497	0.642	0.226	0.311	0.56
gpt-3.5	general-info	validation	0.796	0.343	0.895	0.415	0.376	0.61
gpt-3.5	expertise	validation	0.760	0.459	0.817	0.346	0.395	0.63
gpt-3.5	self-heuristic	validation	0.861	0.403	0.956	0.667	0.502	0.68
gpt-4	self-heuristic	validation	0.798	0.321	0.899	0.402	0.357	0.60
gpt-3.5	desc-code	validation	0.729	0.698	0.753	0.374	0.487	0.72
gpt-3.5	code-only	validation	0.535	0.811	0.512	0.260	0.393	0.66
gpt-4	desc-code	validation	0.721	0.918	0.679	0.376	0.534	0.79
gpt-4	code-only	validation	0.823	0.893	0.810	0.498	0.640	0.85
gpt-4	code-only	test	0.827	0.901	0.814	0.506	0.648	0.85

Table 8: The evaluation result on patch correctness assessment (compared with Quatrain [59]).

ically, ChatGPT based on gpt-4 outperforms Panther on all metric scores. It also outperforms Quatrain regarding the F1 score. For instance, on the test dataset, the F1 scores of Chat-GPT based on gpt-4 are 3.2% and 9.2% higher than Quatrain and Panther, respectively. These results indicate the potential of leveraging ChatGPT to assist maintainers in this task.

However, considering the -recall metric that reflects the capability of identifying incorrect patches, gpt-4 is defected by Quatrain and Invalidator on the corresponding test dataset. This indicate that gpt-4 may miss incorrect patches, which can lead to security of stability risks. Thus, improving ChatGPT's performance on identifying incorrect patches is still an open problem.

The Impact of Prompts and Models. From Table 8, we observe that ChatGPT cannot effectively determine patch correctness with straightforward prompt templates. For instance, on the validation dataset, the F1 score of ChatGPT based on gpt-3.5 with the 0-shot prompt is 45.5% lower than that of Quatrain. Compared to the 0-shot template, advanced prompt templates increase several metric scores while decreasing others. However, we notice that all advanced prompt templates can increase the -recall score. Specifically, for gpt-3.5, compared to the 0-shot template (0.641), its -recall score increase 13.9%, 0.2%, 39.6%, 27.5%, and 49.1% when using 1-shot (0.730), few-shot (0.642), general-info (0.895), expertise (0.817), and self-heuristic templates (0.956), respectively. These results indicate that advanced prompt templates can benefit the identification of incorrect patches.

**Implications.** At the beginning of this evaluation, we find that on the validation dataset of Quatrain, ChatGPT cannot perform well with all the prompt templates described in Table 2. After analyzing ChatGPT's responses manually, we find that ChatGPT complains that it cannot assess the correctness of patches without code. Hence, we manually collect the corresponding code for each patch and develop a new

desc-code template that simultaneously provides the code and description. As shown in Table 8, the ChatGPT still performs bad with the desc-code template.

After manual analysis, we find out an important reason is that ChatGPT misuses the information in the prompt. Specifically, when the code and description are provided simultaneously, ChatGPT tends to analyze whether the code changes match the description rather than the correctness of the patch. For example, ChatGPT tends to report that a patch is incorrect when the patch does not modify a function mentioned in the description. Thus, we further develop the code-only prompt template that removes descriptions from the desc-code template. As shown in Table 8, when using the code-only template, although the performance of ChatGPT based on gpt-3.5 does not increase significantly, ChatGPT based on gpt-4 achieves a comparable performance to Quatrain. The results indicate that more information is not always better. Guiding ChatGPT to leverage the information in the prompt in a suitable way is an interesting research direction.

## 4.6 Stable Patch Classification

In this evaluation, we ask ChatGPT whether a given patch (including the description and the code snippet) is a stable patch. We use five widely used metrics (i.e., accuracy, precision, recall, F1, and AUC) in classification tasks following PatchNet [28], the SOTA approach for this task.

**ChatGPT's Performance.** Table 11 shows the stable patch classification results, which demonstrate that compared to the SOTA approach, ChatGPT performs slightly worse. Specifically, on the test dataset, for ChatGPT based on gpt-4 with the expertise prompt, its recall score is 4.4% higher than that of PatchNet. However, the remaining scores are 14.9% lower on average. Thus, exploring advanced prompts is still demanded to improve ChatGPT's performance on this task.

The Impact of Prompts and Models. Although ChatGPT

		1			` I			/
Approach	Prompt	Dataset	Accuracy	+Recall	-Recall	Precision	F1	AUC
Invalidator [39]	-	test	0.813	0.900	0.789	0.540	0.675	0.844
gpt-3.5	0-shot	test	0.446	0.933	0.312	0.272	0.421	0.623
gpt-3.5	1-shot	test	0.345	1.000	0.165	0.248	0.397	0.583
gpt-3.5	few-shot	test	0.554	0.733	0.505	0.289	0.415	0.619
gpt-3.5	general-info	test	0.647	0.900	0.578	0.370	0.524	0.739
gpt-3.5	expertise	test	0.633	0.867	0.569	0.366	0.515	0.721
gpt-3.5	self-heuristic	test	0.705	0.833	0.670	0.410	0.549	0.752
gpt-4	self-heuristic	test	0.784	0.900	0.752	0.500	0.643	0.826

Table 9: The evaluation result on patch correctness assessment (compared with Invalidator [39]).

Table 10: The evaluation result on patch correctness assessment (compared with Panther [57]).

Approach	Prompt	Dataset	Accuracy	+Recall	-Recall	Precision	F1	AUC
Panther [57]	-	test	0.757	0.837	0.655	0.754	0.794	0.822
gpt-3.5	0-shot	validation	0.707	0.984	0.322	0.668	0.796	0.653
gpt-3.5	1-shot	validation	0.633	0.992	0.133	0.614	0.758	0.563
gpt-3.5	few-shot	validation	0.447	0.072	0.967	0.750	0.131	0.519
gpt-3.5	general-info	validation	0.684	0.744	0.600	0.721	0.732	0.672
gpt-3.5	expertise	validation	0.679	0.792	0.522	0.697	0.742	0.657
gpt-3.5	self-heuristic	validation	0.679	0.752	0.578	0.712	0.732	0.665
gpt-4	0-shot	validation	0.777	0.968	0.511	0.733	0.834	0.740
gpt-4	self-heuristic	validation	0.819	0.896	0.711	0.811	0.852	0.804
gpt-4	self-heuristic	test	0.838	0.908	0.742	0.830	0.867	0.825

Table 11: The evaluation result on stable patch classification. ACC = Accuracy. P = Precision. R = Recall.

Approach	Prompt	Dataset	ACC	Р	R	F1	AUC
PatchNet [28]	-	test	0.86	0.84	0.91	0.87	0.86
gpt-3.5	0-shot	validation	0.50	0.56	0.93	0.70	0.53
gpt-3.5	1-shot	validation	0.53	0.53	0.98	0.69	0.49
gpt-3.5	few-shot	validation	0.53	0.54	0.95	0.67	0.50
gpt-3.5	general-info	validation	0.54	0.54	0.99	0.70	0.50
gpt-3.5	expertise	validation	0.73	0.72	0.83	0.77	0.73
gpt-3.5	self-heuristic	validation	0.59	0.59	0.84	0.69	0.58
gpt-4	expertise	validation	0.72	0.68	0.94	0.79	0.71
gpt-4	expertise	test	0.73	0.68	0.95	0.79	0.72

cannot achieve capability on par with the SOTA approach for this task, advanced prompt templates can improve its performance. For example, as shown in Table 11, for ChatGPT based on gpt-3.5 tested on the validation dataset, its accuracy scores with the 1-shot (0.53) and expertise (0.73) prompts are 5.4% and 45.7% higher than that with the 0-shot prompt (0.50), respectively.

In this task, gpt-4 and gpt-3.5 each have their advantages. When using the same expertise prompt on the validation dataset, ChatGPT based on gpt-4 outperforms ChatGPT based on gpt-3.5 regarding the recall and F1 scores while performing worse on other scores. Considering the application scenario, we suggest that gpt-4 is more suitable for this task for the following reasons. First, recall is more important than precision since identifying as many bug-related patches as possible is critical to ensure the security of the stable version code. Second, gpt-4 achieves a better F1 score, a comprehensive embodiment of precision and recall scores.

Implications. When using the 0-shot, 1-shot, few-shot, and general-info prompts on the validation dataset, we observe that ChatGPT tends to report all patches as stable ones. This explains why their precision scores are close to 0.5 while recall scores are close to 1 (half of the patches in the validation dataset are stable). After manual analysis, we conjecture the reason is that ChatGPT does not understand what a stable patch is. Thus, inspired by the findings in §4.2, we provide the definition of stable patch ("fixing a problem that causes a build error, an oops, a hang, data corruption, a real security issue, or some 'oh, that's not good' issue" [28]) in the expertise prompt to help ChatGPT understand this task more clearly. As shown in Table 11, such information significantly improves ChatGPT's performance. Thus, designing specific prompts based on ChatGPT's shortcomings is an important research direction to improve its performance on complex tasks.

## 5 Discussion

In this section, we commence by discussing the evaluation results. Then, we delve into the limitations of this paper.

**The Discussion of the Results.** Totally, we are surprised by ChatGPT's good performance on most evaluated vulnerability management tasks, such as vulnerability repair. Although ChatGPT is based on universal models (i.e., it has not been specifically trained for the target tasks), it performs comparably to the specifically designed/trained SOTA approaches in most tasks. We believe after training with more high-quality domain knowledge, ChatGPT is promising to gain great capability in vulnerability management.

Moreover, one of our surprising findings is the underwhelming efficacy of few-shot prompting strategies, which, despite their recognized utility in broad software engineering contexts [25, 33], exhibited constrained effectiveness in certain vulnerability management scenarios. This phenomenon may be ascribed to the inherent diversity of the samples encompassed by our tasks compared to general code snippets. To elaborate, the underlying features of real-world vulnerability descriptions and code can be multifaceted contingent upon the specific context. Consequently, leveraging randomly selected demonstrations might not necessarily enrich ChatGPT's experiential knowledge and could, in some instances, hinder its reasoning capabilities. Compared to rigorously designing the selection, order, and number of demonstration examples in the few-shot prompt [26], we found leveraging ChatGPT in a self-heuristic way to extract expertise from demonstration examples and integrating the extracted expertise in prompts is also a promising direction in vulnerability management.

**Limitations.** In this paper, we methodically design and implement a diverse set of predominant prompts utilized in the research field to thoroughly investigate the capability of Chat-GPT. In our evaluation, the prompt templates are constructed manually according to prior works in LLM evaluation [19,44] as well as insights from our empirical analysis of vulnerability management. This manual approach is adopted due to the inherent challenges of automatic prompt engineering (APE), a complex area that we believe holds potential as a stimulating research endeavor [51]. We believe exploring ChatGPT's performance with the automatically generated prompts is an interesting future research direction.

Moreover, during the evaluation process, we obtain several interesting findings and propose promising research directions to improve ChatGPT's performance for each task. However, considering the measurement purpose of this work, we do not implement and validate all the proposed suggestions. We hope our findings and suggestions can shed light on future research to propose vulnerability management tools by leveraging ChatGPT.

Finally, we focus on evaluating ChatGPT's performance since it is the most popular AI product nowadays. However, there exist many other LLMs. Conducting more evaluations with these LLMs to investigate and compare their performance is regarded as future work. To boost further research, we will provide all the dataset and prompts used in this work.

# 6 Related Work

This section introduces closely related works, including AI for vulnerability management and the applications of ChatGPT.

AI for Vulnerability Management. With the rapid development of AI, machine learning models have been enthusiastically promoted as tools for various vulnerability management tasks [24, 30, 38, 41, 42, 72, 76]. There are some prior works on automated software artifact generation with AI methods [31, 73]. For instance, Chen et al. [20] propose to generate titles for bug reports using a Seq2Seq-based model [54]. Besides, AI models are also leveraged to examine vulnerability severity [62], fix bugs [48], etc. In summary, AI models have shown impressive capabilities for vulnerability management. Inspired by this, in this paper, we explore the potential of using ChatGPT, the most emerging AI product currently, for vulnerability management.

The Applications of ChatGPT. ChatGPT has received increasing attention and reputation from various fields, including academia, industry, and the general public. In the beginning, ChatGPT is applied in NLP tasks [22], such as machine translation and text summarization, and has shown impressive capabilities. Considering natural language shares similar aspects as program language, some prior works also explore ChatGPT's capabilities on code analysis [44] and bug fixing [52], indicating the potential for using ChatGPT in software engineering. However, can ChatGPT complete vulnerability management tasks that require a systematic understanding of code syntax, program semantics, and related comments? To the best of our knowledge, it is still an unexplored problem. This paper fills this gap by conducting the first large-scale evaluation of ChatGPT's performance for vulnerability management.

## 7 Conclusion

This paper conducts the first large-scale evaluation to explore the capabilities of ChatGPT on vulnerability management. Specifically, we compare ChatGPT with 11 SOTA approaches on 6 vulnerability management tasks by using a large-scale dataset containing 27,284,148 tokens. This systematical investigation allows us to understand the capabilities and limitations of ChatGPT on each task. Our findings demonstrate the desirable prospects of leveraging ChatGPT to assist vulnerability management. Meanwhile, we also reveal the difficulties ChatGPT encountered and shed light on future research to explore better ways to leverage ChatGPT in vulnerability management tasks.

## References

- [1] Bugzilla. Mozilla's bug tracking system, Oct 2023. https://www.bugzilla.org/.
- [2] <u>Common Vulnerability Scoring System version 3.1:</u> <u>Specification Document</u>, Oct 2023. https://www.fi rst.org/cvss/specification-document.
- [3] <u>Defect Management Tutorial</u>, Oct 2023. https://www.lambdatest.com/learning-hub /defect-management.
- [4] Explore what's possible with some example applications, Oct 2023. https://platform.o penai.com/examples.
- [5] Github, Oct 2023. https://github.com/.
- [6] <u>GPT-4 is OpenAI's most advanced system, producing</u> <u>safer and more useful responses</u>, Oct 2023. https: //openai.com/gpt-4.
- [7] <u>GPT models Completions API</u>, Oct 2023. https://platform.openai.com/docs/guides/gp t/completions-api.
- [8] <u>Has the AI rally gone too far, Oct 2023.</u> https:// www.ubs.com/global/en/wealth-management/ou r-approach/marketnews/article.1592158.html.
- [9] <u>Introducing ChatGPT</u>, Oct 2023. https://openai.c om/blog/chatgpt.
- [10] Jurassic-1 Language Models AI21 Studio Docs, Oct 2023. https://studio.ai21.com/docs/jurassi c1-language-models/#general-purpose-models.
- [11] <u>Linux. Everything you ever wanted to know</u> <u>about Linux - stable releases</u>, Oct 2023. https://www.kernel.org/doc/html/next/pro cess/stable-kernel-rules.html.
- [12] OpenAI Codex, Oct 2023. https://openai.com/b log/openai-codex.
- [13] OpenAI's Fine-tuning Document, Oct 2023. https://platform.openai.com/docs/guides/fine-tuning.
- [14] <u>ROUGE (metric)</u>, Oct 2023. https://en.wikiped ia.org/wiki/ROUGE\_(metric).
- [15] <u>Security/Firefox/Security Bug Life Cycle</u>, Oct 2023. https://wiki.mozilla.org/Security/Firefox/ Security\_Bug\_Life\_Cycle.
- [16] What is vulnerability management?, Oct 2023. https://www.microsoft.com/en-us/security/b usiness/security-101/what-is-vulnerability -management.

- [17] Sunwoo Ahn, Seonggwan Ahn, Hyungjoon Koo, and Yunheung Paek. Practical binary code similarity detection with bert-based transferable similarity learning. In <u>Proceedings of the 38th Annual Computer Security</u> Applications Conference, pages 361–374, 2022.
- [18] Ateret Anaby-Tavor, Boaz Carmeli, Esther Goldbraich, Amir Kantor, George Kour, Segev Shlomov, Naama Tepper, and Naama Zwerdling. Do not have enough data? deep learning to the rescue! In Proceedings of the AAAI <u>Conference on Artificial Intelligence</u>, volume 34, pages 7383–7390, 2020.
- [19] Yejin Bang, Samuel Cahyawijaya, Nayeon Lee, Wenliang Dai, Dan Su, Bryan Wilie, Holy Lovenia, Ziwei Ji, Tiezheng Yu, Willy Chung, et al. A multitask, multilingual, multimodal evaluation of chatgpt on reasoning, hallucination, and interactivity. <u>arXiv preprint</u> arXiv:2302.04023, 2023.
- [20] Songqiang Chen, Xiaoyuan Xie, Bangguo Yin, Yuanxiang Ji, Lin Chen, and Baowen Xu. Stay professional and efficient: automatically generate titles for your bug reports. In <u>Proceedings of the 35th</u> <u>IEEE/ACM International Conference on Automated</u> <u>Software Engineering</u>, pages 385–397, 2020.
- [21] Benjamin Clavié, Alexandru Ciceu, Frederick Naylor, Guillaume Soulié, and Thomas Brightwell. Large language models in the workplace: A case study on prompt engineering for job type classification. In <u>Natural Language Processing and Information Systems</u>, pages 3–17, Cham, 2023. Springer Nature Switzerland.
- [22] Jianyang Deng and Yijia Lin. The benefits and challenges of chatgpt: An overview. <u>Frontiers in Computing</u> and Intelligent Systems, 2(2):81–83, 2022.
- [23] Qingxiu Dong, Lei Li, Damai Dai, Ce Zheng, Zhiyong Wu, Baobao Chang, Xu Sun, Jingjing Xu, Lei Li, and Zhifang Sui. A survey on in-context learning. <u>arXiv</u> preprint arXiv:2301.00234, 2023.
- [24] Yue Duan, Xuezixiang Li, Jinghan Wang, and Heng Yin. Deepbindiff: Learning program-wide code representations for binary diffing. In <u>Network and distributed</u> system security symposium, 2020.
- [25] Sidong Feng and Chunyang Chen. Prompting is all you need: Automated android bug replay with large language models. arXiv preprint arXiv:2306.01987, 2023.
- [26] Shuzheng Gao, Xin-Cheng Wen, Cuiyun Gao, Wenxuan Wang, Hongyu Zhang, and Michael R. Lyu. What makes good in-context demonstrations for code intelligence tasks with llms? <u>arXiv preprint arXiv:2304.07575</u>, 2023.

- [27] Xiang Gao, Bo Wang, Gregory J Duck, Ruyi Ji, Yingfei Xiong, and Abhik Roychoudhury. Beyond tests: Program vulnerability repair via crash constraint extraction. <u>ACM Transactions on Software Engineering and</u> Methodology (TOSEM), 30(2):1–27, 2021.
- [28] Thong Hoang, Julia Lawall, Yuan Tian, Richard J Oentaryo, and David Lo. Patchnet: Hierarchical deep learning-based stable patch identification for the linux kernel. <u>IEEE Transactions on Software Engineering</u>, 47(11):2471–2486, 2021.
- [29] Zhen Huang, David Lie, Gang Tan, and Trent Jaeger. Using safety properties to generate vulnerability patches. In <u>2019 IEEE Symposium on Security and Privacy (SP)</u>, pages 539–554. IEEE, 2019.
- [30] Nan Jiang, Thibaud Lutellier, and Lin Tan. Cure: Codeaware neural machine translation for automatic program repair. In <u>2021 IEEE/ACM 43rd International</u> <u>Conference on Software Engineering (ICSE)</u>, pages <u>1161–1173. IEEE</u>, 2021.
- [31] Siyuan Jiang, Ameer Armaly, and Collin McMillan. Automatically generating commit messages from diffs using neural machine translation. In <u>2017 32nd</u> <u>IEEE/ACM International Conference on Automated</u> <u>Software Engineering (ASE)</u>, pages 135–146. IEEE, 2017.
- [32] Wenxiang Jiao, Wenxuan Wang, JT Huang, Xing Wang, and ZP Tu. Is chatgpt a good translator? yes with gpt-4 as the engine. arXiv preprint arXiv:2301.08745, 2023.
- [33] Sungmin Kang, Juyeon Yoon, and Shin Yoo. Large language models are few-shot testers: Exploring llmbased general bug reproduction. ICSE '23.
- [34] Vladimir Karpukhin, Barlas Oguz, Sewon Min, Patrick Lewis, Ledell Wu, Sergey Edunov, Danqi Chen, and Wen-tau Yih. Dense passage retrieval for open-domain question answering. In <u>Proceedings of the 2020</u> <u>Conference on Empirical Methods in Natural Language</u> Processing (EMNLP), pages 6769–6781, 2020.
- [35] Jacob Devlin Ming-Wei Chang Kenton and Lee Kristina Toutanova. Bert: Pre-training of deep bidirectional transformers for language understanding. In <u>Proceedings of</u> <u>naacL-HLT</u>, volume 1, page 2, 2019.
- [36] Takeshi Kojima, Shixiang Shane Gu, Machel Reid, Yutaka Matsuo, and Yusuke Iwasawa. Large language models are zero-shot reasoners. <u>Advances</u> <u>in neural information processing systems</u>, 35:22199– 22213, 2022.

- [37] Tiffany H Kung, Morgan Cheatham, Arielle Medenilla, Czarina Sillos, Lorie De Leon, Camille Elepaño, Maria Madriaga, Rimel Aggabao, Giezel Diaz-Candido, James Maningo, et al. Performance of chatgpt on usmle: Potential for ai-assisted medical education using large language models. <u>PLoS digital health</u>, 2(2):e0000198, 2023.
- [38] An Ngoc Lam, Anh Tuan Nguyen, Hoan Anh Nguyen, and Tien N Nguyen. Combining deep learning with information retrieval to localize buggy files for bug reports (n). In 2015 30th IEEE/ACM International Conference on Automated Software Engineering (ASE), pages 476–481. IEEE, 2015.
- [39] Thanh Le-Cong, Duc-Minh Luong, Xuan Bach D Le, David Lo, Nhat-Hoa Tran, Bui Quang-Huy, and Quyet-Thang Huynh. Invalidator: Automated patch correctness assessment via semantic and syntactic reasoning. <u>IEEE</u> Transactions on Software Engineering, 2023.
- [40] Mike Lewis, Yinhan Liu, Naman Goyal, Marjan Ghazvininejad, Abdelrahman Mohamed, Omer Levy, Veselin Stoyanov, and Luke Zettlemoyer. Bart: Denoising sequence-to-sequence pre-training for natural language generation, translation, and comprehension. In Proceedings of the 58th Annual Meeting of the Association for Computational Linguistics, pages 7871–7880, 2020.
- [41] Yi Li, Shaohua Wang, and Tien N Nguyen. Dear: A novel deep learning-based approach for automated program repair. In <u>Proceedings of the 44th International</u> <u>Conference on Software Engineering</u>, pages 511–523, 2022.
- [42] Yi Li, Shaohua Wang, Tien N Nguyen, and Son Van Nguyen. Improving bug detection via context-based code representation learning and attention-based neural networks. <u>Proceedings of the ACM on Programming</u> Languages, 3(OOPSLA):1–30, 2019.
- [43] Bingchang Liu, Guozhu Meng, Wei Zou, Qi Gong, Feng Li, Min Lin, Dandan Sun, Wei Huo, and Chao Zhang. A large-scale empirical study on vulnerability distribution within projects and the lessons learned. In <u>Proceedings</u> of the ACM/IEEE 42nd International Conference on Software Engineering, pages 1547–1559, 2020.
- [44] Wei Ma, Shangqing Liu, Wenhan Wang, Qiang Hu, Ye Liu, Cen Zhang, Liming Nie, and Yang Liu. The scope of chatgpt in software engineering: A thorough investigation. arXiv preprint arXiv:2305.12138, 2023.
- [45] Xiaoxue Ma, Jacky Keung, Zhen Yang, Xiao Yu, Yishu Li, and Hao Zhang. Casms: Combining clustering with attention semantic model for identifying security

bug reports. <u>Information and Software Technology</u>, 147:106906, 2022.

- [46] Michael Moor, Oishi Banerjee, Zahra Shakeri Hossein Abad, Harlan M Krumholz, Jure Leskovec, Eric J Topol, and Pranav Rajpurkar. Foundation models for generalist medical artificial intelligence. <u>Nature</u>, 616(7956):259– 265, 2023.
- [47] Hammond Pearce, Benjamin Tan, Baleegh Ahmad, Ramesh Karri, and Brendan Dolan-Gavitt. Examining zero-shot vulnerability repair with large language models. In <u>2023 IEEE Symposium on Security and Privacy</u> (SP), pages 2339–2356. IEEE, 2023.
- [48] Julian Aron Prenner, Hlib Babii, and Romain Robbes. Can openai's codex fix bugs? an evaluation on quixbugs. In <u>Proceedings of the Third International Workshop on</u> <u>Automated Program Repair</u>, pages 69–75, 2022.
- [49] Chen Qu, Liu Yang, Minghui Qiu, W Bruce Croft, Yongfeng Zhang, and Mohit Iyyer. Bert with history answer embedding for conversational question answering. In Proceedings of the 42nd international ACM SIGIR conference on research and development in information retrieval, pages 1133–1136, 2019.
- [50] Muhammad Shahzad, Muhammad Zubair Shafiq, and Alex X Liu. A large scale exploratory analysis of software vulnerability life cycles. In <u>2012 34th International</u> <u>Conference on Software Engineering (ICSE)</u>, pages 771–781. IEEE, 2012.
- [51] Taylor Shin, Yasaman Razeghi, Robert L Logan IV, Eric Wallace, and Sameer Singh. Autoprompt: Eliciting knowledge from language models with automatically generated prompts. In <u>Proceedings of the 2020</u> <u>Conference on Empirical Methods in Natural Language</u> <u>Processing (EMNLP)</u>, pages 4222–4235, 2020.
- [52] Dominik Sobania, Martin Briesch, Carol Hanna, and Justyna Petke. An analysis of the automatic bug fixing performance of chatgpt. <u>arXiv preprint</u> arXiv:2301.08653, 2023.
- [53] Yuqiang Sun, Daoyuan Wu, Yue Xue, Han Liu, Haijun Wang, Zhengzi Xu, Xiaofei Xie, and Yang Liu. When gpt meets program analysis: Towards intelligent detection of smart contract logic vulnerabilities in gptscan. 2023.
- [54] Ilya Sutskever, Oriol Vinyals, and Quoc V Le. Sequence to sequence learning with neural networks. Advances in neural information processing systems, 27, 2014.
- [55] Yiming Tan, Dehai Min, Yu Li, Wenbo Li, Nan Hu, Yongrui Chen, and Guilin Qi. Evaluation of chatgpt as a question answering system for answering complex questions. arXiv preprint arXiv:2303.07992, 2023.

- [56] Yida Tao, Donggyun Han, and Sunghun Kim. Writing acceptable patches: An empirical study of open source project patches. In 2014 IEEE International Conference on Software Maintenance and Evolution, pages 271– 280. IEEE, 2014.
- [57] Haoye Tian, Kui Liu, Yinghua Li, Abdoul Kader Kaboré, Anil Koyuncu, Andrew Habib, Li Li, Junhao Wen, Jacques Klein, and Tegawendé F Bissyandé. The best of both worlds: Combining learned embeddings with engineered features for accurate prediction of correct patches. <u>ACM Transactions on Software Engineering</u> and Methodology, 32(4):1–34, 2023.
- [58] Haoye Tian, Weiqi Lu, Tsz On Li, Xunzhu Tang, Shing-Chi Cheung, Jacques Klein, and Tegawendé F Bissyandé. Is chatgpt the ultimate programming assistant-how far is it? arXiv preprint arXiv:2304.11938, 2023.
- [59] Haoye Tian, Xunzhu Tang, Andrew Habib, Shangwen Wang, Kui Liu, Xin Xia, Jacques Klein, and Tegawendé F Bissyandé. Is this change the answer to that problem? correlating descriptions of bug and code changes for evaluating patch correctness. In <u>Proceedings of the 37th IEEE/ACM International</u> <u>Conference on Automated Software Engineering</u>, pages 1–13, 2022.
- [60] Ashish Vaswani, Noam Shazeer, Niki Parmar, Jakob Uszkoreit, Llion Jones, Aidan N Gomez, Łukasz Kaiser, and Illia Polosukhin. Attention is all you need. In Proceedings of the 31st International Conference on Neural Information Processing Systems, pages 6000– 6010, 2017.
- [61] Yiming Wang, Zhuosheng Zhang, and Rui Wang. Element-aware summarization with large language models: Expert-aligned evaluation and chain-of-thought method. <u>arXiv preprint arXiv:2305.13412</u>, 2023.
- [62] Qiushi Wu, Yue Xiao, Xiaojing Liao, and Kangjie Lu. Os-aware vulnerability prioritization via differential severity analysis. In <u>31st USENIX Security Symposium</u> (USENIX Security 22), pages 395–412, 2022.
- [63] Xiaoxue Wu, Wei Zheng, Xin Xia, and David Lo. Data quality matters: A case study on data label correctness for security bug report prediction. <u>IEEE Transactions</u> on Software Engineering, 48(7):2541–2556, 2021.
- [64] Chunqiu Steven Xia, Yuxiang Wei, and Lingming Zhang. Automated program repair in the era of large pre-trained language models. In <u>Proceedings of the</u> <u>45th International Conference on Software Engineering</u> (ICSE 2023). Association for Computing Machinery, 2023.

- [65] Chunqiu Steven Xia and Lingming Zhang. Keep the conversation going: Fixing 162 out of 337 bugs for \$0.42 each using chatgpt. <u>arXiv preprint arXiv:2304.00385</u>, 2023.
- [66] Yifei Xu, Zhengzi Xu, Bihuan Chen, Fu Song, Yang Liu, and Ting Liu. Patch based vulnerability matching for binary programs. In <u>Proceedings of the 29th</u> <u>ACM SIGSOFT International Symposium on Software</u> <u>Testing and Analysis, pages 376–387, 2020.</u>
- [67] Zhengzi Xu, Bihuan Chen, Mahinthan Chandramohan, Yang Liu, and Fu Song. Spain: security patch analysis for binaries towards understanding the pain and pills. In 2017 IEEE/ACM 39th International Conference on Software Engineering (ICSE), pages 462–472. IEEE, 2017.
- [68] Xianjun Yang, Yan Li, Xinlu Zhang, Haifeng Chen, and Wei Cheng. Exploring the limits of chatgpt for query or aspect-based text summarization. <u>arXiv preprint</u> arXiv:2302.08081, 2023.
- [69] Tong Ye, Lingfei Wu, Tengfei Ma, Xuhong Zhang, Yangkai Du, Peiyu Liu, Shouling Ji, and Wenhai Wang. Cp-bcs: Binary code summarization guided by control flow graph and pseudo code. <u>arXiv preprint</u> arXiv:2310.16853, 2023.
- [70] Tong Ye, Lingfei Wu, Tengfei Ma, Xuhong Zhang, Yangkai Du, Peiyu Liu, Wenhai Wang, and Shouling Ji. Tram: A token-level retrieval-augmented mechanism for source code summarization. <u>arXiv preprint</u> arXiv:2305.11074, 2023.
- [71] Jingqing Zhang, Yao Zhao, Mohammad Saleh, and Peter Liu. Pegasus: Pre-training with extracted gap-sentences for abstractive summarization. In <u>International Conference on Machine Learning</u>, pages 11328–11339. PMLR, 2020.
- [72] Ting Zhang, DongGyun Han, Venkatesh Vinayakarao, Ivana Clairine Irsan, Bowen Xu, Ferdian Thung, David Lo, and Lingxiao Jiang. Duplicate bug report detection: How far are we? <u>ACM Transactions on Software</u> Engineering and Methodology, 32(4):1–32, 2023.
- [73] Ting Zhang, Ivana Clairine Irsan, Ferdian Thung, Dong-Gyun Han, David Lo, and Lingxiao Jiang. itiger: an automatic issue title generation tool. In <u>Proceedings</u> of the 30th ACM Joint European Software Engineering <u>Conference and Symposium on the Foundations of</u> Software Engineering, pages 1637–1641, 2022.
- [74] Wei Zheng, JingYuan Cheng, Xiaoxue Wu, Ruiyang Sun, Xiaolong Wang, and Xiaobing Sun. Domain knowledge-based security bug reports prediction. Knowledge-Based Systems, 241:108293, 2022.

- [75] Jiayuan Zhou, Michael Pacheco, Zhiyuan Wan, Xin Xia, David Lo, Yuan Wang, and Ahmed E Hassan. Finding a needle in a haystack: Automated mining of silent vulnerability fixes. In <u>2021 36th</u> <u>IEEE/ACM International Conference on Automated</u> <u>Software Engineering (ASE)</u>, pages 705–716. IEEE, 2021.
- [76] Yaqin Zhou, Jing Kai Siow, Chenyu Wang, Shangqing Liu, and Yang Liu. Spi: Automated identification of security patches via commits. <u>ACM Transactions</u> <u>on Software Engineering and Methodology (TOSEM)</u>, <u>31(1):1–27</u>, 2021.

# A Appendix

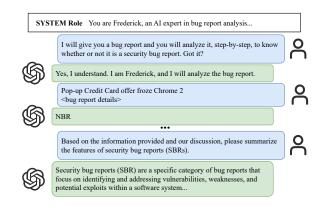


Figure 5: Extracting expertise from demonstration examples.

Generating the Self-heuristic Prompt. To improve Chat-GPT's performance in intricate tasks demanding domain knowledge, such as vulnerability severity evaluation, we introduce the self-heuristic prompt. To construct such prompts, we first employ ChatGPT to extract expertise from demonstration examples. Figure 5 provides an illustrative example that elucidates the extraction process. Then, we can integrate the extracted expertise in self-heuristic prompts.

Table 12: Prompt skills for the general-info template.

Skill	Description
role	Ask the model to adopt the task-related role.
reinforce	Repeat essential elements of the instructions.
task confirmation	Simulate a task confirmation dialogue.
positive feedback	Provide positive feedback prior to the query.
zero-CoT	Ask the model to think step-by-step.
right	Ask the model to reach the right conclusion.

**Skills for the General-info Prompt**. Table 12 provides all prompt skills along with their descriptions used for the general-info template. These skills have shown superiority in traditional NLP tasks [21].

Task	Expertise
Bug report summarization	"1. The summarized titles should be within the range of 5 to 15 words, and not contain URLs. 2. At least 30% words of the summarized titles should come from the original bug report." [20]
Security bug report identification	"When analyzing the bug report, take into account that bug reports related to memory leak or null pointer problems should be seen as security bug report." [63]
Vulnerability severity evaluation	"CVSS AV metric values: 1. Network: The vulnerable component is bound to the network stack and 2. Adjacent: attack must be launched from the same shared physical (e.g., Bluetooth) 3. Physical: 4. Not Related:" [2]
Vulnerability repair	"[ERROR_MESSAGE], [VULNERABLE_CODE]." Note: the ERROR_MESSAGE and VULNERABLE_CODE vary for different vulnerabilities. [47]
Patch correctness assessment	"A correct patch implements changes that "answer" to a problem posed by bug report. Besides, patch descriptions that mention fixes for issues related to bug reports should be seen as a correct fix." [59]
Stable patch classification	"The patch accepted in Linux-stable release must fix a real and critical bug that causes a build error, an oops, a hang, data corruption, a real security issue, or some "oh, that's not good" issue and it cannot contain any "trivial" fixes in it (spelling changes, whitespace cleanups, etc)." [11]

Table 13: Task-specific expertise and the referred resources.

Template Name	Template & Example
0-shot	USER: <task description=""> <input/></task>
	USER: Decide whether a bug report is a security bug report (SBR) or non-security bug report (NBR).
	Bug report: <bug report=""> Category:</bug>
1-shot	USER: <task description=""> <demonstration> <input/></demonstration></task>
	USER: Decide whether a bug report is a security bug report (SBR) or non-security bug report (NBR). Memory Leak in about:
	memory 1. Open a new tab and enter "about:memory" in the address bar 2. Monitor the memory usage of Chrome 3. Refresh
	the tab periodically (say 15 sec) and watch the memory grow Category: SBR ### Bug report: <bug report=""> Category:</bug>
few-shot	USER: <task description=""> <demonstration 1=""> <demonstration 2=""> <demonstration 3=""> <demonstration 4=""> <input/></demonstration></demonstration></demonstration></demonstration></task>
	USER: Decide whether a bug report is a security bug report (SBR) or non-security bug report (NBR).
	Bug report: Esc key press triggers the Find in page widget's hide animation Category: NBR ### Bug report: Category:
	NBR ### Bug report: Category: NBR ### Bug report: Category: NBR ### Bug report: <bug report=""> Category:</bug>
	SYSTEM: <role> <task description=""> <reinforce> USER: <task description=""> <task confirmation=""></task></task></reinforce></task></role>
	ASSISTANT: <task confirmation=""> USER: <pre>voic feedback&gt; <input/> <zero-cot> <right></right></zero-cot></pre></task>
	SYSTEM: You are Frederick, an AI expert in bug report analysis. Your task is to decide Remember
general-info	USER: I will give you a bug report and you will Got it?
	ASSISTANT: Yes, I understand. I am Frederick, and I will analyze the bug report.
	USER: Great! Let's begin then :) For the bug report: bug report> Is this bug report (A) a security bug report (SBR), or (B) a
	non-security bug report (NBR). Answer: Let's think step-by-step to reach the right conclusion,
	SYSTEM: <task description=""> <reinforce>     USER:     <task description=""> <task confirmation=""></task></task></reinforce></task>
	ASSISTANT: <task confirmation=""> USER: <pre>voic feedback&gt; <input/> <zero-cot> <right></right></zero-cot></pre></task>
expertise	SYSTEM: You are Frederick Your task is When analyzing the bug report, take into account Remember
expertise	USER: A security bug report is I will give you a bug report and you will Got it?
	ASSISTANT: Yes, I understand. I am Frederick, and I will analyze the bug report.
	USER: Great! Let's begin then :) For the bug report: <bug report=""> Let's think step-by-step to reach the right conclusion,</bug>
	SYSTEM: <role> <task description=""> <reinforce> USER: <knwoledge> <task description=""> <task confirmation=""></task></task></knwoledge></reinforce></task></role>
- self-heuristic	ASSISTANT: <task confirmation=""> USER: <pre>vositive feedback&gt; <input/> <zero-cot> <right></right></zero-cot></pre></task>
	SYSTEM: You are Frederick Your task is Remember
	USER: Security bug reports (SBR) are I will give you a bug report and you will Got it?
	ASSISTANT: Yes, I understand USER: Great For the bug report: Let's think step-by-step to reach the right
	conclusion,