# What Do I Hear? Generating Sounds for Visuals with ChatGPT

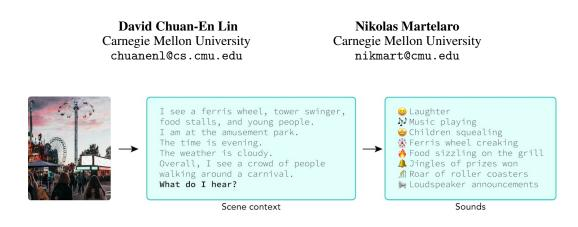


Figure 1: We first translate visual elements into a detailed scene description. We then ask ChatGPT to ideate sounds for the scene using the trigger: *What do I hear?* Live demo: http://soundify.cc.

## 1 Introduction

This short paper introduces a workflow for generating realistic soundscapes for visual media. In contrast to prior work, which primarily focus on matching sounds for *on-screen* visuals [7, 15, 2], our approach extends to suggesting sounds that *may not be immediately visible* but are essential to crafting a convincing and immersive auditory environment. Our key insight is leveraging the reasoning capabilities of language models, such as ChatGPT [8]. In this paper, we describe our workflow, which includes creating a scene context, brainstorming sounds, and generating the sounds.

## 2 Method

#### 2.1 Creating a Scene Context

In order to suggest realistic and fine-grained sounds for a scene, we first develop a detailed understanding of the scene. We perform scene understanding in a multi-level and multimodal manner (Figure 2). The first layer focuses on the visible objects. We use Recognize Anything [14] to detect object categories from a combination of the Objects365 dataset [12] and the Open Images dataset [5]. The second layer focuses on the *environment cues*, which includes text from signs, speech, and sounds. We use Tesseract OCR [13] to extract text from any visible signs, which may provide cues such as names of items, locations, or events. We use Whisper ASR [10] to transcribe any spoken words and we use BEATs [1] to identify sounds, if any. The third layer focuses on the general context, which includes location, time, weather, and a descriptive caption of the overall scene. We first use CLIP [9] to classify whether the scene is indoors or outdoors. If the scene is classified as indoors, we use CLIP to classify its location using categories from the Places365 dataset [16]. If the scene is classified as outdoors, in addition to classifying its location, we use CLIP to classify its time among the categories of morning, afternoon, evening, and night, and to classify its weather among the categories of sunny, foggy, windy, cloudy, thunderstorm, rainy, drizzle, snowy, and blizzard. We then use BLIP [6] to generate a sentence-long descriptive caption of the overall scene. Finally, we format the various scene understanding results into the following scene context prompt for ChatGPT:

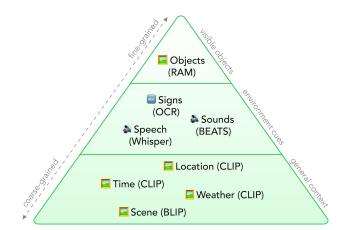


Figure 2: Soundify adapts pan (top row) and gain (bottom row) parameters over time.

I see <objects>. I am at <location>. The time is <time>. The weather is <weather>. There are sounds of <sounds>. There are signs writing <OCR text>. There are people saying <ASR transcript>. Overall, I see <scene caption>.

#### 2.2 Brainstorming Sounds

Next, we pass the scene context into ChatGPT and prompt it with the question: *What do I hear?* By utilizing the capabilities of ChatGPT, we can ideate fine-grained and diverse sound suggestions that collectively form the audio landscape of the described scene, including sounds that are not directly visible from the visuals. On our interface, we display the list of sound suggestions as tiled options (Figure 3). The sound designer can click on a sound suggestion to select it and also has the option to manually type in any custom sound descriptions. We assigned an emoji to each sound suggestion by prompting ChatGPT to respond with an emoji that is semantically closest. Each sound suggestion option is accompanied by a + *similar* button. When the button is clicked, we prompt ChatGPT to suggest two additional sounds that are similar to the original one for an expanded sonic palette.

#### 2.3 Generating the Sounds

Once the sound designer has selected several sound suggestions, we pass each sound suggestion through AudioGen [4], a text-to-audio model to synthesize the soundtrack. After generating the individual soundtracks for the select sound suggestions, we provide volume level predictions for each sound suggestion. We then use CLIP to detect whether the sound subject is visually present in the video. If the sound subject is not detected, we categorize it as a background sound and decreased the volume level by 7 dB. If the sound subject is detected, we categorize it as a foreground sound. For foreground sounds, we *localize* sounds similar to Soundify [7]. We first apply Grad-CAM [11] to visualize activation maps. We then estimate the size of the subject using the activation map's area and adjust the volume level accordingly (objects that appear larger are closer in proximity and hence produce louder sounds). On the interface, we set the default values for each soundtrack according to the volume level predictions, while allowing sound designers to manually make adjustments (Figure 4). We allow sound designers to listen to the combined soundtrack as they adjust the volume levels for each individual track. Finally, we provide the option for sound designers to export the final result (visuals + combined soundtracks), the combined soundtrack, or the individual soundtracks.

## **3** Conclusion and Future Work

This paper presents a workflow for generating immersive soundscapes for visual media. For future work, we would like to create an even richer scene context, such as incorporating motion cues and understanding the states of objects within the scene. In addition, we would like to investigate how to layer different sounds more effectively to achieve a harmonious blend, such as balancing frequencies.

### References

- [1] Sanyuan Chen, Yu Wu, Chengyi Wang, Shujie Liu, Daniel Tompkins, Zhuo Chen, and Furu Wei. Beats: Audio pre-training with acoustic tokenizers. *arXiv preprint arXiv:2212.09058*, 2022.
- [2] Sanchita Ghose and John Jeffrey Prevost. Autofoley: Artificial synthesis of synchronized sound tracks for silent videos with deep learning. *IEEE Transactions on Multimedia*, 23:1895–1907, 2020.
- [3] Matthew Honnibal and Ines Montani. spacy 2: Natural language understanding with bloom embeddings, convolutional neural networks and incremental parsing. *To appear*, 7(1):411–420, 2017.
- [4] Felix Kreuk, Gabriel Synnaeve, Adam Polyak, Uriel Singer, Alexandre Défossez, Jade Copet, Devi Parikh, Yaniv Taigman, and Yossi Adi. Audiogen: Textually guided audio generation. arXiv preprint arXiv:2209.15352, 2022.
- [5] Alina Kuznetsova, Hassan Rom, Neil Alldrin, Jasper Uijlings, Ivan Krasin, Jordi Pont-Tuset, Shahab Kamali, Stefan Popov, Matteo Malloci, Alexander Kolesnikov, et al. The open images dataset v4: Unified image classification, object detection, and visual relationship detection at scale. *International Journal of Computer Vision*, 128(7):1956–1981, 2020.
- [6] Junnan Li, Dongxu Li, Caiming Xiong, and Steven Hoi. Blip: Bootstrapping languageimage pre-training for unified vision-language understanding and generation. In *International Conference on Machine Learning*, pages 12888–12900. PMLR, 2022.
- [7] David Chuan-En Lin, Anastasis Germanidis, Cristóbal Valenzuela, Yining Shi, and Nikolas Martelaro. Soundify: Matching sound effects to video. In *Proceedings of the 36th Annual ACM Symposium on User Interface Software and Technology*, 2023.
- [8] Long Ouyang, Jeffrey Wu, Xu Jiang, Diogo Almeida, Carroll Wainwright, Pamela Mishkin, Chong Zhang, Sandhini Agarwal, Katarina Slama, Alex Ray, et al. Training language models to follow instructions with human feedback. *Advances in Neural Information Processing Systems*, 35:27730–27744, 2022.
- [9] Alec Radford, Jong Wook Kim, Chris Hallacy, Aditya Ramesh, Gabriel Goh, Sandhini Agarwal, Girish Sastry, Amanda Askell, Pamela Mishkin, Jack Clark, et al. Learning transferable visual models from natural language supervision. In *International conference on machine learning*, pages 8748–8763. PMLR, 2021.
- [10] Alec Radford, Jong Wook Kim, Tao Xu, Greg Brockman, Christine McLeavey, and Ilya Sutskever. Robust speech recognition via large-scale weak supervision. In *International Conference on Machine Learning*, pages 28492–28518. PMLR, 2023.
- [11] Ramprasaath R Selvaraju, Abhishek Das, Ramakrishna Vedantam, Michael Cogswell, Devi Parikh, and Dhruv Batra. Grad-cam: Why did you say that? *arXiv preprint arXiv:1611.07450*, 2016.
- [12] Shuai Shao, Zeming Li, Tianyuan Zhang, Chao Peng, Gang Yu, Xiangyu Zhang, Jing Li, and Jian Sun. Objects365: A large-scale, high-quality dataset for object detection. In *Proceedings* of the IEEE/CVF international conference on computer vision, pages 8430–8439, 2019.
- [13] Ray Smith. An overview of the tesseract ocr engine. In Ninth international conference on document analysis and recognition (ICDAR 2007), volume 2, pages 629–633. IEEE, 2007.
- [14] Youcai Zhang, Xinyu Huang, Jinyu Ma, Zhaoyang Li, Zhaochuan Luo, Yanchun Xie, Yuzhuo Qin, Tong Luo, Yaqian Li, Shilong Liu, et al. Recognize anything: A strong image tagging model. arXiv preprint arXiv:2306.03514, 2023.
- [15] Hang Zhao, Chuang Gan, Andrew Rouditchenko, Carl Vondrick, Josh McDermott, and Antonio Torralba. The sound of pixels. In *Proceedings of the European conference on computer vision* (*ECCV*), pages 570–586, 2018.
- [16] Bolei Zhou, Agata Lapedriza, Aditya Khosla, Aude Oliva, and Antonio Torralba. Places: A 10 million image database for scene recognition. *IEEE transactions on pattern analysis and machine intelligence*, 40(6):1452–1464, 2017.

## A Additional Examples

Scene Description	Visual	Predicted Sounds
Cafe		Clinking of silverware, Murmuring of conversations, Hum of espresso machine, Clack of cash register, Jingle of doorbell
Park		Birds chirping, Dogs barking, Children laughing, Wind rustling through trees, Leaves crunching underfoot
Library		Pages rustling, Pencils scratching, Quiet conversations, Key- board tapping, Soft footsteps
Train Station		Ticket machines beeping, Footsteps on concrete, Trains arriv- ing and departing, Children laughing and shouting, Murmurs of conversation
Concert	and the second	Cheering, Music blaring, Bass thumping, Clapping hands, Vocals singing
Airport		Announcements over the intercom, Rolling of suitcases on the floor, Airplanes taking off and landing, Beeping of scan- ners at security checkpoints, Whirring of air conditioning units
Rainforest		Echoing cascades, Rustling leaves, Trickling water, Chirping birds, Distant thunder

Table 1: Examples scenes and predicted sounds

Scene Description	Visual	Predicted Sounds
Moon – Silent Scene		Occasional crackle of radio static, Quiet whirring of machin- ery, Gentle pattering of sand, Clanking of tools being used by the astronaut, Buzzing of a nearby satellite
Cyberpunk City – AI-generated Scene		Gentle drumming of raindrops on umbrella, Splashing of puddles, Hum of traffic, Sirens wailing, People shouting in the distance
The Legend of Zelda – Video Game Scene		Birds chirping, Wind rustling through the trees, A stream trickling nearby, A farmer whistling a tune, Cows mooing in the distance

Table 2: Stress testing examples

## **B** User Interface



Edit scene context

I see ferris wheel, amusement ride, children, carnival, trees. I am at the amusement park. The time is afternoon. The weather is sunny. Overall, I see an amusement park with a ferris wheel in the background.

#### Pick from predicted sounds

Metallic creaking of the Ferris wheel + similar				
Popcorn popping (+ similar) 😥 Laughter of children (+ similar) 🚶 Footsteps (+ similar)				
Music from games and rides + similar				
Nizzling sound of food cooking in food stalls (+similar)				
Leaves rustling in the breeze +similar				
Swoosh of water rides + similar Clapping noises + similar Add a custom sound				
Generate sounds				

Figure 3: Using the interface, the user can select the sounds to generate, add any custom sound descriptions, and ideate additional similar sounds.

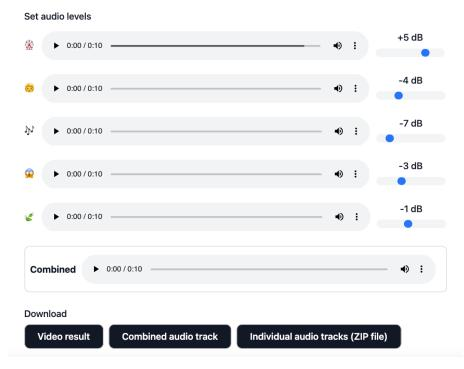


Figure 4: Using the interface, the user can edit the volume levels of each soundtrack, listen to the combined soundtrack, and export the soundtracks.