A COEFFICIENT MAKES SVRG EFFECTIVE

Yida Yin¹, **Zhiqiu Xu**², **Zhiyuan Li**³, **Trevor Darrell**¹, **Zhuang Liu**⁴

¹UC Berkeley ²University of Pennsylvania ³TTIC ⁴Meta AI Research

ABSTRACT

Stochastic Variance Reduced Gradient (SVRG), introduced by Johnson & Zhang (2013), is a theoretically compelling optimization method. However, as Defazio & Bottou (2019) highlights, its effectiveness in deep learning is yet to be proven. In this work, we demonstrate the potential of SVRG in optimizing real-world neural networks. Our analysis finds that, for deeper networks, the strength of the variance reduction term in SVRG should be smaller and decrease as training progresses. Inspired by this, we introduce a multiplicative coefficient α to control the strength and adjust it through a linear decay schedule. We name our method α -SVRG. Our results show α -SVRG better optimizes neural networks, consistently reducing training loss compared to both baseline and the standard SVRG across various architectures and image classification datasets. We hope our findings encourage further exploration into variance reduction techniques in deep learning. Code is available at https://github.com/davidyyd/alpha-SVRG.

1 Introduction

A decade ago, Johnson & Zhang (2013) proposed a simple approach to reducing gradient variance in SGD – Stochastic Variance Reduced Gradient (SVRG). SVRG maintains a snapshot model, forming a variance reduction term with the difference between the snapshot's stochastic gradient and its full gradient over the entire dataset. By adjusting the gradient for the current model with the variance reduction term, SVRG is able to reduce SGD's gradient variance and accelerate SGD to be almost as fast as the full-batch gradient descent in strongly convex settings.

Over the years, a variety of SVRG variants have emerged. Some focus on further accelerating convergence in convex settings (Xiao & Zhang, 2014; Lin et al., 2015; Defazio, 2016), while others are tailored for non-convex scenarios (Allen-Zhu & Hazan, 2016; Reddi et al., 2016; Lei et al., 2017; Nguyen et al., 2017; Fang et al., 2018; Elibol et al., 2020). Both SVRG and its variants have shown effective in optimizing simpler machine learning models like logistic and ridge regression.

Despite the theoretical value of SVRG and its subsequent works, they have seen limited practical success in neural network training. Most SVRG research in non-convex settings is limited to modest experiments: training basic models like Multi-Layer Perceptrons (MLP) or simple CNNs on small datasets like MNIST and CIFAR-10. These studies usually exclude evaluations on more capable and deeper networks. More recently, Defazio & Bottou (2019) have exploited several variance reduction methods, including SVRG, to deep vision models. They have founded that SVRG fails to reduce gradient variance for deep neural networks because the model parameters update so quickly on the loss surface that the snapshot model becomes outdated.

In this work, we show that adding a multiplicative coefficient to SVRG's variance reduction term can make it effective for deep models. Our exploration is motivated by an intriguing observation: SVRG can only reduce gradient variance in the initial training stages, but actually *increase* it later. To tackle this problem, we mathematically derive the optimal coefficient for the variance reduction term to minimize the gradient variance. Our empirical analysis then leads to two key observations about this optimal coefficient: (1) as depth of the model increases, the optimal coefficient becomes smaller; (2) as training advances, the optimal coefficient decreases, consistently dropping well below the standard SVRG's default coefficient of 1. These findings explain why a constant coefficient of 1 in standard SVRG, while initially effective, eventually fails to reduce gradient variance.

Based on these observations, we introduce a linearly decaying coefficient α to control the strength of the variance reduction term in SVRG. We call our method α -SVRG and illustrate it in Figure 1.

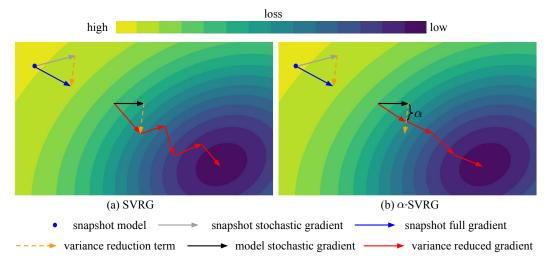


Figure 1: **SVRG vs.** α -**SVRG.** Both SVRG (left) and α -SVRG (right) use the difference between snapshot stochastic gradient (gray) and snapshot full gradient (blue) to form variance reduction term (orange), which modifies model stochastic gradient (black) into variance reduced gradient (red). But α -SVRG employs an coefficient α to modulate the strength of the variance reduction term. With the coefficient, α -SVRG reduces the variance of each update and results in faster convergence.

 α -SVRG stably reduces gradient variance and optimizes models better. We evaluate α -SVRG on a range of architectures and multiple image classification datasets. α -SVRG consistently achieves a lower training loss than baseline and the standard SVRG. Our results highlight the value of SVRG in deep learning. We hope our work can offer insights about SVRG and stimulate more research in variance reduction approaches for optimization in neural networks.

2 MOTIVATION: SVRG MAY NOT ALWAYS REDUCE VARIANCE

SVRG formulation. We first introduce the basic formulation of SVRG. We adopt the following notation: t is the iteration index, θ^t represents the current model parameters, and $\nabla f_i(\cdot)$ denotes the gradient of loss function f for the i-th mini-batch¹. When the subscript i is omitted, $\nabla f(\cdot)$ represents the full gradient across the entire dataset. A key concept in SVRG is the snapshot model, represented as θ^{past} . It is a snapshot of the model at a previous iteration before t, acting as an approximation of θ^t . We store its full gradient $\nabla f(\theta^{\text{past}})$. This snapshot is taken periodically. SVRG defines the variance reduced gradient g_i^t , as follows:

$$\boldsymbol{g}_{i}^{t} = \nabla f_{i}(\boldsymbol{\theta}^{t}) - \underbrace{\left(\nabla f_{i}(\boldsymbol{\theta}^{\text{past}}) - \nabla f(\boldsymbol{\theta}^{\text{past}})\right)}_{\text{variance reduction term}}.$$
(1)

Intuitively, SVRG uses the difference between the mini-batch gradient and the full gradient of a past model to modify the current mini-batch gradient. This could make g^t better aligned with the full gradient and therefore stabilize each update on the current model.

Initially, SVRG was introduced in the context of vanilla SGD. Subsequent studies (Dubois-Taine et al., 2021; Wang & Klabjan, 2022) have incorporated it into alternative optimization algorithms. In this work, we focus on the variance reduction term in SVRG. Since this term only modifies the original gradient, it is applicable to various optimizers beyond vanilla SGD. Additionally, we follow the practice in Defazio & Bottou (2019) to take the snapshot once per training epoch.

Gradient variance. Our goal is to assess SVRG's effectiveness in reducing gradient variance. To this end, we gather N mini-batch gradients, denoted as $\{g_i|i\in\{1,\cdots,N\}\}$, by performing backpropagation on checkpoints of the model with randomly selected N mini-batches. For SVRG, each of these gradients is modified based on Equation 1. To present a comprehensive view, we employ three existing metrics from prior studies to quantify gradient variance in Table 1.

¹In SVRG's original work (Johnson & Zhang, 2013), this corresponds to the *i*-th data point.

name	formula	description
metric 1*	$\frac{2}{N(N-1)} \sum_{i \neq j} \frac{1}{2} \left(1 - \frac{\langle g_i, g_j \rangle}{\ g_i\ ^2 \ g_j\ ^2} \right)$	cosine distance between pair-wise gradients
metric 2^{\dagger}	$\sum_{k=1}^{d} \operatorname{Var}(g_{i,k})$	sum of variances for component-wise gradients
metric 3 [‡]	$\lambda_{max}(rac{1}{N}\sum_{i=1}^{N}(oldsymbol{g}_{i}-oldsymbol{g})(oldsymbol{g}_{i}-oldsymbol{g})^{T})$	the largest eigenvalue of sample covariance matrix

Table 1: **Gradient variance metrics.** g is the mean of the mini-batch gradients. The index k refers to the k-th component of gradient $g_{i,k}$. References: * Liu et al. (2023b), † Defazio & Bottou (2019), ‡ Jastrzebski et al. (2020).

SVRG's effect on gradient variance. To understand how SVRG affects training, we examine two simple models: a single linear layer (Logistic Regression) and a 4-layer Multi-Layer Perceptron (MLP-4). We train them over 30 epochs on CIFAR-10 (Krizhevsky, 2009). We compare SVRG with SGD against the baseline using only vanilla SGD.

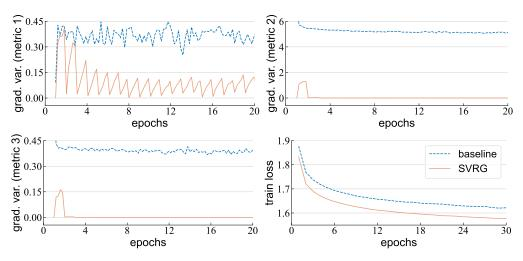


Figure 2: **SVRG on Logistic Regression.** SVRG effectively reduces the gradient variance for Logistic Regression, leading to a lower training loss than the baseline.

We plot Logistic Regression's gradient variance (top two and bottom left) and the training loss (bottom right) in Figure 2. For the Logistic Regression, SVRG consistently reduces both the gradient variance and training loss throughout the entire training process.

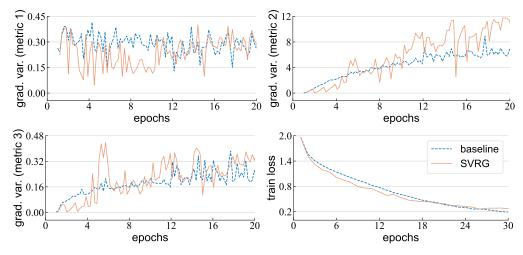


Figure 3: **SVRG on MLP-4.** In the first few epochs, SVRG substantially reduces the gradient variance for MLP-4, but afterwards, SVRG increases it, well above the baseline. As a result, SVRG exhibits a higher training loss than the baseline at the end of training.

In contrast, for MLP-4, SVRG may not always reduce gradient variance. As shown in Figure 3, SVRG only manages to decrease the gradient variance in the first five epochs. However, SVRG can greatly increase gradient variance thereafter. Consequently, SVRG has a larger final training loss than the baseline, suggesting that the increase in gradient variance hinders MLP-4's convergence.

This surprising empirical observation in a slightly deeper model leads us to question whether SVRG may alter the gradient too excessively at certain phases of training. Can we mitigate this adverse effect? We explore these questions starting from a theoretical framework in the following section.

3 A CLOSER LOOK AT CONTROL VARIATES IN SVRG

Control variates (Lavenberg et al., 1977) is a technique initially developed in Monte Carlo methods to reduce variance. We aim to estimate the expected value of a random variable X. The variance of this estimate usually depends on Var(X). To form a less variate estimate X^* , we can use a control variate Y that correlates with X and a coefficient α to regulate the influence of Y and $\mathbb{E}[Y]$:

$$X^* = X - \alpha(Y - \mathbb{E}[Y]). \tag{2}$$

This estimate remains unbiased for any value of α . The coefficient that minimizes the variance of the estimate can be derived as:

$$\alpha^* = \frac{\operatorname{Cov}(X, Y)}{\operatorname{Var}(Y)} = \rho(X, Y) \frac{\sigma(X)}{\sigma(Y)},\tag{3}$$

where $\rho(X,Y)$ represents the correlation coefficient between X and Y; $\sigma(\cdot)$ denotes the standard deviation. The derivation is detailed in Appendix A. The minimized variance becomes $Var(X^*) = (1 - \rho(X,Y)^2)Var(X)$. The higher the correlation is, the lower the variance of the estimate is.

Note that SVRG uses control variates to reduce variance in each component of the gradient. This variance reduction occurs at each iteration t. Take a closer look at Equation 1 and 2: the model stochastic gradient $f_i(\theta^t)$ is the random variable X; the snapshot stochastic gradient $f_i(\theta^{past})$ is the control variate Y; and the snapshot full gradient $f(\theta^{past})$ is the expectation $\mathbb{E}[Y]$.

A key difference between SVRG and control variates is that SVRG omits the coefficient α , defaulting it to 1. This is possibly because the gradient distribution does not change drastically in strongly convex settings. Yet, SVRG's subsequent studies, even those addressing non-convex cases, have neglected the coefficient and formulated their theories based on Equation 1.

Motivated by this, we introduce a time-dependent coefficient vector $\alpha_t \in \mathbb{R}^d$ in SVRG:

$$\mathbf{g}_{i}^{t} = \nabla f_{i}(\mathbf{\theta}^{t}) - \mathbf{\alpha}_{t} \odot (\nabla f_{i}(\mathbf{\theta}^{\text{past}}) - \nabla f(\mathbf{\theta}^{\text{past}})),$$
 (4)

where \odot represents the element-wise multiplication.

Optimal coefficient. We adopt the same gradient variance definition as Defazio & Bottou (2019) (metric 2 above) and aim to determine the optimal α_t^* that minimizes it at each iteration. Specifically, our objective is to minimize the sum of variances across each component of g^t . Let k index the k-th component $\alpha_{t,k}^*$ and the k-th component of the gradient $\nabla f_{\cdot,k}(\cdot)$. For clarity, we omit the mini-batch index i. This can be formally expressed as the following optimization problem:

$$\min_{\alpha_t} \sum_{k=1}^d \operatorname{Var}(g_{\cdot,k}^t) = \sum_{k=1}^d \min_{\alpha_{t,k}} \operatorname{Var}(g_{\cdot,k}^t). \tag{5}$$

The order of minimization and summation in Equation 5 can be switched because the variance of the k-th component of the gradient only depends on the k-th component of the coefficient by our formulation. Applying Equation 3 yields the optimal coefficient $\alpha_{t,k}^*$:

$$\alpha_{t,k}^* = \frac{\text{Cov}(\nabla f_{\cdot,k}(\boldsymbol{\theta}^{\text{past}}), \nabla f_{\cdot,k}(\boldsymbol{\theta}^t))}{\text{Var}(\nabla f_{\cdot,k}(\boldsymbol{\theta}^{\text{past}}))} = \rho(\nabla f_{\cdot,k}(\boldsymbol{\theta}^{\text{past}}), \nabla f_{\cdot,k}(\boldsymbol{\theta}^t)) \frac{\sigma(\nabla f_{\cdot,k}(\boldsymbol{\theta}^t))}{\sigma(\nabla f_{\cdot,k}(\boldsymbol{\theta}^{\text{past}}))},$$
(6)

A stronger correlation between the snapshot and model gradients leads to a larger optimal coefficient.

For small networks like MLP-4, calculating the optimal coefficient at each iteration is feasible by gathering all mini-batch gradients for both the current and snapshot models. For larger networks, however, this method becomes impractical; we will address this challenge later in the paper.

Observations on optimal coefficient. To explore how the optimal coefficient evolves in a normal training setting, we train 1, 2, and 4-layer MLPs (Logistic Regression, MLP-2, and MLP-4) using SGD and AdamW (Loshchilov & Hutter, 2019) on CIFAR-10 without using SVRG. Given the small size of these models, we can analytically compute the optimal coefficient at each iteration. We plot its mean value over all indices k in Figure 4. We can make two notable observations as below.

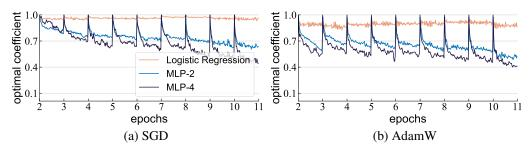


Figure 4: **Optimal coefficient.** At the start of each epoch, a snapshot is taken. Consequently, the optimal coefficient initiates at a value of 1 and results in a periodic upward jump.

Observation 1: deeper models have smaller optimal coefficients. For Logistic Regression, the optimal coefficient remains relatively stable, hovering near 1. For MLP-2, the coefficient deviates from 1, dropping to about 0.6. For MLP-4, it decreases more sharply, reaching approximately 0.4.

Observation 2: the optimal coefficients of deeper models generally decrease as training goes. This suggests that as training advances, the correlation between snapshot gradients and model gradients, as described in Equation 6, decreases. This is possibly because the gradient direction varies more and becomes less predictable as the models become better trained.

These observations shed light on why the standard SVRG struggles to reduce gradient variance or training loss in later training stages (Figure 3). A default coefficient of 1 proves to be too high and the weakening correlation between snapshot and model gradients necessitates a smaller coefficient. Without a suitable coefficient, gradient variance may increase, leading to oscillations in SGD.

Optimal coefficient's effect on gradient variance. We evaluate whether optimal coefficient makes SVRG more effective in reducing gradient variance. Specifically, we use SVRG with optimal coefficient to train a MLP-4 by computing the optimal coefficient (Equation 6) and adjust the gradient (Equation 4) at each iteration. We compare SVRG with optimal coefficient to the standard SVRG and the baseline. The results are presented in Figure 5. Using the optimal coefficient enables SVRG to reduce gradient variance in the early stages of training without increasing it later. The consistent gradient variance reduction yields a lower training loss than the baseline and the standard SVRG.

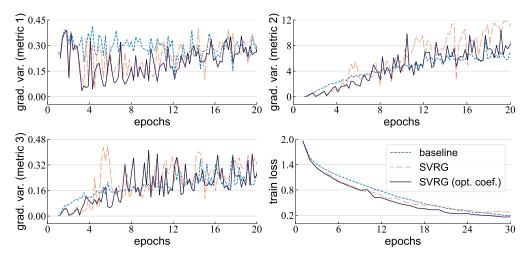


Figure 5: **SVRG** with optimal coefficient on MLP-4. SVRG with the optimal coefficient reduces gradient variance stably and achieves a substantially lower training loss than the baseline.

4 α -SVRG

From our analysis above, it becomes clear that the best coefficient for SVRG is not necessarily 1 for multi-layer networks. However, computing the optimal coefficient at each iteration would result in a complexity similar to full batch gradient descent. This approach quickly becomes impractical for larger networks like ResNet (He et al., 2016). In this section, we demonstrate how using a preset schedule of α values can achieve a similar effect of using the computed optimal coefficients.

 α -SVRG. Given the decreasing trend (Figure 4) and the computational challenge, we propose to apply a linearly decreasing scalar coefficient for SVRG, starting from an initial value α_0 and decreasing to 0. This is our main method in this paper, and we name it α -SVRG.

 α -SVRG vs. optimal coefficient. To evaluate how well α -SVRG matches SVRG with optimal coefficient, we train a MLP-4 using α -SVRG and compare it to SVRG with optimal coefficient and the baseline. For all experiments in this section, we set $\alpha_0=0.5$. The results are presented in Figure 6. Interestingly, α -SVRG exhibits a gradient variance trend that is not much different from SVRG with optimal coefficient. A similar pattern is observed in training loss. α -SVRG only has a slightly higher training loss than SVRG with optimal coefficient but still lower than the baseline.

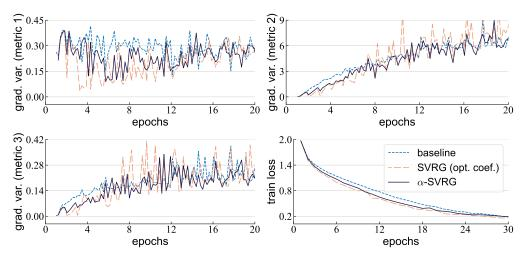


Figure 6: α -SVRG on MLP-4. α -SVRG behaves similarly to SVRG with optimal coefficient.

 α -SVRG with AdamW. Since AdamW (Loshchilov & Hutter, 2019) is a widely used optimizer in modern neural network training, we assess the performance of α -SVRG with AdamW. We replace the baseline optimizer SGD with AdamW to train a MLP-4 on CIFAR-10. We compare α -SVRG

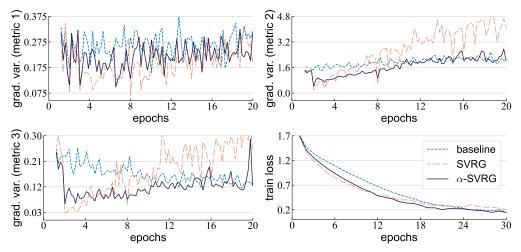


Figure 7: α -SVRG with AdamW on MLP-4. α -SVRG lowers the gradient variance throughout the entire training process, leading to a decrease in the training loss.

with the standard SVRG and the baseline. The results are shown in Figure 7. α -SVRG exhibits a pronounced gradient variance reduction and a smaller training loss for MLP-4 than the baseline.

 α -SVRG on deeper networks. We further study the effectiveness of α -SVRG with AdamW on real-world neural architectures, moving beyond simple MLPs. To this end, we train a modern ConvNet architecture, ConvNeXt-Femto (ConvNeXt-F) (Liu et al., 2022; Wightman, 2019), on CIFAR-10 using the default AdamW optimizer. We compare α -SVRG with the standard SVRG and the baseline. We show the results in Figure 8. α -SVRG reduces gradient variance, in contrast to the standard SVRG increasing it. Furthermore, while the training loss of the standard SVRG stagnates after around 100 epochs, the training loss of α -SVRG continues to decrease, outperforming that of the baseline. This demonstrates the potential of α -SVRG in handling more complex models. We further delve into this exploration with additional experiments next.

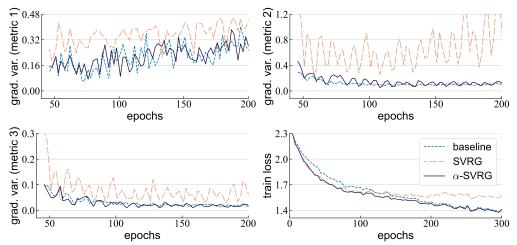


Figure 8: α -SVRG on ConvNeXt-F. α -SVRG effectively reduces the gradient variance for ConvNeXt-F, leading to faster convergence compared to the baseline.

5 EXPERIMENTS

5.1 SETTINGS

Datasets. We evaluate α -SVRG using ImageNet-1K classification (Deng et al., 2009) as well as smaller image classification datasets: CIFAR-100 (Krizhevsky, 2009), Flowers (Nilsback & Zisserman, 2008), Pets (Parkhi et al., 2012), STL-10 (Coates et al., 2011), Food-101 (Bossard et al., 2014), DTD (Cimpoi et al., 2014), SVHN (Netzer et al., 2011), and EuroSAT (Helber et al., 2018; 2019).

Models. We use recently proposed vision models on ImageNet-1K, categorized into two groups: (1) smaller models with 5-19M parameters, including ConvNeXt-F (Wightman, 2019; Liu et al., 2022), ViT-T/16 (Dosovitskiy et al., 2021), Swin-F (Liu et al., 2021b), and Mixer-S/32 (Tolstikhin et al., 2021); (2) larger models featuring 86M and 89M parameters: ViT-B/16 and ConvNeXt-B. ConvNeXt-F is also evaluated on all smaller image classification datasets.

Training. We report both the training loss and the validation accuracy. Our basic training setting follows ConvNeXt (Liu et al., 2022), which uses AdamW (our baseline optimizer). On small datasets, we choose the best α_0 from $\{0.5, 0.75, 1\}$. We find the coefficient is robust and does not require extensive tuning. Therefore, for ImageNet-1K, we set α_0 to 0.75 for smaller models and 0.5 for larger ones. Other training settings for α -SVRG remain the same with the baseline. Further experimental settings can be founded in Appendix B.

5.2 RESULTS

Table 2 presents the results of training various models on ImageNet-1K. The standard SVRG often increases the training loss, especially in larger models. In contrast, α -SVRG decreases the training loss, confirming the effectiveness of the added coefficient to optimize real-world neural networks. This also supports our earlier finding that deeper models benefit from lower coefficient values.

	ConvNeXt-F ViT-T		Swin-F		Mixer-S		ViT-B		Conv	NeXt-B		
	train loss											
baseline	3.487	-	3.443	-	3.427	-	3.635	-	2.817	-	2.644	-
+SVRG	3.505	↑.018	3.431	↓.012	3.389	↓.038	3.776	↑.141	3.309	↑.492	3.113	†.469
+ α -SVRG	3.467	↓.020	3.415	↓.028	3.392	↓.035	3.609	↓.026	2.806	↓.011	2.642	↓.002
	validation accuracy											
baseline	76.0	-	73.9	-	74.3	-	71.0	-	81.6	-	83.7	-
+SVRG	75.7	↓0.3	74.3	↑0.4	74.3	$\uparrow 0.0$	68.8	↓2.2	78.0	↓3.6	80.8	↓2.9
+ α -SVRG	76.3	↑0.3	74.2	↑0.3	74.8	↑0.5	70.5	↓0.5	81.6	$\uparrow 0.0$	83.1	↓0.6

Table 2: **Results on ImageNet-1K.** The standard SVRG increases the train loss for most models, whereas α -SVRG consistently decreases it for all models.

	CIFA	R-100	P	ets	Flo	wers	ST	L-10	Foo	d-101	D	TD	SV	/HN	Euro	oSAT
							trai	n loss								
baseline	2.66	-	2.20	-	2.40	-	1.64	-	2.45	-	1.98	-	1.59	-	1.25	-
+SVRG	2.94	↑0.28	3.42	↑1.22	2.26	↓0.14	1.90	↑0.26	3.03	↑0.58	2.01	↑0.03	1.64	↑0.05	1.25	0.00
+ α -SVRG	2.62	↓0.04	1.96	↓0.24	2.16	↓0.24	1.57	↓0.07	2.42	↓0.03	1.83	↓0.15	1.57	↓0.02	1.23	↓0.02
	validation accuracy															
baseline	81.0	-	72.8	-	80.8	-	82.3	-	85.9	-	57.9	-	94.9	-	98.1	-
+SVRG	78.2	↓2.8	17.6	↓55.2	82.6	↑1.8	65.1	↓17.2	79.6	↓6.3	57.8	↓0.1	95.7	†0.8	97.9	$\downarrow 0.2$
+ α -SVRG	81.4	↑0.4	77.8	↑5.0	83.3	†2.5	84.0	↑1.7	85.9	↑0.0	61.8	↑3.9	95.8	↑0.9	98.2	† 0.1

Table 3: **Results on smaller classification datasets.** While the standard SVRG mostly hurts the performance, α -SVRG decreases the train loss and increases the validation accuracy.

Table 3 displays the results of training ConvNeXt-F on smaller image classification datasets. The standard SVRG generally elevates the training loss and impairs the generalization. On the contrary, α -SVRG lowers the training loss and improves the validation accuracy across all small datasets.

Note that a lower training loss in α -SVRG does not always lead to better generalization on the validation set. For smaller models, a lower training loss usually directly translates to a higher validation accuracy. In larger models (Mixer-S, ViT-B, and ConvNeXt-B), additional adjustments to regularization strength may be needed for better generalization. This is out of scope for α -SVRG as an optimization method, but warrant future research on co-adapting optimization and regularization.

5.3 ANALYSIS

We analyze various components from α -SVRG. In the following experiments, we use an initial value $\alpha_0=0.5$ and ConvNeXt-F on STL-10 as the default setting. Because the standard SVRG is ineffective here as discussed above, we omit it and only compare α -SVRG with an AdamW baseline.

Coefficient value. We investigate the impact of the initial value of the coefficient α_0 for α -SVRG. We vary it between 0 and 1 and observe its effect on the training loss. The results are presented in Figure 9. The favorable range for initial values in α -SVRG is quite broad, ranging from 0.2 to 0.9. This robustness indicates α -SVRG requires minimal tuning in the practical setting.

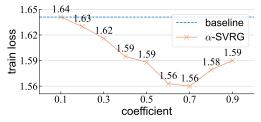


Figure 9: **Coefficient value.** α -SVRG is effective with a wide range of coefficient values.

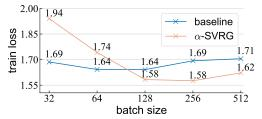


Figure 10: **Batch size.** α -SVRG's effectiveness is observed for larger batch sizes.

Batch size. Since the batch size controls the variance among mini-batch data, we change the batch size to understand how it affects α -SVRG. We also scale the learning rate linearly (Goyal et al., 2017). The default batch size is 128. In Figure 10, we can see that α -SVRG leads to a lower training loss when the batch size is larger, but it is worse than the baseline when the batch size is smaller. This may stem from the weakening correlation between snapshot gradients and model gradients as the batch size decreases. Therefore, a sufficiently large batch size is essential for α -SVRG.

Snapshot interval. The snapshot interval specifies the number of iterations between two consecutive snapshot takens. We vary it from 1 to 312 iterations to understand its effect on α -SVRG. The default value is 39 iterations (one epoch). Figure 11 illustrates α -SVRG has a lower training loss than the baseline even with a larger snapshot interval, where snapshot is relatively distant from the current model. On the other hand, a shorter snapshot interval results in a lower training loss but requires additional training time, as a full gradient must be calculated each time a snapshot is taken.

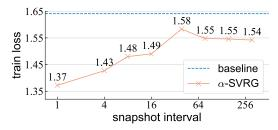


Figure 11: **Snapshot interval.** Although higher snapshot intervals lead to weakening correlations between the model gradients and the snapshot gradients, α -SVRG still lowers the training loss.

6 RELATED WORK

Variance reduction in optimization. There are a range of methods aiming at reducing gradient variance by directly modifying stochastic gradient. Initial works (Johnson & Zhang, 2013; Shalev-Shwartz & Zhang, 2013; Schmidt et al., 2016) focus on simple convex settings. Subsequent research further enhances these methods (Defazio et al., 2014a;b; Mairal, 2015; Lin et al., 2015; Defazio, 2016; Allen-Zhu, 2017; Lin et al., 2018) or handles finite sums in non-convex landscapes (Allen-Zhu & Hazan, 2016; Reddi et al., 2016; Nguyen et al., 2017; Lei et al., 2017; Fang et al., 2018; Li & Li, 2018; Wang et al., 2019; Elibol et al., 2020; Kavis et al., 2022). While these studies concentrate more on theoretical aspects of SVRG and do not show its effectiveness in optimizing real-world neural networks, we primarily explore the practical utility of SVRG.

Implicit variance reduction. Apart from methods that explicitly adjust the gradient, there are variance reduction techniques that implicitly reduce gradient variance through other means. A variety of optimizers (Zeiler, 2012; Kingma & Ba, 2015; Dozat, 2016; Lydia & Francis, 2019; Loshchilov & Hutter, 2019; Liu et al., 2021a; 2023a; Chen et al., 2023) utilize momentum to mitigate gradient variance. They achieve this by averaging past gradients exponentially, thus stabilizing subsequent updates. Lookahead optimizer (Zhang et al., 2019) reduces gradient variance by only updating model once every k iterations. Dropout (Hinton et al., 2012) is also found to reduce gradient variance and better optimize models when used at early training (Liu et al., 2023b).

7 Conclusion

Over the past decade, SVRG has been a method with significant impact in the theory of optimization. In this work, we explore the practical effectiveness of SVRG in real-world neural network training. Our key insight is the optimal strength for the variance reduction term in SVRG is not necessarily 1. It should be lower for deeper networks and decrease as training advances. This motivates us to introduce α -SVRG: applying a linearly decreasing coefficient α to SVRG. α -SVRG leads to a steady reduction in gradient variance and optimizes models better. Our experiments show that α -SVRG consistently achieves a lower training loss compared to both the baseline and the standard SVRG. Our results motivate further research in variance reduction methods in neural network training.

Acknowledgement. We would like to thank Kaiming He, Aaron Defazio, Zeyuan Allen-Zhu, Kirill Vishniakov, Huijin Ou, and Jiayi Xu for valuable discussions and feedback.

REFERENCES

- Zeyuan Allen-Zhu. Katyusha: The first direct acceleration of stochastic gradient methods. *Symposium on Theory of Computing*, 2017.
- Zeyuan Allen-Zhu and Elad Hazan. Variance reduction for faster non-convex optimization. In *ICML*, 2016.
- Lukas Bossard, Matthieu Guillaumin, and Luc Van Gool. Food-101–mining discriminative components with random forests. In *ECCV*, 2014.
- Xiangning Chen, Chen Liang, Da Huang, Esteban Real, Kaiyuan Wang, Yao Liu, Hieu Pham, Xuanyi Dong, Thang Luong, Cho-Jui Hsieh, Yifeng Lu, and Quoc Le. Symbolic discovery of optimization algorithms. *arXiv*:2302.06675, 2023.
- Mircea Cimpoi, Subhransu Maji, Iasonas Kokkinos, Sammy Mohamed, and Andrea Vedaldi. Describing textures in the wild. In *CVPR*, 2014.
- Adam Coates, Andrew Ng, and Honglak Lee. An analysis of single-layer networks in unsupervised feature learning. In *AISTATS*, 2011.
- Ekin Cubuk, Barret Zoph, Jonathon Shlens, and Quoc Le. Randaugment: Practical automated data augmentation with a reduced search space. In CVPR Workshops, 2020.
- Aaron Defazio. A simple practical accelerated method for finite sums. In NeurIPS, 2016.
- Aaron Defazio and Léon Bottou. On the ineffectiveness of variance reduced optimization for deep learning. *arXiv:1812.04529*, 2019.
- Aaron Defazio, Francis Bach, and Simon Lacoste-Julien. Saga: A fast incremental gradient method with support for non-strongly convex composite objectives. In *NeurIPS*, 2014a.
- Aaron Defazio, Tibério Caetano, and Justin Domke. Finito: A faster, permutable incremental gradient method for big data problems. In *ICML*, 2014b.
- Jia Deng, Wei Dong, Richard Socher, Li-Jia Li, Kai Li, and Li Fei-Fei. ImageNet: A large-scale hierarchical image database. In *CVPR*, 2009.
- Alexey Dosovitskiy, Lucas Beyer, Alexander Kolesnikov, Dirk Weissenborn, Xiaohua Zhai, Thomas Unterthiner, Mostafa Dehghani, Matthias Minderer, Georg Heigold, Sylvain Gelly, Jakob Uszkoreit, and Neil Houlsby. An image is worth 16x16 words: Transformers for image recognition at scale. In *ICLR*, 2021.
- Timothy Dozat. Incorporating Nesterov Momentum into Adam. In ICLR, 2016.
- Benjamin Dubois-Taine, Sharan Vaswani, Reza Babanezhad, Mark Schmidt, and Simon Lacoste-Julien. Svrg meets adagrad: Painless variance reduction. *arXiv:2102.09645*, 2021.
- Melih Elibol, Lihua Lei, and Michael Jordan. Variance reduction with sparse gradients. In *ICLR*, 2020.
- Cong Fang, Chris Junchi Li, Zhouchen Lin, and Tong Zhang. Spider: Near-optimal non-convex optimization via stochastic path integrated differential estimator. In *NeurIPS*, 2018.
- Priya Goyal, Piotr Dollár, Ross Girshick, Pieter Noordhuis, Lukasz Wesolowski, Aapo Kyrola, Andrew Tulloch, Yangqing Jia, and Kaiming He. Accurate, large minibatch SGD: Training ImageNet in 1 hour. *arXiv*:1706.02677, 2017.
- Kaiming He, Xiangyu Zhang, Shaoqing Ren, and Jian Sun. Deep residual learning for image recognition. In CVPR, 2016.
- Patrick Helber, Benjamin Bischke, Andreas Dengel, and Damian Borth. Introducing eurosat: A novel dataset and deep learning benchmark for land use and land cover classification. In *IGARSS* 2018-2018 IEEE International Geoscience and Remote Sensing Symposium, 2018.

- Patrick Helber, Benjamin Bischke, Andreas Dengel, and Damian Borth. Eurosat: A novel dataset and deep learning benchmark for land use and land cover classification. *IEEE Journal of Selected Topics in Applied Earth Observations and Remote Sensing*, 2019.
- Geoffrey Hinton, Nitish Srivastava, Alex Krizhevsky, Ilya Sutskever, and Ruslan R Salakhutdinov. Improving neural networks by preventing co-adaptation of feature detectors. *arXiv:1207.0580*, 2012.
- Gao Huang, Yu Sun, Zhuang Liu, Daniel Sedra, and Kilian Q Weinberger. Deep networks with stochastic depth. In ECCV, 2016.
- Stanislaw Jastrzebski, Maciej Szymczak, Stanislav Fort, Devansh Arpit, Jacek Tabor, Kyunghyun Cho, and Krzysztof Geras. The break-even point on optimization trajectories of deep neural networks. In *ICLR*, 2020.
- Rie Johnson and Tong Zhang. Accelerating stochastic gradient descent using predictive variance reduction. In *NeurIPS*, 2013.
- Ali Kavis, Stratis Skoulakis, Kimon Antonakopoulos, Leello Tadesse Dadi, and Volkan Cevher. Adaptive stochastic variance reduction for non-convex finite-sum minimization. In *NeurIPS*, 2022.
- Diederik Kingma and Jimmy Ba. Adam: A method for stochastic optimization. In ICLR, 2015.
- Alex Krizhevsky. Learning multiple layers of features from tiny images. Tech Report, 2009.
- Stephen Lavenberg, Thomas L Moeller, and Peter D Welch. The application of control variables to the simulation of closed queueing networks. In *Proceedings of the 9th conference on Winter simulation-Volume 1*, 1977.
- Lihua Lei, Cheng Ju, Jianbo Chen, and Michael Jordan. Non-convex finite-sum optimization via scsg methods. In *NeurIPS*, 2017.
- Zhize Li and Jian Li. A simple proximal stochastic gradient method for nonsmooth nonconvex optimization. In *NeurIPS*, 2018.
- Hongzhou Lin, Julien Mairal, and Zaid Harchaoui. A universal catalyst for first-order optimization. In *NeurIPS*, 2015.
- Hongzhou Lin, Julien Mairal, and Zaid Harchaoui. Catalyst acceleration for first-order convex optimization: from theory to practice. *JMLR*, 2018.
- Hong Liu, Zhiyuan Li, David Hall, Percy Liang, and Tengyu Ma. Sophia: A scalable stochastic second-order optimizer for language model pre-training. *arXiv*:2305.14342, 2023a.
- Liyuan Liu, Haoming Jiang, Pengcheng He, Weizhu Chen, Xiaodong Liu, Jianfeng Gao, and Jiawei Han. On the variance of the adaptive learning rate and beyond. In *ICLR*, 2021a.
- Ze Liu, Yutong Lin, Yue Cao, Han Hu, Yixuan Wei, Zheng Zhang, Stephen Lin, and Baining Guo. Swin transformer: Hierarchical vision transformer using shifted windows. In *ICCV*, 2021b.
- Zhuang Liu, Hanzi Mao, Chao-Yuan Wu, Christoph Feichtenhofer, Trevor Darrell, and Saining Xie. A convnet for the 2020s. In *CVPR*, 2022.
- Zhuang Liu, Zhiqiu Xu, Joseph Jin, Zhiqiang Shen, and Trevor Darrell. Dropout reduces underfitting. In *ICML*, 2023b.
- Ilya Loshchilov and Frank Hutter. Decoupled weight decay regularization. In ICLR, 2019.
- Agnes Lydia and Sagayaraj Francis. Adagrad—an optimizer for stochastic gradient descent. *JMLR*, 2019.
- Julien Mairal. Incremental majorization-minimization optimization with application to large-scale machine learning. *SIAM Journal on Optimization*, 2015.

- Yuval Netzer, Tao Wang, Adam Coates, Alessandro Bissacco, Bo Wu, and Andrew Ng. Reading digits in natural images with unsupervised feature learning. In *NIPS Workshop*, 2011.
- Lam Nguyen, Jie Liu, Katya Scheinberg, and Martin Takáč. Sarah: A novel method for machine learning problems using stochastic recursive gradient. In *ICML*, 2017.
- Maria-Elena Nilsback and Andrew Zisserman. Automated flower classification over a large number of classes. In *Indian Conference on Computer Vision, Graphics & Image Processing*, 2008.
- Omkar Parkhi, Andrea Vedaldi, Andrew Zisserman, and CV Jawahar. Cats and dogs. In *CVPR*, 2012.
- Sashank Reddi, Ahmed Hefny, Suvrit Sra, Barnabas Poczos, and Alex Smola. Stochastic variance reduction for nonconvex optimization. In *ICML*, 2016.
- Mark Schmidt, Nicolas Le Roux, and Francis Bach. Minimizing finite sums with the stochastic average gradient. *arXiv:1309.2388*, 2016.
- Shai Shalev-Shwartz and Tong Zhang. Stochastic dual coordinate ascent methods for regularized loss minimization. *JMLR*, 2013.
- Christian Szegedy, Vincent Vanhoucke, Sergey Ioffe, Jonathon Shlens, and Zbigniew Wojna. Rethinking the inception architecture for computer vision. In *CVPR*, 2016.
- Ilya Tolstikhin, Neil Houlsby, Alexander Kolesnikov, Lucas Beyer, Xiaohua Zhai, Thomas Unterthiner, Jessica Yung, Andreas Steiner, Daniel Keysers, Jakob Uszkoreit, Mario Lucic, and Alexey Dosovitskiy. Mlp-mixer: An all-mlp architecture for vision. In *NeurIPS*, 2021.
- Hugo Touvron, Matthieu Cord, Alexandre Sablayrolles, Gabriel Synnaeve, and Hervé Jégou. Going deeper with image transformers. In ICCV, 2021.
- Ruiqi Wang and Diego Klabjan. Divergence results and convergence of a variance reduced version of adam. *arXiv*:2210.05607, 2022.
- Zhe Wang, Kaiyi Ji, Yi Zhou, Yingbin Liang, and Vahid Tarokh. Spiderboost and momentum: Faster stochastic variance reduction algorithms. In *NeurIPS*, 2019.
- Ross Wightman. GitHub repository: Pytorch image models. GitHub repository, 2019.
- Lin Xiao and Tong Zhang. A proximal stochastic gradient method with progressive variance reduction. SIAM Journal on Optimization, 2014.
- Sangdoo Yun, Dongyoon Han, Seong Joon Oh, Sanghyuk Chun, Junsuk Choe, and Youngjoon Yoo. Cutmix: Regularization strategy to train strong classifiers with localizable features. In *ICCV*, 2019.
- Matthew Zeiler. Adadelta: An adaptive learning rate method. arXiv:1212.5701, 2012.
- Hongyi Zhang, Moustapha Cisse, Yann Dauphin, and David Lopez-Paz. mixup: Beyond empirical risk minimization. In *ICLR*, 2018.
- Michael Zhang, James Lucas, Geoffrey Hinton, and Jimmy Ba. Lookahead optimizer: k steps forward, 1 step back. In *NeurIPS*, 2019.
- Zhun Zhong, Liang Zheng, Guoliang Kang, Shaozi Li, and Yi Yang. Random erasing data augmentation. In AAAI, 2020.

APPENDIX

A DERIVATION OF THE OPTIMAL COEFFICIENT

We present the full derivation of the optimal coefficient for control variates:

$$\min_{\alpha} \operatorname{Var}(\mathbf{X}^*) = \min_{\alpha} \operatorname{Var}(\mathbf{X} - \alpha \mathbf{Y}) \tag{7}$$

$$= \min_{\alpha} \operatorname{Var}(X) - 2\alpha \operatorname{Cov}(X, Y) + \alpha^{2} \operatorname{Var}(Y). \tag{8}$$

Differentiating the objective with respect to α , we can determine the optimal coefficient α^* :

$$2\alpha \operatorname{Var}(Y) - 2\operatorname{Cov}(X, Y) = 0, (9)$$

$$\implies \alpha^* = \frac{\text{Cov}(X, Y)}{\text{Var}(Y)}.$$
 (10)

Lastly, we can plug the definition of correlation coefficient:

$$\rho(X, Y) = \frac{\text{Cov}(X, Y)}{\sigma(X)\sigma(Y)}$$
(11)

into the optimal coefficient and rewrite Equation 10 as:

$$\alpha^* = \rho(X, Y) \frac{\sigma(X)}{\sigma(Y)}.$$
 (12)

B EXPERIMENTAL SETTINGS

Training recipe. Table 4 outlines our training recipe. It is based on the setting in ConvNeXt (Liu et al., 2022). For all experiments, the base learning rate is set at 4e-3, except for training ConvNeXt-F on ImageNet-1K using α -SVRG, where increasing it to 8e-3 reduces the training loss very much.

Training Setting	Configuration
weight init	trunc. normal (0.2)
optimizer	AdamW
base learning rate	4e-3
weight decay	0.05
optimizer momentum	$\beta_1, \beta_2 = 0.9, 0.999$
learning rate schedule	cosine decay
warmup schedule	linear
randaugment (Cubuk et al., 2020)	(9, 0.5)
mixup (Zhang et al., 2018)	0.8
cutmix (Yun et al., 2019)	1.0
random erasing (Zhong et al., 2020)	0.25
label smoothing (Szegedy et al., 2016)	0.1
layer scale (Touvron et al., 2021)	1e-6

Table 4: Our basic training recipe, adapted from ConvNeXt (Liu et al., 2022).

Hyper-parameters. Table 4 details the batch size, warmup epochs, and training epochs for each dataset. All the hyper-parameters selections are done on the baseline. We set the batch size in proportion to the total size of each dataset. We tune the total number of training epochs for each

	C-100	Pets	Flowers	STL-10	Food	DTD	SVHN	EuroSAT	IN1K
batch size	1024	128	128	128	1024	128	1024	512	4096
warmup epochs	50	100	100	50	50	100	20	40	50
training epochs	300	600	600	300	300	600	100	200	300

Table 5: Hyper-parameter setting.

dataset to achieve reasonable performance with the AdamW baseline. The warmup epochs are set to one-fifth or one-sixth of the total training epochs.

We do not use stochastic depth (Huang et al., 2016) on small models. For larger models, we adhere to the original work (Dosovitskiy et al., 2021; Liu et al., 2022), using a stochastic depth rate of 0.4 for ViT-B and 0.5 for ConvNeXt-B. In these models, we maintain a consistent stochastic pattern between the current model and the snapshot at each iteration (Defazio & Bottou, 2019).

C DETAILED RESULTS

Table 6 shows the performance of ConvNeXt-F trained with α -SVRG using different initial coefficients α_0 on multiple small datasets. α -SVRG reduces the training loss of ConvNeXt-F and enhances the validation accuracy on most datasets, regardless of the choice of initial coefficient α_0 . This demonstrates the robustness of α -SVRG to the initial coefficient.

	CIFA	AR-100	F	Pets	Flo	owers	ST	L-10
baseline	2.659	-	2.203	-	2.400	-	1.641	-
+SVRG	2.937	↑0.278	3.424	↑1.221	2.256	↓0.144	1.899	↑0.258
+ α -SVRG ($\alpha_0 = 0.5$)	2.622	↓0.037	1.960	↓0.243	2.265	↓0.135	1.583	$\downarrow 0.058$
+ α -SVRG ($\alpha_0 = 0.75$)	2.646	↓0.013	2.004	↓0.199	2.162	↓0.238	1.568	$\downarrow 0.073$
$+\alpha$ -SVRG ($\alpha_0 = 1$)	2.712	↑0.053	1.994	↓0.209	2.259	↓0.141	1.573	$\downarrow 0.068$
	Foo	d-101	D	TD	SV	/HN	Eur	oSAT
baseline	Foo 2.451	d-101 -	1.980	TD -	SV 1.588	/HN -	Eur 1.247	oSAT -
baseline +SVRG						/HN - ↑0.051		
	2.451	-	1.980	-	1.588	-	1.247	-
+SVRG	2.451 3.026	÷ 0.575	1.980 2.009	- ↑0.029	1.588 1.639	† 0.051	1.247 1.249	÷ 0.002

(a) train loss

CIFAI	R-100	P	ets	Flo	wers	ST	L-10
81.0	-	72.8	-	80.8	-	82.3	-
78.2	$\downarrow 2.8$	17.6	↓55.2	82.6	↑1.8	65.1	↓ 17.2
81.4	↑0.4	77.8	↑5.0	83.3	↑2.5	83.5	↑1.2
80.6	↓0.4	76.7	↑3.9	82.6	↑1.8	84.0	↑1.7
80.0	↓1.0	77.3	↑4.5	81.9	↑1.1	84.0	↑1.7
Food-101		DTD		SVHN		Euro	
85.9	-	57.9	-	94.9	-	98.1	-
79.6	↓6.3	57.8	$\downarrow 0.1$	95.7	$\uparrow 0.8$	97.9	↓0.2
85.9	↑0.0	57.0	↓0.9	95.4	↑0.5	98.2	↑0.1
85.0	↓0.9	60.3	↑2.4	95.7	$\uparrow 0.8$	98.2	↑0.1
83.8	↓2.1	61.8	↑3.9	95.8	↑0.9	98.2	↑0.1
	81.0 78.2 81.4 80.6 80.0 Foo 85.9 79.6 85.9 85.0	78.2 \ \ \ 2.8 \ 81.4 \ \ \ \ \ 0.4 \ 80.6 \ \ \ \ \ \ \ \ \ \ \ \ \ \ \ \ \ \ \	81.0 - 72.8 78.2 \ \ \ \ \ \ \ \ \ \ \ \ \ \ \ \ \ \ \	81.0 - 72.8 - 78.2 ↓2.8 17.6 ↓55.2 81.4 ↑0.4 77.8 ↑5.0 80.6 ↓0.4 76.7 ↑3.9 80.0 ↓1.0 77.3 ↑4.5 Food-101 DTD 85.9 - 57.9 - 79.6 ↓6.3 57.8 ↓0.1 85.9 ↑0.0 57.0 ↓0.9 85.0 ↓0.9 60.3 ↑2.4	81.0 - 72.8 - 80.8 78.2 \(\pm\$2.8 \) 17.6 \(\pm\$55.2 \) 82.6 81.4 \(\ph\$0.4 \) 77.8 \(\ph\$5.0 \) 83.3 80.6 \(\pm\$0.4 \) 76.7 \(\ph\$3.9 \) 82.6 80.0 \(\pm\$1.0 \) 77.3 \(\ph\$4.5 \) 81.9 Food-101 \(\text{DTD} \) SV 85.9 \(- \text{57.9} \) - 94.9 79.6 \(\ph\$6.3 \) 57.8 \(\pm\$0.1 \) 95.7 85.9 \(\ph\$0.0 \) 57.0 \(\ph\$0.9 \) 95.4 85.0 \(\pm\$0.9 \) 60.3 \(\ph\$2.4 \) 95.7	81.0 - 72.8 - 80.8 - 78.2 ↓2.8 17.6 ↓55.2 82.6 ↑1.8 81.4 ↑0.4 77.8 ↑5.0 83.3 ↑2.5 80.6 ↓0.4 76.7 ↑3.9 82.6 ↑1.8 80.0 ↓1.0 77.3 ↑4.5 81.9 ↑1.1 Food-101 DTD SVHN 85.9 - 57.9 - 94.9 - 79.6 ↓6.3 57.8 ↓0.1 95.7 ↑0.8 85.9 ↑0.0 57.0 ↓0.9 95.4 ↑0.5 85.0 ↓0.9 60.3 ↑2.4 95.7 ↑0.8	81.0 - 72.8 - 80.8 - 82.3 78.2 \(\pm\)2.8 \(17.6\) \(\pm\)55.2 \(82.6\) \(\phi\)1.8 \(65.1\) 81.4 \(\phi\)0.4 \(77.8\) \(\phi\)50.0 \(83.3\) \(\phi\)2.5 \(83.5\) 80.6 \(\pm\)0.4 \(76.7\) \(\phi\)3.9 \(82.6\) \(\phi\)1.8 \(84.0\) 80.0 \(\pm\)1.0 \(77.3\) \(\phi\)4.5 \(81.9\) \(\phi\)1.1 \(84.0\) Food-101 \(\text{DTD}\) \(\text{SVHN}\) \(\text{Ev}\) 85.9 \(\phi\) \(57.9\) \(\phi\) \(94.9\) \(\phi\) \(98.1\) 85.9 \(\phi\)0.0 \(57.0\) \(\phi\)0.9 \(95.4\) \(\phi\)0.5 \(98.2\) 85.0 \(\phi\)0.9 \(60.3\) \(\phi\)2.4 \(95.7\) \(\phi\)0.8 \(98.2\)

(b) validation accuracy

Table 6: Results on smaller classification datasets with different initial coefficients. While SVRG negatively affects performance on most of these datasets, α -SVRG consistently reduces the train loss and improves the validation accuracy for almost any initial coefficient on each dataset.