# Convergence Analysis of Sequential Federated Learning on Heterogeneous Data

#### Yipeng Li and Xinchen Lyu \*

National Engineering Research Center for Mobile Network Technologies
Beijing University of Posts and Telecommunications
Beijing, 100876, China
{liyipeng, lvxinchen}@bupt.edu.cn

# **Abstract**

There are two categories of methods in Federated Learning (FL) for joint training across multiple clients: i) parallel FL (PFL), where clients train models in a parallel manner; and ii) sequential FL (SFL), where clients train models in a sequential manner. In contrast to that of PFL, the convergence theory of SFL on heterogeneous data is still lacking. In this paper, we establish the convergence guarantees of SFL for strongly/general/non-convex objectives on heterogeneous data. The convergence guarantees of SFL are better than that of PFL on heterogeneous data with both full and partial client participation. Experimental results validate the counterintuitive analysis result that SFL outperforms PFL on extremely heterogeneous data in cross-device settings.

# 1 Introduction

Federated Learning (FL) (McMahan et al., 2017) is a popular distributed machine learning paradigm, where multiple clients collaborate to train a global model. To preserve data privacy and security, data must be kept in clients locally cannot be shared with others, causing one severe and persistent issue, namely "data heterogeneity". In cross-device FL, where data is generated and kept in massively distributed resource-constrained devices (e.g., IoT devices), the negative impact of data heterogeneity would be further exacerbated (Jhunjhunwala et al., 2023).

There are two categories of methods in FL to enable distributed training across multiple clients (Qu et al., 2022): i) parallel FL (PFL), where models are trained in a parallel manner across clients with synchronization at intervals, e.g., Federated Averaging (FedAvg) (McMahan et al., 2017); and ii) sequential FL (SFL), where models are trained in a sequential manner across clients, e.g., Cyclic Weight Transfer (CWT) (Chang et al., 2018). However, both categories of methods suffer from the "client drift" (Karimireddy et al., 2020), i.e., the local updates on heterogeneous clients would drift away from the right direction, resulting in performance degradation.

**Motivation.** Recently, SFL (more generally, the sequential training manner, see Algorithm 1) has attracted much attention in the FL community. Specifically, SFL demonstrates advantages on training speed (in terms of training rounds) (Zaccone et al., 2022) and small datasets (Kamp et al., 2023), and both are crucial for cross-device FL. Furthermore, the sequential manner has played a great role in Split learning (SL) (Gupta and Raskar, 2018; Thapa et al., 2022), an emerging distributed learning technology at the edge side (Zhou et al., 2019), where the full model is split into client-side and server-side portions to alleviate the excessive computation overhead for resource-constrained devices. Appendix A will show that the convergence theory in this work is also applicable to SL.

<sup>\*</sup>Xinchen Lyu is the corresponding author.

Convergence theory is critical for analyzing the learning performance of algorithms on heterogeneous data in FL. So far, there are numerous works to analyze the convergence of PFL (Li et al., 2019; Khaled et al., 2020; Koloskova et al., 2020) on heterogeneous data. However, the convergence theory of SFL on heterogeneous data, given the complexity of its sequential training manner, has not been well investigated in the literature, with only limited preliminary empirical studies Gao et al. (2020, 2021). This paper aims to establish the convergence guarantees for SFL and compare the convergence results of PFL and SFL.

**Setup.** In the following, we provide some preliminaries about SFL and PFL.

*Notation.* As done in Cha et al. (2023), we use  $\gtrsim$  to denote "greater than" up to some absolute constants and polylogarithmic factors, and  $\lesssim$  and  $\asymp$  are defined likewise. We use  $\|\cdot\|$  to denote the standard Euclidean norm for both vectors and matrices. More notations are in Table 5.

Problem formulation. The basic FL problem is to minimize a global objective function:

$$\min_{\mathbf{x} \in \mathbb{R}^d} \left\{ F(\mathbf{x}) := \frac{1}{M} \sum_{m=1}^M \left( F_m(\mathbf{x}) := \mathbb{E}_{\xi \sim \mathcal{D}_m} [f_m(\mathbf{x}; \xi)] \right) \right\},\,$$

where  $F_m$ ,  $f_m$  and  $\mathcal{D}_m$  denote the local objective function, the loss function and the local dataset of client m ( $m \in [M]$ ), respectively. In particular, when  $\mathcal{D}_m$  has finite data samples  $\{\xi_m^i: i \in [|\mathcal{D}_m|]\}$ , the local objective function can also be written as  $F_m(\mathbf{x}) = \frac{1}{|\mathcal{D}_m|} \sum_{i=1}^{|\mathcal{D}_m|} f_m(\mathbf{x}; \xi_m^i)$ .

Update rule of SFL. At the beginning of each training round, the indices  $\pi_1, \pi_2, \ldots, \pi_M$  are sampled without replacement from  $\{1, 2, \ldots, M\}$  randomly as the clients' training order. Within a round, each client i) initializes its model with the latest parameters from its previous client; ii) performs K steps of local updates over its local dataset; and iii) passes the updated parameters to the next client. This process continues until all clients finish their local training. Let  $\mathbf{x}_{m,k}^{(r)}$  denote the local parameters of the m-th client (i.e., client  $\pi_m$ ) after k local steps in the r-th round, and  $\mathbf{x}^{(r)}$  denote the global parameter in the r-th round. With SGD (Stochastic Gradient Descent) as the local solver, the update rule of SFL is as follows:

$$\text{Local update}: \mathbf{x}_{m,k+1}^{(r)} = \mathbf{x}_{m,k}^{(r)} - \eta \mathbf{g}_{\pi_m,k}^{(r)}, \quad \text{initializing as } \mathbf{x}_{m,0}^{(r)} = \begin{cases} \mathbf{x}^{(r)} \;, & m=1 \\ \mathbf{x}_{m-1,K}^{(r)} \;, & m>1 \end{cases}$$

Global model : 
$$\mathbf{x}^{(r+1)} = \mathbf{x}_{M,K}^{(r)}$$

where  $\mathbf{g}_{\pi_m,k}^{(r)} \coloneqq \nabla f_{\pi_m}(\mathbf{x}_{m,k}^{(r)};\xi)$  denotes the stochastic gradient of  $F_{\pi_m}$  regarding parameters  $\mathbf{x}_{m,k}^{(r)}$  and  $\eta$  denotes the learning rate. See Algorithm 1. Notations are summarized in Appendix D.1.

*Update rule of PFL.* Within a round, each client i) initializes its model with the global parameters; ii) performs K steps of local updates; and iii) sends the updated parameters to the central server. The server will aggregate the local parameters to generate the global parameters. See Algorithm 2

In this work, unless otherwise stated, we use SFL and PFL to represent the classes of algorithms that share the same update rule as Algorithm 1 and Algorithm 2, respectively.

#### Algorithm 1: Sequential FL Algorithm 2: Parallel FL **Output:** $\bar{\mathbf{x}}^{(R)}$ : weighted average on $\mathbf{x}^{(r)}$ **Output:** $\bar{\mathbf{x}}^{(R)}$ : weighted average on $\mathbf{x}^{(r)}$ 1 for training round $r = 0, 1, \dots, R-1$ do 1 for training round $r = 0, 1, \dots, R-1$ do for $m=1,2,\ldots,M$ in parallel do Sample a permutation $\pi_1, \pi_2, \dots, \pi_M$ $\mathbf{x}_{m,0}^{(r)} = \mathbf{x}^{(r)}$ $\mathbf{for}\ local\ step\ k = 0, \dots, K-1\ \mathbf{do}$ $\mathbf{x}_{m,k+1}^{(r)} = \mathbf{x}_{m,k}^{(r)} - \eta \mathbf{g}_{m,k}^{(r)}$ of $\{1, 2, \dots, M\}$ $\begin{array}{l} \text{for } m=1,2,\ldots,M \, \} \\ \text{for } m=1,2,\ldots,M \, \text{in sequence do} \\ \\ \mathbf{x}_{m,0}^{(r)} = \begin{cases} \mathbf{x}^{(r)} \,, & m=1 \\ \mathbf{x}_{m-1,K}^{(r)} \,, & m>1 \end{cases} \\ \text{for } local \, step \, k=0,\ldots,K-1 \, \mathbf{do} \\ \\ \\ \mathbf{x}_{m,k+1}^{(r)} = \mathbf{x}_{m,k}^{(r)} - \eta \mathbf{g}_{\pi_m,k}^{(r)} \end{array}$ 3 4 Global model: $\mathbf{x}^{(r+1)} = \frac{1}{M} \sum_{m,K}^{M} \mathbf{x}_{m,K}^{(r)}$ 5 Global model: $\mathbf{x}^{(r+1)} = \mathbf{x}_{M,K}^{(r)}$

# 2 Contributions

Brief literature review. The most relevant work is the convergence of PFL and Random Reshuffling (SGD-RR). There are a wealth of works that have analyzed the convergence of PFL on data heterogeneity (Li et al., 2019; Khaled et al., 2020; Karimireddy et al., 2020; Koloskova et al., 2020; Woodworth et al., 2020b), system heterogeneity (Wang et al., 2020), partial client participation (Li et al., 2019; Yang et al., 2021; Wang and Ji, 2022) and other variants (Karimireddy et al., 2020; Reddi et al., 2021). In this work, we compare the convergence bounds between PFL and SFL (see Subsection 3.3) on heterogeneous data.

SGD-RR (where data samples are sampled without replacement) is deemed to be more practical than SGD (where data samples are sample with replacement), and thus attracts more attention recently. Gürbüzbalaban et al. (2021); Haochen and Sra (2019); Nagaraj et al. (2019); Ahn et al. (2020); Mishchenko et al. (2020) have proved the upper bounds and Safran and Shamir (2020, 2021); Rajput et al. (2020); Cha et al. (2023) have proved the lower bounds of SGD-RR. In particular, the lower bounds in Cha et al. (2023) are shown to match the upper bounds in Mishchenko et al. (2020). In this work, we use the bounds of SGD-RR to exam the tightness of that of SFL (see Subsection 3.2).

Recently, the shuffling-based method has been applied to FL (Mishchenko et al., 2022; Yun et al., 2022; Cho et al., 2023). In particular, Cho et al. (2023) analyzed the convergence of FL with cyclic client participation, and either PFL or SFL can be seen as a special case of it. However, the convergence result of SFL recovered from their theory does not offer the advantage over that of PFL like ours (see Appendix B).

**Challenges.** The theory of SGD is applicable to SFL on homogeneous data, where SFL can be reduced to SGD. However, the theory of SGD can be no longer applicable to SFL on heterogeneous data. This is because for any pair of indices m and k (except m=1 and k=0) within a round, the stochastic gradient is not an (conditionally) unbiased estimator of the global objective:

$$\mathbb{E}\left[\nabla f_{\pi_m}(\mathbf{x}_{m,k};\xi) \mid \mathbf{x}\right] \neq \nabla F(\mathbf{x}_{m,k}).$$

In general, the challenges of establishing convergence guarantees of SFL mainly arise from (i) the sequential training manner across clients and (ii) multiple local steps of SGD at each client.

Sequential training manner across clients (vs. PFL). In PFL, local model parameters are updated in parallel within each round and synchronized at the end of the round. In this case, the local updates across clients are mutually independent when conditional on all the randomness prior to the round. However, in SFL, client's local updates additionally depend on the randomness of all previous clients. This makes bounding the client drift of SFL more complex than that of PFL.

Multiple local steps of SGD at each client (vs. SGD-RR). SGD-RR samples data samples without replacement and then performs one step of gradient descent (GD) on each data sample. Similarly, SFL samples clients without replacement and then performs multiple steps of SGD on each local objective (i.e., at each client). In fact, SGD-RR can be regarded as a special case of SFL. Thus, the derivation of convergence guarantees of SFL is also more complex than that of SGD-RR.

**Contributions.** The main contributions are as follows:

- We derive convergence guarantees of SFL for strongly convex, general convex and non-convex objectives on heterogeneous data with the standard assumptions in FL in Subsection 3.2.
- We compare the convergence guarantees of PFL and SFL, and find a *counterintuitive* comparison result that the guarantee of SFL is better than that of PFL (with both full participation and partial participation) in terms of training rounds on heterogeneous data in Subsection 3.3.
- We validate our comparison result with simulations on quadratic functions (Subsection 4.1) and experiments on real datasets (Subsection 4.2). The experimental results exhibit that SFL outperforms PFL on extremely heterogeneous data in cross-device settings.

# 3 Convergence theory

We consider three typical cases for convergence theory, i.e., the strongly convex case, the general convex case and the non-convex case, where all local objectives  $F_1, F_2, \ldots, F_M$  are  $\mu$ -strongly convex, general convex ( $\mu = 0$ ) and non-convex.

#### 3.1 Assumptions

We assume that (i) F is lower bounded by  $F^*$  for all cases and there exists a minimizer  $\mathbf{x}^*$  such that  $F(\mathbf{x}^*) = F^*$  for strongly and general convex cases; (ii) each local objective function is L-smooth (Assumption 1). Furthermore, we need to make assumptions on the diversities: (iii) the assumptions on the stochasticity bounding the diversity of  $\{f_m(\cdot;\xi_m^i):i\in[|\mathcal{D}_m|]\}$  with respect to i inside each client (Assumption 2); (iv) the assumptions on the heterogeneity bounding the diversity of local objectives  $\{F_m:m\in[M]\}$  with respect to m across clients (Assumptions 3a, 3b).

**Assumption 1** (*L*-Smoothness). Each local objective function  $F_m$  is *L*-smooth,  $m \in \{1, 2, ..., M\}$ , i.e., there exists a constant L > 0 such that  $\|\nabla F_m(\mathbf{x}) - \nabla F_m(\mathbf{y})\| \le L \|\mathbf{x} - \mathbf{y}\|$  for all  $\mathbf{x}, \mathbf{y} \in \mathbb{R}^d$ .

Assumptions on the stochasticity. Since both Algorithms 1 and 2 use SGD (data samples are chosen with replacement) as the local solver, the stochastic gradient at each client is an (conditionally) unbiased estimate of the gradient of the local objective function:  $\mathbb{E}_{\xi \sim \mathcal{D}_m}[\nabla f_m(\mathbf{x}; \xi) | \mathbf{x}] = \nabla F_m(\mathbf{x})$ . Then we use Assumption 2 to bound the stochasticity, where  $\sigma$  measures the level of stochasticity.

**Assumption 2.** The variance of the stochastic gradient at each client is bounded:

$$\mathbb{E}_{\xi \sim \mathcal{D}_m} \left[ \left\| \nabla f_m(\mathbf{x}; \xi) - \nabla F_m(\mathbf{x}) \right\|^2 \middle| \mathbf{x} \right] \le \sigma^2, \quad \forall m \in \{1, 2, \dots, M\}$$

Assumptions on the heterogeneity. Now we make assumptions on the diversity of the local objective functions in Assumption 3a and Assumption 3b, also known as the heterogeneity in FL. Assumption 3a is made for non-convex cases, where the constants  $\beta$  and  $\zeta$  measure the heterogeneity of the local objective functions, and they equal zero when all the local objective functions are identical to each other. Further, if the local objective functions are strongly and general convex, we use one weaker assumption 3b as Koloskova et al. (2020), which bounds the diversity only at the optima.

**Assumption 3a.** There exist constants  $\beta^2$  and  $\zeta^2$  such that

$$\frac{1}{M} \sum_{m=1}^{M} \left\| \nabla F_m(\mathbf{x}) - \nabla F(\mathbf{x}) \right\|^2 \le \beta^2 \left\| \nabla F(\mathbf{x}) \right\|^2 + \zeta^2$$

**Assumption 3b.** There exists one constant  $\zeta^2_*$  such that

$$\frac{1}{M} \sum_{m=1}^{M} \left\| \nabla F_m(\mathbf{x}^*) \right\|^2 = \zeta_*^2$$

where  $\mathbf{x}^* \in \arg\min_{\mathbf{x} \in \mathbb{R}^d} F(\mathbf{x})$  is one global minimizer.

#### 3.2 Convergence analysis of SFL

**Theorem 1.** Let all the local objectives be L-smooth (Assumption 1). For SFL (Algorithm 1), there exist a constant effective learning rate  $\tilde{\eta} := \eta M K$  and weights  $\{w_r\}_{r \geq 0}$ , such that the weighted average of the global parameters  $\bar{\mathbf{x}}^{(R)} := \frac{\sum_{r=0}^R w_r \mathbf{x}^{(r)}}{\sum_{r=0}^R w_r}$  satisfies the following upper bounds:

**Strongly convex**: Under Assumptions 2, 3b, there exist  $\tilde{\eta} \leq \frac{1}{6L}$  and  $w_r = (1 - \frac{\mu \tilde{\eta}}{2})^{-(r+1)}$ , such that for  $R \geq 6\kappa$  ( $\kappa \coloneqq L/\mu$ ),

$$\mathbb{E}\left[F(\bar{\mathbf{x}}^{(R)}) - F(\mathbf{x}^*)\right] \leq \frac{9}{2}\mu D^2 \exp\left(-\frac{\mu\tilde{\eta}R}{2}\right) + \frac{12\tilde{\eta}\sigma^2}{MK} + \frac{18L\tilde{\eta}^2\sigma^2}{MK} + \frac{18L\tilde{\eta}^2\zeta_*^2}{M}.$$

**General convex**: Under Assumptions 2, 3b, there exist  $\tilde{\eta} \leq \frac{1}{6L}$  and  $w_r = 1$ , such that

$$\mathbb{E}\left[F(\bar{\mathbf{x}}^{(R)}) - F(\mathbf{x}^*)\right] \le \frac{3D^2}{\tilde{\eta}R} + \frac{12\tilde{\eta}\sigma^2}{MK} + \frac{18L\tilde{\eta}^2\sigma^2}{MK} + \frac{18L\tilde{\eta}^2\zeta_*^2}{M}.$$

**Non-convex**: Under Assumptions 2, 3a, there exist  $\tilde{\eta} \leq \frac{1}{6L(1+\beta^2/M)}$  and  $w_r = 1$ , such that

$$\min_{0 \leq r \leq R} \mathbb{E}\left[\|\nabla F(\mathbf{x}^{(r)})\|^2\right] \leq \frac{10A}{\tilde{\eta}R} + \frac{20L\tilde{\eta}\sigma^2}{MK} + \frac{75L^2\tilde{\eta}^2\sigma^2}{4MK} + \frac{75L^2\tilde{\eta}^2\zeta^2}{4M} \,.$$

Here  $D\coloneqq \left\|x^{(0)}-x^*\right\|$  for the convex cases and  $A\coloneqq F(\mathbf{x}^{(0)})-F^*$  for the non-convex case.

The effective learning rate  $\tilde{\eta} \coloneqq \eta MK$  is used in the upper bounds as Karimireddy et al. (2020); Wang et al. (2020) did. All these upper bounds consist of two parts: the optimization part (the first term) and the error part (the last three terms). Setting  $\tilde{\eta}$  larger can make the optimization part vanishes at a higher rate, yet cause the error part to be larger. This implies that we need to choose an appropriate  $\tilde{\eta}$  to achieve a balance between these two parts, which is actually done in Corollary 1. Here we choose the best learning rate with a prior knowledge of the total training rounds R, as done in the previous works (Karimireddy et al., 2020; Reddi et al., 2021).

**Corollary 1.** By choosing a appropriate learning rate (see the proofs of Theorem 1 in Appendices E.1, E.2, E.3) for the results of Theorem 1, we can obtain the upper bounds of SFL:

**Strongly convex**: When choosing  $\tilde{\eta} = \eta MK \asymp \min\{\frac{1}{L}, \frac{1}{\mu R}\}$  for Theorem 1, then for  $R \gtrsim \kappa$ 

$$\mathbb{E}\left[F(\bar{\mathbf{x}}^{(R)}) - F(\mathbf{x}^*)\right] = \tilde{\mathcal{O}}\left(\frac{\sigma^2}{\mu MKR} + \frac{L\sigma^2}{\mu^2 MKR^2} + \frac{L\zeta_*^2}{\mu^2 MR^2} + \mu D^2 \exp\left(\frac{-\mu R}{L}\right)\right).$$

**General convex:** When choosing  $\tilde{\eta} = \eta MK \asymp \min\{\frac{1}{L}, \frac{D}{c_1^{1/2}R^{1/2}}, \frac{D^{2/3}}{c_2^{1/3}R^{2/3}}\}$  with  $c_1 \asymp \frac{\sigma^2}{MK}$  and  $c_2 \asymp \frac{L\sigma^2}{MK} + \frac{L\zeta^2}{M}$  for Theorem 1, then

$$\mathbb{E}\left[F(\bar{\mathbf{x}}^{(R)}) - F(\mathbf{x}^*)\right] = \mathcal{O}\left(\frac{\sigma D}{\sqrt{MKR}} + \frac{\left(L\sigma^2 D^4\right)^{1/3}}{(MK)^{1/3}R^{2/3}} + \frac{\left(L\zeta_*^2 D^4\right)^{1/3}}{M^{1/3}R^{2/3}} + \frac{LD^2}{R}\right).$$

**Non-convex**: When choosing  $\tilde{\eta} = \eta MK \simeq \min\{\frac{1}{L(1+\beta^2/M)}, \frac{A^{1/2}}{c_1^{1/2}R^{1/2}}, \frac{A^{1/3}}{c_2^{1/3}R^{2/3}}\}$  with  $c_1 \simeq \frac{L\sigma^2}{MK}$  and  $c_2 \simeq \frac{L^2\sigma^2}{MK} + \frac{L^2\zeta^2}{M}$  for Theorem 1, then

$$\min_{0 \leq r \leq R} \mathbb{E}\left[\|\nabla F(\mathbf{x}^{(r)})\|^2\right] = \mathcal{O}\left(\frac{\left(L\sigma^2A\right)^{1/2}}{\sqrt{MKR}} + \frac{\left(L^2\sigma^2A^2\right)^{1/3}}{(MK)^{1/3}R^{2/3}} + \frac{\left(L^2\zeta^2A^2\right)^{1/3}}{M^{1/3}R^{2/3}} + \frac{LA(1+\frac{\beta^2}{M})}{R}\right)$$

Here  $\mathcal{O}$  hides absolute constants,  $\tilde{\mathcal{O}}$  hides absolute constants and polylogarithmic factors,  $D \coloneqq \|x^{(0)} - x^*\|$  for the convex cases and  $A \coloneqq F(\mathbf{x}^{(0)}) - F^*$  for the non-convex case.

Convergence rate. By Corollary 1, for sufficiently large R, the convergence rate is determined by the first term for all cases, resulting in convergence rates of  $\tilde{\mathcal{O}}(1/MKR)$  for strongly convex cases,  $\mathcal{O}(1/\sqrt{MKR})$  for general convex cases and  $\mathcal{O}(1/\sqrt{MKR})$  for non-convex cases.

SGD-RR vs. SFL. Recall that SGD-RR can be seen as one special case of SFL, where one step of GD is performed on each local objective  $F_m$  (i.e, K=1 and  $\sigma=0$ ). The bound of SFL turns to  $\tilde{\mathcal{O}}\left(\frac{L\zeta_*^2}{\mu^2MR^2}+\mu D^2\exp\left(-\frac{\mu R}{L}\right)\right)$  when K=1 and  $\sigma=0$  for the strongly convex case. Then let us borrow the upper bound from Mishchenko et al. (2020)'s Corollary 1,

(Strongly convex) 
$$\mathbb{E}\left[\|\mathbf{x}^{(R)} - \mathbf{x}^*\|^2\right] = \tilde{\mathcal{O}}\left(\frac{L\zeta_*^2}{\mu^3 M R^2} + D^2 \exp\left(-\frac{\mu M R}{L}\right)\right).$$

As we can see, the bound of SGD-RR only has an advantage on the second term (marked in red), which can be omitted for sufficiently large R. The difference on the constant  $\mu$  is because their bound is for  $\mathbb{E}\left[\|\mathbf{x}^{(R)}-\mathbf{x}^*\|^2\right]$  (see Stich (2019b)). Furthermore, our bound also matches the lower bound  $\Omega\left(\frac{L\zeta_*^2}{\mu^2MR^2}\right)$  of SGD-RR suggested by Cha et al. (2023)'s Theorem 3.1 for sufficiently large R. For the general convex and non-convex cases, the bounds of SFL (when K=1 and  $\sigma=0$ ) also match that of SGD-RR (see Mishchenko et al. (2020)'s Theorems 3, 4). These all suggest our bounds are tight. Yet a specialized lower bound for SFL is still required.

Effect of local steps. Two comments are included: i) It can be seen that local updates can help the convergence with proper learning rate choices (small enough) by Corollary 1. Yet this increases the total steps (iterations), leading to a higher computation cost. ii) Excessive local updates do not benefit the dominant term of the convergence rate. Take the strongly convex case as an example. When  $\frac{\sigma^2}{\mu MKR} \leq \frac{L\zeta_*^2}{\mu^2 MR^2}$ , the latter turns dominant, which is unaffected by K. In other words, when the value of K exceed  $\tilde{\Omega}\left(\sigma^2/\zeta_*^2\cdot\mu/L\cdot R\right)$ , increasing local updates will no longer benefit the dominant term of the convergence rate. Note that the maximum value of K is affected by  $\sigma^2/\zeta_*^2$ ,  $\mu/L$  and R. This analysis follows Reddi et al. (2021); Khaled et al. (2020).

#### 3.3 PFL vs. SFL on heterogeneous data

Table 1: Upper bounds in the strongly convex case with absolute constants and polylogarithmic factors omitted. All results are for heterogeneous settings.

Method	Bound
SGD (Stich, 2019b)	$\frac{\sigma^2}{\mu MKR} + LD^2 \exp\left(\frac{-\mu R}{L}\right)$ (1)
PFL (Karimireddy et al., 2020)	$\frac{\sigma^2}{\mu M K R} + \frac{L \sigma^2}{\mu^2 K R^2} + \frac{L \zeta^2}{\mu^2 R^2} + \mu D^2 \exp\left(\frac{-\mu R}{L}\right)^{(2)}$
(Koloskova et al., 2020)	$\frac{\sigma_*^2}{\mu MKR} + \frac{L\sigma_*^2}{\mu^2 KR^2} + \frac{L\zeta_*^2}{\mu^2 R^2} + LKD^2 \exp\left(\frac{-\mu R}{L}\right)^{(3)}$
Theorem 2	$\frac{\sigma^2}{\mu M K R} + \frac{L \sigma^2}{\mu^2 K R^2} + \frac{L \zeta_*^2}{\mu^2 R^2} + \mu D^2 \exp\left(\frac{-\mu R}{L}\right)$
SFL Theorem 1	$\frac{\sigma^2}{\mu M K R} + \frac{L \sigma^2}{\mu^2 M K R^2} + \frac{L \zeta_*^2}{\mu^2 M R^2} + \mu D^2 \exp\left(\frac{-\mu R}{L}\right)$

SGD with a large mini-batch size. We get the bound in the table by replacing  $\sigma^2$  in the Stich (2019b)'s result with  $\frac{\sigma^2}{MK}$ . See Woodworth et al. (2020b) for more details about Minibatch SGD.

Unless otherwise stated, our comparison is in terms of training rounds, which is also adopted in Gao et al. (2020, 2021). This comparison (running for the same total training rounds R) is fair considering the same total computation cost for both methods.

Convergence results of PFL. We summarize the existing convergence results of PFL for the strongly convex case in Table 1. Here we slightly improve the convergence result for strongly convex cases by combining the works of Karimireddy et al. (2020); Koloskova et al. (2020). Besides, we note that to derive a unified theory of Decentralized SGD, the proofs of Koloskova et al. (2020) are different from other works focusing on PFL. So we reproduce the bounds for general convex and non-convex cases based on Karimireddy et al. (2020). All our results of PFL are in Theorem 2 (see Appendix F).

The convergence guarantee of SFL is better than PFL on heterogeneous data. Take the strongly convex case as an example. According to Table 1, the upper bound of SFL is better than that of PFL, with an advantage of 1/M on the second and third terms (marked in red). This benefits from its sequential and shuffling-based training manner. Besides, we can also note that the upper bounds of both PFL and SFL are worse than that of Minibatch SGD.

Partial client participation. In the more challenging cross-device settings, only a small fraction of clients participate in each round. Following the works (Li et al., 2019; Yang et al., 2021), we provide the upper bounds of PFL and SFL with partial client participation as follows:

PFL: 
$$\tilde{\mathcal{O}}\left(\frac{\sigma^2}{\mu SKR} + \frac{\zeta_*^2}{\mu R} \frac{M-S}{S(M-1)} + \frac{L\sigma^2}{\mu^2 KR^2} + \frac{L\zeta_*^2}{\mu^2 R^2} + \mu D^2 \exp\left(\frac{-\mu R}{L}\right)\right)$$
 (1)

SFL: 
$$\tilde{\mathcal{O}}\left(\frac{\sigma^2}{\mu SKR} + \frac{\zeta_*^2}{\mu R} \frac{(M-S)}{S(M-1)} + \frac{L\sigma^2}{\mu^2 SKR^2} + \frac{L\zeta_*^2}{\mu^2 SR^2} + \mu D^2 \exp\left(\frac{-\mu R}{L}\right)\right)$$
 (2)

where S clients are selected randomly without replacement. There are additional terms (marked in blue) for both PFL and SFL, which is due to partial client participation and random sampling (Yang et al., 2021). It can be seen that the advantage of 1/S (marked in red) of SFL also exists, similar to the full client participation setup.

Karimireddy et al. (2020) use  $\frac{1}{M} \sum_{m=1}^{M} \|\nabla F_m(\mathbf{x})\|^2 \le B^2 \|\nabla F(\mathbf{x})\| + G^2$  to bound the heterogeneity, which is equivalent to Assumption 3a. We do not consider the effect of the global/server learning rate in this work.

Koloskova et al. (2020) use  $\sigma_*^2 := \frac{1}{M} \sum_{m=1}^M \mathbb{E} \left[ \|\nabla f_m(\mathbf{x}^*; \xi) - \nabla F_m(\mathbf{x}^*)\|^2 \right]$  to bound the stochasticity, which is weaker than Assumption 3b.

# 4 Experiments

We run experiments on quadratic functions (Subsection 4.1) and real datasets (Subsection 4.2) to validate our theory. The main findings are i) in extremely heterogeneous settings, SFL performs better than PFL, ii) while in moderately heterogeneous settings, this may not be the case.

#### 4.1 Experiments on quadratic functions

According to Table 1, SFL outperforms PFL on heterogeneous settings (in the worst case). Here we show that the counterintuitive result (in contrast to Gao et al. (2020, 2021)) can appear even for simple one-dimensional quadratic functions (Karimireddy et al., 2020).

Results of simulated experiments. As shown in Table 2, we use four groups of experiments with various degrees of heterogeneity. To further catch the heterogeneity, in addition to Assumption 3b, we also use bounded Hessian heterogeneity in Karimireddy et al. (2020):

$$\max_{m} \|\nabla^{2} F_{m}(\mathbf{x}) - \nabla^{2} F(\mathbf{x})\| \leq \delta.$$

Choosing larger values of  $\zeta_*$  and  $\delta$  means higher heterogeneity. The experimental results of Table 2 are shown in Figure 1. When  $\zeta_*=0$  and  $\delta=0$ , SFL outperforms PFL (Group 1). When  $\zeta_*=1$  and  $\delta=0$ , the heterogeneity has no bad effect on the performance of PFL while hurts that of SFL significantly (Group 2). When the heterogeneity continues to increase to  $\delta>0$ , SFL outperforms PFL with a faster rate and better result (Groups 3 and 4). This in fact tells us that the comparison between PFL and SFL can be associated with the data heterogeneity, and SFL outperforms PFL when meeting high data heterogeneity, which coincides with our theoretical conclusion.

Limitation and intuitive explanation. The bounds (see Table 1) above suggest that SFL outperforms PFL regardless of heterogeneity (the value of  $\zeta_*$ ), while the simulated results show that it only holds in extremely heterogeneous settings. This inconsistency is because existing theoretical works (Karimireddy et al., 2020; Koloskova et al., 2020) with Assumptions 3a, 3b may underestimate the capacity of PFL, where the function of global aggregation is omitted. In particular, Wang et al. (2022) have provided rigorous analyses showing that PFL performs much better than the bounds suggest in moderately heterogeneous settings. Hence, the comparison turns vacuous under this condition. Intuitively, PFL updates the global model less frequently with more accurate gradients (with the global aggregation). In contrast, SFL updates the global model more frequently with less accurate gradients. In homogeneous (gradients of both are accurate) and extremely heterogeneous settings (gradients of both are inaccurate), the benefits of frequent updates become dominant, and thus SFL outperforms PFL. In moderately heterogeneous settings, it's the opposite.

Table 2: Settings of simulated experiments. Each group has two local objectives (i.e., M=2) and shares the same global objective. The heterogeneity increases from Group 1 to Group 4.

	Group 1	Group 2	Group 3	Group 4
Settings	$\begin{cases} F_1(x) = \frac{1}{2}x^2 \\ F_2(x) = \frac{1}{2}x^2 \end{cases}$	$\begin{cases} F_1(x) = \frac{1}{2}x^2 + x \\ F_2(x) = \frac{1}{2}x^2 - x \end{cases}$	$\begin{cases} F_1(x) = \frac{2}{3}x^2 + x \\ F_2(x) = \frac{1}{3}x^2 - x \end{cases}$	$ \begin{cases} F_1(x) = x^2 + x \\ F_2(x) = -x \end{cases} $
$\zeta_*,\delta$	$\zeta_* = 0, \delta = 0$	$\zeta_* = 1, \delta = 0$	$\zeta_* = 1, \delta = \frac{1}{3}$	$\zeta_* = 1, \delta = 1$

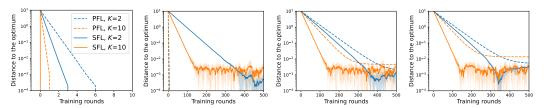


Figure 1: Simulations on quadratic functions. It displays the experimental results from Group 1 to Group 4 in Table 2 from left to right. Shaded areas show the min-max values.

#### 4.2 Experiments on real datasets

**Extended Dirichlet strategy.** This is to generate arbitrarily heterogeneous data across clients by extending the popular Dirichlet-based data partition strategy (Yurochkin et al., 2019; Hsu et al., 2019). The difference is to add a step of allocating classes (labels) to determine the number of classes per client (denoted by C) before allocating samples via Dirichlet distribution (with concentrate parameter  $\alpha$ ). Thus, the extended strategy can be denoted by  $\operatorname{ExDir}(C, \alpha)$ . The implementation is as follows (with more details deferred to Appendix H.1):

- Allocating classes: We randomly allocate C different classes to each client. After assigning the classes, we can obtain the prior distribution  $q_c$  for each class c.
- Allocating samples: For each class c, we draw  $p_c \sim \text{Dir}(\alpha q_c)$  and then allocate a  $p_{c,m}$  proportion of the samples of class c to client m. For example,  $q_c = [1, 1, 0, 0, \dots,]$  means that the samples of class c are only allocated to the first 2 clients.

**Experiments in cross-device settings.** We next validate the theory in cross-device settings (Kairouz et al., 2021) with partial client participation on real datasets.

Setup. We consider the common CV tasks training VGGs (Simonyan and Zisserman, 2014) and ResNets (He et al., 2016) on CIFAR-10 (Krizhevsky et al., 2009) and CINIC-10 (Darlow et al., 2018). Specifically, we use the models VGG-9 (Lin et al., 2020) and ResNet-18 (Acar et al., 2021). We partition the training sets of CIFAR-10 into 500 clients / CINIC-10 into 1000 clients by ExDir(1, 10.0) and ExDir(2, 10.0); and spare the test sets for computing test accuracy. As both partitions share the same parameter  $\alpha=10.0$ , we use C=1 (where each client owns samples from one class) and C=2 (where each client owns samples from two classes) to represent them, respectively. Note that these two partitions are not rare in FL (Li et al., 2022). They are called extremely heterogeneous data and moderately heterogeneous data respectively in this paper. We fix the number of participating clients to 10 and the mini-batch size to 20. The local solver is SGD with learning rate being constant, momentem being 0 and weight decay being 1e-4. We apply gradient clipping to both algorithms (Appendix H.2) and tune the learning rate by grid search (Appendix H.3).

The best learning rate of SFL is smaller than that of PFL. We have the following observations from Figure 2: i) the best learning rates of SFL is smaller than that of PFL (by comparing PFL and SFL), and ii) the best learning rate of SFL becomes smaller as data heterogeneity increases (by comparing the top row and bottom row). These observations are critical for hyperparameter selection.

Effect of local steps. Figure 3 is aimed to study the effects of local steps. In both plots, it can be seen that the performance of SFL improves as K increases from 1 to 5. This validates the theoretical conclusion that local steps can help the convergence of SFL even on heterogeneous data. Then, the performance of SFL deteriorates as K increases from 5 to 10, whereas the upper bound of SFL always diminishes as long as K increases. This is because when K exceeds one threshold, the dominant term of the upper bound will be immune to its change as stated in Subsection 3.2. Then, considering "catastrophic forgetting" (Kirkpatrick et al., 2017; Sheller et al., 2019) problems in SFL, it can be expected to see such phenomenon.

SFL outperforms PFL on extremely heterogeneous data. The test accuracy results for various tasks are collected in Table 3. When C=1 (extremely heterogeneous), the performance of SFL is better than that of PFL across all

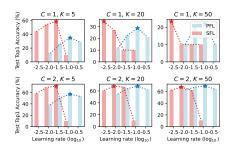


Figure 2: Test accuracies after training VGG-9 on CIFAR-10 for 1000 training rounds with different learning rates.




Figure 3: Effect of local steps.

tried settings. When C=2 (moderately heterogeneous), PFL can achieve the close or even slightly better performance than SFL in some cases (e.g., CIFAR-10/C=2/K=50). This is consistent with our observation and analysis in Subsection 4.1. Notably, on the more complicated dataset CINIC-10, SFL shows better for all settings, which may be due to higher heterogeneity.

Table 3: Test accuracy results in cross-device settings. We run PFL and SFL for 4000 training rounds on CIFAR-10 and CINIC-10. Results are computed across three random seeds and the last 100 training rounds. The better results (with larger than 2% test accuracy gain) between PFL and SFL in each setting are marked in bold.

	Setup			C = 1			C = 2	
Dataset	Model	Method	K = 5	K = 20	K = 50	K = 5	K = 20	K = 50
CIFAR-10	VGG-9	PFL SFL		62.00±4.90 <b>72.61</b> ±3.27				$78.01{\scriptstyle\pm1.50\atop}\atop79.67{\scriptstyle\pm2.30}$
	ResNet-18	PFL SFL		44.58±4.79 <b>76.97</b> ±4.82			$82.27{\scriptstyle\pm1.55}\atop \textbf{84.90}{\scriptstyle\pm3.53}$	$79.88{\scriptstyle\pm2.18\atop79.38{\scriptstyle\pm4.49}}$
CINIC-10	VGG-9	PFL SFL		$45.98{\scriptstyle \pm 4.29}\atop \pmb{58.71}{\scriptstyle \pm 0.98}$	- · · · - — · · ·		$53.41 \pm 0.62$ $59.78 \pm 0.79$	$52.04{\scriptstyle \pm 0.79}\atop \textbf{56.87}{\scriptstyle \pm 1.42}$
	ResNet-18	PFL SFL	. —	33.19±4.73 <b>51.84</b> ±2.15			55.59±1.32 <b>58.05</b> ±2.54	$46.99{\scriptstyle \pm 1.73}\atop \pmb{56.28}{\scriptstyle \pm 2.32}$

#### 5 Conclusion

In this paper, we have derived the convergence guarantees of SFL for strongly convex, general convex and non-convex objectives on heterogeneous data. Furthermore, we have compared SFL against PFL, showing that the guarantee of SFL is better than PFL on heterogeneous data. Experimental results validate that SFL outperforms PFL on extremely heterogeneous data in cross-device settings.

Future directions include i) lower bounds for SFL (this work focuses on the upper bounds of SFL), ii) other potential factors that may affect the performance of PFL and SFL (this work focuses on data heterogeneity) and iii) new algorithms to facilitate our findings (no new algorithm in this work).

#### Acknowledgments

This work was supported in part by the National Key Research and Development Program of China under Grant 2021YFB2900302, in part by the National Science Foundation of China under Grant 62001048, and in part by the Fundamental Research Funds for the Central Universities under Grant 2242022k60006.

We thank the reviewers in NeurIPS 2023 for the insightful suggestions. We also thank Sai Praneeth Karimireddy and Ahmed Khaled for their kind help on the upper bounds of PFL.

#### References

Durmus Alp Emre Acar, Yue Zhao, Ramon Matas Navarro, Matthew Mattina, Paul N Whatmough, and Venkatesh Saligrama. Federated learning based on dynamic regularization. *arXiv* preprint arXiv:2111.04263, 2021.

Kwangjun Ahn, Chulhee Yun, and Suvrit Sra. Sgd with shuffling: optimal rates without component convexity and large epoch requirements. *Advances in Neural Information Processing Systems*, 33:17526–17535, 2020.

Ghadir Ayache and Salim El Rouayheb. Private weighted random walk stochastic gradient descent. *IEEE Journal on Selected Areas in Information Theory*, 2(1):452–463, 2021.

Stephen Boyd, Stephen P Boyd, and Lieven Vandenberghe. *Convex optimization*. Cambridge university press, 2004.

Jaeyoung Cha, Jaewook Lee, and Chulhee Yun. Tighter lower bounds for shuffling sgd: Random permutations and beyond. *arXiv preprint arXiv:2303.07160*, 2023.

Ken Chang, Niranjan Balachandar, Carson Lam, Darvin Yi, James Brown, Andrew Beers, Bruce Rosen, Daniel L Rubin, and Jayashree Kalpathy-Cramer. Distributed deep learning networks

- among institutions for medical imaging. *Journal of the American Medical Informatics Association*, 25(8):945–954, 2018.
- Yae Jee Cho, Pranay Sharma, Gauri Joshi, Zheng Xu, Satyen Kale, and Tong Zhang. On the convergence of federated averaging with cyclic client participation. arXiv preprint arXiv:2302.03109, 2023.
- Edwige Cyffers and Aurélien Bellet. Privacy amplification by decentralization. In *International Conference on Artificial Intelligence and Statistics*, pages 5334–5353. PMLR, 2022.
- Luke N Darlow, Elliot J Crowley, Antreas Antoniou, and Amos J Storkey. Cinic-10 is not imagenet or cifar-10. *arXiv preprint arXiv:1810.03505*, 2018.
- Yansong Gao, Minki Kim, Sharif Abuadbba, Yeonjae Kim, Chandra Thapa, Kyuyeon Kim, Seyit A Camtep, Hyoungshick Kim, and Surya Nepal. End-to-end evaluation of federated learning and split learning for internet of things. In 2020 International Symposium on Reliable Distributed Systems (SRDS), pages 91–100. IEEE, 2020.
- Yansong Gao, Minki Kim, Chandra Thapa, Sharif Abuadbba, Zhi Zhang, Seyit Camtepe, Hyoung-shick Kim, and Surya Nepal. Evaluation and optimization of distributed machine learning techniques for internet of things. *IEEE Transactions on Computers*, 2021.
- Guillaume Garrigos and Robert M Gower. Handbook of convergence theorems for (stochastic) gradient methods. *arXiv preprint arXiv:2301.11235*, 2023.
- Otkrist Gupta and Ramesh Raskar. Distributed learning of deep neural network over multiple agents. *Journal of Network and Computer Applications*, 116:1–8, 2018.
- Mert Gürbüzbalaban, Asu Ozdaglar, and Pablo A Parrilo. Why random reshuffling beats stochastic gradient descent. *Mathematical Programming*, 186:49–84, 2021.
- Jeff Haochen and Suvrit Sra. Random shuffling beats sgd after finite epochs. In *International Conference on Machine Learning*, pages 2624–2633. PMLR, 2019.
- Kaiming He, Xiangyu Zhang, Shaoqing Ren, and Jian Sun. Deep residual learning for image recognition. In *Proceedings of the IEEE conference on computer vision and pattern recognition*, pages 770–778, 2016.
- Tzu-Ming Harry Hsu, Hang Qi, and Matthew Brown. Measuring the effects of non-identical data distribution for federated visual classification. *arXiv preprint arXiv:1909.06335*, 2019.
- Divyansh Jhunjhunwala, Shiqiang Wang, and Gauri Joshi. Fedexp: Speeding up federated averaging via extrapolation. In *The Eleventh International Conference on Learning Representations*, 2023. URL https://openreview.net/forum?id=IPrzNbddXV.
- Björn Johansson, Maben Rabi, and Mikael Johansson. A randomized incremental subgradient method for distributed optimization in networked systems. SIAM Journal on Optimization, 20 (3):1157–1170, 2010.
- Peter Kairouz, H Brendan McMahan, Brendan Avent, Aurélien Bellet, Mehdi Bennis, Arjun Nitin Bhagoji, Kallista Bonawitz, Zachary Charles, Graham Cormode, Rachel Cummings, et al. Advances and open problems in federated learning. *Foundations and Trends® in Machine Learning*, 14(1–2):1–210, 2021.
- Michael Kamp, Jonas Fischer, and Jilles Vreeken. Federated learning from small datasets. In *The Eleventh International Conference on Learning Representations*, 2023. URL https://openreview.net/forum?id=hDDV11sRV8.
- Sai Praneeth Karimireddy, Satyen Kale, Mehryar Mohri, Sashank Reddi, Sebastian Stich, and Ananda Theertha Suresh. Scaffold: Stochastic controlled averaging for federated learning. In International Conference on Machine Learning, pages 5132–5143. PMLR, 2020.
- Ahmed Khaled, Konstantin Mishchenko, and Peter Richtárik. Tighter theory for local sgd on identical and heterogeneous data. In *International Conference on Artificial Intelligence and Statistics*, pages 4519–4529. PMLR, 2020.
- James Kirkpatrick, Razvan Pascanu, Neil Rabinowitz, Joel Veness, Guillaume Desjardins, Andrei A Rusu, Kieran Milan, John Quan, Tiago Ramalho, Agnieszka Grabska-Barwinska, et al. Overcoming catastrophic forgetting in neural networks. *Proceedings of the national academy of sciences*, 114(13):3521–3526, 2017.

- Anastasia Koloskova, Nicolas Loizou, Sadra Boreiri, Martin Jaggi, and Sebastian Stich. A unified theory of decentralized sgd with changing topology and local updates. In *International Conference on Machine Learning*, pages 5381–5393. PMLR, 2020.
- Alex Krizhevsky et al. Learning multiple layers of features from tiny images. *Technical report*, 2009.
- Yann LeCun, Léon Bottou, Yoshua Bengio, and Patrick Haffner. Gradient-based learning applied to document recognition. *Proceedings of the IEEE*, 86(11):2278–2324, 1998.
- Qinbin Li, Yiqun Diao, Quan Chen, and Bingsheng He. Federated learning on non-iid data silos: An experimental study. In 2022 IEEE 38th International Conference on Data Engineering (ICDE), pages 965–978. IEEE, 2022.
- Xiang Li, Kaixuan Huang, Wenhao Yang, Shusen Wang, and Zhihua Zhang. On the convergence of fedavg on non-iid data. In *International Conference on Learning Representations*, 2019.
- Tao Lin, Lingjing Kong, Sebastian U Stich, and Martin Jaggi. Ensemble distillation for robust model fusion in federated learning. Advances in Neural Information Processing Systems, 33:2351–2363, 2020.
- Grigory Malinovsky, Samuel Horváth, Konstantin Burlachenko, and Peter Richtárik. Federated learning with regularized client participation. *arXiv preprint arXiv:2302.03662*, 2023.
- Xianghui Mao, Kun Yuan, Yubin Hu, Yuantao Gu, Ali H Sayed, and Wotao Yin. Walkman: A communication-efficient random-walk algorithm for decentralized optimization. *IEEE Transactions on Signal Processing*, 68:2513–2528, 2020.
- Brendan McMahan, Eider Moore, Daniel Ramage, Seth Hampson, and Blaise Aguera y Arcas. Communication-efficient learning of deep networks from decentralized data. In *Artificial intelligence and statistics*, pages 1273–1282. PMLR, 2017.
- Konstantin Mishchenko, Ahmed Khaled, and Peter Richtárik. Random reshuffling: Simple analysis with vast improvements. *Advances in Neural Information Processing Systems*, 33:17309–17320, 2020.
- Konstantin Mishchenko, Ahmed Khaled, and Peter Richtárik. Proximal and federated random reshuffling. In *International Conference on Machine Learning*, pages 15718–15749. PMLR, 2022.
- Dheeraj Nagaraj, Prateek Jain, and Praneeth Netrapalli. Sgd without replacement: Sharper rates for general smooth convex functions. In *International Conference on Machine Learning*, pages 4703–4711. PMLR, 2019.
- Francesco Orabona. A modern introduction to online learning. arXiv preprint arXiv:1912.13213, 2019.
- Liangqiong Qu, Yuyin Zhou, Paul Pu Liang, Yingda Xia, Feifei Wang, Ehsan Adeli, Li Fei-Fei, and Daniel Rubin. Rethinking architecture design for tackling data heterogeneity in federated learning. In *Proceedings of the IEEE/CVF Conference on Computer Vision and Pattern Recognition*, pages 10061–10071, 2022.
- Shashank Rajput, Anant Gupta, and Dimitris Papailiopoulos. Closing the convergence gap of sgd without replacement. In *International Conference on Machine Learning*, pages 7964–7973. PMLR, 2020.
- S Sundhar Ram, A Nedić, and Venugopal V Veeravalli. Incremental stochastic subgradient algorithms for convex optimization. *SIAM Journal on Optimization*, 20(2):691–717, 2009.
- Sashank J. Reddi, Zachary Charles, Manzil Zaheer, Zachary Garrett, Keith Rush, Jakub Konečný, Sanjiv Kumar, and Hugh Brendan McMahan. Adaptive federated optimization. In *International Conference on Learning Representations*, 2021. URL https://openreview.net/forum?id=LkFG31B13U5.
- Itay Safran and Ohad Shamir. How good is sgd with random shuffling? In *Conference on Learning Theory*, pages 3250–3284. PMLR, 2020.
- Itay Safran and Ohad Shamir. Random shuffling beats sgd only after many epochs on ill-conditioned problems. *Advances in Neural Information Processing Systems*, 34:15151–15161, 2021.

- Micah J Sheller, G Anthony Reina, Brandon Edwards, Jason Martin, and Spyridon Bakas. Multiinstitutional deep learning modeling without sharing patient data: A feasibility study on brain tumor segmentation. In *Brainlesion: Glioma, Multiple Sclerosis, Stroke and Traumatic Brain Injuries: 4th International Workshop, BrainLes 2018, Held in Conjunction with MICCAI 2018, Granada, Spain, September 16, 2018, Revised Selected Papers, Part I 4*, pages 92–104. Springer, 2019.
- Karen Simonyan and Andrew Zisserman. Very deep convolutional networks for large-scale image recognition. *arXiv preprint arXiv:1409.1556*, 2014.
- Sebastian U. Stich. Local SGD converges fast and communicates little. In *International Conference on Learning Representations*, 2019a. URL https://openreview.net/forum?id=S1g2JnRcFX.
- Sebastian U Stich. Unified optimal analysis of the (stochastic) gradient method. *arXiv preprint* arXiv:1907.04232, 2019b.
- Sebastian U Stich and Sai Praneeth Karimireddy. The error-feedback framework: Better rates for sgd with delayed gradients and compressed communication. *arXiv preprint arXiv:1909.05350*, 2019.
- Chandra Thapa, Mahawaga Arachchige Pathum Chamikara, and Seyit A Camtepe. Advancements of federated learning towards privacy preservation: from federated learning to split learning. In *Federated Learning Systems*, pages 79–109. Springer, 2021.
- Chandra Thapa, Pathum Chamikara Mahawaga Arachchige, Seyit Camtepe, and Lichao Sun. Splitfed: When federated learning meets split learning. In *Proceedings of the AAAI Conference on Artificial Intelligence*, volume 36, pages 8485–8493, 2022.
- Jianyu Wang and Gauri Joshi. Cooperative sgd: A unified framework for the design and analysis of local-update sgd algorithms. *The Journal of Machine Learning Research*, 22(1):9709–9758, 2021.
- Jianyu Wang, Qinghua Liu, Hao Liang, Gauri Joshi, and H Vincent Poor. Tackling the objective inconsistency problem in heterogeneous federated optimization. *Advances in neural information processing systems*, 33:7611–7623, 2020.
- Jianyu Wang, Rudrajit Das, Gauri Joshi, Satyen Kale, Zheng Xu, and Tong Zhang. On the unreasonable effectiveness of federated averaging with heterogeneous data. *arXiv preprint arXiv:2206.04723*, 2022.
- Shiqiang Wang and Mingyue Ji. A unified analysis of federated learning with arbitrary client participation. *Advances in Neural Information Processing Systems*, 35:19124–19137, 2022.
- Blake Woodworth, Kumar Kshitij Patel, Sebastian Stich, Zhen Dai, Brian Bullins, Brendan Mcmahan, Ohad Shamir, and Nathan Srebro. Is local sgd better than minibatch sgd? In *International Conference on Machine Learning*, pages 10334–10343. PMLR, 2020a.
- Blake E Woodworth, Kumar Kshitij Patel, and Nati Srebro. Minibatch vs local sgd for heterogeneous distributed learning. *Advances in Neural Information Processing Systems*, 33:6281–6292, 2020b.
- Han Xiao, Kashif Rasul, and Roland Vollgraf. Fashion-mnist: a novel image dataset for benchmarking machine learning algorithms. *arXiv preprint arXiv:1708.07747*, 2017.
- Haibo Yang, Minghong Fang, and Jia Liu. Achieving linear speedup with partial worker participation in non-IID federated learning. In *International Conference on Learning Representations*, 2021. URL https://openreview.net/forum?id=jDdzh5ul-d.
- Chulhee Yun, Shashank Rajput, and Suvrit Sra. Minibatch vs local SGD with shuffling: Tight convergence bounds and beyond. In *International Conference on Learning Representations*, 2022. URL https://openreview.net/forum?id=LdlwbBP2mlq.
- Mikhail Yurochkin, Mayank Agarwal, Soumya Ghosh, Kristjan Greenewald, Nghia Hoang, and Yasaman Khazaeni. Bayesian nonparametric federated learning of neural networks. In *International conference on machine learning*, pages 7252–7261. PMLR, 2019.
- Riccardo Zaccone, Andrea Rizzardi, Debora Caldarola, Marco Ciccone, and Barbara Caputo. Speeding up heterogeneous federated learning with sequentially trained superclients. In 2022 26th International Conference on Pattern Recognition (ICPR), pages 3376–3382. IEEE, 2022.

- Fan Zhou and Guojing Cong. On the convergence properties of a *k*-step averaging stochastic gradient descent algorithm for nonconvex optimization. *arXiv preprint arXiv:1708.01012*, 2017.
- Xingyu Zhou. On the fenchel duality between strong convexity and lipschitz continuous gradient. *arXiv preprint arXiv:1803.06573*, 2018.
- Zhi Zhou, Xu Chen, En Li, Liekang Zeng, Ke Luo, and Junshan Zhang. Edge intelligence: Paving the last mile of artificial intelligence with edge computing. *Proceedings of the IEEE*, 107(8): 1738–1762, 2019.

# Appendix

A	App	licable to Split Learning	15
В	Rela	ated work	17
C	Poss C.1	bible mistakes in existing works  Discussion of Koloskova et al. (2020)	<b>19</b> 19
	C.2 C.3	Discussion of Yang et al. (2021)	21 22
D	Nota	ations and technical lemmas	24
	D.1 D.2 D.3	Notations	<ul><li>24</li><li>24</li><li>25</li></ul>
E	Proc	ofs of Theorem 1	29
L	E.1	Strongly convex case	30 30 31 33
	E.2	E.1.4 Proof of strongly convex case of Theorem 1 and Corollary 1  General convex case	34 35 35 36
	E.3	Non-convex case  E.3.1 Finding the recursion	37 37 38 39
F	Proc	ofs of Theorem 2	40
	F.1	Strongly convex case	41 41 43 44
	F.2	General convex case	45 45
	F.3	Non-convex case	45 47 48
G	Sim	ulations on quadratic functions	49
н	Mor	re experimental details	50
п	H.1 H.2 H.3 H.4		50 51 54 55

# A Applicable to Split Learning

Split Learning is proposed to address the computation bottleneck of resource-constrained devices, where the full model is split into two parts: the *client-side model* (front-part) and the *server-side model* (back-part). There are two typical algorithms in SL, i.e., Sequential Split Learning (SSL)<sup>2</sup> (Gupta and Raskar, 2018) and Split Federated Learning (SplitFed)<sup>3</sup> (Thapa et al., 2022). The overviews of these four paradigms are illustrated in Figure 4

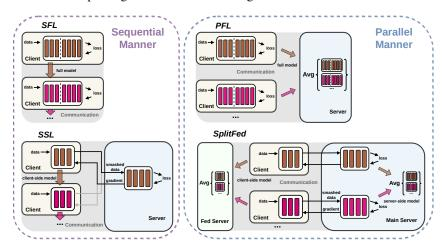


Figure 4: Overviews of paradigms in FL and SL. The top row shows the FL algorithms, SFL and PFL. The bottom row shows the SL algorithms, SSL and SplitFed.

Training process of SSL. Each client keeps one client-side model and the server keeps one server-side model. Thus, each client and the server can collaborate to complete the local training of a full model (over the local data kept in clients). Each local step of local training includes the following operations: 1) the client executes the forward pass on the local data, and sends the activations of the cut-layer (called *smashed data*) and labels to the server; 2) the server executes the forward pass with received the smashed data and computes the loss with received labels; 3) the server executes the backward pass and send the gradients of the smashed data to the client; 4) the client executes the backward pass with the received gradients. After finishing the local training, the client sends the updated parameters of its client-side model to the next client. This process continues until all clients complete their local training. See the bottom-left subfigure and Algorithms 3, 4. For clarity, we adjust the superscripts and subscripts in this section, and provide the required notations in Table 4.

Training process of SplitFed. Each client keeps one client-side model and the server keeps (named as main server) keeps multiple server-side models, whose quantity is the same as the number of clients. Thus, each client and its corresponding server-side model in the main server can complete the local training of a full model in parallel. The local training operations of each client in SplitFed are identical to that in SSL. After the local training with the server, clients send the updated parameters to the fed server, one server introduced in SplitFed to achieve the aggregation of client-side models. The fed server aggregates the received parameters and sends the aggregated (averaged) parameters to the clients. The main server also aggregates the parameters of server-side models it kept and updates them accordingly. See the bottom-right subfigure and Thapa et al. (2021)'s Algorithm 2.

Applicable to SL. According to the complete training process of SSL and SplitFed, we can conclude the relationships between SFL and SSL, and, PFL and SplitFed as follows:

- SSL and SplitFed can be viewed as the practical implementations of SFL and PFL respectively
  in the context of SL.
- SSL and SplitFed share the same update rules with SFL (Algorithm 1) and PFL (Algorithm 2) respectively, and hence, the same convergence results.

<sup>&</sup>lt;sup>2</sup>In SSL, client-side model parameters can be synchronized in two modes, the *peer-to-peer mode* and *centralized mode*. In the peer-to-peer mode, parameters are sent to the next client directly, while in the centralized mode, parameters are relayed to the next client through the server. This paper considers the peer-to-peer mode.

<sup>&</sup>lt;sup>3</sup>There are two versions of SplitFed and the first version is considered in this paper by default.

Table 4: Additional notations for Section A.

Symbol	Description
$ au_m, k$	number, index of local update steps (when training) with client $\pi_m$
$\mathbf{x}_m^{(r,k)}/\mathbf{x}_{c,m}^{(r,k)}/\mathbf{x}_{s,m}^{(r,k)}$	full/client-side/server-side local model parameters $(\mathbf{x}_m^{(r,k)} = [\mathbf{x}_{c,m}^{(r,k)}; \mathbf{x}_{s,m}^{(r,k)}])$
22m 72c,m 72s,m	after $k$ local updates with client $\pi_m$ in the $r$ -th round
$oldsymbol{X}_m^{(r,k)}$ / $oldsymbol{Y}_m^{(r,k)}$ / $\hat{oldsymbol{Y}}_m^{(r,k)}$	features/labels/predictors
$\boldsymbol{\Lambda}_m$ /Im /Im	after $k$ local updates with client $\pi_m$ in the $r$ -th round
$\mathbf{x}^{(r)}/\mathbf{x}_c^{(r)}/\mathbf{x}_s^{(r)}$	full/client-side/server-side global model parameters in the $r$ -th round
$oldsymbol{A}_{m}^{(r,k)}$	smashed data (activation of the cut layer)
$\boldsymbol{A}_m$	after $k$ local updates with client $\pi_m$ in the $r$ -th round
$\ell_{\pi_m}$	loss function with client $\pi_m$
$ abla \ell_{\pi_m}(\mathbf{x}_{s,m}^{(r,k)}; oldsymbol{A}_m^{(r,k)})$	gradients of the loss regarding $\mathbf{x}_{s,m}^{(r,k)}$ on input $\boldsymbol{A}_{m}^{(r,k)}$
$ abla \ell_{\pi_m}(\pmb{A}_m^{(r,k)}; \mathbf{x}_{s,m}^{(r,k)})$	gradients of the loss regarding $oldsymbol{A}_m^{(r,k)}$ on parameters $\mathbf{x}_{s,m}^{(r,k)}$
$\nabla \ell_{\pi_m}(\mathbf{x}_{c,m}^{(r,k)}; \boldsymbol{X}_m^{(r,k)})$	gradients of the loss regarding $\mathbf{x}_{c,m}^{(r,k)}$ on input $\boldsymbol{X}_{m}^{(r,k)}$

# **Algorithm 3:** Sequential Split Learning (Server-side operations)

```
Main Server executes:
```

```
1 Initialize server-side global parameters \mathbf{x}_s^{(0)}
 2 for round r = 0, ..., R - 1 do
          Sample a permutation \pi_1, \pi_2, \dots, \pi_M of \{1, 2, \dots, M\} as clients' update order
           for m=1,2,\ldots,M in sequence do
                 \text{Initialize server-side local parameters: } \mathbf{x}_{s,m}^{(r,0)} \leftarrow \begin{cases} \mathbf{x}_s^{(r)} \;, & m=1 \\ \mathbf{x}_{s,m-1}^{(r,\tau_{m-1})} \;, & m>1 \end{cases}
 5
                 for local update step k = 0, ..., \tau_m - 1 do
 6
                       Receive (\boldsymbol{A}_{m}^{(r,k)}, \boldsymbol{Y}_{m}^{(r,k)}) from client m
                                                                                                                                             // Com.
 7
                       Execute forward passes with smashed data oldsymbol{A}_{m}^{(r,k)}
 8
                       Calculate the loss with (\hat{Y}_m^{(r,k)}, Y_m^{(r,k)})
                       Execute backward passes and compute \nabla \ell_{\pi_m}(\mathbf{x}_{s,m}^{(r,k)}; \boldsymbol{A}_m^{(r,k)})
10
                       Send \nabla \ell_{\pi_m}(\pmb{A}_m^{(r,k)}; \mathbf{x}_{s,m}^{(r,k)}) to client m
                                                                                                                                             // Com.
11
                       Update server-side parameters: \mathbf{x}_{s,m}^{(r,k+1)} \leftarrow \mathbf{x}_{s,m}^{(r,k)} - \eta \nabla \ell_{\pi_m}(\mathbf{x}_{s,m}^{(r,k)}; \boldsymbol{A}_m^{(r,k)})
12
```

# **Algorithm 4:** Sequential Split Learning (Client-side operations)

```
Client \pi_m executes:
```

- 1 Request the latest client-side parameters from the previous client // Com.  $\textbf{2} \ \ \text{Initialize client-side parameters:} \ \ \mathbf{x}_{c,m}^{(r,0)} \leftarrow \begin{cases} \mathbf{x}_c^{(r)} \ , & m=1 \\ \mathbf{x}_{c,m-1}^{(r,\tau_{m-1})} \ , & m>1 \end{cases}$ 3 for local update step  $k = 0, \ldots, \tau_m - 1$  do
- Execute forward passes with data features  $oldsymbol{X}_m^{(r,k)}$
- Send  $(\boldsymbol{A}_{m}^{(r,k)},\boldsymbol{Y}_{m}^{(r,k)})$  to the server 5 // Com.
- Receive  $\nabla \ell_{\pi_m}(\boldsymbol{A}_m^{(r,k)}; \mathbf{x}_{s,m}^{(r,k)})$ // Com. 6
- Execute backward passes and compute  $\nabla \ell_{\pi_m}(\mathbf{x}_{c,m}^{(r,k)}; \boldsymbol{X}_m^{(r,k)})$ Update client-side parameters:  $\mathbf{x}_{c,m}^{(r,k+1)} \leftarrow \mathbf{x}_{c,m}^{(r,k)} \eta \nabla \ell_{\pi_m}(\mathbf{x}_{c,m}^{(r,k)}; \boldsymbol{X}_m^{(r,k)})$

#### **B** Related work

Convergence of PFL. The convergence of PFL (also known as Local SGD, FedAvg) has developed rapidly recently, with weaker assumptions, tighter bounds and more complex scenarios. Zhou and Cong (2017); Stich (2019a); Khaled et al. (2020); Wang and Joshi (2021) analyzed the convergence of PFL on homogeneous data. Li et al. (2019) derived the convergence guarantees for PFL with the bounded gradients assumption on heterogeneous data. Yet this assumption has been shown too stronger (Khaled et al., 2020). To further catch the heterogeneity, Karimireddy et al. (2020); Koloskova et al. (2020) assumed the variance of the gradients of local objectives is bounded either uniformly (Assumption 3a) or on the optima (Assumption 3b). Moreover, Li et al. (2019); Karimireddy et al. (2020); Yang et al. (2021) also consider the convergence with partial client participation. The lower bounds of PFL are also studied in Woodworth et al. (2020a,b); Yun et al. (2022). There are other variants in PFL, which show a faster convergence rate than the vanilla one (Algorithm 2), e.g., SCAFFOLD (Karimireddy et al., 2020).

Convergence of SGD-RR. Random Reshuffling (SGD-RR) has attracted more attention recently, as it (where data samples are sampled without replacement) is more common in practice than its counterpart algorithms SGD (where data samples are sample with replacement). Early works (Gürbüzbalaban et al., 2021; Haochen and Sra, 2019) prove the upper bounds for strongly convex and twice-smooth objectives. Subsequent works (Nagaraj et al., 2019; Ahn et al., 2020; Mishchenko et al., 2020) further prove upper bounds for strongly convex, convex and non-convex cases. The lower bounds of SGD-RR are also investigated in the quadratic case Safran and Shamir (2020, 2021) and the strongly convex case (Rajput et al., 2020; Cha et al., 2023). In particular, the lower bounds in Cha et al. (2023) are shown to match the upper bounds in Mishchenko et al. (2020) for the both strongly convex and general convex cases. These works have reached a consensus that SGD-RR is better than SGD a least when the number of epochs (passes over the data) is large enough. In this paper, we use the bounds of SGD-RR to exam the tightness of our bounds of SFL.

There are also works studying the randomized incremental gradient methods are also relevant (Ram et al., 2009; Johansson et al., 2010; Ayache and El Rouayheb, 2021; Mao et al., 2020; Cyffers and Bellet, 2022), which consider a single update at each client and focus on random walks.

**Shuffling-based methods in FL.** Recently, shuffling-based methods have appeared in FL (Mishchenko et al., 2022; Yun et al., 2022; Cho et al., 2023). Mishchenko et al. (2022) gave the convergence result of Federated Random Reshuffling (FedRR) as a application to Federated Learning of their theory for Proximal Random Reshuffling (ProxRR). Yun et al. (2022) analyzed the convergence of Minibatch RR and Local RR, the variants of Minibatch SGD and Local SGD (Local SGD is equivalent to PFL in this work), where clients perform SGD-RR locally (in parallel) instead of SGD. Both FedRR and Local RR are different from SFL from the algorithm perspective. See Yun et al. (2022)'s Appendix A for comparison.

The most relevant works are FL with cyclic client participation (Cho et al., 2023) and FL with shuffling client participation (Malinovsky et al., 2023) (we note them when preparing this version).

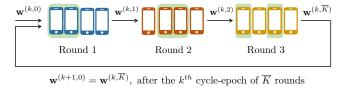


Figure 5: Illustration of FL with cyclic client participation with M=12 clients divided into  $\overline{K}=3$  groups. In each training round, N=2 clients are selected for training from the client group. All groups are traversed once in a cycle-epoch consisting of  $\overline{K}$  training rounds. (Cho et al., 2023).

Discussion about FL with cyclic client participation. Cho et al. (2023) consider the scenario where the total M clients are divided into  $\overline{K}$  non-overlapping client groups such that each group contains  $M/\overline{K}$  clients. In each training round, the sever selects a subset of N clients from a group without replacement for training in this round. One example is shown in Figure 5. As said in the paragraph "Cyclic Client Participation (CyCP)" in their Section 3 (Problem Formulation), the groups' training

order of FL with cyclic client participation is pre-determined and fixed. In contrast, the clients' training order of SFL (precisely, Algorithm 1) will be shuffled at the beginning of each round.

It can be verified by Cho et al. (2023)'s Theorem 2. Letting  $\overline{K} = 1$  and  $N = M/\overline{K} = M$  and  $\overline{K} = M$  and  $N = M/\overline{K} = 1$ , we get the bounds for PFL and SFL, respectively:

PFL: 
$$\tilde{\mathcal{O}}\left(\frac{L\sigma^2}{\mu^2 MKR} + \frac{L^2\zeta^2}{\mu^3 M^2 R^2}\right)$$

where we have omitted the optimization term and changed their notations to ours (change  $\alpha$  to 0,  $\gamma$  to  $\zeta$ ,  $\nu$  to  $\zeta$ , T to R).

$$\text{SFL:}\quad \tilde{\mathcal{O}}\left(\frac{L\sigma^2}{\mu^2KR} + \frac{L^2\zeta^2}{\mu^3R^2} + \frac{L^2\zeta^2}{\mu^3M^2R^2}\right)$$

where we have omitted the optimization term and changed their notations to ours (change  $\alpha$  to  $\zeta$ ,  $\gamma$  to 0,  $\nu$  to  $\zeta$ , T to MR). As we can see, we do not see a clear advantage of SFL like ours.

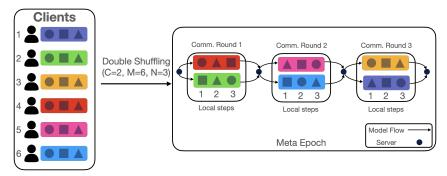


Figure 6: Visualization of FL with shuffling client participation for 6 clients, each with 3 datapoints. Two clients are sampled in each communication round (Malinovsky et al., 2023).

Discussion about FL with shuffling client participation. At the beginning of each meta epoch, FL with shuffling client participation partition all M clients into M/C cohorts, each with size C. These cohorts are obtained using the without replacement sampling of clients. Each meta epoch contains R = M/C communication rounds. At each communication round, clients in a cohort participate in the training process. One example is shown in Figure 6. It is noteworthy that SGD-RR is used as the local solver in Malinovsky et al. (2023) while SGD is used in this paper.

Letting C = 1, R = M, T = R in their Theorem 6.1, we can get the bounds for SFL:

SFL (Malinovsky et al., 2023): 
$$\mathcal{O}\left(\frac{L}{\mu}\cdot\left(LMK^2\eta^2\zeta_*^2+\mu D^2\exp\left(-\mu MKR\eta\right)\right)\right) \text{ with } \eta\leq\frac{1}{L}$$
 SFL (Theorem 1): 
$$\mathcal{O}\left(LMK^2\eta^2\zeta_*^2+\mu D^2\exp\left(-\mu MKR\eta\right)\right) \text{ with } \eta\leq\frac{1}{LMK}$$

where we only considered the heterogeneity terms (let  $\sigma_{\star}^2=0$  for Malinovsky et al. (2023) and  $\sigma=0$  for ours) and changed their notations to ours (change  $\gamma$  to  $\eta,N$  to  $K,\tilde{\sigma}_{\star}$  to  $\zeta_{*}$ ). Their bound almost matches ours, with some differences on the constants  $\mu,L$  and restrictions on  $\eta$ , which is caused by using different local solvers. However, their results are limited to the case where the number of local steps equals the size of the local dataset. It is still uncertain whether their results for SGD-RR can be generalized to situations with varying numbers of local steps.

# C Possible mistakes in existing works

In this section, we discuss some possible mistakes in existing works.

#### C.1 Discussion of Koloskova et al. (2020).

This subsection discusses the possible mistakes in the version https://arxiv.org/abs/2003.10422v3. The original text is on Page 23.

Recursively substituting every  $\Xi_j$  for  $j \geq (m+1)\tau$  in the second term of (16) we get

$$\Xi_{t} \leq \left(1 - \frac{p}{2}\right) \Xi_{m\tau} \left(1 + \frac{p}{64\tau}\right)^{\tau} + \left(1 + \frac{p}{64\tau}\right)^{\tau} \frac{p}{64\tau} \sum_{j=m\tau}^{(m+1)\tau-1} \Xi_{j}$$

$$+ D \sum_{j=(m+1)\tau}^{t-1} \left(1 + \frac{p}{64\tau}\right)^{t-1-j} \eta_{j}^{2} e_{j} + D \sum_{j=m\tau}^{(m+1)\tau-1} \left(1 + \frac{p}{64\tau}\right)^{t-(m+1)\tau} \eta_{j}^{2} e_{j}$$

$$+ A \sum_{j=(m+1)\tau}^{t-1} \left(1 + \frac{p}{64\tau}\right)^{t-1-j} \eta_{j}^{2} + A \sum_{j=m\tau}^{(m+1)\tau-1} \left(1 + \frac{p}{64\tau}\right)^{t-(m+1)\tau} \eta_{j}^{2}$$

We substitute the rest of  $\Xi_j$  for  $m\tau \leq j < (m+1)\tau$  with (17). Lets start with substituting  $\Xi_{(m+1)\tau-1}$ 

$$\Xi_{t} \leq \left(1 + \frac{p}{64\tau}\right)^{\tau} \left[ \left(1 - \frac{p}{2}\right) \Xi_{m\tau} + \frac{p}{64\tau} \left(1 + \frac{p}{2}\right) \Xi_{m\tau} + \left(1 + \frac{p}{64\tau}\right) \frac{p}{64\tau} \sum_{j=m\tau}^{(m+1)\tau-2} \Xi_{j} \right] 
+ D \sum_{j=(m+1)\tau-1}^{t-1} \left(1 + \frac{p}{64\tau}\right)^{t-1-j} \eta_{j}^{2} e_{j} + D \sum_{j=m\tau}^{(m+1)\tau-2} \left(1 + \frac{p}{64\tau}\right)^{t-(m+1)\tau+1} \eta_{j}^{2} e_{j} 
+ A \sum_{j=(m+1)\tau-1}^{t-1} \left(1 + \frac{p}{64\tau}\right)^{t-1-j} \eta_{j}^{2} + A \sum_{j=m\tau}^{(m+1)\tau-2} \left(1 + \frac{p}{64\tau}\right)^{t-(m+1)\tau+1} \eta_{j}^{2} \tag{3}$$

**Mistake.** This step (from the first equation to the second equation in the framed box) is complicated and can be wrong. The details are shown below.

Eq. (17) in the original paper is

$$\Xi_t \le \left(1 + \frac{p}{2}\right) \Xi_{m\tau} + \frac{p}{64\tau} \sum_{i=m\tau}^{t-1} \Xi_j + D \sum_{i=m\tau}^{t-1} \eta_j^2 e_j + A \sum_{i=m\tau}^{t-1} \eta_j^2.$$

The operations on the terms containing A are the same as those on the terms containing D. So I will focus on the terms containing A:

$$\Xi_t \le \left(1 + \frac{p}{2}\right) \Xi_{m\tau} + \frac{p}{64\tau} \sum_{j=m\tau}^{t-1} \Xi_j + A \sum_{j=m\tau}^{t-1} \eta_j^2, \tag{4}$$

$$\Xi_{t} \leq \left(1 - \frac{p}{2}\right) \Xi_{m\tau} \left(1 + \frac{p}{64\tau}\right)^{\tau} + \left(1 + \frac{p}{64\tau}\right)^{\tau} \frac{p}{64\tau} \sum_{j=m\tau}^{(m+1)\tau - 1} \Xi_{j}$$

$$+A\sum_{j=(m+1)\tau}^{t-1} \left(1 + \frac{p}{64\tau}\right)^{t-1-j} \eta_j^2 + A\sum_{j=m\tau}^{(m+1)\tau-1} \left(1 + \frac{p}{64\tau}\right)^{t-(m+1)\tau} \eta_j^2, \tag{5}$$

where (4) holds for  $m\tau \leq t < (m+1)\tau$ .

As done in the original paper, starting with substituting  $\Xi_{(m+1)\tau-1}$  in Ineq. (5) with Ineq. (4) (Eq. (17) in the original paper), we have

Term<sub>2</sub> in (5) = 
$$\left(1 + \frac{p}{64\tau}\right)^{\tau} \frac{p}{64\tau} \left(\sum_{j=m\tau}^{(m+1)\tau-2} \Xi_{j} + \Xi_{(m+1)\tau-1}\right)$$
  
=  $\left(1 + \frac{p}{64\tau}\right)^{\tau} \frac{p}{64\tau} \sum_{j=m\tau}^{(m+1)\tau-2} \Xi_{j} + \left(1 + \frac{p}{64\tau}\right)^{\tau} \frac{p}{64\tau} \Xi_{(m+1)\tau-1}$   
 $\leq \left(1 + \frac{p}{64\tau}\right)^{\tau} \frac{p}{64\tau} \sum_{j=m\tau}^{(m+1)\tau-2} \Xi_{j}$   
+  $\left(1 + \frac{p}{64\tau}\right)^{\tau} \frac{p}{64\tau} \left[\left(1 + \frac{p}{2}\right) \Xi_{m\tau} + \frac{p}{64\tau} \sum_{j=m\tau}^{(m+1)\tau-2} \Xi_{j} + A \sum_{j=m\tau}^{(m+1)\tau-2} \eta_{j}^{2}\right]$   
 $\leq \left(1 + \frac{p}{64\tau}\right)^{\tau} \frac{p}{64\tau} \left(1 + \frac{p}{2}\right) \Xi_{m\tau} + \left(1 + \frac{p}{64\tau}\right)^{\tau} \left(1 + \frac{p}{64\tau}\right) \frac{p}{64\tau} \sum_{j=m\tau}^{(m+1)\tau-2} \Xi_{j}$   
+  $A \left(1 + \frac{p}{64\tau}\right)^{\tau} \frac{p}{64\tau} \sum_{j=m\tau}^{(m+1)\tau-2} \eta_{j}^{2}$  (6)

Then plugging (6) into (5), we have

$$\Xi_{t} \leq \left(1 + \frac{p}{64\tau}\right)^{\tau} \left[ \left(1 - \frac{p}{2}\right) \Xi_{m\tau} + \frac{p}{64\tau} \left(1 + \frac{p}{2}\right) \Xi_{m\tau} + \left(1 + \frac{p}{64\tau}\right) \frac{p}{64\tau} \sum_{j=m\tau}^{(m+1)\tau-2} \Xi_{j} \right] + \underbrace{A \sum_{j=(m+1)\tau}^{t-1} \left(1 + \frac{p}{64\tau}\right)^{t-1-j} \eta_{j}^{2} + A \sum_{j=m\tau}^{(m+1)\tau-1} \left(1 + \frac{p}{64\tau}\right)^{t-(m+1)\tau} \eta_{j}^{2} + A \left(1 + \frac{p}{64\tau}\right)^{\tau} \frac{p}{64\tau} \sum_{j=m\tau}^{(m+1)\tau-2} \eta_{j}^{2}}_{T_{1}} \right]}_{T_{1}}$$

where the first term on the right hand side has matched the first term in Ineq. (3) in the original text. So we can only focus on the terms containing A (i.e.,  $T_1$ ).

Then we split the second term of  $T_1$  into two terms:

Term<sub>2</sub> in 
$$T_1 = A \sum_{j=m\tau}^{(m+1)\tau-2} \left(1 + \frac{p}{64\tau}\right)^{t-(m+1)\tau} \eta_j^2 + A \left(1 + \frac{p}{64\tau}\right)^{t-(m+1)\tau} \eta_{(m+1)\tau-1}^2$$

$$= A \sum_{j=m\tau}^{(m+1)\tau-2} \left(1 + \frac{p}{64\tau}\right)^{t-(m+1)\tau} \eta_j^2 + A \left(1 + \frac{p}{64\tau}\right)^{t-1-((m+1)\tau-1)} \eta_{(m+1)\tau-1}^2$$

where the second term of right hand side satisfies the form of  $A\left(1+\frac{p}{64\tau}\right)^{t-1-j}\eta_j^2$  with  $j=(m+1)\tau-1$ . So we can subsume it into the first term in  $T_1$ :

$$T_{1} = A \sum_{j=(m+1)\tau-1}^{t-1} \left(1 + \frac{p}{64\tau}\right)^{t-1-j} \eta_{j}^{2} + A \sum_{j=m\tau}^{(m+1)\tau-2} \left(1 + \frac{p}{64\tau}\right)^{t-(m+1)\tau} \eta_{j}^{2} + A \left(1 + \frac{p}{64\tau}\right)^{\tau} \frac{p}{64\tau} \sum_{j=m\tau}^{(m+1)\tau-2} \eta_{j}^{2}$$

where the first term on the right hand side has matched the forth term in Ineq. (3) in the original

text. Then we only need to prove that 
$$T_2 \leq A \sum_{j=m\tau}^{(m+1)\tau-2} \left(1 + \frac{p}{64\tau}\right)^{t-(m+1)\tau+1} \eta_j^2$$
.

$$T_{2} \leq A \sum_{j=m\tau}^{(m+1)\tau-2} \left(1 + \frac{p}{64\tau}\right)^{t-(m+1)\tau+1} \eta_{j}^{2}$$

$$\iff T_{2} \leq A \left(1 + \frac{p}{64\tau}\right)^{t-(m+1)\tau} \sum_{j=m\tau}^{(m+1)\tau-2} \eta_{j}^{2} + A \left(1 + \frac{p}{64\tau}\right)^{t-(m+1)\tau} \frac{p}{64\tau} \sum_{j=m\tau}^{(m+1)\tau-2} \eta_{j}^{2}$$

$$\iff A \left(1 + \frac{p}{64\tau}\right)^{\tau} \frac{p}{64\tau} \sum_{j=m\tau}^{(m+1)\tau-2} \eta_{j}^{2} \leq A \left(1 + \frac{p}{64\tau}\right)^{t-(m+1)\tau} \frac{p}{64\tau} \sum_{j=m\tau}^{(m+1)\tau-2} \eta_{j}^{2}$$

$$\iff \tau \leq t - (m+1)\tau$$

$$\iff t \geq (m+2)\tau$$

Note that we only have  $t \ge (m+1)\tau$  based on the context (Ineq. (16) in the original text holds for  $t \ge (m+1)\tau$ , see Page 15), while it requires  $t \ge (m+2)\tau$  here.

#### C.2 Discussion of Yang et al. (2021).

This subsection discusses the possible mistakes in the version https://arxiv.org/abs/2101.11203v3. The original text is on Page 13.

$$\begin{split} \frac{\eta_L^2}{m^2} \mathbb{E}_t \left[ \left\| \sum_{i=1}^m \sum_{k=0}^{K-1} \mathbf{g}_{t,k}^i \right\|^2 \right] \\ \stackrel{(a5)}{=} \frac{\eta_L^2}{m^2} \mathbb{E}_t \left[ \left\| \sum_{i=1}^m \sum_{k=0}^{K-1} \left( \mathbf{g}_{t,k}^i - \nabla F_i(\mathbf{x}_{t,k}^i) \right) \right\|^2 \right] + \frac{\eta_L^2}{m^2} \mathbb{E}_t \left[ \left\| \sum_{i=1}^m \sum_{k=0}^{K-1} \nabla F_i(\mathbf{x}_{t,k}^i) \right\|^2 \right] \\ \text{where } (a5) \text{ follows from the fact that } \mathbb{E} \left[ \|\mathbf{x}\|^2 \right] = \mathbb{E} \left[ \|\mathbf{x} - \mathbb{E}[\mathbf{x}]\|^2 \right] + \|\mathbb{E}[\mathbf{x}]\|^2. \end{split}$$

**Mistake.** According to the second case of Karimireddy et al. (2020)'s Lemma 4, we cannot use  $\mathbb{E}\left[\|\mathbf{x}\|^2\right] = \mathbb{E}\left[\|\mathbf{x} - \mathbb{E}[\mathbf{x}]\|^2\right] + \|\mathbb{E}[\mathbf{x}]\|^2$ , we need to use Jensen's inequality. Note that  $\nabla F_i(\mathbf{x}_{t,k}^i)$  is a random variable (not deterministic), it is a function of  $\mathbf{x}_{t,k}^i$ , and thus a random variable with respect to the local stochastic data samples  $\xi_{t,0}^i, \xi_{t,1}^i, \dots, \xi_{t,k-1}^i$ . One simple counterexample is given at the end of this subsection. This mistake will not affect the final bound.

Besides, we find that the claim in the contributions that "we show that the number of local updates K can be as large as T/m, which improves the  $T^{1/3}/m$  result previously shown in Karimireddy et al. (2020)", is mainly due to the choice of the local learning rate and the global learning rate (see Yang et al. (2021)'s Corollary 1), rather than their techniques in the proofs. Since their choice of learning rate is not standard in the FL literature (Karimireddy et al., 2020; Koloskova et al., 2020; Woodworth et al., 2020b), we do not discuss it in the main body.

The simple counterexample can be given.

Let  $\xi_1$  and  $\xi_2$  be two independent random variables, with  $\begin{cases} \Pr(\xi = 0) = \frac{1}{2} \\ \Pr(\xi = 1) = \frac{1}{2} \end{cases}$ . Then, we define

$$g_1 = \xi_1 \text{ and } f_1 = \mathbb{E}_{\xi_1}[g_1] = \mathbb{E}_{\xi_1}[\xi_1] = \frac{1}{2}$$

$$g_2=g_1+\xi_2=\xi_1+\xi_2 ext{ and } f_2=\mathbb{E}_{\xi_2}[g_2]=\mathbb{E}_{\xi_2}[\xi_1+\xi_2]=\xi_1+rac{1}{2}$$

It can be seen that  $g_1$ ,  $g_2$  correspond to  $\mathbf{g}_{t,k}^i$ , and  $f_1$ ,  $f_2$  correspond to  $\nabla F_i(\mathbf{x}_{t,k}^i)$ . Next, we see

$$\mathbb{E}_{\xi_{1},\xi_{2}} \|g_{1} + g_{2}\|^{2} \neq \mathbb{E}_{\xi_{1},\xi_{2}} \|f_{1} + f_{2}\|^{2} + \mathbb{E}_{\xi_{1},\xi_{2}} \|(g_{1} - f_{1}) + (g_{2} - f_{2})\|^{2}$$

Since  $g_1 + g_2 = \xi_1 + \xi_1 + \xi_2 = 2\xi_1 + \xi_2$ , we have

$$\mathbb{E}_{\xi_1,\xi_2} \|g_1 + g_2\|^2 = (2 \times 0 + 0)^2 \times \frac{1}{4} + (2 \times 0 + 1)^2 \times \frac{1}{4} + (2 \times 1 + 0)^2 \times \frac{1}{4} + (2 \times 1 + 1)^2 \times \frac{1}{4}$$

$$= 0 + \frac{1}{4} + \frac{4}{4} + \frac{9}{4}$$

$$= \frac{7}{2}$$

Since  $f_1 + f_2 = \frac{1}{2} + \xi_1 + \frac{1}{2} = \xi_1 + 1$ , we have

$$\mathbb{E}_{\xi_1,\xi_2} \|f_1 + f_2\|^2 = (0+1)^2 \times \frac{1}{2} + (1+1)^2 \times \frac{1}{2} = \frac{5}{2}$$

Since  $(g_1 - f_1) + (g_2 - f_2) = \xi_1 - \frac{1}{2} + \xi_2 - \frac{1}{2} = \xi_1 + \xi_2 - 1$ , we have

$$\mathbb{E}_{\xi_1,\xi_2} \| (g_1 - f_1) + (g_2 - f_2) \|^2 = (0 + 0 - 1)^2 \times \frac{1}{4} + (0 + 1 - 1)^2 \times \frac{1}{4} + (1 + 0 - 1)^2 \times \frac{1}{4} + (1 + 1 - 1)^2 \times \frac{1}{4} = \frac{1}{2}$$

Now, we see  $\mathbb{E}_{\xi_1,\xi_2} \left\| g_1 + g_2 \right\|^2 \neq \mathbb{E}_{\xi_1,\xi_2} \left\| f_1 + f_2 \right\|^2 + \mathbb{E}_{\xi_1,\xi_2} \left\| (g_1 - f_1) + (g_2 - f_2) \right\|^2$ .

#### C.3 Discussion of Cho et al. (2023)

This subsection discusses the possible mistakes in the version https://arxiv.org/abs/2302.03109v1. The original text is in Proof of Lemma D.1, Page 33.

Next, using Assumption 1, 
$$\sum_{l=0}^{\tau-1} \left\| \mathbb{E}_k \left[ \nabla F_m(\mathbf{w}_m^{(k,i-1,l)}) - \nabla F_m(\mathbf{w}^{(k,i-1)}) \right] \right\| \le L \sum_{l=0}^{\tau-1} \left\| \mathbb{E}_k \left[ \mathbf{w}_m^{(k,i-1,l)} - \mathbf{w}^{(k,i-1)} \right] \right\|$$
$$= L\eta \sum_{l=0}^{\tau-1} \left\| \mathbb{E}_k \left[ \sum_{l'=0}^{l-1} \nabla F_m(\mathbf{w}_m^{(k,i-1,l')}, \xi_m^{(k,i-1,l')}) \right] \right\|$$

**Mistake.** The inequality marked in red does not hold with L-smoothness (Assumption 1 defined in the original text).

Specifically, let  $x = \nabla F_m(\mathbf{w}) - \nabla F_m(\mathbf{w}')$  and  $y = L(\mathbf{w} - \mathbf{w}')$ . Then, the inequality marked in red is essentially to say that  $\|x\| \leq \|y\|$  (Assumption 1)  $\implies \|\mathbb{E}(x)\| \leq \|\mathbb{E}(y)\|$ . However,  $\|x\| \leq \|y\|$  doesn't necessarily imply  $\|\mathbb{E}(x)\| \leq \|\mathbb{E}(y)\|$ . One simple counterexample is that x is the constant  $\frac{1}{2}$  and y is  $\pm 1$  with equal chance.

The next possible mistake appears in Eq. (60), Proof of Lemma D.1, Page 34.

Third, we can bound the third term in the RHS of (57) as following: 
$$\widetilde{\eta}^2 \left\| \mathbb{E}_k \left[ \widetilde{\mathbf{r}}^{(k,r)} \right] \right\| = \widetilde{\eta}^2 \left\| \mathbb{E}_k \left[ \sum_{i=1}^{r-1} \left( \prod_{j=i+2}^r (\mathbf{I}_d - \widetilde{\eta} \overline{\mathbf{S}}^{(k,j)}) \right) \overline{\mathbf{S}}^{(k,i+1)} \sum_{j'=1}^i \widetilde{\mathbf{q}}^{(k,j')} \right] \right\|$$

$$\leq \widetilde{\eta}^2 \sum_{i=1}^{r-1} \left\| \mathbb{E}_k \left[ \prod_{j=i+2}^r (\mathbf{I}_d - \widetilde{\eta} \overline{\mathbf{S}}^{(k,j)}) \right] \right\| \left\| \mathbb{E}_k \left[ \overline{\mathbf{S}}^{(k,i+1)} \right] \right\| \left\| \mathbb{E}_k \left[ \sum_{j'=1}^i \widetilde{\mathbf{q}}^{(k,j')} \right] \right\|$$

$$\leq \frac{6\widetilde{\eta}^2 NL}{5} \sum_{i=1}^{r-1} \left\| \sum_{j'=1}^i \mathbb{E}_k \left[ \overline{\mathbf{d}}^{(k,j')} / \tau + \overline{\mathbf{q}}^{(k,j')} \right] \right\|$$

Mistake. The inequality marked in red does not hold.

Let  $x_i = \prod_{j=i+2}^r (\mathbf{I}_d - \widetilde{\eta} \overline{\mathbf{S}}^{(k,j)})$ ,  $y_i = \overline{\mathbf{S}}^{(k,i+1)}$  and  $z_i = \sum_{j'=1}^i \widetilde{\mathbf{q}}^{(k,j')}$ . Then the inequality marked in red is essentially to say that

$$\left\| \mathbb{E}\left[ \sum_{i=1}^{n} x_{i} y_{i} z_{i} \right] \right\| \leq \sum_{i=1}^{n} \left\| \mathbb{E}(x_{i}) \right\| \left\| \mathbb{E}(y_{i}) \right\| \left\| \mathbb{E}(z_{i}) \right\|.$$

However, this inequality holds for independent random variables  $x_i, y_i, z_i$ , yet not for any random variables  $x_i, y_i, z_i$ . One counterexample is that random variables  $x_i, y_i, z_i$ , where  $x_i = 1$ ,  $y_i = z_i$   $(y_i, z_i$  are not constants) satisfying  $\mathbb{E}(y_i) = 0$  for all i. In this case,  $\|\mathbb{E}\left[\sum_{i=1}^n x_i y_i z_i\right]\| = \|\sum_{i=1}^n \mathbb{E}[y_i^2]\| > 0 = \sum_{i=1}^n \|\mathbb{E}(x_i)\| \|\mathbb{E}(y_i)\| \|\mathbb{E}(z_i)\|$ .

Since  $\overline{\mathbf{S}}^{(k,i)}$  is defined associated with  $\mathbf{w}^{(k,i-1)} - \mathbf{w}^{(k,0)}$ , the first two multipliers are dependent. Thus, we say the inequality does not hold.

Note that Proof of Lemma D.3 uses the result of Eq. (60), which shows similar errors.

# D Notations and technical lemmas

#### **D.1** Notations

Table 5 summarizes the notations appearing in this paper.

Table 5: Summary of key notations.

Symbol	Description
R, r	number, index of training rounds
M, m	number, index of clients
K, k	number, index of local update steps
S	number of participating clients
$\pi$	$\{\pi_1, \pi_2, \dots, \pi_M\}$ is a permutation of $\{1, 2, \dots, M\}$
$\eta$	learning rate (or stepsize)
$ ilde{\eta}$	effective learning rate ( $\tilde{\eta} \coloneqq \eta MK$ in SFL and $\tilde{\eta} \coloneqq \eta K$ in PFL)
$\mu$	$\mu$ -strong convexity constant
L	L-smoothness constant (Asm. 1)
$\sigma$	upper bound on variance of stochastic gradients at each client (Asm. 2)
$eta,\zeta$	constants in Asm. 3a to bound heterogeneity everywhere
$\zeta_*$	constants in Asm. 3b to bound heterogeneity at the optima
$F/F_m$	global objective/local objective of client $m$
$\mathbf{x}^{(r)}$	global model parameters in the $r$ -th round
$\mathbf{x}_{m,k}^{(r)}$	local model parameters of the $m$ -th client after $k$ local steps in the $r$ -th round
$\mathbf{g}_{\pi_m,k}^{(r)}$	$\mathbf{g}_{\pi_m,k}^{(r)} \coloneqq \nabla f_{\pi_m}(\mathbf{x}_{m,k}^{(r)};\xi)$ denotes the stochastic gradients of $F_{\pi_m}$ regarding $\mathbf{x}_{m,k}^{(r)}$
$\overline{\operatorname{ExDir}(C,\alpha)}$	Extended Dirichlet strategy with parameters $C$ and $\alpha$ (see Sec. H.1)

### D.2 Basic identities and inequalities

These identities and inequalities are mostly from Zhou (2018); Khaled et al. (2020); Mishchenko et al. (2020); Karimireddy et al. (2020); Garrigos and Gower (2023).

For any random variable x, letting the variance can be decomposed as

$$\mathbb{E}\left[\left\|\mathbf{x} - \mathbb{E}\left[\mathbf{x}\right]\right\|^{2}\right] = \mathbb{E}\left[\left\|\mathbf{x}\right\|^{2}\right] - \left\|\mathbb{E}\left[\mathbf{x}\right]\right\|^{2} \tag{7}$$

In particular, its version for vectors with finite number of values gives

$$\frac{1}{n}\sum_{i=1}^{n}\|\boldsymbol{x}_{i}-\bar{\boldsymbol{x}}\|^{2} = \frac{1}{n}\sum_{i=1}^{n}\|\boldsymbol{x}_{i}\|^{2} - \left\|\frac{1}{n}\sum_{i=1}^{n}\boldsymbol{x}_{i}\right\|^{2}$$
(8)

where vectors  $x_1, \ldots, x_n \in \mathbb{R}^d$  are the values of x and their average is  $\bar{x} = \frac{1}{n} \sum_{i=1}^n x_i$ .

**Jensen's inequality.** For any convex function h and any vectors  $x_1, \ldots, x_n$  we have

$$h\left(\frac{1}{n}\sum_{i=1}^{n}\boldsymbol{x}_{i}\right) \leq \frac{1}{n}\sum_{i=1}^{n}h(\boldsymbol{x}_{i}). \tag{9}$$

As a special case with  $h(x) = ||x||^2$ , we obtain

$$\left\| \frac{1}{n} \sum_{i=1}^{n} x_i \right\|^2 \le \frac{1}{n} \sum_{i=1}^{n} \|x_i\|^2.$$
 (10)

Smoothness and general convexity, strong convexity. There are some useful inequalities with respect to L-smoothness (Assumption 1), convexity and  $\mu$ -strong convexity. Their proofs can be found in Zhou (2018); Garrigos and Gower (2023).

Bregman Divergence associated with function h and arbitrary x, y is denoted as

$$D_h(\boldsymbol{x}, \boldsymbol{y}) := h(\boldsymbol{x}) - h(\boldsymbol{y}) - \langle \nabla h(\boldsymbol{y}), \boldsymbol{x} - \boldsymbol{y} \rangle$$

When the function h is convex, the divergence is strictly non-negative. A more formal definition can be found in Orabona (2019). One corollary (Chen and Teboulle, 1993) called *three-point-identity* is,

$$D_h(\boldsymbol{z}, \boldsymbol{x}) + D_h(\boldsymbol{x}, \boldsymbol{y}) - D_h(\boldsymbol{z}, \boldsymbol{y}) = \langle \nabla h(\boldsymbol{y}) - \nabla h(\boldsymbol{x}), \boldsymbol{z} - \boldsymbol{x} \rangle$$

where x, y, z is three points in the domain.

Let h be L-smooth. With the definition of Bregman divergence, a consequence of L-smoothness is

$$D_h(\boldsymbol{x}, \boldsymbol{y}) = h(\boldsymbol{x}) - h(\boldsymbol{y}) - \langle \nabla h(\boldsymbol{y}), \boldsymbol{x} - \boldsymbol{y} \rangle \le \frac{L}{2} \|\boldsymbol{x} - \boldsymbol{y}\|^2$$
(11)

Further, If h is L-smooth and lower bounded by  $h_*$ , then

$$\left\|\nabla h(\boldsymbol{x})\right\|^{2} \le 2L\left(h(\boldsymbol{x}) - h_{*}\right). \tag{12}$$

If h is L-smooth and convex (The definition of convexity can be found in Boyd et al. (2004)), then

$$D_h(\boldsymbol{x}, \boldsymbol{y}) \ge \frac{1}{2L} \|\nabla h(\boldsymbol{x}) - \nabla h(\boldsymbol{y})\|^2.$$
(13)

The function  $h: \mathbb{R}^d \to \mathbb{R}$  is  $\underline{\mu}$ -strongly convex if and only if there exists a convex function  $g: \mathbb{R}^d \to \mathbb{R}$  such that  $h(x) = g(x) + \frac{\mu}{2} ||x||^2$ .

If h is  $\mu$ -strongly convex, it holds that

$$\frac{\mu}{2} \|\boldsymbol{x} - \boldsymbol{y}\|^2 \le D_h(\boldsymbol{x}, \boldsymbol{y}) \tag{14}$$

### D.3 Technical lemmas

**Lemma 1** (Karimireddy et al. (2020)). Let  $\{\xi_i\}_{i=1}^n$  be a sequence of random variables. And the random sequence  $\{\mathbf{x}_i\}_{i=1}^n$  satisfy that  $\mathbf{x}_i \in \mathbb{R}^d$  is a function of  $\xi_i, \xi_{i-1}, \dots, \xi_1$  for all i. Suppose that the conditional expectation is  $\mathbb{E}_{\xi_i} [\mathbf{x}_i | \xi_{i-1}, \dots \xi_1] = \mathbf{e}_i$  (i.e., the vectors  $\{\mathbf{x}_i - \mathbf{e}_i\}$  form a martingale difference sequence with respect to  $\{\xi_i\}$ ), and the variance is bounded by  $\mathbb{E}_{\xi_i} [\|\mathbf{x}_i - \mathbf{e}_i\|^2 | \xi_{i-1}, \dots \xi_1] \leq \sigma^2$ . Then it holds that

$$\mathbb{E}\left[\left\|\sum_{i=1}^{n}(\mathbf{x}_{i}-\mathbf{e}_{i})\right\|^{2}\right] = \sum_{i=1}^{n}\mathbb{E}\left[\left\|\mathbf{x}_{i}-\mathbf{e}_{i}\right\|^{2}\right] \leq n\sigma^{2}$$
(15)

*Proof.* This conclusion has appeared in Stich and Karimireddy (2019)'s Lemma 15, Karimireddy et al. (2020)'s Lemma 4 (separating mean and variance) and Wang et al. (2020)'s Lemma 2, which is useful for bounding the stochasticity.

$$\mathbb{E}\left[\left\|\sum_{i=1}^{n}(\mathbf{x}_{i}-\mathbf{e}_{i})\right\|^{2}\right] = \sum_{i=1}^{n}\mathbb{E}\left[\left\|\mathbf{x}_{i}-\mathbf{e}_{i}\right\|^{2}\right] + \sum_{i=1}^{n}\sum_{j\neq i}^{n}\mathbb{E}\left[\left(\mathbf{x}_{i}-\mathbf{e}_{i}\right)^{\top}(\mathbf{x}_{j}-\mathbf{e}_{j})\right]$$

Without loss of generality, we can assume that i < j. Then the cross terms in the preceding equation can be computed by the law of total expectation:

$$\mathbb{E}\left[(\mathbf{x}_i - \mathbf{e}_i)^\top (\mathbf{x}_j - \mathbf{e}_j)\right] = \mathbb{E}\left[\mathbb{E}\left[(\mathbf{x}_i - \mathbf{e}_i)^\top (\mathbf{x}_j - \mathbf{e}_j) | \xi_i, \dots, \xi_1\right]\right]$$
$$= \mathbb{E}\left[(\mathbf{x}_i - \mathbf{e}_i)^\top \underbrace{\mathbb{E}\left[(\mathbf{x}_j - \mathbf{e}_j) | \xi_i, \dots, \xi_1\right]}_{=\mathbf{0}}\right]$$
$$= 0$$

Here  $\mathbb{E}[(\mathbf{x}_j - \mathbf{e}_j) | \xi_i, \dots, \xi_1] = \mathbf{0}$  can be proved by mathematical induction and the law of total expectation. Then,

$$\mathbb{E}\left[\left\|\sum_{i=1}^{n}(\mathbf{x}_{i}-\mathbf{e}_{i})\right\|^{2}\right]=\sum_{i=1}^{n}\mathbb{E}\left[\left\|\mathbf{x}_{i}-\mathbf{e}_{i}\right\|^{2}\right]=\sum_{i=1}^{n}\mathbb{E}\left[\mathbb{E}\left[\left\|\mathbf{x}_{i}-\mathbf{e}_{i}\right\|^{2}\mid\xi_{i-1},\ldots,\xi_{1}\right]\right]\leq n\sigma^{2},$$

which is the claim of this lemma. Note that since  $\mathbb{E}_{\xi_i}\left[\mathbf{x}_i|\xi_{i-1},\dots\xi_1\right]=\mathbf{e}_i$ , the conditional expectation  $e_i$  is not deterministic but a function of  $\xi_{i-1}, \ldots, \xi_1$ .

Proof of  $\mathbb{E}[(\mathbf{x}_j - \mathbf{e}_j) \mid \xi_i, \dots, \xi_1] = \mathbf{0}$  for i < j by the condition  $\mathbb{E}_{\xi_i} [\mathbf{x}_i \mid \xi_{i-1}, \dots \xi_1] = \mathbf{e}_i \ \forall i$ . An equivalent statement of  $\mathbb{E}[(\mathbf{x}_j - \mathbf{e}_j) \mid \xi_i, \dots, \xi_1] = \mathbf{0}$  for i < j is  $\mathbb{E}[(\mathbf{x}_{i+h} - \mathbf{e}_{i+h}) \mid \xi_i, \dots, \xi_1] = \mathbf{0}$  for h > 1. Then, we prove it with mathematical induction.

When h=1,  $\mathbb{E}[(\mathbf{\hat{x}}_{i+h}-\mathbf{e}_{i+h})\mid \xi_i,\ldots,\xi_1]=\mathbf{0}$  holds trivially according to the condition. When h>1, assuming that  $\mathbb{E}[(\mathbf{x}_{i+h}-\mathbf{e}_{i+h})\mid \xi_i,\ldots,\xi_1]=\mathbf{0}$ , then

$$\mathbb{E}[(\mathbf{x}_{i+h+1} - \mathbf{e}_{i+h+1}) \mid \xi_i, \dots, \xi_1] = \mathbb{E}\left[\underbrace{\mathbb{E}_{\xi_{i+h+1}}\left[(\mathbf{x}_{i+h+1} - \mathbf{e}_{i+h+1}) \mid \xi_{i+h}, \dots, \xi_1\right]}_{=\mathbf{0}} \mid \xi_i, \dots, \xi_1\right]$$

where we use  $\mathbb{E}_{\xi_i} \left[ \mathbf{x}_i \mid \xi_{i-1}, \dots \xi_1 \right] = \mathbf{e}_i \ \forall i$ . Thus, we prove that  $\mathbb{E}[(\mathbf{x}_j - \mathbf{e}_j) \mid \xi_i, \dots, \xi_1] = \mathbf{0}$  for i < j. https://www.stat.cmu.edu/~cshalizi/sml/21/lectures/06/sidenotes-06.pdf will be helpful.

**Lemma 2** (Karimireddy et al. (2020)). The following holds for any L-smooth and  $\mu$ -strongly convex function h, and any x, y, z in the domain of h:

$$\langle \nabla h(\boldsymbol{x}), \boldsymbol{z} - \boldsymbol{y} \rangle \ge h(\boldsymbol{z}) - h(\boldsymbol{y}) + \frac{\mu}{4} \|\boldsymbol{y} - \boldsymbol{z}\|^2 - L \|\boldsymbol{z} - \boldsymbol{x}\|^2.$$
 (16)

*Proof.* Using the three-point-identity, we get

$$\langle \nabla h(\boldsymbol{x}), \boldsymbol{z} - \boldsymbol{y} \rangle = D_h(\boldsymbol{y}, \boldsymbol{x}) - D_h(\boldsymbol{z}, \boldsymbol{x}) + h(\boldsymbol{z}) - h(\boldsymbol{y})$$

Then, we get the following two inequalities using smoothness and strong convexity of h:

$$\left\langle 
abla h(oldsymbol{x}), oldsymbol{z} - oldsymbol{y} 
ight
angle \geq rac{\mu}{2} \left\| oldsymbol{y} - oldsymbol{x} 
ight\|^2 - rac{L}{2} \left\| oldsymbol{z} - oldsymbol{x} 
ight\|^2 + h(oldsymbol{z}) - h(oldsymbol{y})$$

Further, using Jensen's inequality (i.e.,  $\|\mathbf{y} - \mathbf{z}\|^2 \le 2(\|\mathbf{x} - \mathbf{z}\|^2 + \|\mathbf{y} - \mathbf{x}\|^2)$ ), we have

$$\frac{\mu}{2} \left\| \boldsymbol{y} - \boldsymbol{x} \right\|^2 \geq \frac{\mu}{4} \left\| \boldsymbol{y} - \boldsymbol{z} \right\|^2 - \frac{\mu}{2} \left\| \boldsymbol{x} - \boldsymbol{z} \right\|^2.$$

Combining all the inequalities together we have

$$\langle \nabla h(\boldsymbol{x}), \boldsymbol{z} - \boldsymbol{y} \rangle \ge h(\boldsymbol{z}) - h(\boldsymbol{y}) + \frac{\mu}{4} \|\boldsymbol{y} - \boldsymbol{z}\|^2 - \frac{L + \mu}{2} \|\boldsymbol{z} - \boldsymbol{x}\|^2$$

$$\ge h(\boldsymbol{z}) - h(\boldsymbol{y}) + \frac{\mu}{4} \|\boldsymbol{y} - \boldsymbol{z}\|^2 - L \|\boldsymbol{z} - \boldsymbol{x}\|^2 \qquad \qquad \triangleright \mu \le L$$

which is the claim of this lemma.

**Lemma 3** (Simple Random Sampling). Let  $x_1, x_2, \ldots, x_n$  be fixed units (e.g., vectors). The population mean and population variance are give as

$$\overline{x} \coloneqq \frac{1}{n} \sum_{i=1}^{n} x_i$$
  $\zeta^2 \coloneqq \frac{1}{n} \sum_{i=1}^{n} \|x_i - \overline{x}\|^2$ 

Draw  $s \in [n] = \{1, 2, \dots, n\}$  random units  $\mathbf{x}_{\pi_1}, \mathbf{x}_{\pi_2}, \dots \mathbf{x}_{\pi_s}$  randomly from the population. There are two possible ways of simple random sampling, well known as "sampling with replacement (SWR)" and "sampling without replacement (SWOR)". For these two ways, the expectation and variance of the sample mean  $\overline{\mathbf{x}}_{\pi} := \frac{1}{s} \sum_{p=1}^{s} \mathbf{x}_{\pi_p}$  satisfies

$$SWR : \mathbb{E}[\overline{\mathbf{x}}_{\pi}] = \overline{\mathbf{x}} \qquad \mathbb{E}\left[\|\overline{\mathbf{x}}_{\pi} - \overline{\mathbf{x}}\|^{2}\right] = \frac{\zeta^{2}}{s}$$
 (17)

SWOR: 
$$\mathbb{E}[\overline{\mathbf{x}}_{\pi}] = \overline{x}$$
  $\mathbb{E}\left[\|\overline{\mathbf{x}}_{\pi} - \overline{x}\|^{2}\right] = \frac{n-s}{s(n-1)}\zeta^{2}$  (18)

*Proof.* The proof of this lemma is mainly based on Mishchenko et al. (2020)'s Lemma 1 (A lemma for sampling without replacement) and Wang et al. (2020)'s Appendix G (Extension: Incorporating Client Sampling). Since the probability of each unit being selected equals  $\frac{1}{n}$  in each draw, we can get the expectation and variance of any random unit  $\mathbf{x}_{\pi_p}$  at the p-th draw:

$$\mathbb{E}\left[\mathbf{x}_{\pi_p}\right] = \sum_{i=1}^n \boldsymbol{x}_i \cdot \Pr(\mathbf{x}_{\pi_p} = \boldsymbol{x}_i) = \sum_{i=1}^n \boldsymbol{x}_i \cdot \frac{1}{n} = \overline{\boldsymbol{x}},$$

$$\operatorname{Var}(\mathbf{x}_{\pi_p}) = \mathbb{E}\left[\left\|\mathbf{x}_{\pi_p} - \overline{\boldsymbol{x}}\right\|^2\right] = \sum_{i=1}^n \left\|\boldsymbol{x}_i - \overline{\boldsymbol{x}}\right\|^2 \cdot \Pr(\mathbf{x}_{\pi_p} = \boldsymbol{x}_i) = \sum_{i=1}^n \left\|\boldsymbol{x}_i - \overline{\boldsymbol{x}}\right\|^2 \cdot \frac{1}{n} = \zeta^2,$$

where the preceding equations hold for both sampling ways. Thus, we can compute the expectations of the sample mean for both sampling ways as

$$\mathbb{E}\left[\overline{\mathbf{x}}_{\pi}\right] = \mathbb{E}\left[\frac{1}{s} \sum_{p=1}^{s} \mathbf{x}_{\pi_{p}}\right] = \frac{1}{s} \sum_{p=1}^{s} \mathbb{E}\left[\mathbf{x}_{\pi_{p}}\right] = \overline{\boldsymbol{x}},$$

which indicates that the sample means for both ways are unbiased estimators of the population mean. The variance of the sample mean can be decomposed as

$$\mathbb{E} \|\overline{\mathbf{x}}_{\pi} - \overline{\mathbf{x}}\|^2 = \mathbb{E} \left\| \frac{1}{s} \sum_{p=1}^{s} (\mathbf{x}_{\pi_p} - \overline{\mathbf{x}}) \right\|^2 = \frac{1}{s^2} \sum_{p=1}^{s} \operatorname{Var}(\mathbf{x}_{\pi_p}) + \frac{1}{s^2} \sum_{p=1}^{s} \sum_{q \neq p}^{s} \operatorname{Cov}(\mathbf{x}_{\pi_p}, \mathbf{x}_{\pi_q})$$

Next, we deal with these two ways separately:

- SWR: It holds that  $\operatorname{Cov}(\mathbf{x}_{\pi_p}, \mathbf{x}_{\pi_q}) = 0$ ,  $\forall p \neq q \text{ since } \mathbf{x}_{\pi_p}, \mathbf{x}_{\pi_q} \text{ are independent for SWR. Thus,}$  we can get  $\mathbb{E} \| \overline{\mathbf{x}}_{\pi} \overline{\mathbf{x}} \|^2 = \frac{1}{s^2} \sum_{p=1}^s \operatorname{Var}(\mathbf{x}_{\pi_p}) = \frac{\zeta^2}{s}$ .
- SWOR: For  $p \neq q$ , we have

$$\operatorname{Cov}(\mathbf{x}_{\pi_p}, \mathbf{x}_{\pi_q}) = \mathbb{E}\left[\left\langle \mathbf{x}_{\pi_p} - \overline{\boldsymbol{x}}, \mathbf{x}_{\pi_q} - \overline{\boldsymbol{x}}\right\rangle\right] = \sum_{i=1}^n \sum_{j=1}^n \left\langle \boldsymbol{x}_i - \overline{\boldsymbol{x}}, \boldsymbol{x}_j - \overline{\boldsymbol{x}}\right\rangle \cdot \Pr(\mathbf{x}_{\pi_p} = \boldsymbol{x}_i, \mathbf{x}_{\pi_q} = \boldsymbol{x}_j),$$

Since there are n(n-1) possible combinations of  $(\mathbf{x}_{\pi_p}, \mathbf{x}_{\pi_q})$  and each has the same probability, we get  $\Pr(\mathbf{x}_{\pi_p} = \mathbf{x}_i, \mathbf{x}_{\pi_q} = \mathbf{x}_j) = \frac{1}{n(n-1)}$ . As a consequence, we have

$$\operatorname{Cov}(\mathbf{x}_{\pi_{p}}, \mathbf{x}_{\pi_{q}}) = \frac{1}{n(n-1)} \sum_{i=1}^{n} \sum_{j \neq i}^{n} \left[ \langle \boldsymbol{x}_{i} - \overline{\boldsymbol{x}}, \boldsymbol{x}_{j} - \overline{\boldsymbol{x}} \rangle \right]$$

$$= \frac{1}{n(n-1)} \left\| \sum_{i=1}^{n} \left( \boldsymbol{x}_{i} - \overline{\boldsymbol{x}} \right) \right\|^{2} - \frac{1}{n(n-1)} \sum_{i=1}^{n} \|\boldsymbol{x}_{i} - \overline{\boldsymbol{x}}\|^{2}$$

$$= -\frac{\zeta^{2}}{n-1}$$
(19)

Thus we have  $\mathbb{E} \|\overline{\mathbf{x}}_{\pi} - \overline{\mathbf{x}}\|^2 = \frac{\zeta^2}{s} - \frac{s(s-1)}{s^2} \cdot \frac{\zeta^2}{n-1} = \frac{(n-s)}{s(n-1)} \zeta^2$ 

When n is infinite (or large enough), we get  $\frac{(\mathbb{E}\|\overline{\mathbf{x}}_{\pi}-\overline{\mathbf{x}}\|^2)_{\text{SWOR}}}{(\mathbb{E}\|\overline{\mathbf{x}}_{\pi}-\overline{\mathbf{x}}\|^2)_{\text{SWR}}} \approx 1 - \frac{s}{n}$ . This constant has appeared in Karimireddy et al. (2020)'s Lemma 7 (one round progress) and Woodworth et al. (2020b)'s Section 7 (Using a Subset of Machines in Each Round).

**Lemma 4.** Under the same conditions of Lemma 3, use the way "sampling without replacement" and let  $b_{m,k}(i) = \begin{cases} K-1, & i \leq m-1 \\ k-1, & i=m \end{cases}$ . Then for  $S \leq M$   $(M \geq 2)$ , it holds that

$$\sum_{m=1}^{S} \sum_{k=0}^{K-1} \mathbb{E} \left\| \sum_{i=1}^{m} \sum_{j=0}^{b_{m,k}(i)} (\mathbf{x}_{\pi_i} - \overline{x}) \right\|^2 \le \frac{1}{2} S^2 K^3 \zeta^2$$
 (20)

*Proof.* For clarity, we will use "Term $_n$ " to denote the n-th term on the right hand side in some equation in the following proofs.

Let us focus on the term in the following:

$$\mathbb{E} \left\| \sum_{i=1}^{m} \sum_{j=0}^{b_{m,k}(i)} (\mathbf{x}_{\pi_{i}} - \overline{\mathbf{x}}) \right\|^{2}$$

$$= \mathbb{E} \left\| K \sum_{i=1}^{m-1} (\mathbf{x}_{\pi_{i}} - \overline{\mathbf{x}}) + k (\mathbf{x}_{\pi_{m}} - \overline{\mathbf{x}}) \right\|^{2}$$

$$= K^{2} \mathbb{E} \left\| \sum_{i=1}^{m-1} (\mathbf{x}_{\pi_{i}} - \overline{\mathbf{x}}) \right\|^{2} + k^{2} \mathbb{E} \|\mathbf{x}_{\pi_{m}} - \overline{\mathbf{x}}\|^{2} + 2Kk \mathbb{E} \left[ \left\langle \sum_{i=1}^{m-1} (\mathbf{x}_{\pi_{i}} - \overline{\mathbf{x}}), (\mathbf{x}_{\pi_{m}} - \overline{\mathbf{x}}) \right\rangle \right].$$
(21)

We next bound the terms on the right hand side in Eq. (21) one by one:

Term<sub>1</sub> in (21) = 
$$\frac{(m-1)(M-(m-1))}{M-1}K^2\zeta^2$$
, (: Eq. (18))

Term<sub>2</sub> in (21) = 
$$k^2 \zeta^2$$
.

Term<sub>3</sub> in (21) = 
$$-\frac{2(m-1)}{M-1}Kk\zeta^2$$
, (: Eq. (19))

where we use Eq. (19) in the last equality, since  $i \in \{1, 2, ..., m-1\} \neq m$ . With these three preceding equations, we get

$$\mathbb{E}\left\|\sum_{i=1}^{m}\sum_{j=0}^{b_{m,k}(i)}(\mathbf{x}_{\pi_i}-\overline{\mathbf{x}})\right\|^2 = \frac{(m-1)(M-(m-1))}{M-1}K^2\zeta^2 + k^2\zeta^2 - \frac{2(m-1)}{M-1}Kk\zeta^2.$$

Then summing the preceding terms over m and k, we can get

$$\begin{split} &\sum_{m=1}^{S} \sum_{k=0}^{K-1} \mathbb{E} \left\| \sum_{i=1}^{m} \sum_{j=0}^{b_{m,k}(i)} (\mathbf{x}_{\pi_{i}} - \overline{\mathbf{x}}) \right\|^{2} \\ &= \frac{MK^{3}\zeta^{2}}{M-1} \sum_{m=1}^{S} (m-1) - \frac{K^{3}\zeta^{2}}{M-1} \sum_{m=1}^{S} (m-1)^{2} + S\zeta^{2} \sum_{k=0}^{K-1} k^{2} - \frac{2K\zeta^{2}}{M-1} \sum_{m=1}^{S} (m-1) \sum_{k=0}^{K-1} k \,. \end{split}$$

Then applying the facts  $\sum_{k=1}^{K-1} k = \frac{(K-1)K}{2}$  and  $\sum_{k=1}^{K-1} k^2 = \frac{(K-1)K(2K-1)}{6}$ , we can simplify the preceding equation as

$$\sum_{m=1}^{S} \sum_{k=0}^{K-1} \mathbb{E} \left\| \sum_{i=1}^{m} \sum_{j=0}^{b_{m,k}(i)} (\mathbf{x}_{\pi_i} - \overline{\mathbf{x}}) \right\|^2 \\
= \zeta^2 \left( \frac{1}{2} S K^2 (SK - 1) - \frac{1}{6} S K (K^2 - 1) - \frac{1}{M-1} (S - 1) S K^2 \left( \frac{1}{6} (2S - 1) K - \frac{1}{2} \right) \right) \\
\leq \frac{1}{2} S^2 K^3 \zeta^2,$$

which is the claim of this lemma.

Details of the last equality. For convenience, drop all the  $\zeta$ 's for a while and let

$$\mathbf{T} = \sum_{m=1}^{S} \sum_{k=0}^{K-1} \mathbb{E} \left\| \sum_{i=1}^{m} \sum_{j=0}^{b_{m,k}(i)} \left( \mathbf{x}_{\pi_i} - \overline{\boldsymbol{x}} \right) \right\|^2.$$

$$T = \frac{MK^{3}\zeta^{2}}{M-1} \sum_{m=1}^{S} (m-1) - \frac{K^{3}\zeta^{2}}{M-1} \sum_{m=1}^{S} (m-1)^{2} + S\zeta^{2} \sum_{k=0}^{K-1} k^{2} - \frac{2K\zeta^{2}}{M-1} \sum_{m=1}^{S} (m-1) \sum_{k=0}^{K-1} k^{2}$$

$$= \frac{MK^{3}}{M-1} \frac{(S-1)S}{2} - \frac{K^{3}}{M-1} \frac{(S-1)S(2S-1)}{6}$$

$$+ S\frac{(K-1)K(2K-1)}{6} - \frac{2K}{M-1} \frac{(S-1)S}{2} \frac{(K-1)K}{2}$$

Then separating the first term in to two terms, we have

$$T = \frac{(S-1)SK^3}{2} + \frac{K^3}{M-1} \frac{(S-1)S}{2} - \frac{K^3}{M-1} \frac{(S-1)S(2S-1)}{6} + S\frac{(K-1)K(2K-1)}{6} - \frac{2K}{M-1} \frac{(S-1)S}{2} \frac{(K-1)K}{2}.$$

Then collecting the terms containing  $\frac{1}{M-1}$  together, we have

$$\begin{split} \mathbf{T} &= \frac{(S-1)SK^3}{2} + S\frac{(K-1)K(2K-1)}{6} \\ &+ \frac{K^3}{M-1}\frac{(S-1)S}{2} - \frac{K^3}{M-1}\frac{(S-1)S(2S-1)}{6} - \frac{2K}{M-1}\frac{(S-1)S}{2}\frac{(K-1)K}{2} \,. \end{split}$$

For the first two terms, we have

$$\begin{split} \text{Term}_{1+2} &= \frac{S^2 K^3}{2} - SK \left( \frac{3K^2}{6} - \frac{(K-1)(2K-1)}{6} \right) \\ &= \frac{S^2 K^3}{2} - \frac{SK(K^2 + 3K - 1)}{6} \\ &= \frac{1}{2} SK^2 (SK - 1) - \frac{1}{6} SK(K^2 - 1) \,. \end{split}$$

For the remaining three terms, we have

$$\begin{split} \text{Term}_{3+4+5} &= \frac{K^2}{M-1} \left( \frac{(S-1)SK}{2} - \frac{(S-1)S(2S-1)K}{6} - \frac{(S-1)S(K-1)}{2} \right) \\ &= -\frac{K^2}{M-1} \left( \frac{(S-1)S(2S-1)K}{6} - \frac{(S-1)S}{2} \right) \\ &= -\frac{(S-1)SK^2}{2(M-1)} \left( \frac{1}{3} (2S-1)K - 1 \right) \,. \end{split}$$

Now, we get

$$T = \frac{1}{2}SK^{2}(SK - 1) - \frac{1}{6}SK(K^{2} - 1) - \frac{1}{2}\frac{(S - 1)S}{(M - 1)}K^{2}\left(\frac{1}{3}(2S - 1)K - 1\right).$$

# E Proofs of Theorem 1

In this section, we provide the proofs of Theorem 1 for the strongly convex, general convex and non-convex cases in E.1, E.2 and E.3, respectively.

In the following proofs, we consider the partial client participation setting. So we assume that  $\pi = \{\pi_1, \pi_2, \dots, \pi_M\}$  is a permutation of  $\{1, 2, \dots, M\}$  in a certain training round and only the first S selected clients  $\{\pi_1, \pi_2, \dots, \pi_S\}$  will participate in this round. Unless otherwise stated, we

use  $\mathbb{E}[\cdot]$  to represent the expectation with respect to both types of randomness (i.e., sampling data samples  $\xi$  and sampling clients  $\pi$ ).

For clarity, we will use "Term $_n$ " to denote the n-th term on the right hand side in some equation in the following proofs.

# E.1 Strongly convex case

#### **E.1.1** Finding the recursion

**Lemma 5.** Let Assumptions 1, 2, 3b hold and assume that all the local objectives are  $\mu$ -strongly convex. If the learning rate satisfies  $\eta \leq \frac{1}{6LSK}$ , then it holds that

$$\mathbb{E}\left[\|\mathbf{x}^{(r+1)} - \mathbf{x}^*\|^2\right] \le \left(1 - \frac{\mu S K \eta}{2}\right) \mathbb{E}\left[\|\mathbf{x}^{(r)} - \mathbf{x}^*\|^2\right] + 4SK\eta^2 \sigma^2 + 4S^2 K^2 \eta^2 \frac{M - S}{S(M - 1)} \zeta_*^2 - \frac{2}{3} SK\eta \mathbb{E}\left[D_F(\mathbf{x}^{(r)}, \mathbf{x}^*)\right] + \frac{8}{3} L\eta \sum_{m=1}^{S} \sum_{k=0}^{K-1} \mathbb{E}\left[\|\mathbf{x}_{m,k}^{(r)} - \mathbf{x}^{(r)}\|^2\right]$$
(22)

*Proof.* According to Algorithm 1, the overall updates of SFL after one complete training round (with S clients selected for training) are

$$\Delta \mathbf{x} = \mathbf{x}^{(r+1)} - \mathbf{x}^{(r)} = -\eta \sum_{m=1}^{S} \sum_{k=0}^{K-1} \mathbf{g}_{\pi_m,k}^{(r)} \quad \text{and} \quad \mathbb{E}\left[\Delta \mathbf{x}\right] = -\eta \sum_{m=1}^{S} \sum_{k=0}^{K-1} \mathbb{E}\left[\nabla F_{\pi_m}(\mathbf{x}_{m,k}^{(r)})\right] ,$$

where  $\mathbf{g}_{\pi_m,k}^{(r)} = \nabla f_{\pi_m}(\mathbf{x}_{m,k}^{(r)};\xi)$  is the stochastic gradient of  $F_{\pi_m}$  regarding  $\mathbf{x}_{m,k}^{(r)}$ .

In the following, we focus on a single training round, and hence we drop the superscripts r for a while. For example, use  $\mathbf{x}_{m,k}$  to replace  $\mathbf{x}_{m,k}^{(r)}$ . Specially, we would like to use  $\mathbf{x}$  to replace  $\mathbf{x}_{1,0}^{(r)}$ . Unless otherwise stated, the expectation is conditioned on  $\mathbf{x}^{(r)}$ .

We start from the following equation:

$$\mathbb{E} \|\mathbf{x} + \Delta \mathbf{x} - \mathbf{x}^*\|^2 = \|\mathbf{x} - \mathbf{x}^*\|^2 + 2\mathbb{E} \left[ \langle \mathbf{x} - \mathbf{x}^*, \Delta \mathbf{x} \rangle \right] + \mathbb{E} \|\Delta \mathbf{x}\|^2$$

By substituting the overall updates  $\Delta x$ , we get

$$2\mathbb{E} \left[ \langle \mathbf{x} - \mathbf{x}^*, \Delta \mathbf{x} \rangle \right]$$

$$= -2\eta \sum_{m=1}^{S} \sum_{k=0}^{K-1} \mathbb{E} \left[ \langle \nabla F_{\pi_m}(\mathbf{x}_{m,k}), \mathbf{x} - \mathbf{x}^* \rangle \right]$$

$$\leq -2\eta \sum_{m=1}^{S} \sum_{k=0}^{K-1} \mathbb{E} \left[ F_{\pi_m}(\mathbf{x}) - F_{\pi_m}(\mathbf{x}^*) + \frac{\mu}{4} \|\mathbf{x} - \mathbf{x}^*\|^2 - L \|\mathbf{x}_{m,k} - \mathbf{x}\|^2 \right]$$

$$\leq -2SK\eta D_F(\mathbf{x}, \mathbf{x}^*) - \frac{1}{2}\mu SK\eta \|\mathbf{x} - \mathbf{x}^*\|^2 + 2L\eta \sum_{m=1}^{S} \sum_{k=0}^{K-1} \mathbb{E} \|\mathbf{x}_{m,k} - \mathbf{x}\|^2 ,$$

where we apply Lemma 2 with  $x = x_{m,k}$ ,  $y = x^*$ , z = x and  $h = F_{\pi_m}$  for the first inequality;

$$\mathbb{E} \left\| \Delta \mathbf{x} \right\|^2$$

$$\leq 4\eta^{2} \mathbb{E} \left\| \sum_{m=1}^{S} \sum_{k=0}^{K-1} \left( \mathbf{g}_{\pi_{m},k} - \nabla F_{\pi_{m}}(\mathbf{x}_{m,k}) \right) \right\|^{2} + 4\eta^{2} \mathbb{E} \left\| \sum_{m=1}^{S} \sum_{k=0}^{K-1} \left( \nabla F_{\pi_{m}}(\mathbf{x}_{m,k}) - \nabla F_{\pi_{m}}(\mathbf{x}) \right) \right\|^{2} + 4\eta^{2} \mathbb{E} \left\| \sum_{m=1}^{S} \sum_{k=0}^{K-1} \left( \nabla F_{\pi_{m}}(\mathbf{x}) - \nabla F_{\pi_{m}}(\mathbf{x}^{*}) \right) \right\|^{2} + 4\eta^{2} \mathbb{E} \left\| \sum_{m=1}^{S} \sum_{k=0}^{K-1} \nabla F_{\pi_{m}}(\mathbf{x}^{*}) \right\|^{2}. \tag{23}$$

Next, let use bound the terms on the right hand side in Ineq. (23) one by one:

Term<sub>1</sub> in (23) = 
$$4\eta^2 \sum_{m=1}^{S} \sum_{k=0}^{K-1} \mathbb{E} \|\mathbf{g}_{\pi_m,k} - \nabla F_{\pi_m}(\mathbf{x}_{m,k})\|^2$$
 (: Lem. 1)  
 $\leq 4\eta^2 SK\sigma^2$ , (: Asm. 2)  
Term<sub>2</sub> in (23)  $\leq 4\eta^2 SK \sum_{m=1}^{S} \sum_{k=0}^{K-1} \mathbb{E} \|\nabla F_{\pi_m}(\mathbf{x}_{m,k}) - \nabla F_{\pi_m}(\mathbf{x})\|^2$   
 $\leq 4L^2\eta^2 SK \sum_{m=1}^{S} \sum_{k=0}^{K-1} \mathbb{E} \|\mathbf{x}_{m,k} - \mathbf{x}\|^2$ , (: Asm. 1)  
Term<sub>3</sub> in (23)  $\leq 4\eta^2 SK \sum_{m=1}^{S} \sum_{k=0}^{K-1} \mathbb{E} \|\nabla F_{\pi_m}(\mathbf{x}) - \nabla F_{\pi_m}(\mathbf{x}^*)\|^2$   
 $\leq 8L\eta^2 SK \sum_{m=1}^{S} \sum_{k=0}^{K-1} \mathbb{E} \left[D_{F_{\pi_m}}(\mathbf{x}, \mathbf{x}^*)\right]$  (: Asm. 1 and Ineq. 13)  
 $= 8L\eta^2 S^2 K^2 D_F(\mathbf{x}, \mathbf{x}^*)$ .  
Term<sub>4</sub> in (23)  $\leq 4\eta^2 S^2 K^2 \frac{M-S}{S(M-1)} \zeta_*^2$ , (: Lem. 3)

Here we see the data sample  $\xi_{m,k}$ , the stochastic gradient  $\mathbf{g}_{\pi_m,k}$ , the gradient  $\nabla F_{\pi_m}(\xi_{m,k})$  as  $\xi_i$ ,  $\mathbf{x}_i$ ,  $\mathbf{e}_i$  in Lemma 1 respectively and then apply the result of Lemma 1 for the first term on the right hand side in Ineq. (23). With the bounds for the terms on the right hand side in Ineq. (23), we have

$$\mathbb{E} \|\Delta \mathbf{x}\|^{2} \leq 4\eta^{2} S K \sigma^{2} + 4\eta^{2} S^{2} K^{2} \frac{M - S}{S(M - 1)} \zeta_{*}^{2} + 8L\eta^{2} S^{2} K^{2} D_{F}(\mathbf{x}, \mathbf{x}^{*}) + 4L^{2} \eta^{2} S K \sum_{m=1}^{S} \sum_{k=0}^{K-1} \mathbb{E} \left[ \|\mathbf{x}_{m,k} - \mathbf{x}\|^{2} \right].$$

Plugging back the bounds of  $2\mathbb{E}\left[\langle \mathbf{x}-\mathbf{x}^*, \Delta \mathbf{x} \rangle\right]$  and  $\mathbb{E}\left\|\Delta \mathbf{x}\right\|^2$  and using  $\eta \leq \frac{1}{6LSK}$  yielding

$$\mathbb{E} \|\mathbf{x} + \Delta \mathbf{x} - \mathbf{x}^*\|^2 \le \left(1 - \frac{\mu S K \eta}{2}\right) \|\mathbf{x} - \mathbf{x}^*\|^2 + 4SK\eta^2 \sigma^2 + 4S^2 K^2 \eta^2 \frac{M - S}{S(M - 1)} \zeta_*^2 - \frac{2}{3} S K \eta D_F(\mathbf{x}, \mathbf{x}^*) + \frac{8}{3} L \eta \sum_{m=1}^{S} \sum_{k=0}^{K-1} \mathbb{E} \left[ \|\mathbf{x}_{m,k} - \mathbf{x}\|^2 \right].$$

The claim follows after recovering the superscripts and taking unconditional expectations.

#### E.1.2 Bounding the client drift with Assumption 3b

Similar to the "client drift" in PFL (Karimireddy et al., 2020), we define the client drift in SFL:

$$E_r := \sum_{m=1}^{S} \sum_{k=0}^{K-1} \mathbb{E}\left[ \left\| \mathbf{x}_{m,k}^{(r)} - \mathbf{x}^{(r)} \right\|^2 \right]$$
 (24)

**Lemma 6.** Let Assumptions 1, 2, 3b hold and assume that all the local objectives are  $\mu$ -strongly convex. If the learning rate satisfies  $\eta \leq \frac{1}{6LSK}$ , then the client drift is bounded:

$$E_r \le \frac{9}{4} S^2 K^2 \eta^2 \sigma^2 + \frac{9}{4} S^2 K^3 \eta^2 \zeta_*^2 + 3L S^3 K^3 \eta^2 \mathbb{E} \left[ D_F(\mathbf{x}^{(r)}, \mathbf{x}^*) \right]$$
 (25)

*Proof.* According to Algorithm 1, the overall updates of SFL from  $\mathbf{x}^{(r)}$  to  $\mathbf{x}_{m,k}^{(r)}$  are

$$\mathbf{x}_{m,k}^{(r)} - \mathbf{x}^{(r)} = -\eta \sum_{i=1}^{m} \sum_{j=0}^{b_{m,k}(i)} \mathbf{g}_{\pi_{i},j}^{(r)} \quad \text{with} \quad b_{m,k}(i) \coloneqq \begin{cases} K-1, & i \leq m-1 \\ k-1, & i = m \end{cases}.$$

As done in Lemma 5, we focus on a single training round, and hence we drop the superscripts r for a while. Unless otherwise stated, the expectation is conditioned on  $\mathbf{x}^{(r)}$ .

Similar to what we have done for Ineq. (23), we can bound  $\mathbb{E} \|\mathbf{x}_{m,k} - \mathbf{x}\|^2$  with

$$\mathbb{E} \|\mathbf{x}_{m,k} - \mathbf{x}\|^{2} \\
\leq 4\eta^{2} \mathbb{E} \left\| \sum_{i=1}^{m} \sum_{j=0}^{b_{m,k}(i)} (\mathbf{g}_{\pi_{i},j} - \nabla F_{\pi_{i}}(\mathbf{x}_{i,j})) \right\|^{2} + 4\eta^{2} \mathbb{E} \left\| \sum_{i=1}^{m} \sum_{j=0}^{b_{m,k}(i)} (\nabla F_{\pi_{i}}(\mathbf{x}_{i,j}) - \nabla F_{\pi_{i}}(\mathbf{x})) \right\|^{2} \\
+ 4\eta^{2} \mathbb{E} \left\| \sum_{i=1}^{m} \sum_{j=0}^{b_{m,k}(i)} (\nabla F_{\pi_{i}}(\mathbf{x}) - \nabla F_{\pi_{i}}(\mathbf{x}^{*})) \right\|^{2} + 4\eta^{2} \mathbb{E} \left\| \sum_{i=1}^{m} \sum_{j=0}^{b_{m,k}(i)} \nabla F_{\pi_{i}}(\mathbf{x}^{*}) \right\|^{2}. \tag{26}$$

Similarly, we bound the terms on the right hand side in Ineq. (26):

Term<sub>1</sub> in (26) 
$$\leq 4\eta^2 \sum_{i=1}^{m} \sum_{j=0}^{b_{m,k}(i)} \mathbb{E} \|\mathbf{g}_{\pi_i,j} - \nabla F_{\pi_i}(\mathbf{x}_{i,j})\|^2 \leq 4\eta^2 \mathcal{B}_{m,k} \sigma^2$$
, (:: Lem. 1, Asm. 2)

Term<sub>2</sub> in (26)  $\leq 4\eta^2 \mathcal{B}_{m,k} \sum_{i=1}^{m} \sum_{j=0}^{b_{m,k}(i)} \mathbb{E} \|\nabla F_{\pi_i}(\mathbf{x}_{i,j}) - \nabla F_{\pi_i}(\mathbf{x})\|^2$ 

$$\leq 4L^2 \eta^2 \mathcal{B}_{m,k} \sum_{i=1}^{m} \sum_{j=0}^{b_{m,k}(i)} \mathbb{E} \|\mathbf{x}_{i,j} - \mathbf{x}\|, \qquad (:: Asm. 1)$$

Term<sub>3</sub> in (26)  $\leq 4\eta^2 \mathcal{B}_{m,k} \sum_{i=1}^{m} \sum_{j=0}^{b_{m,k}(i)} \mathbb{E} \|\nabla F_{\pi_i}(\mathbf{x}) - \nabla F_{\pi_i}(\mathbf{x}^*)\|^2$ 

$$\leq 8L\eta^{2}\mathcal{B}_{m,k}\sum_{i=1}^{m}\sum_{j=0}^{b_{m,k}(i)}\mathbb{E}\left[D_{F_{\pi_{i}}}(\mathbf{x},\mathbf{x}^{*})\right] \qquad (\because \text{Asm. 1 and Ineq. 13})$$

$$\leq 8L\eta^{2}\mathcal{B}_{m,k}^{2}D_{F}(\mathbf{x},\mathbf{x}^{*}), \qquad (\because \text{sampling})$$

where  $\mathcal{B}_{m,k} \coloneqq \sum_{i=1}^m \sum_{j=0}^{b_{m,k}(i)} 1 = (m-1)K + k$ . Then, plugging the bounds of  $\mathbb{E} \|\mathbf{x}_{m,k} - \mathbf{x}\|^2$  back into  $E_r$ , we can get

$$E_r \leq 4\eta^2 \sigma^2 \sum_{m=1}^{S} \sum_{k=0}^{K-1} \mathcal{B}_{m,k} + 4L^2 \eta^2 \sum_{m=1}^{S} \sum_{k=0}^{K-1} \mathcal{B}_{m,k} \sum_{i=1}^{m} \sum_{j=0}^{b_{m,k}(i)} \mathbb{E} \|\mathbf{x}_{i,j} - \mathbf{x}\|^2 + 8L\eta^2 \sum_{m=1}^{S} \sum_{k=0}^{K-1} \mathcal{B}_{m,k}^2 D_F(\mathbf{x}, \mathbf{x}^*) + 4\eta^2 \sum_{m=1}^{S} \sum_{k=0}^{K-1} T_{m,k}.$$

Noting that the last term can be bounded by Lemma 4 with  $\mathbf{x}_{\pi_i} = \nabla F_{\pi_i}(\mathbf{x}^*)$  and  $\overline{\mathbf{x}} = \nabla F(\mathbf{x}^*) = 0$  and using  $\sum_{m=1}^{S} \sum_{k=0}^{K-1} \mathcal{B}_{m,k} \leq \frac{1}{2} S^2 K^2$  and  $\sum_{m=1}^{S} \sum_{k=0}^{K-1} \mathcal{B}_{m,k}^2 \leq \frac{1}{3} S^3 K^3$ , we can simplify the preceding inequality as

$$E_r \le 2S^2K^2\eta^2\sigma^2 + 2L^2S^2K^2\eta^2E_r + \frac{8}{3}LS^3K^3\eta^2D_F(\mathbf{x}, \mathbf{x}^*) + 2S^2K^3\eta^2\zeta_*^2.$$

After rearranging the preceding inequality and using the condition  $\eta \leq \frac{1}{6LSK}$ , we get

$$E_r \leq \frac{9}{4} S^2 K^2 \eta^2 \sigma^2 + \frac{9}{4} S^2 K^3 \eta^2 \zeta_*^2 + 3L S^3 K^3 \eta^2 D_F(\mathbf{x}, \mathbf{x}^*) \,.$$

The claim follows after recovering the superscripts and taking unconditional expectations.

#### **E.1.3** Tuning the learning rate

Here we make a clear version of Karimireddy et al. (2020)'s Lemma 1 (linear convergence rate) based on Stich (2019b); Stich and Karimireddy (2019)'s works.

**Lemma 7** (Karimireddy et al. (2020)). We consider two non-negative sequences  $\{r_t\}_{t\geq 0}$ ,  $\{s_t\}_{t\geq 0}$ , which satisfies the relation

$$r_{t+1} \le (1 - a\gamma)r_t - b\gamma s_t + c\gamma^2,\tag{27}$$

for all  $t \ge 0$  and for parameters b > 0,  $a, c \ge 0$  and the learning rate  $\gamma$  with  $0 \le \gamma \le \frac{1}{d}$ , for a parameter d > a.

Then there exists a constant learning rate  $\gamma \leq \frac{1}{d}$  and the weights  $w_t = (1 - a\gamma)^{-(t+1)}$  and  $W_T := \sum_{t=0}^{T} w_t$  such that

$$\Psi_T := \frac{1}{W_T} \sum_{t=0}^T s_t w_t \le \frac{3ar_0}{b} (1 - a\gamma)^{T+1} + \frac{c\gamma}{b} \le \frac{3ar_0}{b} \exp\left(-a\gamma(T+1)\right) + \frac{c\gamma}{b}.$$

By choosing  $\gamma=\min\left\{\frac{1}{d},\frac{\ln(\max\{2,a^2r_0T/c\})}{aT}\right\}$ , for  $T\geq\frac{d}{2a}$ , we have

$$\Psi_T = \tilde{\mathcal{O}}\left(ar_0 \exp\left(-\frac{aT}{d}\right) + \frac{c}{aT}\right).$$

*Proof.* We start by rearranging (27) and multiplying both sides with  $w_t$ :

$$bs_t w_t \le \frac{w_t (1 - a\gamma) r_t}{\gamma} - \frac{w_t r_{t+1}}{\gamma} + c\gamma w_t = \frac{w_{t-1} r_t}{\gamma} - \frac{w_t r_{t+1}}{\gamma} + c\gamma w_t.$$

By summing from t = 0 to t = T, we obtain a telescoping sum:

$$b\sum_{t=0}^{T} s_t w_t \le \frac{1}{\gamma} \left( w_0 (1 - a\gamma) r_0 - w_T r_{T+1} \right) + c\gamma \sum_{t=0}^{T} w_t,$$

Dividing both sides by  $W_T \coloneqq \sum_{t=0}^T w_t$ , it follows that

$$\Psi_T := \frac{1}{W_T} \sum_{t=0}^T s_t w_t \le \frac{1}{b\gamma W_T} \left( w_0 (1 - a\gamma) r_0 - w_T r_{T+1} \right) + \frac{c\gamma}{b},\tag{28}$$

Note that the proof of Stich (2019b)'s Lemma 2 used  $W_T \ge w_T = (1 - a\gamma)^{-(T+1)}$  to estimate  $W_T$ . It is reasonable given that  $w_T$  is extremely larger than all the other terms  $w_t$  (t < T) when T is large. Yet Karimireddy et al. (2020) goes further, showing that  $W_T$  can be estimated more precisely:

$$W_T = \sum_{t=0}^{T} w_t = (1 - a\gamma)^{-(T+1)} \sum_{t=0}^{T} (1 - a\gamma)^t = (1 - a\gamma)^{-(T+1)} \left( \frac{1 - (1 - a\gamma)^{T+1}}{a\gamma} \right)$$

When  $(T+1) \geq \frac{1}{2a\gamma}$ ,  $(1-a\gamma)^{T+1} \leq \exp(-a\gamma(T+1)) \leq e^{-\frac{1}{2}} \leq \frac{2}{3}$ , so it follows that

$$W_T = (1 - a\gamma)^{-(T+1)} \left( \frac{1 - (1 - a\gamma)^{T+1}}{a\gamma} \right) \ge \frac{(1 - a\gamma)^{-(T+1)}}{3a\gamma}$$

With the estimates

- $W_T=(1-a\gamma)^{-(T+1)}\sum_{t=0}^T(1-a\gamma)^t\leq \frac{w_T}{a\gamma}$  (here we use  $a\gamma\leq \frac{a}{d}\leq 1$ ),
- and  $W_T \geq \frac{(1-a\gamma)^{-(T+1)}}{3a\gamma}$ ,

we can further simplify (28):

$$\Psi_T \le \frac{3ar_0}{b} (1 - a\gamma)^{T+1} + \frac{c\gamma}{b} \le \frac{3ar_0}{b} \exp\left(-a\gamma(T+1)\right) + \frac{c\gamma}{b},$$

which is the first result of this lemma. We use the additional constraint  $(T+1) \geq \frac{1}{2a\gamma}$  in this part.

For clarity, we consider a looser bound  $\Psi_T \leq \frac{3ar_0}{b} \exp\left(-a\gamma T\right) + \frac{c\gamma}{b}$  and a stricter constraint  $T \geq \frac{1}{2a\gamma}$  with respect to T. By choosing  $\gamma = \min\left\{\frac{1}{d}, \frac{\ln(\max\{2, a^2r_0T/c\})}{aT}\right\}$  (Here adding "2" in  $\ln(\max\{2, a^2r_0T/c\})$  is to keep  $\ln(\max\{2, a^2r_0T/c\}) > 0$ ), we can get the second result of this lemma. We can verify it with the following cases:

• If  $\frac{\ln(\max\{2, a^2r_0T/c\})}{aT} \le \frac{1}{d}$ , we choose  $\gamma = \frac{\ln(\max\{2, a^2r_0T/c\})}{aT} > \frac{1}{2aT}$  and get

$$\Psi_T \le \frac{3ar_0}{b} \exp\left(-\ln\left(\max\{2, a^2r_0T/c\}\right)\right) + \frac{c}{aT} \cdot \frac{1}{b} \ln\left(\max\{2, a^2r_0T/c\}\right)$$

When  $a^2 r_o T/c \le 2$ , it follows that

$$\begin{split} \Psi_T &\leq ar_0 \cdot \frac{3}{2b} + \frac{c}{aT} \cdot \frac{1}{b} \ln \left( \max\{2, a^2 r_0 T/c\} \right) \\ &\leq \frac{c}{aT} \cdot \frac{3}{b} + \frac{c}{aT} \cdot \frac{1}{b} \ln \left( \max\{2, a^2 r_0 T/c\} \right) \\ &= \tilde{\mathcal{O}} \left( \frac{c}{aT} \right) \end{split} \tag{$: ar_0 \leq \frac{2c}{aT} $)}$$

When  $a^2 r_o T/c > 2$ , it follows that

$$\Psi_T \le \frac{c}{aT} \cdot \frac{3}{b} + \frac{c}{aT} \cdot \frac{1}{b} \ln\left(\max\{2, a^2 r_0 T/c\}\right) = \tilde{\mathcal{O}}\left(\frac{c}{aT}\right)$$

where the constant b is omitted.

• If otherwise  $\frac{\ln(\max\{2,a^2r_0T/c\})}{aT} \geq \frac{1}{d}$ , then we choose  $\gamma = \frac{1}{d}$  and get

$$\Psi_T \le ar_0 \exp\left(-\frac{aT}{d}\right) \cdot \frac{3}{b} + \frac{c}{d} \cdot \frac{1}{b}$$

$$\le ar_0 \exp\left(-\frac{aT}{d}\right) \cdot \frac{3}{b} + \frac{c}{aT} \cdot \frac{1}{b} \ln(\max\{2, a^2r_0T/c\}) \quad (\because \frac{1}{d} \le \frac{\ln(\max\{2, a^2r_0T/c\})}{aT})$$

$$= \tilde{\mathcal{O}}\left(ar_0 \exp\left(-\frac{aT}{d}\right) + \frac{c}{aT}\right)$$

where the constant b is omitted. In this case, we need an additional constraint  $T \geq \frac{1}{2a\gamma} = \frac{d}{2a}$ .

Combining these two cases, we get

$$\Psi_T = \tilde{\mathcal{O}}\left(ar_0 \exp\left(-\frac{aT}{d}\right) + \frac{c}{aT}\right),\,$$

with an additional constraint  $T \geq \frac{d}{2a}$ . In other words, compared to Stich (2019b)'s Lemma 2, this lemma achieves a tighter bound with a larger number of training rounds. In addition, notably, only when choosing  $\gamma = \frac{1}{d}$ , the optimization term  $\mathcal{O}\left(ar_0\exp\left(-\frac{aT}{d}\right)\right)$  exists.

# E.1.4 Proof of strongly convex case of Theorem 1 and Corollary 1

*Proof of the strongly convex case of Theorem 1.* Using Lemmas 5, 6 and  $\eta \leq \frac{1}{6LSK}$ , we can simplify the recursion as,

$$\mathbb{E}\left[\|\mathbf{x}^{(r+1)} - \mathbf{x}^*\|^2\right] \le \left(1 - \frac{\mu S K \eta}{2}\right) \mathbb{E}\left[\|\mathbf{x}^{(r)} - \mathbf{x}^*\|^2\right] - \frac{1}{3} S K \eta \mathbb{E}\left[D_F(\mathbf{x}^{(r)}, \mathbf{x}^*)\right] + 4S K \eta^2 \sigma^2 + 4S^2 K^2 \eta^2 \frac{M - S}{S(M - 1)} \zeta_*^2 + 6LS^2 K^2 \eta^3 \sigma^2 + 6LS^2 K^3 \eta^3 \zeta_*^2.$$

Letting  $\tilde{\eta} = SK\eta$ , we have

$$\mathbb{E}\left[\|\mathbf{x}^{(r+1)} - \mathbf{x}^*\|^2\right] \le \left(1 - \frac{\mu\tilde{\eta}}{2}\right) \mathbb{E}\left[\|\mathbf{x}^{(r)} - \mathbf{x}^*\|^2\right] - \frac{\tilde{\eta}}{3} \mathbb{E}\left[D_F(\mathbf{x}^{(r)}, \mathbf{x}^*)\right] + \frac{4\tilde{\eta}^2\sigma^2}{SK} + \frac{4\tilde{\eta}^2(M-S)\zeta_*^2}{S(M-1)} + \frac{6L\tilde{\eta}^3\sigma^2}{SK} + \frac{6L\tilde{\eta}^3\zeta_*^2}{S}\right]. \tag{29}$$

Applying Lemma 7 with t=r (T=R),  $\gamma=\tilde{\eta},\ r_t=\mathbb{E}\left[\|\mathbf{x}^{(r)}-\mathbf{x}^*\|^2\right],\ a=\frac{\mu}{2},\ b=\frac{1}{3},\ s_t=\mathbb{E}\left[D_F(\mathbf{x}^{(r)},\mathbf{x}^*)\right],\ w_t=(1-\frac{\mu\tilde{\eta}}{2})^{-(r+1)},\ c_1=\frac{4\sigma^2}{SK}+\frac{4(M-S)\zeta_*^2}{S(M-1)},\ c_2=\frac{6L\sigma^2}{SK}+\frac{6L\zeta_*^2}{S}$  and  $\frac{1}{d}=\frac{1}{6L}$  ( $\tilde{\eta}=MK\eta\leq\frac{1}{6L}$ ), it follows that

$$\mathbb{E}\left[F(\bar{\mathbf{x}}^{(R)}) - F(\mathbf{x}^*)\right] \\
\leq \frac{9}{2}\mu \|\mathbf{x}^{(0)} - \mathbf{x}^*\|^2 \exp\left(-\frac{1}{2}\mu\tilde{\eta}R\right) + \frac{12\tilde{\eta}\sigma^2}{SK} + \frac{12\tilde{\eta}(M-S)\zeta_*^2}{S(M-1)} + \frac{18L\tilde{\eta}^2\sigma^2}{SK} + \frac{18L\tilde{\eta}^2\zeta_*^2}{S}, \quad (30)$$

where  $\bar{\mathbf{x}}^{(R)} = \frac{1}{W_R} \sum_{r=0}^R w_r \mathbf{x}^{(r)}$ . Note that there are no terms containing  $\gamma^3$  in Lemma 7. As the terms containing  $\gamma^3$  is not the determinant factor for the convergence rate, Lemma 7 can also be applied to this case (Koloskova et al., 2020). Thus, when  $\tilde{\eta} \asymp \min\left\{\frac{1}{L}, \frac{1}{\mu R}\right\}$  and  $R \ge 6\kappa$ ,  $\mathbb{E}\left[F(\bar{\mathbf{x}}^{(R)}) - F(\mathbf{x}^*)\right]$  is upper bounded by

$$\tilde{\mathcal{O}}\left(\mu D^{2} \exp\left(-\frac{\mu R}{12L}\right) + \frac{\sigma^{2}}{\mu SKR} + \frac{(M-S)\zeta_{*}^{2}}{\mu SR(M-1)} + \frac{L\sigma^{2}}{\mu^{2}SKR^{2}} + \frac{L\zeta_{*}^{2}}{\mu^{2}SR^{2}}\right), \quad (31)$$

where  $D := \|\mathbf{x}^{(0)} - \mathbf{x}^*\|$ . Ineqs. (30), (31) are the bounds with partial participation. When S = M, we get the claim of the strongly convex case of Theorem 1 and Corollary 1.

#### E.2 General convex case

#### **E.2.1** Tuning the learning rate

**Lemma 8** (Koloskova et al. (2020)). We consider two non-negative sequences  $\{r_t\}_{t\geq 0}$ ,  $\{s_t\}_{t\geq 0}$ , which satisfies the relation

$$r_{t+1} \le r_t - b\gamma s_t + c_1 \gamma^2 + c_2 \gamma^3,$$
 (32)

for all  $t \geq 0$  and for parameters b > 0,  $c_1, c_2 \geq 0$  and the learning rate  $\gamma$  with  $0 \leq \gamma \leq \frac{1}{d}$ .

Then there exists a constant learning rate  $\gamma \leq \frac{1}{d}$  and the weights  $w_t = 1$  and  $W_T := \sum_{t=0}^T w_t$  such that

$$\Psi_T := \frac{1}{W_T} \sum_{t=0}^{T} s_t w_t \le \frac{r_0}{b\gamma(T+1)} + \frac{c_1\gamma}{b} + \frac{c_2\gamma^2}{b}. \tag{33}$$

By choosing  $\gamma=\min\left\{\left(\frac{r_0}{c_1T}\right)^{\frac{1}{2}},\left(\frac{r_0}{c_2T}\right)^{\frac{1}{3}},\frac{1}{d}\right\}$ , we have

$$\Psi_T = \mathcal{O}\left(\frac{dr_0}{T} + \frac{c_1^{\frac{1}{2}}r_0^{\frac{1}{2}}}{T^{\frac{1}{2}}} + \frac{c_2^{\frac{1}{3}}r_0^{\frac{2}{3}}}{T^{\frac{2}{3}}}\right).$$

*Proof.* We start by rearranging Eq. (32) and multiplying both sides with  $w_t = 1$ :

$$bs_t \le \frac{r_t}{\gamma} - \frac{r_{t+1}}{\gamma} + c_1\gamma + c_2\gamma^2$$

By summing from t=0 to t=T, we obtain a telescoping sum:

$$b\sum_{t=0}^{T} s_t \le \frac{1}{\gamma}(r_0 - r_{T+1}) + c_1\gamma(T+1) + c_2\gamma^2(T+1)$$

Dividing both sides by  $W_T := \sum_{t=0}^T w_t = T+1$ , it follows that

$$\Psi_T := \frac{1}{W_T} \sum_{t=0}^{T} s_t w_t \le \frac{r_0}{b\gamma(T+1)} + \frac{c_1 \gamma}{b} + \frac{c_2 \gamma^2}{b}$$

which is the first result (33) of this lemma.

For clarity, we consider a looser bound  $\Psi_T := \frac{1}{W_T} \sum_{t=0}^T s_t w_t \leq \frac{r_0}{b\gamma T} + \frac{c_1\gamma}{b} + \frac{c_2\gamma^2}{b}$  with respect to T. Letting  $\frac{r_0}{b\gamma T} = \frac{c_1\gamma}{b}$  and  $\frac{r_0}{b\gamma T} = \frac{c_2\gamma^2}{b}$ , we can get two choices of  $\gamma$ ,  $\gamma = \left(\frac{r_0}{c_1T}\right)^{\frac{1}{2}}$  and  $\gamma = \left(\frac{r_0}{c_2T}\right)^{\frac{1}{3}}$ . Then by choosing  $\gamma = \min\left\{\left(\frac{r_0}{c_1T}\right)^{\frac{1}{2}}, \left(\frac{r_0}{c_2T}\right)^{\frac{1}{3}}, \frac{1}{d}\right\}$ , we can get the desired upper bound. We can verify it with the following cases:

$$\begin{split} \bullet \text{ If } \gamma &= \tfrac{1}{d} \text{, which implies } \gamma = \tfrac{1}{d} \leq \left( \tfrac{r_0}{c_1 T} \right)^{\frac{1}{2}} \text{ and } \gamma = \tfrac{1}{d} \leq \left( \tfrac{r_0}{c_2 T} \right)^{\frac{1}{3}} \text{, then} \\ \Psi_T &\leq \frac{dr_0}{bT} + \frac{c_1}{bd} + \frac{c_2}{bd^2} \leq \frac{dr_0}{bT} + \frac{c_1^{\frac{1}{2}} r_0^{\frac{1}{2}}}{bT^{\frac{1}{2}}} + \frac{c_2^{\frac{1}{3}} r_0^{\frac{2}{3}}}{bT^{\frac{2}{3}}} = \mathcal{O}\left( \frac{dr_0}{T} + \frac{c_1^{\frac{1}{2}} r_0^{\frac{1}{2}}}{T^{\frac{1}{2}}} + \frac{c_2^{\frac{1}{3}} r_0^{\frac{2}{3}}}{T^{\frac{2}{3}}} \right) \end{split}$$

$$\begin{split} \bullet \text{ If } \gamma &= \left(\frac{r_0}{c_1 T}\right)^{\frac{1}{2}} \text{, which implies } \gamma = \left(\frac{r_0}{c_1 T}\right)^{\frac{1}{2}} \leq \left(\frac{r_0}{c_2 T}\right)^{\frac{1}{3}} \text{ and } \gamma = \left(\frac{r_0}{c_1 T}\right)^{\frac{1}{2}} \leq \frac{1}{d} \text{, then} \\ \Psi_T &\leq \frac{2c_1^{\frac{1}{2}} r_0^{\frac{1}{2}}}{b T^{\frac{1}{2}}} + \frac{c_2}{b} \cdot \frac{r_0}{c_1 T} \leq \frac{2c_1^{\frac{1}{2}} r_0^{\frac{1}{2}}}{b T^{\frac{1}{2}}} + \frac{c_2^{\frac{1}{3}} r_0^{\frac{2}{3}}}{b T^{\frac{2}{3}}} = \mathcal{O}\left(\frac{c_1^{\frac{1}{2}} r_0^{\frac{1}{2}}}{T^{\frac{1}{2}}} + \frac{c_2^{\frac{1}{3}} r_0^{\frac{2}{3}}}{T^{\frac{2}{3}}}\right) \end{split}$$

$$\begin{split} \bullet \text{ If } \gamma &= \left(\frac{r_0}{c_2 T}\right)^{\frac{1}{3}} \text{, which implies that } \gamma = \left(\frac{r_0}{c_2 T}\right)^{\frac{1}{3}} \leq \left(\frac{r_0}{c_1 T}\right)^{\frac{1}{2}} \text{ and } \gamma = \left(\frac{r_0}{c_2 T}\right)^{\frac{1}{3}} \leq \frac{1}{d} \text{, then } \\ \Psi_T &\leq \frac{2c_2^{\frac{1}{3}} r_0^{\frac{2}{3}}}{b T^{\frac{2}{3}}} + \frac{c_1}{b} \left(\frac{r_0}{c_2 T}\right)^{\frac{1}{3}} \leq \frac{2c_2^{\frac{1}{3}} r_0^{\frac{2}{3}}}{b T^{\frac{2}{3}}} + \frac{c_1^{\frac{1}{2}} r_0^{\frac{1}{2}}}{b T^{\frac{1}{2}}} = \mathcal{O}\left(\frac{c_1^{\frac{1}{2}} r_0^{\frac{1}{2}}}{T^{\frac{1}{2}}} + \frac{c_2^{\frac{1}{3}} r_0^{\frac{2}{3}}}{T^{\frac{2}{3}}}\right) \end{split}$$

Combining these three cases, we get the second result of this lemma. Notably, only when choosing  $\gamma = \frac{1}{d}$ , the optimization term  $\mathcal{O}\left(\frac{dr_0}{T}\right)$  exists.

# E.2.2 Proof of general convex case of Theorem 1 and Corollary 1

Proof of the general convex case of Theorem 1. Letting  $\mu = 0$  in Ineq. (29), we get the recursion of the general convex case,

$$\mathbb{E}\left[\|\mathbf{x}^{(r+1)} - \mathbf{x}^*\|^2\right] \le \mathbb{E}\left[\|\mathbf{x}^{(r)} - \mathbf{x}^*\|^2\right] - \frac{\eta}{3}\mathbb{E}\left[D_F(\mathbf{x}^{(r)}, \mathbf{x}^*)\right] + \frac{4\tilde{\eta}^2\sigma^2}{SK} + \frac{4\tilde{\eta}^2(M-S)\zeta_*^2}{S(M-1)} + \frac{6L\tilde{\eta}^3\sigma^2}{SK} + \frac{6L\tilde{\eta}^3\zeta_*^2}{S}\right].$$

Applying Lemma 8 with t=r (T=R),  $\gamma=\tilde{\eta},\ r_t=\mathbb{E}\left[\|\mathbf{x}^{(r)}-\mathbf{x}^*\|^2\right],\ b=\frac{1}{3},\ s_t=\mathbb{E}\left[D_F(\mathbf{x}^{(r)},\mathbf{x}^*)\right],\ w_t=1,\ c_1=\frac{4\sigma^2}{SK}+\frac{4(M-S)\zeta_*^2}{S(M-1)},\ c_2=\frac{6L\sigma^2}{SK}+\frac{6L\zeta_*^2}{S}\ \text{and}\ \frac{1}{d}=\frac{1}{6L},\ \text{it follows that}$ 

$$\mathbb{E}\left[F(\bar{\mathbf{x}}^{(R)}) - F(\mathbf{x}^*)\right] \le \frac{3\|\mathbf{x}^{(0)} - \mathbf{x}^*\|^2}{\tilde{n}R} + \frac{12\tilde{\eta}\sigma^2}{SK} + \frac{12\tilde{\eta}(M-S)\zeta_*^2}{S(M-1)} + \frac{18L\tilde{\eta}^2\sigma^2}{SK} + \frac{18L\tilde{\eta}^2\zeta_*^2}{S},$$
(34)

where  $\bar{\mathbf{x}}^{(R)} = \frac{1}{W_R} \sum_{r=0}^R w_r \mathbf{x}^{(r)}$ . When  $\tilde{\eta} \approx \min\{\frac{1}{L}, \frac{D}{c_1^{1/2} R^{1/2}}, \frac{D^{2/3}}{c_2^{1/3} R^{2/3}}\}$ ,  $\mathbb{E}\left[F(\bar{\mathbf{x}}^{(R)}) - F(\mathbf{x}^*)\right]$  is bounded by

$$\mathcal{O}\left(\frac{\sigma D}{\sqrt{SKR}} + \sqrt{1 - \frac{S}{M}} \cdot \frac{\zeta_* D}{\sqrt{SR}} + \frac{\left(L\sigma^2 D^4\right)^{1/3}}{(SK)^{1/3} R^{2/3}} + \frac{\left(L\zeta_*^2 D^4\right)^{1/3}}{S^{1/3} R^{2/3}} + \frac{LD^2}{R}\right), \tag{35}$$

where  $D := \|\mathbf{x}^{(0)} - \mathbf{x}^*\|$ . Ineqs. (34), (35) are the bounds with partial participation. When S = M, we get the claim of the general convex case of Theorem 1 and Corollary 1.

#### E.3 Non-convex case

In this subsection, we provide the proof of Theorem 1 for the non-convex case.

#### E.3.1 Finding the recursion

**Lemma 9.** Let Assumptions 1, 2, 3b hold. If  $\eta \leq \frac{1}{6LSK(1+\beta^2/S)}$ , then

$$\mathbb{E}\left[F(\mathbf{x}^{(r+1)}) - F(\mathbf{x}^{(r)})\right] \le -\frac{1}{6}SK\eta\mathbb{E}\left[\|\nabla F(\mathbf{x}^{(r)})\|^2\right] + 2L\eta^2SK\sigma^2 + 2L\eta^2S^2K^2\frac{M-S}{S(M-1)}\zeta^2 + \frac{5}{6}L^2\eta\sum_{m=1}^{S}\sum_{k=0}^{K-1}\mathbb{E}\left[\|\mathbf{x}_{m,k}^{(r)} - \mathbf{x}^{(r)}\|^2\right].$$

*Proof.* In the following, we focus on a single training round, and hence we drop the superscripts r for a while. Unless otherwise stated, the expectation is conditioned on  $\mathbf{x}^{(r)}$ .

Since F is L-smooth, we start from the following equation:

$$\mathbb{E}\left[F(\mathbf{x} + \Delta \mathbf{x}) - F(\mathbf{x})\right] \le \mathbb{E}\left[\langle \nabla F(\mathbf{x}), \Delta \mathbf{x} \rangle\right] + \frac{L}{2} \mathbb{E}\left\|\Delta \mathbf{x}\right\|^{2}.$$

By substituting the overall updates  $\Delta x$ , we get

$$\mathbb{E}\left[\left\langle \nabla F(\mathbf{x}), \Delta \mathbf{x} \right\rangle\right]$$

$$= -\eta SK\mathbb{E}\left[\left\langle \nabla F(\mathbf{x}), \frac{1}{S} \sum_{m=1}^{S} \frac{1}{K} \sum_{k=0}^{K-1} \left(\nabla F_{\pi_{m}}(\mathbf{x}_{m,k}) - \nabla F_{\pi_{m}}(\mathbf{x}) + \nabla F_{\pi_{m}}(\mathbf{x})\right)\right\rangle\right]$$

$$= -\eta SK \|\nabla F(\mathbf{x})\|^{2} - \eta SK\mathbb{E}\left[\left\langle \nabla F(\mathbf{x}), \frac{1}{S} \sum_{m=1}^{S} \frac{1}{K} \sum_{k=0}^{K-1} \left(\nabla F_{\pi_{m}}(\mathbf{x}_{m,k}) - \nabla F_{\pi_{m}}(\mathbf{x})\right)\right\rangle\right]$$

$$\leq -\eta SK \|\nabla F(\mathbf{x})\|^{2} + \frac{1}{2}\eta SK \|\nabla F(\mathbf{x})\|^{2} + \frac{1}{2}\eta \sum_{m=1}^{S} \sum_{k=0}^{K-1} \mathbb{E} \|\nabla F_{\pi_{m}}(\mathbf{x}_{m,k}) - \nabla F_{\pi_{m}}(\mathbf{x})\|^{2}$$

$$= \frac{1}{2}\eta SK \|\nabla F(\mathbf{x})\|^{2} + \frac{1}{2}L^{2}\eta \sum_{m=1}^{S} \sum_{k=0}^{K-1} \mathbb{E} \|\mathbf{x}_{m,k} - \mathbf{x}\|^{2}, \qquad (\because Asm. 1)$$

where we use  $|\langle a, b \rangle| \leq \frac{1}{2}a^2 + \frac{1}{2}b^2$  for the first inequality;

$$\frac{1}{2}L\mathbb{E}\left\|\Delta\mathbf{x}\right\|^2$$

$$\leq 2L\eta^{2}\mathbb{E}\left\|\sum_{m=1}^{S}\sum_{k=0}^{K-1}\left(\mathbf{g}_{\pi_{m},k}-\nabla F_{\pi_{m}}(\mathbf{x}_{m,k})\right)\right\|^{2}+2L\eta^{2}\mathbb{E}\left\|\sum_{m=1}^{S}\sum_{k=0}^{K-1}\left(\nabla F_{\pi_{m}}(\mathbf{x}_{m,k})-\nabla F_{\pi_{m}}(\mathbf{x})\right)\right\|^{2} +2L\eta^{2}\mathbb{E}\left\|\sum_{m=1}^{S}\sum_{k=0}^{K-1}\left(\nabla F_{\pi_{m}}(\mathbf{x}_{m,k})-\nabla F_{\pi_{m}}(\mathbf{x})\right)\right\|^{2} +2L\eta^{2}\mathbb{E}\left\|\sum_{m=1}^{S}\sum_{k=0}^{K-1}\nabla F(\mathbf{x})\right\|^{2}.$$
(36)

Next, let use bound the terms on the right hand side in Ineq. (36) one by one:

Term<sub>1</sub> in (36) = 
$$2L\eta^2 \sum_{m=1}^{S} \sum_{k=0}^{K-1} \mathbb{E} \|\mathbf{g}_{\pi_m,k} - \nabla F_{\pi_m}(\mathbf{x}_{m,k})\|^2$$
 (: Lem. 1)   
  $< 2L\eta^2 SK\sigma^2$ , (: Asm. 2)

Term<sub>2</sub> in (36) 
$$\leq 2L\eta^2 SK \sum_{m=1}^{S} \sum_{k=0}^{K-1} \mathbb{E} \|\nabla F_{\pi_m}(\mathbf{x}_{m,k}) - \nabla F_{\pi_m}(\mathbf{x})\|^2$$
  
 $\leq 2L^3 \eta^2 SK \sum_{m=1}^{S} \sum_{k=0}^{K-1} \mathbb{E} \|\mathbf{x}_{m,k} - \mathbf{x}\|^2,$  (:: Asm. 1

$$\mathrm{Term}_3 + \mathrm{Term}_4 \text{ in } (\mathbf{36}) \leq 2L\eta^2 S^2 K^2 \tfrac{M-S}{S(M-1)} \zeta^2 + 2L\eta^2 S^2 K^2 (1 + \tfrac{M-S}{S(M-1)}) \left\| \nabla F(\mathbf{x}) \right\|^2 \,,$$

where we use Lemma 3 and Assumption 3a for the last inequality. Then, Plugging back the bounds of  $\mathbb{E}\left[\langle \nabla F(\mathbf{x}), \Delta \mathbf{x} \rangle\right]$  and  $\frac{1}{2}L\mathbb{E}\left\|\Delta \mathbf{x}\right\|^2$  and using  $\eta \leq \frac{1}{6LSK(1+\beta^2/S)}$ , we get

$$\mathbb{E}\left[F(\mathbf{x} + \Delta\mathbf{x}) - F(\mathbf{x})\right]$$

$$\leq -\frac{1}{6}SK\eta \|\nabla F(\mathbf{x})\|^{2} + 2L\eta^{2}SK\sigma^{2} + 2L\eta^{2}S^{2}K^{2}\frac{M-S}{S(M-1)}\zeta^{2} + \frac{5}{6}L^{2}\eta \sum_{m=1}^{S}\sum_{k=0}^{K-1} \mathbb{E}\|\mathbf{x}_{m,k} - \mathbf{x}\|^{2}.$$

The claim follows after recovering the superscripts and taking unconditional expectations.

## E.3.2 Bounding the client drift with Assumption 3a

Next, we use Assumption 3a to bound the client drift (defined in Eq. (24)).

**Lemma 10.** Let Assumptions 1, 2, 3a hold. If  $\eta \leq \frac{1}{6LSK(1+\beta^2/S)}$ , then

$$E_r \leq \frac{9}{4} S^2 K^2 \eta^2 \sigma^2 + \frac{9}{4} S^2 K^3 \eta^2 \zeta^2 + \frac{9}{4} (\beta^2 / S + 1) S^3 K^3 \eta^2 \mathbb{E} \left[ \|\nabla F(\mathbf{x}^{(r)})\|^2 \right].$$

*Proof.* According to Algorithm 1, the overall updates of SFL from  $\mathbf{x}^{(r)}$  to  $\mathbf{x}_{m,k}^{(r)}$  are

$$\mathbf{x}_{m,k}^{(r)} - \mathbf{x}^{(r)} = -\eta \sum_{i=1}^{m} \sum_{j=0}^{b_{m,k}(i)} \mathbf{g}_{\pi_{i},j}^{(r)} \quad \text{with} \quad b_{m,k}(i) \coloneqq \begin{cases} K-1, & i \leq m-1 \\ k-1, & i = m \end{cases}.$$

We focus on a single training round, and hence we drop the superscripts r for a while. Unless otherwise stated, the expectation is conditioned on  $\mathbf{x}^{(r)}$ .

Similarly, we can bound  $\mathbb{E}\left\|\mathbf{x}_{m,k}-\mathbf{x}\right\|^2$  with

$$\mathbb{E} \left\| \mathbf{x}_{m,k} - \mathbf{x} \right\|^{2}$$

$$\leq 4\eta^{2} \mathbb{E} \left\| \sum_{i=1}^{m} \sum_{j=0}^{b_{m,k}(i)} \left( \mathbf{g}_{\pi_{i},j} - \nabla F_{\pi_{i}}(\mathbf{x}_{i,j}) \right) \right\|^{2} + 4\eta^{2} \mathbb{E} \left\| \sum_{i=1}^{m} \sum_{j=0}^{b_{m,k}(i)} \left( \nabla F_{\pi_{i}}(\mathbf{x}_{i,j}) - \nabla F_{\pi_{i}}(\mathbf{x}) \right) \right\|^{2}$$

$$+ 4\eta^{2} \mathbb{E} \left\| \sum_{i=1}^{m} \sum_{j=0}^{b_{m,k}(i)} \left( \nabla F_{\pi_{i}}(\mathbf{x}) - \nabla F(\mathbf{x}) \right) \right\|^{2} + 4\eta^{2} \mathbb{E} \left\| \sum_{i=1}^{m} \sum_{j=0}^{b_{m,k}(i)} \nabla F(\mathbf{x}) \right\|^{2}. \tag{37}$$

Similarly, we bound the terms on the right hand side in Ineq. (37):

Term<sub>1</sub> in (37) 
$$\leq 4\eta^2 \sum_{i=1}^{m} \sum_{j=0}^{b_{m,k}(i)} \mathbb{E} \|\mathbf{g}_{\pi_i,j} - \nabla F_{\pi_i}(\mathbf{x}_{i,j})\|^2 \leq 4\eta^2 \mathcal{B}_{m,k} \sigma^2$$
, (:: Lem. 1, Asm. 2)

Term<sub>2</sub> in (37) 
$$\leq 4\eta^2 \mathcal{B}_{m,k} \sum_{i=1}^{m} \sum_{j=0}^{b_{m,k}(i)} \mathbb{E} \|\nabla F_{\pi_i}(\mathbf{x}_{i,j}) - \nabla F_{\pi_i}(\mathbf{x})\|^2$$

$$\leq 4L^{2}\eta^{2}\mathcal{B}_{m,k}\sum_{i=1}^{m}\sum_{j=0}^{b_{m,k}(i)}\mathbb{E}\|\mathbf{x}_{i,j} - \mathbf{x}\|, \qquad (\because \text{Asm. 1})$$

where  $\mathcal{B}_{m,k} \coloneqq \sum_{i=1}^m \sum_{j=0}^{b_{m,k}(i)} 1 = (m-1)K + k$ . Then, plugging the bounds of  $\mathbb{E} \|\mathbf{x}_{m,k} - \mathbf{x}\|^2$  back into  $E_r$ , we can get

$$E_r \le 4\eta^2 \sigma^2 \sum_{m=1}^{S} \sum_{k=0}^{K-1} \mathcal{B}_{m,k} + 4L^2 \eta^2 \sum_{m=1}^{S} \sum_{k=0}^{K-1} \mathcal{B}_{m,k} \sum_{i=1}^{m} \sum_{j=0}^{b_{m,k}(i)} \mathbb{E} \|\mathbf{x}_{i,j} - \mathbf{x}\|^2 + 4\eta^2 \sum_{m=1}^{S} \sum_{k=0}^{K-1} T_{m,k} + 4\eta^2 \sum_{m=1}^{S} \sum_{k=0}^{K-1} \mathcal{B}_{m,k}^2 \|\nabla F(\mathbf{x})\|^2.$$

Noting that the third term can be bounded by Lemma 4 with  $\mathbf{x}_{\pi_i} = \nabla F_{\pi_i}(\mathbf{x})$  and  $\overline{\mathbf{x}} = \nabla F(\mathbf{x})$  and using  $\sum_{m=1}^{S} \sum_{k=0}^{K-1} \mathcal{B}_{m,k} \leq \frac{1}{2} S^2 K^2$  and  $\sum_{m=1}^{S} \sum_{k=0}^{K-1} \mathcal{B}_{m,k}^2 \leq \frac{1}{3} S^3 K^3$ , we can simplify the preceding inequality as

$$E_r \leq 2S^2K^2\eta^2\sigma^2 + 2L^2S^2K^2\eta^2E_r + 2S^2K^3\eta^2\zeta^2 + 2(\beta^2/S + 1)S^3K^3\eta^2 \|\nabla F(\mathbf{x})\|^2$$

After rearranging the preceding inequality and using  $\eta \leq \frac{1}{6LSK(1+\beta^2/S)}$ , we get

$$E_r \le \frac{9}{4} S^2 K^2 \eta^2 \sigma^2 + \frac{9}{4} S^2 K^3 \eta^2 \zeta^2 + \frac{9}{4} (\beta^2 / S + 1) S^3 K^3 \eta^2 \|\nabla F(\mathbf{x})\|^2.$$

The claim follows after recovering the superscripts and taking unconditional expectations.

## E.3.3 Proof of non-convex case of Theorem 1 and Corollary 1

*Proof.* using Lemma 9, 10 and  $\eta \leq \frac{1}{6LSK(1+\beta^2/S)}$ , we can simplify the recursion:

$$\mathbb{E}\left[F(\mathbf{x}^{(r+1)}) - F(\mathbf{x}^{(r)})\right] \le -\frac{1}{10}SK\eta\mathbb{E}\left[\|\nabla F(\mathbf{x}^{(r)})\|^2\right] + 2L\eta^2SK\sigma^2 + 2L\eta^2S^2K^2\frac{M-S}{S(M-1)}\zeta^2 + \frac{15}{8}L^2\eta^3S^2K^2\sigma^2 + \frac{15}{8}L^2\eta^3S^2K^3\zeta^2.$$

Letting  $\tilde{\eta} := SK\eta$ , subtracting  $F^*$  from both sides and then rearranging the terms, we get

$$\mathbb{E}\left[F(\mathbf{x}^{(r+1)}) - F^*\right] \le \mathbb{E}\left[F(\mathbf{x}^{(r)}) - F^*\right] - \frac{\tilde{\eta}}{10}\mathbb{E}\left[\|\nabla F(\mathbf{x}^{(r)})\|^2\right] + \frac{2L\tilde{\eta}^2\sigma^2}{SK} + 2L\tilde{\eta}^2 \frac{M - S}{S(M - 1)}\zeta^2 + \frac{15}{8}\frac{L^2\tilde{\eta}^3\sigma^2}{SK} + \frac{15}{8}\frac{L^2\tilde{\eta}^3\zeta^2}{S}.$$

Then applying Lemma 8 with t=r (T=R),  $\gamma=\tilde{\eta}, r_t=\mathbb{E}\left[F(\mathbf{x}^{(r)})-F^*\right], b=\frac{1}{10}, s_t=\mathbb{E}\left[\|\nabla F(\mathbf{x}^{(r)})\|^2\right], w_t=1, c_1=\frac{2L\sigma^2}{SK}+2L\frac{M-S}{S(M-1)}\zeta^2, c_2=\frac{15}{8}\frac{L^2\sigma^2}{SK}+\frac{15}{8}\frac{L^2\zeta^2}{S} \text{ and } \frac{1}{d}=\frac{1}{6L(1+\beta^2/S)}(\tilde{\eta}=SK\eta\leq\frac{1}{6L(1+\beta^2/S)}), \text{ we have}$ 

$$\min_{0 \le r \le R} \mathbb{E} \left[ \|\nabla F(\mathbf{x}^{(r)})\|^{2} \right] 
\le \frac{10 \left( F(\mathbf{x}^{0}) - F^{*} \right)}{\tilde{\eta}R} + \frac{20L\tilde{\eta}\sigma^{2}}{SK} + \frac{20L\tilde{\eta}\zeta^{2}(M-S)}{S(M-1)} + \frac{75L^{2}\tilde{\eta}^{2}\sigma^{2}}{4SK} + \frac{75L^{2}\tilde{\eta}^{2}\zeta^{2}}{4S} .$$
(38)

When  $\tilde{\eta} \asymp \min\{\frac{1}{L(1+\beta^2/S)}, \frac{A^{1/2}}{c_1^{1/2}R^{1/2}}, \frac{A^{1/3}}{c_2^{1/3}R^{2/3}}\}, \min_{0 \le r \le R} \mathbb{E}\left[\|\nabla F(\mathbf{x}^{(r)})\|^2\right]$  is bounded by

$$\mathcal{O}\left(\frac{\left(L\sigma^{2}A\right)^{1/2}}{\sqrt{SKR}} + \sqrt{1 - \frac{S}{M}} \cdot \frac{\left(L\zeta^{2}A\right)^{1/2}}{\sqrt{SR}} + \frac{\left(L^{2}\sigma^{2}A^{2}\right)^{1/3}}{(SK)^{1/3}R^{2/3}} + \frac{\left(L^{2}\zeta^{2}A^{2}\right)^{1/3}}{S^{1/3}R^{2/3}} + \frac{LA(1 + \beta^{2}/S)}{R}\right)$$
(39)

where  $A := F(\mathbf{x}^0) - F^*$ . Ineqs. (38), (39) are the bounds with partial participation. When S = M, we get the claim of the non-convex case of Theorem 1 and Corollary 1.

#### F Proofs of Theorem 2

Here we slightly improve the convergence guarantee for the strongly convex case by combining the works of Karimireddy et al. (2020); Koloskova et al. (2020). Moreover, we reproduce the guarantees for the general convex and non-convex cases based on Karimireddy et al. (2020) for completeness. The results are given in Theorem 2. We provide the proof of Theorem 2 for the strongly convex, general convex and non-convex cases in Sections F.1, F.2 and F.3, respectively.

In the following proof, we consider the partial client participation setting, specifically, selecting partial clients without replacement. So we assume that  $\pi = \{\pi_1, \pi_2, \dots, \pi_M\}$  is a permutation of  $\{1, 2, \dots, M\}$  in a certain training round and only the first S selected clients  $\{\pi_1, \pi_2, \dots, \pi_S\}$  will participate in this round. Unless otherwise stated, we use  $\mathbb{E}[\cdot]$  to represent the expectation with respect to both types of randomness (i.e., sampling data samples  $\xi$  and sampling clients  $\pi$ ).

**Theorem 2.** Let all the local objectives be L-smooth (Assumption 1). For SFL (Algorithm 1), there exist a constant effective learning rate  $\tilde{\eta} := \eta K$  and weights  $\{w_r\}_{r \geq 0}$ , such that the weighted average of the global parameters  $\bar{\mathbf{x}}^{(R)} := \frac{\sum_{r=0}^R w_r \mathbf{x}^{(r)}}{\sum_{r=0}^R w_r}$  satisfies the following upper bounds:

**Strongly convex**: Under Assumptions 2, 3b, there exist  $\tilde{\eta} \leq \frac{1}{6L}$  and  $w_r = (1 - \frac{\mu \tilde{\eta}}{2})^{-(r+1)}$ , such that for  $R \geq 6\kappa$ ,

$$\mathbb{E}\left[F(\bar{\mathbf{x}}^{(R)}) - F(\mathbf{x}^*)\right] \le \frac{9}{2}\mu D^2 \exp\left(-\frac{\mu\tilde{\eta}R}{2}\right) + \frac{12\tilde{\eta}\sigma^2}{MK} + \frac{18L\tilde{\eta}^2\sigma^2}{K} + 12L\tilde{\eta}^2\zeta_*^2.$$

**General convex**: Under Assumptions 2, 3b, there exist  $\tilde{\eta} \leq \frac{1}{6L}$  and  $w_r = 1$ , such that

$$\mathbb{E}\left[F(\bar{\mathbf{x}}^{(R)}) - F(\mathbf{x}^*)\right] \leq \frac{3D^2}{\tilde{\eta}R} + \frac{12\tilde{\eta}\sigma^2}{MK} + \frac{18L\tilde{\eta}^2\sigma^2}{K} + 12L\tilde{\eta}^2\zeta_*^2 \,.$$

**Non-convex**: Under Assumptions 2, 3a, there exist  $\tilde{\eta} \leq \frac{1}{6L(1+\beta^2)}$  and  $w_r = 1$ , such that

$$\min_{0 \leq r \leq R} \mathbb{E}\left[\|\nabla F(\mathbf{x}^{(r)})\|^2\right] \leq \frac{8A}{\tilde{\eta}R} + \frac{16L\tilde{\eta}\sigma^2}{MK} + \frac{15L^2\tilde{\eta}^2\sigma^2}{K} + 10L^2\tilde{\eta}^2\zeta^2 \,.$$

Here  $D := ||x^{(0)} - x^*||$  for the convex cases and  $A := F(\mathbf{x}^{(0)}) - F^*$  for the non-convex case.

**Corollary 2.** By choosing a appropriate learning rate (see the proofs of Theorem 1 in Appendices E.1, E.2, E.3) for the results of Theorem 1, we can obtain the upper bounds of SFL:

**Strongly convex**: When choosing  $\tilde{\eta} = \eta K \asymp \min\{\frac{1}{L}, \frac{1}{\mu R}\}$  for Theorem 2, then for  $R \gtrsim \kappa$ 

$$\mathbb{E}\left[F(\bar{\mathbf{x}}^{(R)}) - F(\mathbf{x}^*)\right] = \tilde{\mathcal{O}}\left(\frac{\sigma^2}{\mu M K R} + \frac{L\sigma^2}{\mu^2 K R^2} + \frac{L\zeta_*^2}{\mu^2 R^2} + \mu D^2 \exp\left(\frac{-\mu R}{L}\right)\right).$$

**General convex**: When choosing  $\tilde{\eta} = \eta K \asymp \min\{\frac{1}{L}, \frac{D}{c_1^{1/2}R^{1/2}}, \frac{D^{2/3}}{c_2^{1/3}R^{2/3}}\}$  with  $c_1 \asymp \frac{\sigma^2}{MK}$  and  $c_2 \asymp \frac{L\sigma^2}{K} + L\zeta_*^2$  for Theorem 2, then

$$F(\bar{\mathbf{x}}^R) - F(\mathbf{x}^*) = \mathcal{O}\left(\frac{\sigma D}{\sqrt{MKR}} + \frac{\left(L\sigma^2 D^4\right)^{1/3}}{K^{1/3}R^{2/3}} + \frac{\left(L\zeta_*^2 D^4\right)^{1/3}}{R^{2/3}} + \frac{LD^2}{R}\right).$$

**Non-convex**: When choosing  $\tilde{\eta} = \eta K \times \min\{\frac{1}{L(1+\beta^2)}, \frac{A^{1/2}}{c_1^{1/2}R^{1/2}}, \frac{A^{1/3}}{c_2^{1/3}R^{2/3}}\}$  with  $c_1 \times \frac{L\sigma^2}{MK}$  and  $c_2 \times \frac{L^2\sigma^2}{K} + L^2\zeta^2$  for Theorem 2, then

$$\min_{0 \leq r \leq R} \mathbb{E}\left[\|\nabla F(\mathbf{x}^{(r)})\|^2\right] = \mathcal{O}\left(\frac{\left(L\sigma^2A\right)^{1/2}}{\sqrt{MKR}} + \frac{\left(L^2\sigma^2A^2\right)^{1/3}}{K^{1/3}R^{2/3}} + \frac{\left(L^2\zeta^2A^2\right)^{1/3}}{R^{2/3}} + \frac{L(\beta^2+1)A}{R}\right)$$

Here  $\mathcal{O}$  hides absolute constants,  $\tilde{\mathcal{O}}$  hides absolute constants and polylogarithmic factors,  $D \coloneqq \|x^{(0)} - x^*\|$  for the convex cases and  $A \coloneqq F(\mathbf{x}^{(0)}) - F^*$  for the non-convex case.

#### F.1 Strongly convex case

## F.1.1 Find the per-round recursion

**Lemma 11.** Let Assumptions 1, 2, 3b hold and assume that all the local objectives are  $\mu$ -strongly convex. If the learning rate satisfies  $\eta \leq \frac{1}{6LK}$ , then it holds that

$$\mathbb{E}\left[\left\|\mathbf{x}^{(r+1)} - \mathbf{x}^*\right\|^2\right] \le \left(1 - \frac{\mu K \eta}{2}\right) \mathbb{E}\left[\left\|\mathbf{x}^{(r)} - \mathbf{x}^*\right\|^2\right] + \frac{4K\eta^2 \sigma^2}{S} + 4K^2 \eta^2 \frac{M - S}{S(M - 1)} \zeta_*^2$$
$$- \frac{2}{3} K \eta \mathbb{E}\left[D_F(\mathbf{x}^{(r)}, \mathbf{x}^*)\right] + \frac{8}{3} L \eta \frac{1}{M} \sum_{m=1}^{M} \sum_{k=0}^{K-1} \mathbb{E}\left[\left\|\mathbf{x}_{m,k}^{(r)} - \mathbf{x}^{(r)}\right\|^2\right]$$
(40)

*Proof.* According to Algorithm 2, the overall model updates of PFL after one complete training round (with S clients selected for training) is

$$\Delta \mathbf{x} = \mathbf{x}^{(r+1)} - \mathbf{x}^{(r)} = -\frac{\eta}{S} \sum_{m=1}^{S} \sum_{k=0}^{K-1} \mathbf{g}_{\pi_m,k}^{(r)} ,$$

where  $\mathbf{g}_{\pi_m,k}^{(r)} = \nabla f_{\pi_m}(\mathbf{x}_{m,k}^{(r)};\xi)$  is the stochastic gradient of  $F_{\pi_m}$  regarding the vector  $\mathbf{x}_{m,k}^{(r)}$ . Thus,

$$\mathbb{E}\left[\Delta\mathbf{x}\right] = -\frac{\eta}{S} \sum_{m=1}^{S} \sum_{k=0}^{K-1} \mathbb{E}\left[\nabla F_{\pi_m}(\mathbf{x}_{m,k})\right]$$

In the following, we focus on a single training round, and hence we drop the superscripts r for a while, e.g., writing  $\mathbf{x}_{m,k}$  to replace  $\mathbf{x}_{m,k}^{(r)}$ . Specially, we would like to use  $\mathbf{x}$  to replace  $\mathbf{x}_{1,0}^{(r)}$ . Unless otherwise stated, the expectation is conditioned on  $\mathbf{x}^{(r)}$ .

We start from the following equation:

$$\mathbb{E} \|\mathbf{x} + \Delta \mathbf{x} - \mathbf{x}^*\|^2 = \|\mathbf{x} - \mathbf{x}^*\|^2 + 2\mathbb{E} \left[ \langle \mathbf{x} - \mathbf{x}^*, \Delta \mathbf{x} \rangle \right] + \mathbb{E} \|\Delta \mathbf{x}\|^2.$$

Substituting the overall updates, we have

$$2\mathbb{E}\left[\left\langle\mathbf{x}-\mathbf{x}^{*},\Delta\mathbf{x}\right\rangle\right] = -\frac{2\eta}{S}\sum_{m=1}^{S}\sum_{k=0}^{K-1}\mathbb{E}\left[\left\langle\nabla F_{\pi_{m}}(\mathbf{x}_{m,k}),\mathbf{x}-\mathbf{x}^{*}\right\rangle\right]$$

$$= -\frac{2\eta}{M}\sum_{m=1}^{M}\sum_{k=0}^{K-1}\mathbb{E}\left[\left\langle\nabla F_{m}(\mathbf{x}_{m,k}),\mathbf{x}-\mathbf{x}^{*}\right\rangle\right] \qquad (\because \text{ sampling})$$

$$\leq -\frac{2\eta}{M}\sum_{m=1}^{M}\sum_{k=0}^{K-1}\mathbb{E}\left[F_{m}(\mathbf{x})-F_{m}(\mathbf{x}^{*})+\frac{\mu}{4}\left\|\mathbf{x}-\mathbf{x}^{*}\right\|^{2}-L\left\|\mathbf{x}_{m,k}-\mathbf{x}\right\|^{2}\right]$$

$$\leq -2\eta KD_{F}(\mathbf{x},\mathbf{x}^{*})-\frac{1}{2}\mu\eta K\left\|\mathbf{x}-\mathbf{x}^{*}\right\|^{2}+\frac{2L\eta}{M}\sum_{k=0}^{M}\sum_{k=0}^{K-1}\mathbb{E}\left\|\mathbf{x}_{m,k}-\mathbf{x}\right\|^{2},$$

where we apply Lemma 2 with  $x = \mathbf{x}_{m,k}$ ,  $y = \mathbf{x}^*$ ,  $z = \mathbf{x}$  and  $h = F_{\pi_m}$  for the first inequality;

$$\mathbb{E} \left\| \Delta \mathbf{x} \right\|^2$$

$$\leq 4\eta^{2} \mathbb{E} \left\| \frac{1}{S} \sum_{m=1}^{S} \sum_{k=0}^{K-1} (\mathbf{g}_{\pi_{m},k} - \nabla F_{\pi_{m}}(\mathbf{x}_{m,k})) \right\|^{2} + 4\eta^{2} \mathbb{E} \left\| \frac{1}{S} \sum_{m=1}^{S} \sum_{k=0}^{K-1} (\nabla F_{\pi_{m}}(\mathbf{x}_{m,k}) - \nabla F_{\pi_{m}}(\mathbf{x})) \right\|^{2} + 4\eta^{2} \mathbb{E} \left\| \frac{1}{S} \sum_{m=1}^{S} \sum_{k=0}^{K-1} (\nabla F_{\pi_{m}}(\mathbf{x}) - \nabla F_{\pi_{m}}(\mathbf{x})) \right\|^{2} + 4\eta^{2} \mathbb{E} \left\| \frac{1}{S} \sum_{m=1}^{S} \sum_{k=0}^{K-1} \nabla F_{\pi_{m}}(\mathbf{x}^{*}) \right\|^{2} \tag{41}$$

For the first term on the right hand side in (41), we have

Term<sub>1</sub> in (41) = 
$$4\eta^2 \frac{1}{S^2} \sum_{m=1}^{S} \mathbb{E} \left\| \sum_{k=0}^{K-1} (\mathbf{g}_{\pi_m,k} - \nabla F_{\pi_m}(\mathbf{x}_{m,k})) \right\|^2$$
  
=  $4\eta^2 \frac{1}{S^2} \sum_{m=1}^{S} \sum_{k=0}^{K-1} \mathbb{E} \left\| \mathbf{g}_{\pi_m,k} - \nabla F_{\pi_m}(\mathbf{x}_{m,k}) \right\|^2$   
 $\leq \frac{4\eta^2 K \sigma^2}{S},$  (:: Asm. 2)

where we use the fact that clients are independent to each other in the first equality and apply Lemma 1 by seeing the data sample  $\xi_{m,k}$ , the stochastic gradient  $\mathbf{g}_{\pi_m,k}$ , the gradient  $\nabla F_{\pi_m}(\xi_{m,k})$  as  $\xi_i, \mathbf{x}_i, \mathbf{e}_i$  in the second equality. For the second term on the right hand side in (41), we have

Term<sub>2</sub> in (41) 
$$\leq 4\eta^2 \frac{1}{S^2} SK \sum_{m=1}^{S} \sum_{k=0}^{K-1} \mathbb{E} \|\nabla F_{\pi_m}(\mathbf{x}_{m,k}) - \nabla F_{\pi_m}(\mathbf{x})\|^2$$
  
 $\leq 4\eta^2 L^2 K \frac{1}{M} \sum_{m=1}^{M} \sum_{k=0}^{K-1} \mathbb{E} \|\nabla F_m(\mathbf{x}_{m,k}) - \nabla F_m(\mathbf{x})\|^2$  (: sampling)  
 $\leq 4\eta^2 L^2 K \frac{1}{M} \sum_{m=1}^{M} \sum_{k=0}^{K-1} \mathbb{E} \|\mathbf{x}_{m,k} - \mathbf{x}\|^2$  (: Asm. 1)

For the third term on the right hand side in (41), we have

Term<sub>3</sub> in (41) 
$$\leq 4\eta^2 \frac{1}{S^2} SK \sum_{m=1}^{S} \sum_{k=0}^{K-1} \mathbb{E} \left[ \|\nabla F_{\pi_m}(\mathbf{x}) - \nabla F_{\pi_m}(\mathbf{x}^*)\|^2 \right]$$
  
 $\leq 8L\eta^2 \frac{1}{S^2} SK \sum_{m=1}^{S} \sum_{k=0}^{K-1} \mathbb{E} \left[ D_{F_{\pi_m}}(\mathbf{x}, \mathbf{x}^*) \right]$  (: Ineq. (13))  
 $= 8L\eta^2 K^2 D_F(\mathbf{x}, \mathbf{x}^*),$  (: sampling)

The forth term on the right hand side in (41) can be bounded by Lemma 3 as follows:

Term<sub>4</sub> in (41) 
$$\leq 4\eta^2 K^2 \frac{M-S}{S(M-1)} \zeta_*^2$$
. (: Lem. 3)

With the preceding bounds, we can bound  $\mathbb{E} \|\Delta \mathbf{x}\|^2$ :

$$\mathbb{E} \|\Delta \mathbf{x}\|^{2} \leq \frac{4\eta^{2}K\sigma^{2}}{S} + 8L\eta^{2}K^{2}D_{F}(\mathbf{x}, \mathbf{x}^{*}) + 4\eta^{2}K^{2}\frac{M-S}{S(M-1)}\zeta_{*}^{2}$$
$$+ 4L^{2}\eta^{2}K\frac{1}{M}\sum_{m=1}^{M}\sum_{k=0}^{K-1}\mathbb{E} \|\mathbf{x}_{m,k} - \mathbf{x}\|^{2}$$

Then, we have

$$\mathbb{E} \|\mathbf{x} + \Delta \mathbf{x} - \mathbf{x}^*\|^2 \le \left(1 - \frac{\mu \eta K}{2}\right) \|\mathbf{x} - \mathbf{x}^*\|^2 + \frac{4K\eta^2 \sigma^2}{S} + 4K^2 \eta^2 \frac{M - S}{S(M - 1)} \zeta_*^2$$

$$- 2K\eta (1 - 4LK\eta) D_F(\mathbf{x}, \mathbf{x}^*) + 2L\eta (1 + 2LK\eta) \frac{1}{M} \sum_{m=1}^{M} \sum_{k=0}^{K-1} \mathbb{E} \|\mathbf{x}_{m,k} - \mathbf{x}\|^2$$

$$\le \left(1 - \frac{\mu K\eta}{2}\right) \|\mathbf{x} - \mathbf{x}^*\|^2 + \frac{4K\eta^2 \sigma^2}{S} + 4K^2 \eta^2 \frac{M - S}{S(M - 1)} \zeta_*^2$$

$$- \frac{2}{3} K\eta D_F(\mathbf{x}, \mathbf{x}^*) + \frac{8}{3} L\eta \frac{1}{M} \sum_{m=1}^{M} \sum_{k=0}^{K-1} \mathbb{E} \|\mathbf{x}_{m,k} - \mathbf{x}\|^2,$$

where we use the condition that  $\eta \leq \frac{1}{6LK}$  in the last inequality. The claim of this lemma follows after recovering the superscripts and taking unconditional expectation.

#### F.1.2 Bounding the client drift with Assumption 3b

The "client drift" (Karimireddy et al., 2020) in PFL is defined as follows: :

$$\mathcal{E}_r := \frac{1}{M} \sum_{m=1}^{M} \sum_{k=0}^{K-1} \mathbb{E}\left[ \|\mathbf{x}_{m,k}^{(r)} - \mathbf{x}^{(r)}\|^2 \right]$$

$$\tag{42}$$

**Lemma 12.** Let Assumptions 1, 2, 3b hold and assume that all the local objectives are  $\mu$ -strongly convex. If the learning rate satisfies  $\eta \leq \frac{1}{6LK}$ , then the client drift is bounded:

$$\mathcal{E}_r \le \frac{9}{4} K^2 \eta^2 \sigma^2 + \frac{3}{2} K^3 \eta^2 \zeta_*^2 + 3LK^3 \eta^2 \mathbb{E} \left[ D_F(\mathbf{x}^{(r)}, \mathbf{x}^*) \right]$$
 (43)

*Proof.* Since we have dealt with the randomness of  $\pi$  in Lemma 11, we can only focus on the randomness of  $\xi$ . This is different from the proofs of SFL, where we need to deal with the randomness of  $\pi$  when bounding the client drift. Therefore, the model updates of PFL from  $\mathbf{x}^{(r)}$  to  $\mathbf{x}_{m,k}^{(r)}$  is

$$\mathbf{x}_{m,k}^{(r)} - \mathbf{x}^{(r)} = -\eta \sum_{i=0}^{k-1} \mathbf{g}_{m,j}^{(r)}.$$

In the following, we focus on a single training round, and hence we drop the superscripts r for a while, e.g., writing  $\mathbf{x}_{m,k}$  to replace  $\mathbf{x}_{m,k}^{(r)}$ . Specially, we would like to use  $\mathbf{x}$  to replace  $\mathbf{x}_{1,0}^{(r)}$ . Unless otherwise stated, the expectation is conditioned on  $\mathbf{x}^{(r)}$ .

The term  $\mathbb{E} \|\mathbf{x}_{m,k} - \mathbf{x}\|^2$  can be bounded by

$$\mathbb{E} \|\mathbf{x}_{m,k} - \mathbf{x}\|^{2} \leq 4\eta^{2} \mathbb{E} \left\| \sum_{j=0}^{k-1} \left( \mathbf{g}_{m,j} - \nabla F_{m}(\mathbf{x}_{m,j}) \right) \right\|^{2} + 4\eta^{2} \mathbb{E} \left\| \sum_{j=0}^{k-1} \left( \nabla F_{m}(\mathbf{x}_{m,j}) - \nabla F_{m}(\mathbf{x}) \right) \right\|^{2} + 4\eta^{2} \mathbb{E} \left\| \sum_{j=0}^{k-1} \left( \nabla F_{m}(\mathbf{x}) - \nabla F_{m}(\mathbf{x}^{*}) \right) \right\|^{2} + 4\eta^{2} \mathbb{E} \left\| \sum_{j=0}^{k-1} \nabla F_{m}(\mathbf{x}^{*}) \right\|^{2}.$$

$$(44)$$

The terms on the right hand side can be bounded as follows:

Term<sub>1</sub> in (44) = 
$$4\eta^2 \sum_{j=0}^{k-1} \mathbb{E} \|\mathbf{g}_{m,j} - \nabla F_m(\mathbf{x}_{m,j})\| \le 4\eta^2 k \sigma^2$$
 (: Lem. 1, Asm. 2)  
Term<sub>2</sub> in (44)  $\le 4\eta^2 k \sum_{j=0}^{k-1} \mathbb{E} \|\nabla F_m(\mathbf{x}_{m,j}) - \nabla F_m(\mathbf{x})\|^2$   
 $\le 4L^2 \eta^2 k \sum_{j=0}^{k-1} \mathbb{E} \|\mathbf{x}_{m,j} - \mathbf{x}\|^2$  (: Asm. 1)

Term<sub>3</sub> in (44) 
$$\leq 4\eta^2 k \sum_{j=0}^{k-1} \mathbb{E} \|\nabla F_m(\mathbf{x}) - \nabla F_m(\mathbf{x}^*)\|^2$$
  
 $\leq 8L\eta^2 k \sum_{j=0}^{k-1} D_{F_m}(\mathbf{x}, \mathbf{x}^*)$  (: Eq. (13))

Thus, we have

$$\mathbb{E} \|\mathbf{x}_{m,k} - \mathbf{x}\|^{2} \leq 4\eta^{2}k\sigma^{2} + 4L^{2}\eta^{2}k \sum_{j=0}^{k-1} \mathbb{E} \|\mathbf{x}_{m,j} - \mathbf{x}\|^{2}$$
$$+ 8L\eta^{2}k \sum_{j=0}^{k-1} D_{F_{m}}(\mathbf{x}, \mathbf{x}^{*}) + 4\eta^{2}k^{2} \|\nabla F_{m}(\mathbf{x}^{*})\|^{2}.$$

Then returning to  $\mathcal{E}_r \coloneqq \frac{1}{M} \sum_{m=1}^M \sum_{k=0}^{K-1} \mathbb{E}\left[ \|\mathbf{x}_{m,k} - \mathbf{x}\|^2 \right]$ , we have

$$\mathcal{E}_{r} = 4\eta^{2}\sigma^{2} \sum_{k=0}^{K-1} k + 4L^{2}\eta^{2} \frac{1}{M} \sum_{m=1}^{M} \sum_{k=0}^{K-1} k \sum_{j=0}^{k-1} \mathbb{E} \|\mathbf{x}_{m,j} - \mathbf{x}\|^{2} + 8L\eta^{2} \sum_{k=0}^{K-1} k^{2} D_{F}(\mathbf{x}, \mathbf{x}^{*}) + 4\eta^{2} \sum_{k=0}^{K-1} k^{2} \zeta_{*}^{2}.$$

Using the facts  $\sum_{k=1}^{K-1} k = \frac{(K-1)K}{2} \le \frac{K^2}{2}$  and  $\sum_{k=1}^{K-1} k^2 = \frac{(K-1)K(2K-1)}{6} \le \frac{K^3}{3}$ , we can simplify the preceding inequality:

$$\mathcal{E}_r \leq 2K^2\eta^2\sigma^2 + 2L^2K^2\eta^2 \frac{1}{S} \sum_{m=1}^{S} \sum_{i=0}^{k-1} \mathbb{E} \|\mathbf{x}_{m,j} - \mathbf{x}\|^2 + \frac{8}{3}LK^3\eta^2 D_F(\mathbf{x}, \mathbf{x}^*) + \frac{4}{3}K^3\eta^2 \zeta_*^2.$$

After rearranging the preceding inequality, we get

$$(1 - 2L^2K^2\eta^2)\mathcal{E}_r \le 2K^2\eta^2\sigma^2 + \frac{4}{3}K^3\eta^2\zeta_*^2 + \frac{8}{3}LK^3\eta^2D_F(\mathbf{x}, \mathbf{x}^*).$$

Finally, using the condition that  $\eta \leq \frac{1}{6LK}$ , which implies  $1 - 2L^2K^2\eta^2 \geq \frac{8}{9}$ , we have

$$\mathcal{E}_r \le \frac{9}{4} K^2 \eta^2 \sigma^2 + \frac{3}{2} K^3 \eta^2 \zeta_*^2 + 3L K^3 \eta^2 D_F(\mathbf{x}, \mathbf{x}^*).$$

The claim follows after recovering the superscripts and taking unconditional expectations.

## F.1.3 Proof of strongly convex case of Theorem 2

*Proof of strongly convex case of Theorem* 2. Substituting (43) into (40) and using  $\eta \leq \frac{1}{6LK}$ , we can simplify the recursion as,

$$\mathbb{E}\left[\|\mathbf{x}^{(r+1)} - \mathbf{x}^*\|^2\right] \le \left(1 - \frac{\mu K \eta}{2}\right) \mathbb{E}\left[\|\mathbf{x}^{(r)} - \mathbf{x}^*\|^2\right] - \frac{1}{3}K\eta\mathbb{E}\left[D_F(\mathbf{x}^{(r)}, \mathbf{x}^*)\right] + \frac{4K\eta^2\sigma^2}{S} + 4K^2\eta^2 \frac{M - S}{S(M - 1)}\zeta_*^2 + 6LK^2\eta^3\sigma^2 + 4LK^3\eta^3\zeta_*^2$$

Let  $\tilde{\eta} = K\eta$ , we have

$$\mathbb{E}\left[\|\mathbf{x}^{(r+1)} - \mathbf{x}^*\|^2\right] \le \left(1 - \frac{\mu\tilde{\eta}}{2}\right) \mathbb{E}\left[\|\mathbf{x}^{(r)} - \mathbf{x}^*\|^2\right] - \frac{\tilde{\eta}}{3}\mathbb{E}\left[D_F(\mathbf{x}^{(r)}, \mathbf{x}^*)\right] + \frac{4\tilde{\eta}^2\sigma^2}{SK} + \frac{4\tilde{\eta}^2(M-S)\zeta_*^2}{S(M-1)} + \frac{6L\tilde{\eta}^3\sigma^2}{K} + 4L\tilde{\eta}^3\zeta_*^2 \tag{45}$$

Applying Lemma 7 with t=r (T=R),  $\gamma=\tilde{\eta},\ r_t=\mathbb{E}\left[\left\|\mathbf{x}^{(r)}-\mathbf{x}^*\right\|^2\right],\ a=\frac{\mu}{2},\ b=\frac{1}{3},$   $s_t=\mathbb{E}\left[D_F(\mathbf{x}^{(r)},\mathbf{x}^*)\right],\ w_t=(1-\frac{\mu\tilde{\eta}}{2})^{-(r+1)},\ c_1=\frac{4\sigma^2}{SK}+\frac{4(M-S)\zeta_*^2}{S(M-1)},\ c_2=\frac{6L\sigma^2}{K}+4L\zeta_*^2$  and  $\frac{1}{d}=\frac{1}{6L}$  ( $\tilde{\eta}=K\eta\leq\frac{1}{6L}$ ), it follows that

$$\mathbb{E}\left[F(\bar{\mathbf{x}}^{(R)}) - F(\mathbf{x}^*)\right] \le \frac{1}{W_R} \sum_{r=0}^{R} w_r \mathbb{E}\left[F(\mathbf{x}^{(r)}) - F(\mathbf{x}^*)\right] \\
\le \frac{9}{2} \mu \left\|\mathbf{x}^{(0)} - \mathbf{x}^*\right\|^2 \exp\left(-\frac{1}{2}\mu\tilde{\eta}R\right) + \frac{12\tilde{\eta}\sigma^2}{SK} + \frac{12\tilde{\eta}(M-S)\zeta_*^2}{S(M-1)} + \frac{18L\tilde{\eta}^2\sigma^2}{K} + 12L\tilde{\eta}^2\zeta_*^2 \quad (46)$$

where  $\bar{\mathbf{x}}^{(R)} = \frac{1}{W_R} \sum_{r=0}^R w_r \mathbf{x}^{(r)}$  and we use Jensen's inequality (F is convex) in the first inequality. Thus, by tuning the learning rate carefully, we get

$$\mathbb{E}\left[F(\bar{\mathbf{x}}^{(R)}) - F(\mathbf{x}^*)\right] = \tilde{\mathcal{O}}\left(\mu D^2 \exp\left(-\frac{\mu R}{12L}\right) + \frac{\sigma^2}{\mu SKR} + \frac{(M-S)\zeta_*^2}{\mu SR(M-1)} + \frac{L\sigma^2}{\mu^2 KR^2} + \frac{L\zeta_*^2}{\mu^2 R^2}\right)$$
(47)

where  $D:=\|\mathbf{x}^{(0)}-\mathbf{x}^*\|$ . Eq. (46) and Eq. (47) are the upper bounds with partial client participation. When M is large enough, we have  $\frac{(M-S)}{S(M-1)}\approx (1-\frac{S}{M})\frac{1}{S}$ . This is the constant appearing in Karimireddy et al. (2020); Woodworth et al. (2020b). In particular, when S=M, we can get the claim of the strongly convex case of Theorem 2 and Corollary 2.

#### F.2 General convex case

#### F.2.1 Proof of general convex case of Theorem 2 and Corollary 2

*Proof of general convex case of Theorem 2.* Let  $\mu = 0$  in (45), we get the simplified per-round recursion of general convex case,

$$\mathbb{E}\left[\|\mathbf{x}^{(r+1)} - \mathbf{x}^*\|^2\right] \le \mathbb{E}\left[\|\mathbf{x}^{(r)} - \mathbf{x}^*\|^2\right] - \frac{\tilde{\eta}}{3}\mathbb{E}\left[D_F(\mathbf{x}^{(r)}, \mathbf{x}^*)\right] + \frac{4\tilde{\eta}^2\sigma^2}{SK} + \frac{4\tilde{\eta}^2(M-S)\zeta_*^2}{S(M-1)} + \frac{6L\tilde{\eta}^3\sigma^2}{K} + 4L\tilde{\eta}^3\zeta_*^2$$

Applying Lemma 8 with t=r (T=R),  $\gamma=\tilde{\eta},\ r_t=\mathbb{E}\left[\left\|\mathbf{x}^{(r)}-\mathbf{x}^*\right\|^2\right],\ b=\frac{1}{3},\ s_t=\mathbb{E}\left[D_F(\mathbf{x}^{(r)},\mathbf{x}^*)\right],\ w_t=1,\ c_1=\frac{4\sigma^2}{SK}+\frac{4(M-S)\zeta_*^2}{S(M-1)},\ c_2=\frac{6L\sigma^2}{K}+4L\zeta_*^2\ \text{and}\ \frac{1}{d}=\frac{1}{6L}\ (\tilde{\eta}=K\eta\leq\frac{1}{6L}),$  it follows that

$$\mathbb{E}\left[F(\bar{\mathbf{x}}^{(R)}) - F(\mathbf{x}^*)\right] \le \frac{1}{W_R} \sum_{r=0}^R w_r \left(F(\mathbf{x}^{(r)}) - F(\mathbf{x}^*)\right) \\
\le \frac{3\|\mathbf{x}^{(0)} - \mathbf{x}^*\|^2}{\tilde{\eta}R} + \frac{12\tilde{\eta}\sigma^2}{SK} + \frac{12\tilde{\eta}(M - S)\zeta_*^2}{S(M - 1)} + \frac{18L\tilde{\eta}^2\sigma^2}{K} + 12L\tilde{\eta}^2\zeta_*^2 \tag{48}$$

where  $\bar{\mathbf{x}}^{(R)} = \frac{1}{W_R} \sum_{r=0}^R w_r \mathbf{x}^{(r)}$  and we use Jensen's inequality (F is convex) in the first inequality. By tuning the learning rate carefully, we get

$$F(\bar{\mathbf{x}}^R) - F(\mathbf{x}^*) = \mathcal{O}\left(\frac{\sigma D}{\sqrt{SKR}} + \sqrt{1 - \frac{S}{M}} \cdot \frac{\zeta_* D}{\sqrt{SR}} + \frac{\left(L\sigma^2 D^4\right)^{1/3}}{K^{1/3}R^{2/3}} + \frac{\left(L\zeta_*^2 D^4\right)^{1/3}}{R^{2/3}} + \frac{LD^2}{R}\right)$$
(49)

where  $D := \|\mathbf{x}^{(0)} - \mathbf{x}^*\|$ . Eq. (48) and Eq. (49) are the upper bounds with partial client participation. In particular, when S = M, we can get the claim of the strongly convex case of Theorem 2 and Corollary 2.

## F.3 Non-convex case

**Lemma 13.** Let Assumptions 1, 2, 3b hold. If the learning rate satisfies  $\eta \leq \frac{1}{6LK(1+\beta^2)}$ , then

$$\mathbb{E}\left[F(\mathbf{x}^{(r+1)}) - F(\mathbf{x}^{(r)})\right] \le -\frac{1}{6}\eta K \|\nabla F(\mathbf{x}^{(r)})\| + \frac{2L\eta^2 K\sigma^2}{S} + 2L\eta^2 K^2 \frac{M-S}{S(M-1)} \zeta^2 + \frac{5}{6}L^2 \eta K \frac{1}{M} \sum_{m=1}^{M} \frac{1}{K} \sum_{k=0}^{K-1} \mathbb{E}\|\mathbf{x}_{m,k}^{(r)} - \mathbf{x}^{(r)}\|^2$$
(50)

*Proof.* In the following, we focus on a single training round, and hence we drop the superscripts r for a while, e.g., writing  $\mathbf{x}_{m,k}$  to replace  $\mathbf{x}_{m,k}^{(r)}$ . Specially, we would like to use  $\mathbf{x}$  to replace  $\mathbf{x}_{1,0}^{(r)}$ . Unless otherwise stated, the expectation is conditioned on  $\mathbf{x}^{(r)}$ .

Starting from the smoothness of F (applying Ineq. (11),  $D_F(x, y) \le \frac{L}{2} ||x - y||^2$  with  $x = x + \Delta x$ , y = x), we have

$$\mathbb{E}\left[F(\mathbf{x} + \Delta \mathbf{x}) - F(\mathbf{x})\right] \le \mathbb{E}\left[\left\langle \nabla F(\mathbf{x}), \Delta \mathbf{x} \right\rangle\right] + \frac{L}{2} \mathbb{E}\left\|\Delta \mathbf{x}\right\|^{2}.$$

After substituting the overall updates, we can get

$$\mathbb{E}\left[\left\langle \nabla F(\mathbf{x}), \Delta \mathbf{x} \right\rangle\right] = -\eta K \mathbb{E}\left[\left\langle \nabla F(\mathbf{x}), \frac{1}{S} \sum_{m=1}^{S} \frac{1}{K} \sum_{k=0}^{K-1} \nabla F_{\pi_{m}}(\mathbf{x}_{m,k}) \right\rangle\right]$$

$$= -\eta K \mathbb{E}\left[\left\langle \nabla F(\mathbf{x}), \frac{1}{M} \sum_{m=1}^{M} \frac{1}{K} \sum_{k=0}^{K-1} \nabla F_{m}(\mathbf{x}_{m,k}) \right\rangle\right]$$

$$\leq -\frac{1}{2} \eta K \|\nabla F(\mathbf{x})\| + \frac{1}{2} \eta K \mathbb{E} \left\| \frac{1}{M} \sum_{m=1}^{M} \frac{1}{K} \sum_{k=0}^{K-1} \nabla F_{m}(\mathbf{x}_{m,k}) - \nabla F(\mathbf{x}) \right\|^{2}$$

$$\leq -\frac{1}{2} \eta K \|\nabla F(\mathbf{x})\| + \frac{1}{2} \eta K \frac{1}{M} \sum_{m=1}^{M} \frac{1}{K} \sum_{k=0}^{K-1} \mathbb{E} \|\nabla F_{m}(\mathbf{x}_{m,k}) - \nabla F(\mathbf{x})\|^{2}$$

$$\leq -\frac{1}{2} \eta K \|\nabla F(\mathbf{x})\| + \frac{1}{2} L^{2} \eta K \frac{1}{M} \sum_{m=1}^{M} \frac{1}{K} \sum_{k=0}^{K-1} \mathbb{E} \|\mathbf{x}_{m,k} - \mathbf{x}\|^{2},$$

where in the third equality we use  $\langle a,b \rangle = \frac{1}{2} \left\| a \right\|^2 + \frac{1}{2} \left\| b \right\|^2 - \frac{1}{2} \left\| a - b \right\|^2 \geq \frac{1}{2} \left\| a \right\|^2 - \frac{1}{2} \left\| a - b \right\|^2$ ;

$$\frac{L}{2}\mathbb{E}\left\|\Delta\mathbf{x}\right\|^2$$

$$= 2L\eta^{2}\mathbb{E} \left\| \frac{1}{S} \sum_{m=1}^{S} \sum_{k=0}^{K-1} \mathbf{g}_{\pi_{m},k} - \nabla F_{\pi_{m}}(\mathbf{x}_{m,k}) \right\|^{2} + 2L\eta^{2}\mathbb{E} \left\| \frac{1}{S} \sum_{m=1}^{S} \sum_{k=0}^{K-1} \nabla F_{\pi_{m}}(\mathbf{x}_{m,k}) - \nabla F_{\pi_{m}}(\mathbf{x}) \right\|^{2} + 2L\eta^{2}\mathbb{E} \left\| \frac{1}{S} \sum_{m=1}^{S} \sum_{k=0}^{K-1} \nabla F(\mathbf{x}) \right\|^{2} + 2L\eta^{2}\mathbb{E} \left\| \frac{1}{S} \sum_{m=1}^{S} \sum_{k=0}^{K-1} \nabla F(\mathbf{x}) \right\|^{2}.$$
 (51)

Then, we bound the terms on the right hand side in Ineq. (51):

Term<sub>1</sub> in (51) = 
$$2L\eta^2 \frac{1}{S^2} \sum_{m=1}^{S} \sum_{k=0}^{K-1} \mathbb{E} \|\mathbf{g}_{\pi_m,k} - \nabla F_{\pi_m}(\mathbf{x}_{m,k})\| \le \frac{2L\eta^2 K \sigma^2}{S}$$
 (Lem. 1, Asm. 2)  
Term<sub>2</sub> in (51)  $\le 2L\eta^2 K^2 \mathbb{E} \left[ \frac{1}{S} \sum_{m=1}^{S} \frac{1}{K} \sum_{k=0}^{K-1} \|\nabla F_{\pi_m}(\mathbf{x}_{m,k}) - \nabla F_{\pi_m}(\mathbf{x})\|^2 \right]$   
=  $2L\eta^2 K^2 \frac{1}{M} \sum_{m=1}^{M} \frac{1}{K} \sum_{k=0}^{K-1} \mathbb{E} \|\nabla F_m(\mathbf{x}_{m,k}) - \nabla F_m(\mathbf{x})\|^2$  (: sampling)  
 $\le 2L^3 \eta^2 K^2 \frac{1}{M} \sum_{m=1}^{M} \frac{1}{K} \sum_{k=0}^{K-1} \mathbb{E} \|\mathbf{x}_{m,k} - \mathbf{x}\|^2$  (: Asm. 1)

Term<sub>3</sub> in (51) = 
$$2L\eta^2 K^2 \frac{M-S}{S(M-1)} \frac{1}{M} \sum_{m=1}^{M} \|\nabla F_m(\mathbf{x}) - \nabla F(\mathbf{x})\|^2$$
 (:: Lem. 3)

$$\leq 2L\eta^{2}K^{2}\frac{M-S}{S(M-1)}\beta^{2} \|\nabla F(x)\|^{2} + 2L\eta^{2}K^{2}\frac{M-S}{S(M-1)}\zeta^{2} \qquad (\because \text{Asm. 3a})$$

With the above bounds,  $\frac{L}{2}\mathbb{E} \|\Delta \mathbf{x}\|^2$  can be bounded by

$$\frac{L}{2} \mathbb{E} \|\Delta \mathbf{x}\|^{2} \leq \frac{2L\eta^{2}K\sigma^{2}}{S} + 2L\eta^{2}K^{2} \frac{M-S}{S(M-1)} \zeta^{2} + 2L\eta^{2}K^{2} \left(\frac{(M-S)\beta^{2}}{S(M-1)} + 1\right) \|\nabla F(x)\|^{2} + 2L^{3}\eta^{2}K^{2} \frac{1}{M} \sum_{m=1}^{M} \frac{1}{K} \sum_{k=0}^{K-1} \mathbb{E} \|\mathbf{x}_{m,k} - \mathbf{x}\|^{2}.$$

Next, using the condition  $\eta \leq \frac{1}{6LK(1+\beta^2)}$ , we can get

$$\mathbb{E}\left[F(\mathbf{x} + \Delta \mathbf{x}) - F(\mathbf{x})\right] \le -\frac{1}{6} \eta K \|\nabla F(\mathbf{x})\|^2 + \frac{2L\eta^2 K\sigma^2}{S} + 2L\eta^2 K^2 \frac{M - S}{S(M - 1)} \zeta^2 + \frac{5}{6} L^2 \eta K \frac{1}{M} \sum_{m=1}^{M} \frac{1}{K} \sum_{k=0}^{K-1} \mathbb{E} \|\mathbf{x}_{m,k} - \mathbf{x}\|^2.$$

The claim follows after recovering the superscripts and taking unconditional expectation.

## F.3.1 Bounding the client drift with Assumption 3a

**Lemma 14.** Let Assumptions 1, 2, 3b hold. If the learning rate satisfies  $\eta \leq \frac{1}{6LK}$ , then the client drift is bounded:

$$\mathcal{E}_r \le \frac{9}{4} K^2 \eta^2 \sigma^2 + \frac{3}{2} K^3 \eta^2 \zeta^2 + \frac{3}{2} K^3 \eta^2 (\beta^2 + 1) \mathbb{E} \left[ \|\nabla F(\mathbf{x}^{(r)})\|^2 \right]$$
 (52)

*Proof.* Since we have dealt with the randomness of  $\pi$  in Lemma 11, we can only focus on the randomness of  $\xi$ . This is different from the proofs of SFL, where we need to deal with the randomness of  $\pi$  when bounding the client drift. Therefore, the model updates of PFL from  $\mathbf{x}^{(r)}$  to  $\mathbf{x}_{m,k}^{(r)}$  is

$$\mathbf{x}_{m,k}^{(r)} - \mathbf{x}^{(r)} = -\eta \sum_{i=0}^{k-1} \mathbf{g}_{m,j}^{(r)}.$$

In the following, we focus on a single training round, and hence we drop the superscripts r for a while, e.g., writing  $\mathbf{x}_{m,k}$  to replace  $\mathbf{x}_{m,k}^{(r)}$ . Specially, we would like to use  $\mathbf{x}$  to replace  $\mathbf{x}_{1,0}^{(r)}$ . Unless otherwise stated, the expectation is conditioned on  $\mathbf{x}^{(r)}$ .

The term  $\mathbb{E} \|\mathbf{x}_{m,k} - \mathbf{x}\|^2$  can be bounded by

$$\mathbb{E} \|\mathbf{x}_{m,k} - \mathbf{x}\|^{2} \leq 4\eta^{2} \mathbb{E} \left\| \sum_{j=0}^{k-1} (\mathbf{g}_{m,j} - \nabla F_{m}(\mathbf{x}_{m,j})) \right\|^{2} + 4\eta^{2} \mathbb{E} \left\| \sum_{j=0}^{k-1} (\nabla F_{m}(\mathbf{x}_{m,j}) - \nabla F_{m}(\mathbf{x})) \right\|^{2} + 4\eta^{2} \mathbb{E} \left\| \sum_{j=0}^{k-1} (\nabla F_{m}(\mathbf{x}) - \nabla F_{m}(\mathbf{x})) \right\|^{2} + 4\eta^{2} \mathbb{E} \left\| \sum_{j=0}^{k-1} \nabla F_{m}(\mathbf{x}) \right\|^{2}$$

The terms on the right hand side can be bounded as follows:

Term<sub>1</sub> in (44) = 
$$4\eta^2 \sum_{j=0}^{k-1} \mathbb{E} \|\mathbf{g}_{m,j} - \nabla F_m(\mathbf{x}_{m,j})\| \le 4\eta^2 k \sigma^2$$
 (: Lem. 1, Asm. 2)  
Term<sub>2</sub> in (44)  $\le 4\eta^2 k \sum_{j=0}^{k-1} \mathbb{E} \|\nabla F_m(\mathbf{x}_{m,j}) - \nabla F_m(\mathbf{x})\|^2$   
 $\le 4L^2 \eta^2 k \sum_{j=0}^{k-1} \mathbb{E} \|\mathbf{x}_{m,j} - \mathbf{x}\|^2$  (: Asm. 1)

Term<sub>3</sub> in (44)  $\leq 4\eta^2 k^2 \mathbb{E} \|\nabla F_m(\mathbf{x}) - \nabla F(\mathbf{x})\|^2$ 

Term<sub>4</sub> in (44)  $\leq 4\eta^2 k^2 \mathbb{E} \|\nabla F(\mathbf{x})\|^2$ 

Then returning to  $\mathcal{E}_r := \frac{1}{M} \sum_{m=1}^{M} \sum_{k=0}^{K-1} \mathbb{E} \|\mathbf{x}_{m,k} - \mathbf{x}\|^2$ , we have

$$\mathcal{E}_{r} = 4\eta^{2}\sigma^{2} \sum_{k=0}^{K-1} k + 4L^{2}\eta^{2} \frac{1}{M} \sum_{m=1}^{M} \sum_{k=0}^{K-1} k \sum_{j=0}^{K-1} \mathbb{E} \|\mathbf{x}_{m,j} - \mathbf{x}\|^{2} + 4\eta^{2}(\beta^{2} + 1) \|\nabla F(\mathbf{x})\|^{2} \sum_{k=0}^{K-1} k^{2} + 4\eta^{2}\zeta^{2} \sum_{k=0}^{K-1} k^{2}.$$

Using  $\sum_{k=1}^{K-1} k = \frac{(K-1)K}{2} \le \frac{K^2}{2}$  and  $\sum_{k=1}^{K-1} k^2 = \frac{(K-1)K(2K-1)}{6} \le \frac{K^3}{3}$ , we can simplify the preceding inequality:

$$\mathcal{E}_r \le 2K^2\eta^2\sigma^2 + 2L^2K^2\eta^2 \frac{1}{S} \sum_{m=1}^{S} \sum_{j=0}^{k-1} \mathbb{E} \|\mathbf{x}_{m,j} - \mathbf{x}\|^2 + \frac{4}{3}K^3\eta^2(\beta^2 + 1) \|\nabla F(\mathbf{x})\|^2 + \frac{4}{3}K^3\eta^2\zeta^2$$

After rearranging the preceding inequality, we get

$$(1 - 2L^2K^2\eta^2)\mathcal{E}_r \le 2K^2\eta^2\sigma^2 + \frac{4}{3}K^3\eta^2\zeta^2 + \frac{4}{3}K^3\eta^2(\beta^2 + 1)\|\nabla F(\mathbf{x})\|^2$$

Finally, using the condition that  $\eta \leq \frac{1}{6LK}$ , which implies  $1 - 2L^2K^2\eta^2 \geq \frac{8}{9}$ , we have

$$\mathcal{E}_r \le \frac{9}{4} K^2 \eta^2 \sigma^2 + \frac{3}{2} K^3 \eta^2 \zeta^2 + \frac{3}{2} K^3 \eta^2 (\beta^2 + 1) \|\nabla F(\mathbf{x})\|^2$$

The claim follows after recovering the superscripts and taking unconditional expectations.

#### F.3.2 Proof of non-convex case of Theorem 2

*Proof of non-convex case of Theorem 2.* Substituting (52) into (50) and using  $\eta \leq \frac{1}{6LK(\beta^2+1)}$ , we can simplify the recursion as follows:

$$\mathbb{E}\left[F(\mathbf{x}^{(r+1)}) - F(\mathbf{x}^{(r)})\right] \le -\frac{1}{8}\eta K \mathbb{E}\left[\|\nabla F(\mathbf{x}^{(r)})\|^2\right] + \frac{2LK\eta^2\sigma^2}{S} + \frac{15}{8}L^2K^2\eta^3\sigma^2 + \frac{15}{8}L^2K^2\eta^3\sigma^2 + \frac{15}{8}L^2\eta^3K^3\zeta^2 + \frac{15}{8}L^$$

Letting  $\tilde{\eta} := \eta K$ , subtracting  $F^*$  from both sides and then rearranging the terms, we have

$$\mathbb{E}\left[F(\mathbf{x}^{(r+1)}) - F^*\right] \le \mathbb{E}\left[F(\mathbf{x}^{(r)}) - F^*\right] - \frac{\tilde{\eta}}{8}\mathbb{E}\left[\|\nabla F(\mathbf{x}^{(r)})\|^2\right] + \frac{2L\tilde{\eta}^2\sigma^2}{SK} + \frac{15}{8}\frac{L^2\tilde{\eta}^3\sigma^2}{K} + 2L\tilde{\eta}^2\frac{M-S}{S(M-1)}\zeta^2 + \frac{5}{4}L^2\tilde{\eta}^3\zeta^2$$

Then applying Lemma 8 with t=r (T=R),  $\gamma=\tilde{\eta}, \, r_t=\mathbb{E}\left[F(\mathbf{x}^{(r)})-F^*\right], \, b=\frac{1}{8}, \, s_t=\mathbb{E}\left[\left\|\nabla F(\mathbf{x}^{(r)})\right\|^2\right], \, w_t=1, \, c_1=\frac{2L\sigma^2}{SK}+2L\frac{M-S}{S(M-1)}\zeta^2, \, c_2=\frac{15}{8}\frac{L^2\sigma^2}{K}+\frac{5}{4}L^2\zeta^2 \text{ and } \frac{1}{d}=\frac{1}{6L(\beta^2+1)}(\tilde{\eta}=\eta K\leq \frac{1}{6L(\beta^2+1)}), \, \text{we have}$ 

$$\min_{0 \le r \le R} \mathbb{E} \left[ \|\nabla F(\mathbf{x}^{(r)})\|^2 \right] \\
\le \frac{8 \left( F(\mathbf{x}^0) - F^* \right)}{\tilde{\eta}R} + \frac{16L\tilde{\eta}\sigma^2}{SK} + \frac{16L\tilde{\eta}\zeta^2(M - S)}{S(M - 1)} + \frac{15L^2\tilde{\eta}^2\sigma^2}{K} + 10L^2\tilde{\eta}^2\zeta^2 \tag{53}$$

where we use  $\min_{0 \le r \le R} \mathbb{E}\left[\left\|\nabla F(\mathbf{x}^{(r)})\right\|^2\right] \le \frac{1}{R+1} \sum_{r=0}^R \mathbb{E}\left[\left\|\nabla F(\mathbf{x}^{(r)})\right\|^2\right]$ . Then,  $\min_{0 \le r \le R} \mathbb{E}\left[\left\|\nabla F(\mathbf{x}^{(r)})\right\|^2\right]$  can be upper bounded by

$$\mathcal{O}\left(\frac{\left(L\sigma^{2}A\right)^{1/2}}{\sqrt{SKR}} + \sqrt{1 - \frac{S}{M}} \cdot \frac{\left(L\zeta^{2}A\right)^{1/2}}{\sqrt{SR}} + \frac{\left(L^{2}\sigma^{2}A^{2}\right)^{1/3}}{K^{1/3}R^{2/3}} + \frac{\left(L^{2}\zeta^{2}A^{2}\right)^{1/3}}{R^{2/3}} + \frac{L(\beta^{2} + 1)A}{R}\right) \tag{54}$$

where  $A := F(\mathbf{x}^0) - F^*$ . Eq. (53) and Eq. (54) are the upper bounds with partial client participation. In particular, when S = M, we get the claim of the non-convex case of Theorem 2 and Corollary 2.

## **G** Simulations on quadratic functions

Nine groups of simulated experiments with various degrees of heterogeneity are provided in Table 6 as a extension of the experiment in Subsection 4.1. Figure 7 plots the results of PFL and SFL with various combinations of  $\delta$  and  $\zeta_*$ .

Table 6: Settings of simulated experiments. Each setting has two local objectives (i.e., M=2) and shares the same global objective. Choosing large value of  $\zeta_*$  and  $\delta$  means higher heterogeneity. The definitions of  $\zeta_*$  and  $\delta$  can be found in Subsection 4.1.

Settings	$\zeta_* = 1$	$\zeta_* = 10$	$\zeta_* = 100$
$\delta = 0$	$\begin{cases} F_1(x) = \frac{1}{2}x^2 + x \\ F_2(x) = \frac{1}{2}x^2 - x \end{cases}$	$ \begin{cases} F_1(x) = \frac{1}{2}x^2 + 10x \\ F_2(x) = \frac{1}{2}x^2 - 10x \end{cases} $	$ \begin{cases} F_1(x) = \frac{1}{2}x^2 + 100x \\ F_2(x) = \frac{1}{2}x^2 - 100x \end{cases} $
$\delta = \frac{1}{3}$	$\begin{cases} F_1(x) = \frac{2}{3}x^2 + x \\ F_2(x) = \frac{1}{3}x^2 - x \end{cases}$	$\begin{cases} F_1(x) = \frac{2}{3}x^2 + 10x \\ F_2(x) = \frac{1}{3}x^2 - 10x \end{cases}$	$\begin{cases} F_1(x) = \frac{2}{3}x^2 + 100x \\ F_2(x) = \frac{1}{3}x^2 - 100x \end{cases}$
$\delta = 1$	$\begin{cases} F_1(x) = x^2 + x \\ F_2(x) = -x \end{cases}$	$\begin{cases} F_1(x) = x^2 + 10x \\ F_2(x) = -10x \end{cases}$	$\begin{cases} F_1(x) = x^2 + 100x \\ F_2(x) = -100x \end{cases}$

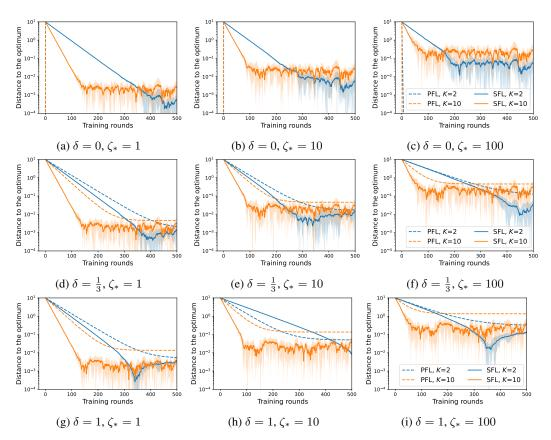


Figure 7: Simulations on quadratic functions. The best learning rates are chosen from [0.003, 0.006, 0.01, 0.03, 0.06, 0.1, 0.3, 0.6] with grid search. We run each experiments for 5 random seeds. Shaded areas show the min-max values.

# H More experimental details

This section serves as a supplement and enhancement to Section 4. The code is available at <a href="https://github.com/liyipeng00/convergence">https://github.com/liyipeng00/convergence</a>.

#### H.1 Extended Dirichlet partition

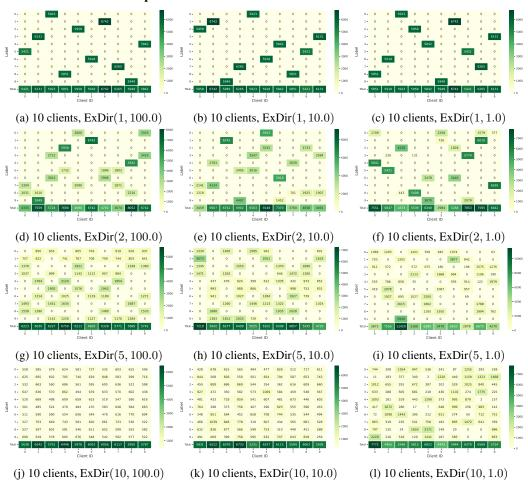


Figure 8: Visualization of partitioning results on MNIST by Extended Dirichlet strategy. The x-axis indicates client IDs and the y-axis indicates labels. The value in each cell is the number of data samples of a label belonging to that client. For the first row, there are only one possible results in the case where each client owns one label with 10 clients and 10 labels in total, so these three partitions are the same. For the second, third and forth rows, data heterogeneity increases from left to right.

**Baseline.** There are two common partition strategies to simulate the heterogeneous settings in the FL literature. According to Li et al. (2022), they can be summarized as follows:

- a) Quantity-based class imbalance: Under this strategy, each client is allocated data samples from a fixed number of classes. The initial implementation comes from McMahan et al. (2017), and has extended by Li et al. (2022) recently. Specifically, Li et al. first randomly assign C different classes to each client. Then, the samples of each class are divided randomly and equally into the clients which owns the class.
- b) Distribution-based class imbalance: Under this strategy, each client is allocated a proportion of the data samples of each class according to Dirichlet distribution. The initial implementation, to the best of our knowledge, comes from Yurochkin et al. (2019). For each class c, Yurochkin et al. draw  $p_c \sim \text{Dir}(\alpha q)$  and allocate a  $p_{c,m}$  proportion of the data samples of class k to client m. Here q is the prior distribution, which is set to 1.

**Extended Dirichlet strategy.** This is to generate arbitrarily heterogeneous data across clients by combining the two strategies above. The difference is to add a step of allocating classes (labels) to determine the number of classes per client (denoted by C) before allocating samples via Dirichlet distribution (with concentrate parameter  $\alpha$ ). Thus, the extended strategy can be denoted by  $\operatorname{ExDir}(C,\alpha)$ . The implementation is as follows (one partitioning example is shown in Figure 8):

- Allocating classes: We randomly allocate C different classes to each client. After assigning the classes, we can obtain the prior distribution  $q_c$  for each class c (see Figure 9).
- Allocating samples: For each class c, we draw  $p_c \sim \mathrm{Dir}(\alpha q_c)$  and then allocate a  $p_{c,m}$  proportion of the samples of class c to client m. For example,  $q_c = [1, 1, 0, 0, \dots]$  means that the samples of class c are only allocated to the first 2 clients.

This strategy have two levels, the first level to allocate classes and the second level to allocate samples. We note that Reddi et al. (2021) use a two-level partition strategy to partition the CIFAR-100 dataset. They draw a multinomial distribution from the Dirichlet prior at the root  $(Dir(\alpha))$  and a multinomial distribution from the Dirichlet prior at each coarse label  $(Dir(\beta))$ .

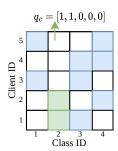


Figure 9: Allocating 2 classes (4 classes in total) to 5 clients.

## H.2 Gradient clipping.

Two partitions, the extreme setting C=1 (i.e.,  $\operatorname{ExDir}(1,10.0)$ ) and the moderate settings C=2 (i.e.,  $\operatorname{ExDir}(2,10.0)$ ) are used in the main body. For both settings, we use the gradient clipping to improve the stability of the algorithms as done in previous works Acar et al. (2021); Jhunjhunwala et al. (2023). Further, we note that the gradient clipping is critical for PFL and SFL to prevent divergence in the learning process on heterogeneous data, especially in the extreme setting. Empirically, we find that the fitting "max norm" of SFL is larger than PFL. Thus we trained VGG-9 on CIFAR-10 with PFL and SFL for various values of the max norm of gradient clipping to select the fitting value, and had some empirical observations for gradient clipping in FL. The experimental results are given in Table 8 and Figure 10. The empirical observations are summarized as follows:

- 1) The fitting max norm of SFL is larger than PFL. When the max norm is set to be 20 for both algorithms, gradient clipping helps improve the performance of PFL, while it may even hurt that of SFL (e.g., see the 12-th row in Table 8).
- 2) The fitting max norm for the case with high data heterogeneity is larger than that with low data heterogeneity. This is suitable for both algorithms. (e.g., see the 12, 24-th rows in Table 8)
- 3) The fitting max norm for the case with more local update steps is larger than that with less local update steps. This is suitable for both algorithms. (e.g., see the 4, 8, 12-th rows in Table 8)
- 4) Gradient clipping with smaller values of the max norm exhibits a preference for a larger learning rate. This means that using gradient clipping makes the best learning rate larger. This phenomenon is more obvious when choosing smaller values of the max norm (see Table 7).
- 5) The fitting max norm is additionally affected by the model architecture, model size, and so on.

Finally, taking into account the experimental results and convenience, we set the max norm of gradient clipping to 10 for PFL and 50 for SFL for all settings in this paper.

Table 7: Test accuracies when using gradient clipping with various values of the max norm for VGG-9 on CIFAR-10. Other settings without being stated explicitly are identical to that in the main body. The results are computed over the last 40 training rounds (with 1000 training rounds in total). The highest test accuracy among different learning rates is marked in cyan for both algorithms.

Setting					$\frac{10^{-0.5} \text{SFI}}{10^{-0.5}}$	•			
Setting	PFL	10 2.0	10 110	10 110	10 %   SFI	210 2.0	10 2.0	10 1.0	10 1.0
VGG-9, $C = 1$ , $K = 5$ , w/o clip	$\infty$	25.43	30.95	30.63	$10.00 \mid \infty$	43.93	53.79	57.69	10.00
VGG-9, $C = 1, K = 5$ , w/ clip	20	21.92	31.04	32.41	24.99   100		53.79	57.69	10.00
VGG-9, $C = 1, K = 5$ , w/ clip	10	12.51	25.67	34.89	28.77   50	43.79	53.73	58.63	10.00
VGG-9, $C = 1$ , $K = 5$ , w/ clip	5	10.54	16.72	27.01	35.11   20	43.12	53.17	57.96	10.00
VGG-9, $C = 1$ , $K = 20$ , w/o clip	$ \infty $	24.23	27.53	26.91	$10.00 \mid \infty$	35.63	10.00	10.00	10.00
VGG-9, $C = 1$ , $K = 20$ , w/ clip	20	19.44	27.60	26.41	15.00 100	35.63	10.00	10.00	10.00
VGG-9, $C = 1$ , $K = 20$ , w/ clip	10	11.51	22.81	28.79	21.10 50	34.55	27.11	10.00	10.00
VGG-9, $C = 1$ , $K = 20$ , w/ clip	5	10.39	14.56	22.48	27.26 20	30.49	10.00	10.00	10.00
$\overline{\text{VGG-9}, C = 1, K = 50, \text{w/o clip}}$	$ \infty $	22.44	23.70	20.97	10.00  ∞	25.11	10.00	10.00	10.00
VGG-9, $C = 1$ , $K = 50$ , w/ clip	20	17.82	23.80	20.72	10.00 100	25.11	10.00	10.00	10.00
VGG-9, $C = 1$ , $K = 50$ , w/ clip	10	10.14	20.58	21.95	10.00   50	23.41	10.00	10.00	10.00
VGG-9, $C = 1$ , $K = 50$ , w/ clip	5	10.31	10.44	18.25	18.02   20	18.27	10.00	10.00	10.00
$\overline{\text{VGG-9, } C = 2, K = 5, \text{ w/o clip}}$	$ \infty $	41.36	51.34	55.22	10.00  ∞	58.33	69.14	71.58	10.00
VGG-9, $C = 2$ , $K = 5$ , w/ clip	20	41.46	51.30	56.54	47.47 100	58.33	69.14	71.58	10.00
VGG-9, $C = 2$ , $K = 5$ , w/ clip	10	38.50	50.99	57.09	53.46 50	58.35	68.75	71.24	10.00
VGG-9, $C = 2$ , $K = 5$ , w/ clip	5	26.07	46.49	58.26	56.71 20	57.81	69.17	70.94	10.00
$\overline{\text{VGG-9}, C = 2, K = 20, \text{ w/o clip}}$	$ \infty $	55.64	64.04	10.00	10.00  ∞	60.56	67.70	64.94	10.00
VGG-9, $C = 2$ , $K = 20$ , w/ clip	20	55.70	64.14	66.57	10.00 100	59.48	68.11	64.94	10.00
VGG-9, $C = 2$ , $K = 20$ , w/ clip	10	54.70	63.97	68.07	61.92   50	60.82	67.93	66.50	10.00
VGG-9, $C = 2$ , $K = 20$ , w/ clip	5	47.32	61.61	67.11	63.56 20	58.36	67.65	67.74	10.00
$\overline{\text{VGG-9}, C = 2, K = 50, \text{w/o clip}}$	$ \infty $	63.93	67.85	10.00	10.00  ∞	61.93	68.05	61.77	10.00
VGG-9, $C = 2$ , $K = 50$ , w/ clip	20	63.94	68.26	67.15	59.46 100	62.36	67.01	62.84	10.00
VGG-9, $C = 2$ , $K = 50$ , w/ clip	10	62.72	67.57	69.11	64.21   50	62.27	67.52	62.59	10.00
VGG-9, $C = 2$ , $K = 50$ , w/ clip	5	58.52	65.34	66.77	64.75 20	59.80	68.72	64.26	38.22

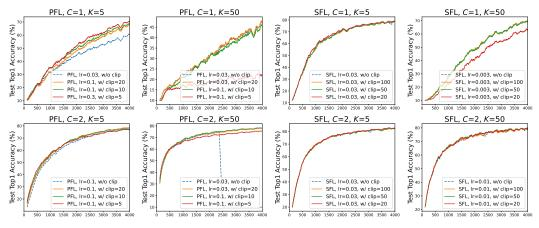


Figure 10: The corresponding training curves of Table 8 (VGG-9 on CIFAR-10).

Table 8: The best learning rate (selected in Table 7) and its corresponding test accuracies in the short run (1000 training rounds) and in the long run (4000 training rounds). The results are computed over the last 40 training rounds in the short run (the 5-th, 9-th columns) and 100 training rounds in the long run (the 6-th, 10-th columns). That the algorithms diverge when without gradient clipping makes the result with  $^{\dagger}$ . The results that deviate from the vanilla case (w/o gradient clipping) considerably (more than 2%) are marked in magenta and teal.

	Setting	PFL	Lr	Acc.	Acc.	SFL	Lr	Acc.	Acc.
	$\{ CIFAR-10, C=1 \}$								
1	VGG-9, $K = 5$ , w/o clip	$ \infty $	$10^{-1.5}$		60.75	$\infty$	$10^{-1.5}$	57.69	78.56
2	VGG-9, $K = 5$ , w/ clip	20	$10^{-1.0}$		67.97 (+7.2)		$10^{-1.5}$		78.75
3	VGG-9, $K = 5$ , w/ clip	10			69.10 (+8.4)		$10^{-1.5}$		78.56
4	VGG-9, $K = 5$ , w/ clip	5	$10^{-0.5}$	35.11 (+4.2)	71.07 (+10.3)	20	$10^{-1.5}$	57.96	79.06
5	VGG-9, $K=20$ , w/o clip	$ \infty $	$10^{-1.5}$	-7.00	56.89		$10^{-2.5}$		72.90
	VGG-9, $K = 20$ , w/ clip	20	$10^{-1.5}$		57.01		$10^{-2.5}$		73.06
	VGG-9, $K = 20$ , w/ clip	10	$10^{-1.0}$		64.11 (+7.2)		$10^{-2.5}$		73.16
8	VGG-9, $K = 20$ , w/ clip	5	$10^{-0.5}$	27.26	62.31 (+5.4)	20	$10^{-2.5}$	30.49 (-5.1)	69.66 (-3.2)
9	VGG-9, $K = 50$ , w/o clip	$ \infty $	$10^{-1.5}$	23.70	48.29	$\infty$	$10^{-2.5}$	25.11	69.10
	VGG-9, $K = 50$ , w/ clip	20	$10^{-1.5}$	23.80	47.64	100	$10^{-2.5}$	25.11	69.01
11	VGG-9, $K = 50$ , w/ clip	10	$10^{-1.0}$	21.95	46.21 (-2.1)	50	$10^{-2.5}$	23.41	68.71
12	VGG-9, $K = 50$ , w/ clip	5	$10^{-1.0}$	18.25 (-5.5)	22.58 (-25.7)	20	$10^{-2.5}$	18.27 (-6.8)	62.70 (-6.4)
				{CIFAR-10,	C = 2				
13	VGG-9, $K = 5$ , w/o clip	$ \infty $	$10^{-1.0}$		76.98		$10^{-1.5}$		82.09
14	VGG-9, $K = 5$ , w/ clip	20	$10^{-1.0}$		78.28		$10^{-1.5}$		82.17
15	VGG-9, $K = 5$ , w/ clip	10	$10^{-1.0}$		78.18		$10^{-1.5}$		82.18
16	VGG-9, $K = 5$ , w/ clip	5	$10^{-1.0}$	58.26 (+3.0)	76.69	20	$10^{-1.5}$	70.94	82.48
17	VGG-9, $K = 20$ , w/o clip	$ \infty $	$10^{-1.5}$	64.04	77.21	$\infty$	$10^{-2.0}$	67.70	81.31
18	VGG-9, $K = 20$ , w/ clip			66.57 (+2.5)			$10^{-2.0}$		82.08
19	VGG-9, $K = 20$ , w/ clip	10	$10^{-1.0}$	68.07 (+4.0)	78.85	50	$10^{-2.0}$	67.93	81.50
20	VGG-9, $K = 20$ , w/ clip	5	$10^{-1.0}$	67.11 (+3.1)	76.66	20	$10^{-1.5}$	67.74	77.59 (-3.7)
21	VGG-9, $K = 50$ , w/o clip	$ \infty $	$10^{-1.5}$		10.00 <sup>†</sup>		$10^{-2.0}$		79.30
22	VGG-9, $K = 50$ , w/ clip	20	$10^{-1.5}$		77.83		$10^{-2.0}$		78.88
23	VGG-9, $K = 50$ , w/ clip	10	$10^{-1.0}$		78.13		$10^{-2.0}$		79.42
24	VGG-9, $K = 50$ , w/ clip	5	$10^{-1.0}$	66.77	75.42	20	$10^{-2.0}$	68.72	78.51

#### H.3 Grid search

We use the grid search to find the best learning rate on one random seed "1234". Since we have observed that the best learning rate of PFL is smaller than SFL empirically, the grid for PFL is  $\{10^{-2.0}, 10^{-1.5}, 10^{-1.0}, 10^{-0.5}\}$  ( $\{0.01, 0.03, 0.1, 0.3\}$  in fact) and the grid for SFL is  $\{10^{-2.5}, 10^{-2.0}, 10^{-1.5}, 10^{-1.0}\}$  ( $\{0.003, 0.01, 0.03, 0.1\}$  in fact). We use these grids for all tasks in this paper, including MNIST and FMNIST in the next subsection.

One practical method used in Jhunjhunwala et al. (2023) to find the best learning rate is running the algorithms for a fewer training rounds and then comparing the short-run results by some metrics (e.g., training accuracy) when the computation resources are restrictive and the task is complex (e.g., CIFAR-10). However, we should pay attention to whether the chosen learning rates are appropriate in the specific scenarios, as the best learning rate in the short run may not be the best in the long run. One alternative method is using the short-run results to find some alternatives (coarse-grained search) and then using the long-run results to find the best one (fine-grained search).

In this paper, for CIFAR-10 and CINIC-10, we run the algorithms for 1000 training rounds to find the candidate learning rates (with a less then 3% difference to the best result in test accuracy), called as coarse-grained search; and then run the algorithms for 4000 training rounds with the candidate learning rates to find the best learning rate (with the highest test accuracy), called as fine-grained search. The max norm of gradient clipping is set to 10 for PFL and 50 for SFL for all settings (see subsection H.2). Other hyperparameters are identical to that in the main body.

The results of the coarse-grained search are collected in Figure 12, Table 10. Taking the setting training VGG-9 on CIFAR-10 as an example. We first find the candidate learning rates, whose short-run test accuracies are only 3% or less below the best accuracy. The candidate learning rates are summarized in Table 9. The training curves are in Figure 11. We then find the best learning rate, whose long-run test accuracy is the highest among the candidate learning rates. The final best learning rates are in Table 9. For fine-grained search of other settings, please refer to the code.

Table 9: Best learning rates found by the fine-grained search. The candidate learning rates are collected in the cell and the correspond long-run test accuracies are in the parentheses. According to the long-run test accuracies, we keep the best learning rate and cross out the others.

Settings	PFL	SFL
CIFAR-10, VGG-9, $C = 1$ , $K = 5$	0.1	0.03
CIFAR-10, VGG-9, $C = 1$ , $K = 20$	0.1	0.003
CIFAR-10, VGG-9, $C = 1, K = 50$	<del>0.03 (28.72)</del> , 0.1 (46.21)	0.003
CIFAR-10, VGG-9, $C = 2, K = 5$	0.1	<del>0.01 (82.05)</del> , 0.03 (82.18)
CIFAR-10, VGG-9, $C = 2$ , $K = 20$	0.1	0.01 (81.50), <del>0.03 (78.35)</del>
CIFAR-10, VGG-9, $C = 2$ , $K = 50$	<del>0.03 (76.14)</del> , 0.1 (78.13)	0.01

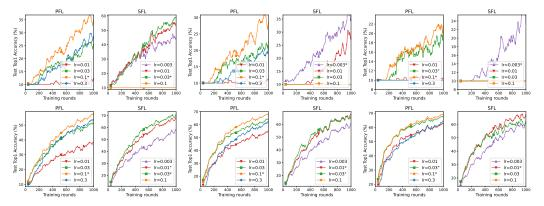


Figure 11: The corresponding training curves of Table 9. We mark the best learning rate in the short run with "\*" and other candidate learning rates with """ in the legend. The top row shows the first three settings and the bottom row shows the last three settings in Table 9.

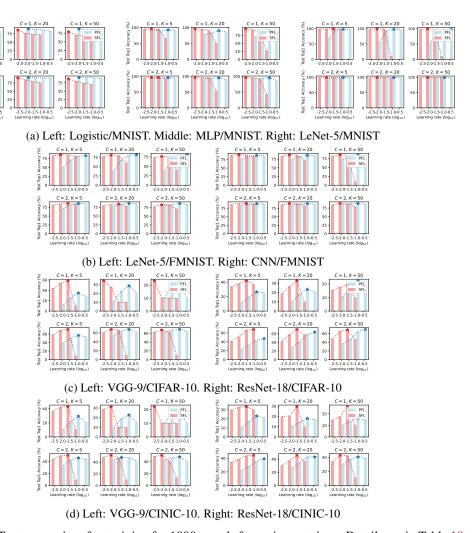


Figure 12: Test accuracies after training for 1000 rounds for various settings. Details are in Table 10.

## **H.4** More experimental results

More experimental results are provided in this subsection. These include results on MNIST (LeCun et al., 1998), FMNIST (Xiao et al., 2017) and additional results on CIFAR-10 and CINIC-10.

Setup on MNIST and FMNIST. We consider five additional tasks: 1) training Logistic Regression on MNIST, 2) training Multi-Layer Perceptron (MLP) on MNIST, 3) training LeNet-5 (LeCun et al., 1998) on MNIST, 4) training LeNet-5 on FMNIST, 5) training CNN on FMNIST. We partition the training sets of both MNIST and FMNIST into 500 clients by extended Dirichlet strategy C=1 and C=2 (with  $\alpha=10.0$ ) and spare the test sets for computing test accuracy. We apply gradient clipping with the max norm of 10 for PFL and 50 for SFL. We find the best learning rate by grid search. This is done by running algorithms for 1000 training rounds and choosing the learning rate that achieves the highest test accuracy averaged over the last 40 training rounds. Note that since tasks on MNIST/FMNIST are quite simpler than that on CIFAR-10/CINIC-10, we do not use the coarse, fine-grained search. The results of grid search are given in Table 10. Other hyperparameters without being stated explicitly are identical to that of CIFAR-10/CINIC-10 in the main body.

Results of MNIST and FMNIST. The results of these five tasks are in Figures 13, 14 and Table 11. In the tasks MNIST/MLP, MNIST/LeNet-5, FMNIST/CNN, the performance of SFL is better when C=1, which is consistent with the analysis in Subsection 4.2. However, we note that SFL shows worse even when C=1 in simpler tasks MNIST/Logistic and FMNIST/LeNet-5, especially when K is large. This may be because the (objective function) heterogeneity on simple models and datasets is limited even with extreme data distributions (i.e., C=1). Thus, more extensive experiments are still required before drawing conclusions, which is beyond the scope of this paper.

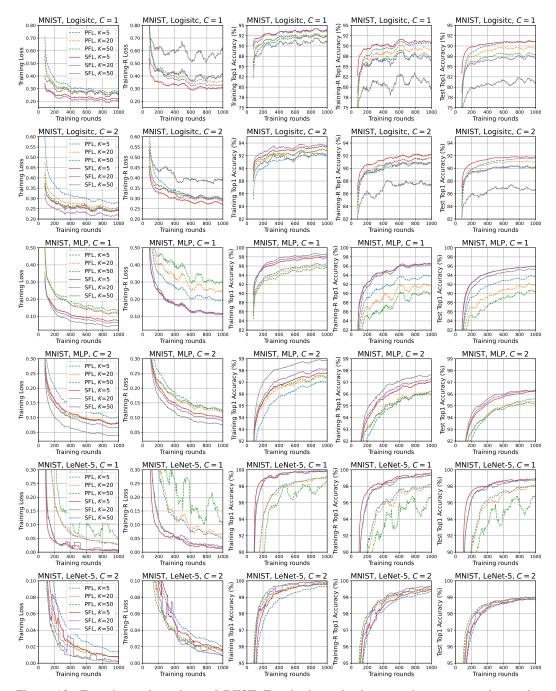


Figure 13: Experimental results on MNIST. For the best viewing experience, we apply moving average over a window length of 8% of the data points. Note that "Traning Loss/Accuracy" are computed over the training data of participating clients, "Training-R Loss/Accuracy" are computed over the training data of random clients and "Test Accuracy" are computed over the original test set.

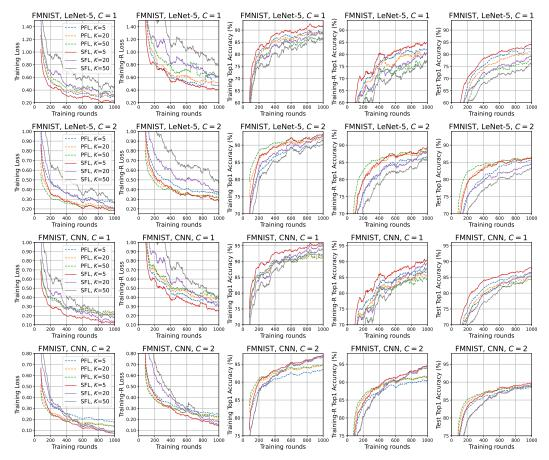


Figure 14: Experimental results on FMNIST. For the best viewing experience, we apply moving average over a window length of 8% of the data points. Note that "Traning Loss/Accuracy" are computed over the training data of participating clients, "Training-R Loss/Accuracy" are computed over the training data of random clients and "Test Accuracy" are computed over the original test set.

Table 10: Test accuracy results of grid searches for various settings. The results are computed over the last 40 training rounds (with 1000 training rounds in total). The highest test accuracy among different learning rates is marked in cyan for both algorithms.

Setting		PI	FL		SFL				
Setting	$10^{-2.0}$	$10^{-1.5}$	$10^{-1.0}$	$10^{-0.5}$	$10^{-2.5}$	$10^{-2.0}$	$10^{-1.5}$	$10^{-1.0}$	
MNIST, Logistic, $C = 1, K = 5$	90.95	89.81	87.78	84.33	90.68	87.05	81.38	78.27	
MNIST, Logistic, $C = 1$ , $K = 20$	88.98	87.00	86.06	82.49	85.87	76.88	72.82	72.14	
MNIST, Logistic, $C = 1$ , $K = 50$	86.99	85.50	85.52	81.77	78.45	69.67	67.00	67.09	
MNIST, Logistic, $C = 2$ , $K = 5$	91.72	91.48	90.70	89.84	91.97	90.79	86.68	82.43	
MNIST, Logistic, $C = 2$ , $K = 20$	91.31	90.54	90.10	89.66	90.29	84.86	78.94	75.18	
MNIST, Logistic, $C = 2$ , $K = 50$	90.69	89.89	89.78	89.20	86.45	79.24	73.89	70.85	
MNIST, MLP, $C = 1$ , $K = 5$	91.47	89.51	93.06	91.68	95.13	95.74	95.22	67.44	
MNIST, MLP, $C = 1$ , $K = 20$	78.70	82.53	90.89	87.46	95.79	94.79	91.24	51.06	
MNIST, MLP, $C = 1$ , $K = 50$	71.61	78.20	88.73	85.52	94.83	92.46	84.62	26.71	
MNIST, MLP, $C = 2$ , $K = 5$	93.32	94.35	95.66	94.58	95.40	96.14	96.14	93.00	
MNIST, MLP, $C = 2$ , $K = 20$	93.18	94.59	95.62	90.42	96.33	96.25	95.24	55.47	
MNIST, MLP, $C = 2$ , $K = 50$	93.40	94.40	95.28	87.78	96.34	95.36	91.99	43.36	
MNIST, LeNet-5, $C = 1$ , $K = 5$	68.72	95.46	98.07	98.05	98.28	98.76	98.91	98.29	
MNIST, LeNet-5, $C = 1$ , $K = 20$	58.20	94.30	98.02	97.41	98.43	98.94	98.68	9.84	
MNIST, LeNet-5, $C = 1$ , $K = 50$	53.61	93.00	97.23	97.49	98.60	98.77	97.98	9.95	
MNIST, LeNet-5, $C = 2$ , $K = 5$	96.40	98.43	98.90	98.67	98.62	98.95	98.91	98.55	
MNIST, LeNet-5, $C = 2$ , $K = 20$	97.88	98.69	98.86	98.50	98.94	99.17	98.96	97.74	
MNIST, LeNet-5, $C = 2$ , $K = 50$	98.07	98.65	98.93	98.12	98.95	98.99	98.85	97.88	
FMNIST, LeNet-5, $C = 1$ , $K = 5$	50.88	71.24	81.83	83.26	82.76	85.34	85.31	82.02	
FMNIST, LeNet-5, $C = 1$ , $K = 20$	39.64	69.26	80.73	81.74	78.44	80.84	80.24	61.50	
FMNIST, LeNet-5, $C = 1$ , $K = 50$	37.56	68.40	79.73	80.53	73.84	76.51	75.95	42.07	
FMNIST, LeNet-5, $C = 2$ , $K = 5$	70.59	81.00	85.44	85.16	80.94	84.51	85.59	83.83	
FMNIST, LeNet-5, $C = 2$ , $K = 20$	77.85	84.00	85.70	85.00	80.09	83.20	83.88	77.65	
FMNIST, LeNet-5, $C = 2$ , $K = 50$	81.24	84.17	86.33	84.36	77.73	82.53	81.39	71.13	
FMNIST, CNN, $C = 1$ , $K = 5$	75.57	83.44	86.98	86.40	86.83	88.66	87.82	85.01	
FMNIST, CNN, $C = 1$ , $K = 20$	73.84	82.17	85.86	85.11	83.62	87.37	86.14	73.85	
FMNIST, CNN, $C = 1$ , $K = 50$	72.94	81.26	84.67	82.41	81.75	85.39	82.42	10.00	
FMNIST, CNN, $C = 2$ , $K = 5$	83.20	86.58	88.26	87.24	86.41	88.71	89.19	87.06	
FMNIST, CNN, $C = 2$ , $K = 20$	85.12	87.46	88.80	87.08	85.39	89.24	88.48	83.65	
FMNIST, CNN, $C = 2$ , $K = 50$	85.93	87.82	88.61	86.64	85.53	88.63	87.12	79.50	
CIFAR-10, VGG-9, $C = 1, K = 5$	12.51	25.67	34.89	28.77	43.79	53.73	58.63	10.00	
CIFAR-10, VGG-9, $C = 1, K = 20$	11.51	22.81	28.79	21.10	34.55	27.11	10.00	10.00	
CIFAR-10, VGG-9, $C = 1, K = 50$	10.14	20.58	21.95	10.00	23.41	10.00	10.00	10.00	
CIFAR-10, VGG-9, $C = 2$ , $K = 5$	38.50	50.99	57.09	53.46	58.35	68.75	71.24	10.00	
CIFAR-10, VGG-9, $C = 2$ , $K = 20$	54.70	63.97	68.07	61.92	60.82	67.93	66.50	10.00	
CIFAR-10, VGG-9, $C = 2$ , $K = 50$	62.72	67.57	69.11	64.21	62.27	67.52	62.59	10.00	
CIFAR-10, ResNet-18, $C = 1$ , $K = 5$	11.46	19.72	26.50	25.45	33.49	37.77	42.04	36.59	
CIFAR-10, ResNet-18, $C = 1, K = 20$	10.56	18.48	23.41	20.86	18.99	26.41	32.70	10.00	
CIFAR-10, ResNet-18, $C = 1$ , $K = 50$	10.55	17.39	22.42	17.86	15.46	17.57	19.39	10.00	
CIFAR-10, ResNet-18, $C = 2$ , $K = 5$	23.45	32.71	43.24	47.45	41.24	51.51	65.86	68.17	
CIFAR-10, ResNet-18, $C = 2$ , $K = 20$	28.02	42.36		64.03	42.83	58.43	70.55	58.29	
CIFAR-10, ResNet-18, $C = 2$ , $K = 50$	36.22	46.69	64.75	69.71	47.57	65.33	68.40	46.80	
CINIC-10, VGG-9, $C = 1, K = 5$	10.36	22.56	29.58	21.02	36.87	42.26	43.27	10.00	
CINIC-10, VGG-9, $C = 1$ , $K = 20$	10.13	19.09	22.83	15.00	28.88	31.54	10.00	10.00	
CINIC-10, VGG-9, $C = 1$ , $K = 50$	10.37	16.85	17.92	10.00	22.12	10.00	10.00	10.00	
CINIC-10, VGG-9, $C = 2$ , $K = 5$	33.52	42.24	46.12	43.43	43.64	49.28	50.64	10.00	
CINIC-10, VGG-9, $C = 2$ , $K = 20$	44.04	48.26	47.80	42.40	48.54	52.10	47.55	10.00	
CINIC-10, VGG-9, $C = 2$ , $K = 50$	42.87	46.93	48.29	40.75	48.93	51.11	41.19	13.04	
CINIC-10, ResNet-18, $C = 1, K = 5$	10.64	17.16	23.15	21.37	29.52	32.70	33.55	29.92	
CINIC-10, ResNet-18, $C = 1, K = 20$	10.29	14.65	18.01	16.68	19.91	20.42	29.57	10.00	
CINIC-10, ResNet-18, $C = 1$ , $K = 50$	10.18	13.65	16.27	14.35	14.56	17.72	26.30	10.00	
	22.50	28.03	35.78	39.35	34.06	38.73	43.57	44.67	
	22.59				l				
CINIC-10, ResNet-18, $C = 2$ , $K = 5$ CINIC-10, ResNet-18, $C = 2$ , $K = 20$ CINIC-10, ResNet-18, $C = 2$ , $K = 50$	27.18 30.36	34.74 37.05	43.40	43.46 38.90	30.27 33.77	37.96	46.13	36.81	

Table 11: Test accuracy results for various settings. We run PFL and SFL for 1000 training rounds for MNIST and FMNIST and 4000 training rounds for CIFAR-10 and CINIC-10 with 3 different random seeds. The results are computed over the random seeds and the last 40 training rounds for MNIST and FMNIST and the last 100 training rounds for CIFAR-10 and CINIC-10. The better results (with more than 1% advantage for MNIST/FMNIST and 2% advantage for CIFAR-10/CINIC-10) between PFL and SFL in each setting are marked in color.

	Setup			C = 1			C = 2	_
Dataset	Model	Method	K = 5	K = 20	K = 50	K = 5	K = 20	K = 50
	Logistic	PFL SFL	,	$89.46{\scriptstyle \pm 1.20}\atop 87.11{\scriptstyle \pm 2.09}$	0			$90.46 \scriptstyle{\pm 0.86} \\ 86.52 \scriptstyle{\pm 2.41}$
MNIST	MLP	PFL SFL	,	$91.84{\scriptstyle\pm2.20}\atop95.90{\scriptstyle\pm0.44}$		, <u>-</u>	/ C	$95.34 \scriptstyle{\pm 0.51} \\ 96.35 \scriptstyle{\pm 0.32}$
	LeNet-5	PFL SFL	/	$98.02 \scriptstyle{\pm 0.63} \\ 98.87 \scriptstyle{\pm 0.19}$	, , ,			$98.98 \scriptstyle{\pm 0.11} \\ 98.99 \scriptstyle{\pm 0.10}$
FMNIST	LeNet-5	PFL SFL		$81.09{\scriptstyle \pm 3.19}\atop 79.39{\scriptstyle \pm 2.59}$				$86.58 \scriptstyle{\pm 0.88} \\ 83.58 \scriptstyle{\pm 2.55}$
	CNN	PFL SFL		$85.40{\scriptstyle \pm 2.07}\atop 86.75{\scriptstyle \pm 1.39}$		00.00	071-02000	$89.10{\scriptstyle \pm 0.89}\atop89.05{\scriptstyle \pm 1.27}$
CIFAR-10	VGG-9	PFL SFL	· · · · · · · · · · · · · · · · · · ·	$62.00{\scriptstyle \pm 4.90}\atop {\color{red} 72.61}{\scriptstyle \pm 3.27}$				$78.01{\scriptstyle\pm1.50\atop79.67{\scriptstyle\pm2.30}}$
	ResNet-18	PFL SFL		$44.58{\scriptstyle \pm 4.79}\atop {\color{red} 76.97}{\scriptstyle \pm 4.82}$				$79.88{\scriptstyle\pm2.18\atop 79.38{\scriptstyle\pm4.49}}$
CINIC-10	VGG-9	PFL SFL		45.98±4.29 58.71±0.98				$\begin{array}{c} 52.04 \scriptstyle{\pm 0.79} \\ 56.87 \scriptstyle{\pm 1.42} \end{array}$
	ResNet-18	PFL SFL	.1.12 ±20	33.19±4.73 51.84±2.15	<b>=</b> , 1 ±,			$46.99{\scriptstyle\pm1.73\atop \color{red} \bf56.28{\scriptstyle\pm2.32}}$

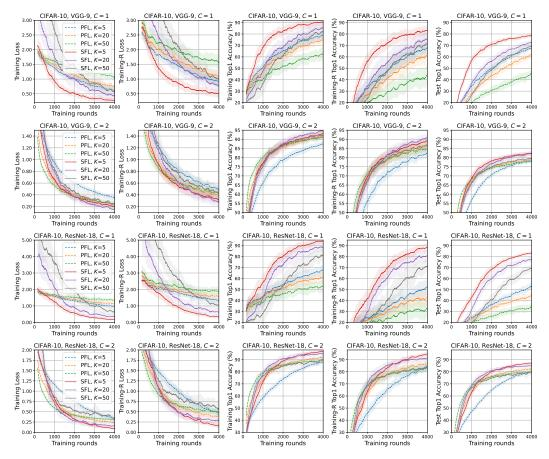


Figure 15: Experimental results on CIFAR-10. For the best viewing experience, we apply moving average over a window length of 4% of the data points. Note that "Training Loss/Accuracy" are computed over the training data of participating clients, "Training-R Loss/Accuracy" are computed over the training data of random clients and "Test Accuracy" are computed over the original test set. The shaded areas show the standard deviation with 3 random seeds.

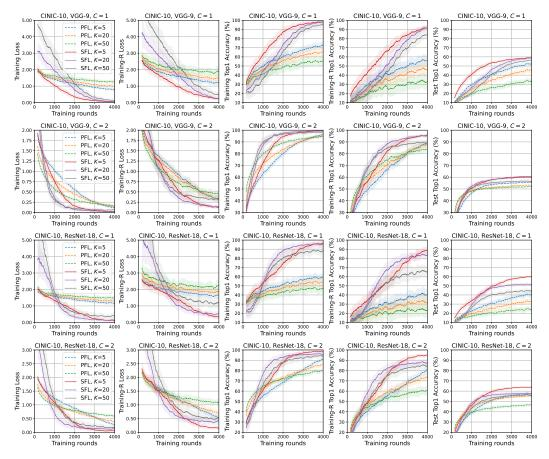


Figure 16: Experimental results on CINIC-10. For the best viewing experience, we apply moving average over a window length of 4% of the data points. Note that "Traning Loss/Accuracy" are computed over the training data of participating clients, "Training-R Loss/Accuracy" are computed over the training data of random clients and "Test Accuracy" are computed over the original test set. The shaded areas show the standard deviation with 3 random seeds.