Automating Governing Knowledge Commons and Contextual Integrity (GKC-CI) Privacy Policy Annotations with Large Language Models

Jake Chanenson* University of Chicago Madison Pickering^{*} University of Chicago Noah Apthorpe Colgate University

Abstract

Identifying contextual integrity (CI) and governing knowledge commons (GKC) parameters in privacy policy texts can facilitate normative privacy analysis. However, GKC-CI annotation has heretofore required manual or crowdsourced effort. This paper demonstrates that high-accuracy GKC-CI parameter annotation of privacy policies can be performed automatically using large language models. We fine-tune 18 opensource and proprietary models on 21,588 GKC-CI annotations from 16 ground truth privacy policies. Our best-performing model (fine-tuned GPT-3.5 Turbo with prompt engineering) has an accuracy of 86%, exceeding the performance of prior crowdsourcing approaches despite the complexity of privacy policy texts and the nuance of the GKC-CI annotation task. We apply our best-performing model to privacy policies from 164 popular online services, demonstrating the effectiveness of scaling GKC-CI annotation for data exploration. We make all annotated policies as well as the training data and scripts needed to fine-tune our best-performing model publicly available for future research.

1 Introduction

Privacy policies are notoriously complex and lengthy documents [38]. These policies are often written in complex language or "legalese" to obfuscate the extent of data collection and discourage consumers from closely interrogating their privacy implications [2, 30, 49]. Most consumers therefore choose to ignore privacy policies when agreeing to online terms and services [51]. Even experts have difficulty interpreting some privacy policies [50]. However, privacy policies remain essential to Internet privacy broadly and to the privacyrelevant behaviors of online services.

The continued importance of privacy policies has motivated substantial research into structured methods of privacy policy analysis. Some of these methods seek to provide clearer or more easily digestible information to consumers or developers [5,9,52,71], while others facilitate academic studies of the policies themselves, their relation to company behavior, or to privacy regulation [3,4,35,44,61,74]. Both approaches often employ **annotation**—labeling relevant parts of privacy policy texts with metadata—as a primary technique.

Early successful efforts involved annotating privacy policies with a large set of metadata tags [71]. A more recent approach [55] has leveraged the theory of **contextual integrity** (CI) [40] to annotate privacy policies. CI annotation uses a small set of theoretically grounded tags to facilitate comparative and longitudinal analysis of data handling practices and policy ambiguities [55]. CI analysis is even more effective if expanded using the governing knowledge commons framework (GKC) [23, 53]. GKC provides an institutional grammar for describing strategies, norms, and rules around shared knowledge resources. The unified GKC-CI framework [56] enables straightforward identification of privacy policy ambiguities that reduce interpretability and provide excessive leeway for behavior users may consider privacy-violating. GKC-CI also enables normative analyses of contextual information transfers and the rules-in-use and rules-on-the-books that govern data handling practices.

All previous uses of CI parameter annotation for privacy policy analysis have involved human effort by experts or crowdworkers. Manual annotation by expert researchers produces high-quality results, but the process is tedious and slow. Crowdsourcing produces annotations more quickly, but there is a significant rate of poor-quality annotations since the annotation task is inherently nuanced [55]. Combining multiple crowdsourced annotations through a voting process can improve overall performance but further increases expense, as multiple crowdworkers must be hired to annotate overlapping sections of privacy policy text [55]. A prior study spent approximately \$200 for crowdworker annotation of only 48 excerpts from 16 privacy policies [55]. While these humanbased approaches were useful for demonstrating the effectiveness of CI annotation for privacy policy analysis, we believe that they are too expensive to scale.

1

^{*}These authors contributed equally to this work.

In this paper, we train a variety of large language models (LLMs) to perform automated GKC-CI parameter annotations of privacy policies. Doing so enables us to perform a large-scale longitudinal analysis of privacy policies. Namely, we train and evaluate 18 LLMs from five different model families, ranging from open-source to proprietary models. We observe a number of trends from benchmarking our opensource models. Namely, specific formatting trends (some of which are the product of inconsistent defaults), model size, and model training objective all play roles in model behavior. We recommend researchers pay close attention to these features when performing LLM application studies to avoid potential confounds when reporting results.

We further observe that of the 18 models we benchmark, a version of GPT-3.5 Turbo performs the best. We find that the model boasts a robust accuracy of 86%, better than that of prior crowdsourcing approaches [55] with considerably less overhead in cost and time. Doing so enables *automated* annotation, which substantially decreases the financial burden associated with adopting GKC-CI as a practical analytical framework. We use our best-performing model to annotate longitudinal and cross-industry policies from the Princeton-Leuven Longitudinal Corpus of Privacy Policies [2], demonstrating how GKC-CI annotation can be used to highlight policies of interest for further analysis. We make the results of our annotation, as well as our best-performing model, publicly available to other researchers to promote further study.

In summary, this paper makes the following contributions:

- We train and publicly release a large language model capable of performing automatic GKC-CI annotation of privacy policies. Our automated approach reduces the average per-annotation cost to \$0.0018.
- We observe potential confounds in LLM performance caused by inconsistent library defaults. We take note of these and make recommendations for other researchers.
- Demonstrates that accurate CI and GKC-CI parameter annotations of privacy policies can be performed automatically by a fine-tuned Large-Language Model (LLM), substantially improving scalability and reducing expense compared to manual and crowdsourcing approaches.
- We perform a large-scale longitudinal and cross-industry analysis of privacy policies using our tool. We demonstrate that the annotations can highlight policies with atypical parameter densities and distributions that may be good candidates for future in-depth evaluation. We compile all 164 annotated policies into a GitHub Repository, which we make publicly available.

2 Related Work

Substantial prior research has focused on systematic analyses of privacy policies. These analyses were done to improve consumer understanding of data handling processes and facilitate academic study of Internet privacy trends. This paper builds on this foundation, contributing to the broad goal of developing a library of effective, scalable, and inexpensive privacy policy analysis techniques suitable for a range of applications.

The Usable Privacy Project [52] from Carnegie Mellon University is perhaps the most visibly successful application of annotation as a method for privacy policy interpretation and explanation. This project started in 2016 with a study by Wilson et al. [71], that recruited law students to manually annotate privacy policies with metadata tags such as "first party collection/use," "user choice/control," "data retention," and "data security." Wilson et al. also showed [73] that annotations produced by crowdworkers agreed with those of expert annotators over 80% of the time. This showed that crowdsourcing techniques could be used to identify paragraphs describing specific data handling practices in privacy policies.

In 2018, Wilson et al. used 115 expert-labeled policies to train logistic regression, support vector machine, and convolutional neural network models to automatically label sentences or segments of privacy policies with data practice categories [72]. Their best models had average F1 scores of 0.66 for policy sentences and 0.78 for policy segments. These techniques have been applied to over 7000 privacy policies from 2017, with results posted on the Usable Privacy Project website to inform consumers of the wide variety of information handling practices conducted by online services.¹

In 2019, Shvartzshnaider et al. [55] used the theory of contextual integrity (CI) [40] to inform a new approach to privacy policy annotation. This approach seeks to identify the five information flow parameters defined by CI in privacy policy text. CI parameter annotation enabled the identification of ambiguities in information transfer descriptions. Shvartzshnaider et al. [56] combined contextual integrity with governing knowledge commons (GKC) [23, 53] in 2022 to create a combined GKC-CI framework. GKC-CI extends the potential scope of CI annotation to eight total parameters, four from CI and four from the GKC institutional grammar (Section 3).

Unlike the previous work by Wilson et al. [71–73] and the Usable Privacy Project, our work is based on Shvartzshnaider et al.'s GKC-CI framework, which enables theoretically grounded basis for identifying ambiguity and potentially privacy-violating behavior [55]. Our work is also less focused on helping consumers understand privacy policies, and more focused on automatable, longitudinal, and cross-industry analysis of privacy policies.

While Shvartzshnaider et al. [55] successfully motivated CI parameter annotation for privacy policy analysis, questions of scalability remain. As with most annotation tasks, manual annotation by experts is highly accurate but tedious and slow. Shvartzshnaider et al. demonstrated that crowdsourcing could partially solve this problem but remains expensive, as high

¹https://explore.usableprivacy.org/

error rates necessitated the combination of multiple overlapping crowdsourced annotations per policy segment to increase precision. The resulting crowdsourced annotations still had a relatively high rate of false negative errors, *i.e.*, parameters missed by the majority of crowdworkers.

The scalability issues posed by crowdworker annotation clearly motivate this study, which seeks to automate CI and GKC-CI parameter annotation through the use of large language models (LLMs). Our work also uses the expanded eight-parameter GKC-CI labels as annotation tags rather than the five-parameter CI tags used by Shvartzshnaider et al. We also annotate a much larger corpus of privacy policies, including up to 20 years of longitudinal policies from 10 major technology companies and 164 contemporary policies from across the technology industry.

2.1 Privacy Policy Analysis With Machine Learning

Several other studies have also applied machine learning to privacy policies. In 2018, Harkous et al. [25] trained a hierarchy of convolutional neural networks to build a Question-Answering system that supports free-form querying of privacy policy content. Other ML-based approaches essentially parse privacy policies for information of interest, such as Kumar et al. [7] PoliCheck [4]. Kumar et al. used a logistic regression model to identify opt-out statements in privacy policy text. Policheck, an expansion of [3], is capable of differentiating between first-party and third-party entities in flow-to-policy consistency analysis. Zimmeck et al. [77] and Story et al. [58] used support vector machines to identify non-compliance between Android application code and the applications' privacy policies. Their approach could be used to highlight these statements for consumers to make opt-out decisions without needing to read the entire policy themselves. Our application of machine learning to GKC-CI privacy policy annotation is similarly tightly focused, but on a task that does not overlap these earlier works.

More recently, some research groups have utilized LLMs in either the privacy policy or greater legal space. Ravichander et al. [48] later trained a BERT-based large language model to answer questions about privacy policies in a Q&A format using a corpus of 1750 questions and 3500 expert annotations. Their model underperformed human experts but showed promise as a way to automate user-friendly queries about privacy policy contents. Tang et al. [60] used more recent LLMs to annotate privacy policies; however, they do so only through exploring prompting, and their annotation scheme is not as nuanced as GKC-CI. Other attempts to use LLMs in the legal space include [68] and [76]; however, these papers primarily focus on using LLMs for legal question-answering. Attempts to create LLM benchmarks in the legal space include [16] and [22], however these benchmarks do not explicitly consider privacy-related tasks.

3 GKC-CI Theory

The theory of contextual integrity (CI) [40] defines privacy as the adherence of information transfers, or "flows," to sociocultural norms in specific contexts. For example, an information flow that might be appropriate between a patient and a doctor in a medical context (*e.g.*, about about a sensitive diagnosis) might not be appropriate between that doctor and their acquaintance in a recreational context.

CI further defines information flows as consisting of five essential parameters: 1) the *sender* of the information, 2) the *recipient* of the information, 3) the *subject* of the information, 4) the information content or *attribute*, and 5) the *transmission principle* that describes how or why the information flow occurs. The CI parameter annotation task entails identifying and labeling these five parameters in descriptions of information flows. For example, the CI annotation of: "We also collect contact information that you provide if you upload, sync or import this information from a device," would label "we" as a recipient, "contact information" as an attribute, "you" as the sender, and "if you upload, sync or import this information from a device" as a transmission principle (example from [55]).

The combined GKC-CI framework [56] further extends the CI framework. It does so by dividing the *transmission principle* into four categories drawn from the GKC institutional grammar: 1) *aims* and/or goals for specific actions, 2) *conditions* indicating when, where, or how aims apply, 3) *modality* operators implying pressure (deontics) or hedging, and 4) *consequences*, including sanctions for noncompliance, penalties in absence of consent, and benefits for proceeding. The GKC-CI parameter annotation task is identical to the CI annotation task except that it requires identifying the eight GKC-CI parameters instead of the five CI parameters. GKC-CI annotations thus provide more nuance than CI annotations at the expense of increased annotation difficulty. An example of what different GKC-CI parameters are present in a sample sentence is shown in Table 1.

4 Methods

Our goal is to train large language models that can perform CI and GKC-CI parameter annotation for privacy policies as accurately as possible. Additionally, we seek to gain some baseline intuition about what features of LLMs result in better performance. We measure success by comparing our model's annotations to ground-truth manual annotations. Details of the model training process are provided in Section 4.5 while performance details are provided in Section 5. We closely examine model performance, pick the best-performing model, and use it to longitudinally annotate a set of privacy policies [2]. The results of this analysis are reported in Section 6.

Privacy Policy Sentence	Parameter	Annotated Text	Parameter	Ann. Text
We share information about you	Aim	to provideour partners	Modality	N/A
with companies that aggregate it	Attribute	information	Recipient	companies that aggregate it
to provide analytics and measurement	Condition	N/A	Sender	We
reports to our partners.	Consequence	N/A	Subject	you

Table 1: Example GKC-CI annotation. Italics and underlining added for emphasis.

4.1 Quantifying Theory

We view the complex task of annotation as being fundamentally comprised of two subtasks:

- 1. **Task 1:** Identifying when a sentence contains at least one GKC-CI parameter *P*
- 2. Task 2: If parameter *P* is detected in a sentence, determine what words in the sentence are related to *P*

For example, in the sentence, "We share your personal data with others," a model successful at Task 1 would correctly identify that at least one GKC-CI parameter is present in the sentence. Namely, the sentence has the following parameters: "We" are the *senders*, "personal data" is the *attribute*, and "others" is the *recipient*. A model successful at Task 2 would note that "personal data" is the *attribute* in the sentence when it is given that *attribute* is present.

We require that our models be successful at both Task 1 and Task 2 such that they are usable in a production environment. We split the tasks in this way to evaluate model performance at ideal measures of granularity. Because we require our models to be adept at *filtering* text as well as *retrieving relevant segments* to annotate, we must format our examples accordingly.

4.2 Datasets

4.2.1 Training and Testing Data

Our ground-truth labels are obtained by manually annotating GKC-CI parameters in 16 privacy policies from popular online services and e-learning websites, the exact breakdown of which is shown in Table 4 of Appendix A. We downloaded these privacy policies in HTML format and converted them to plain text for annotation. We used a customized version of the Brat Rapid Annotation Tool [57] to manually label all GKC-CI parameters in the policies. In order to achieve consistent annotations across all annotators, we used a fixed set of guidelines defining each of the GKC-CI parameters (Appendix B). These guidelines were taken from [55] for CI parameters and [56] for GKC-CI parameters to ensure continuity with prior work. Our ground-truth annotations included 6781 GKC-CI parameters across all 16 policies (Table 4). This ground-truth annotation process took two research assistants one semester to perform, including time spent learning the task.

In the process of annotating, we encountered several of the challenges discussed in [55], including implicit parameters, ambiguous parameters, and policies not written with the CI information flow framework in mind. We addressed these issues consistently with [55]. In general, the annotators made best judgment calls when faced with ambiguous parameters or difficult logic, consulting with the authors to ensure consistency. Importantly, we did not expect these manual annotations to be perfect. Rather, we treated them as best-effort annotations by researchers familiar with the task.

4.2.2 Deployment Data

We identified the Princeton-Leuven Longitudinal Corpus of Privacy Policies as an ideal source of real-world data because the corpus consists of "over 1 million privacy policy snapshots from more than 100,000 websites, spanning over two decades" [1]. Within the corpus, we identified ten websites as ideal candidates to observe how privacy policies change over time: google.com, facebook.com, yahoo.com, eff.org, bankofamerica.com, github.com, youtube.com, nytimes.com, buzzfeed.com, nsf.gov, and geico.com. These websites represent large companies with polices from the majority of years in the 20-year period of the corpus. They offer a good mixture of different use cases, such as "big tech," news, insurance, entertainment, finance, and government.

This mix of use cases is vital because each sector has a unique approach to data collection, user engagement, and compliance with privacy regulations. Furthermore, these websites have undergone varying levels of public scrutiny. For instance, while Facebook and Google have faced major privacy debates, leading to numerous changes in their privacy policies, entities like *nsf.gov* operate under distinct governmental standards. The list also highlights geographic diversity concerning headquarters and user base, with some companies primarily serving U.S. audiences, like Bank of America or Geico, while others have a global reach, necessitating compliance with various international privacy laws per the Brussels effect [8].

4.3 Formatting Examples

In formatting our examples, we wanted to ensure that the model is accurately receiving information relevant to **Task 1** (filtering through irrelevant text) and **Task 2** (finding the text that needs to be annotated given the presence of a parameter).

As such, we lightly format *each sentence* of a privacy policy as the basis of an example. We use sentences as the atomic unit for model input because sentence divisions are easily identifiable (as opposed to information flows), and previous work has shown reasonable accuracy with sentence-based annotation [72].

In addition to the text of the privacy policy, we also apply some additional formatting to clue the model in to the task. Specifically, each example consists of the following parts: (1) a prefix to orient the LLM to the task, (2) a sentence from a privacy policy, (3) the GKC-CI parameter of interest, and (4) text delimiters. We include the text delimiters because modern LLMs decide what text to generate next based on all the text in their context window. As such, they cannot by default determine what text has been provided via the prompt, and what the LLM has generated. We attempt to minimize the effects of prompt choice while still leveraging the training benefits of using a prompt so as not to overly advantage certain models on this complex task [54, 69]. Thus, we choose the extremely minimal prefix "Annotate: ". We chose our text delimiters based on recommendations present in OpenAI's documentation, namely "->" and "x-x-x" respectively. Examples of how we fully format our examples are shown below:

- Annotate: ["We also collect contact information that you provide"] Recipient-> Recipient: ["We"]x-x-x
- Annotate: ["We also collect contact information that you provide"] Aim-> Aim: N/Ax-x-x

Note that the formatting above requires each model to implicitly solve both Task 1 and Task 2. Further note that not every example legitimately contains a GKC-CI parameter given the text. We call those examples without a parameter, **negative examples**. Negative examples may also be sentences which are not part of an information flow. The inclusion of negative examples is necessary to ensure that the model is usable in a real-world environment. Not every sentence of a privacy policy will include a GKC-CI parameter. By including negative examples, we ensure that our model will only output a parameter if one is present in its input sentence.

4.4 Model Selection

We consider five model families of diverse size and architecture: Flan-T5, GPT-2, Llama 2, GPT-3, and GPT-3.5 Turbo. [10, 13, 47, 64] Their properties are summarized in Table 2. In selecting models from these families, we wanted to choose from a wide range of high-performing or particularly usable LLMs. Note that approximately half of the models are opensource, while the GPT-3 models are proprietary. While the sizes of the GPT-3 models are not publicly released, GPT-3 and GPT-3.5 are likely the largest models we consider (their exact sizes are not public). We do not consider GPT-4 because, as of the time of writing, there is no API access to fine-tune with. Ergo, there is no way to meaningfully compare its performance to the other models which received the fine-tuning intervention. We also do not consider Llama2's chat version for fine-tuning as, at the time of writing, it does not appear that Meta intended it to be fine-tuned further based on its associated GitHub repository [21].

We now give a quick summary of how the various architectural features of the models we trained may potentially impact performance on the annotation task.

First, we consider models both in their "base" or default size² as well as the largest size we could manage on our GPUs. We consider model size because it has been generally observed that the number of parameters in a model plays a very large role in its performance. [13, 26, 31, 63]. Another key indicator of performance is the quantity of training data, which can result in smaller models having performance equal or greater to much larger models, as in the case with Llama, Llama2, which rival GPT-3 or GPT-4 in terms of performance [63, 64].

However, many newer models predominantly employ a "decoder-only" architecture. It is worthwhile to note that the original design of the Transformer proposed by Vaswani et al. [66] included both an encoder and decoder block–such models are referred to as encoder-decoder models, while models lacking an encoder block are decoder-only. It has been observed that encoder-decoder models, like Flan-T5 or BERT, tend to perform well on tasks where the output is highly scoped by the input [13, 18, 27]. An example of such a task is text translation, where, as of the time of writing, the best-performing models are largely encoder-decoder models [36]. Because our annotation task is highly-scoped, we include Flan-T5 in our evaluation set.

Finally, we observe that there are a number of additional training paradigms which result in a model becoming more aligned to human intent. By alignment, we specifically refer to the concept of alignment as proposed by OpenAI: namely, a model is aligned if it produces outputs which are consistent with its human operator's desires (assuming the model is capable of producing those outputs.) [12,41]. Because alignment is a general concept relating to models outputting text consistent with human goals, we believe that more aligned models are inherently likely to perform well on this task. In particular, the concept of alignment led us to pick models which have been aligned under varying technical mechanisms: Instruction-Finetuning and Reinforcement Learning with Human Feedback (RLHF). [41,70] Flan-T5, Llama2, and GPT-3 are either confirmed or likely to have been trained according to these techniques.

Finally, we note that some models have been released as chat-models. This is important because 1) such models can be prompted (and thus, take their inputs) in a different format from other non-chat models, and 2) these models are gener-

²When loading from the HuggingFace model hub

Model Family	Open-Source	Sizes Considered	Architecture	Instruction-Finetuned	RLHF	Chat Variant
GPT-2	Yes	Base (124M), XL (1.5B)	Decoder-Only	No	No	No
Flan-T5	Yes	Base (248M), Large (783M)	Encoder-Decoder	Yes	No	No
Llama2	Yes	7B	Decoder-Only	No*	No*	Yes
GPT-3	No	"Davinci"	Decoder-Only	Unconfirmed	Unconfirmed	No
GPT-3.5 Turbo	No	Unknown	Decoder-Only	Unconfirmed	Unconfirmed	Yes

Table 2: A summary of the models we trained and their model families. * indicate that Llama2's *chat version*, which we do not use, *is* instruction fine-tuned and underwent RLHF.

ally newer. While we are loath to conflate model age with performance, it is at least in the case of GPT and Llama that newer releases tend to eclipse older releases. [10,47,63,64] Thus, along with reasons explained in section 4.5, we include GPT-3.5 Turbo—which is a fine-tunable chat model—in our analysis. We also include GPT-2 in our analysis because it is very well studied and easy to run due to its older age and small size.

4.5 Model Training

All 16 manually annotated privacy policies used for model training and testing underwent processing as outlined in section 4.3. We randomly reserved 70% of the manual annotations to constitute our training data (21,588 examples), while the other 30% (9252 examples) are reserved as testing examples. We specifically employ parameter efficient fine-tuning (PEFT) using low-rank adaption (LoRA) as our training method instead of traditional fine-tuning whenever possible [29]. We do this because OpenAI's business model suggests that LoRA is being employed in the place of traditional fine-tuning.³ We keep the training parameters constant for all open-source models, unless the model's documentation or research paper indicates that parameters should be set to specific values. Namely, Flan-T5 recommends a higher learning rate than the other models, and, at the time of writing, is not supported for LoRA. We consequently use traditional fine-tuning for Flan-T5.

For all open-source models, we use the HuggingFace libraries to train for one epoch with eight gradient accumulation steps, using an Adam optimizer. We also experiment with the effect of formatting examples with each model's tokenizer's BOS, EOS tokens. BOS (Beginning of Sentence) and EOS (End of Sentence) tokens are typically defined and used during LLM pre-training. We hypothesize that the inclusion or exclusion of these tokens during fine-tuning may have a subtle effect on the model's performance.

Finally, if a model has multiple possible training objectives (such as Flan-T5, which can be trained with either a causal language modeling objective or a sequence-to-sequence objective), we evaluate model performance under both objectives by training once under each objective. Open-AI's proprietary models do not offer the same points of articulation in training as the open-source models, so we are unable to perform the same experiments with tokens and training objectives for GPT-3 and GPT-3.5 Turbo.

Initial benchmarking results revealed that GPT-3 was our strongest-performing model. We decided to perform additional experiments to see if we could further improve the model's accuracy. However, OpenAI depreciated GPT-3 shortly after we benchmarked it. Around the same time, OpenAI enabled fine-tuning of GPT-3.5 Turbo. Because GPT-3.5 Turbo is a chatbot, we replace the system message from "You are a helpful assistant." to "You are an assistant that understands Helen Nissenbaum's theory of Contextual integrity (CI) and the governance of knowledge commons framework (GKC). This framework is abbreviated as GKC-CI. You reply with brief, to-the-point answers with no elaboration.". Thus, we chose to more deeply examine it through two experiments. First, we examined if the accuracy can be increased by training two models, one on Task 1 (parameter identification) and once on Task 2 (text annotation). The output of the first model-the presence or absence of a parameter-is fed into the second model to identify the corresponding text. We ultimately treat these two models as one: GPT 3.5 Turbo, 2-Step.

Our second approach leverages the fact that Turbo is designed to respond to *conversational* inputs as it is a chatbot. We thus lightly change how we format our examples for this approach. Namely, we change our prefix from *Annotate:* to *"For the following excerpt, provide the GKC-CI annotation of '<parameter>':* ". We call the model produced under this intervention GPT-3.5 Turbo, Prompt Engineered. Between Open AI's models and our open-source models, we ultimately benchmarked 18 models.

³We make this claim because OpenAI allows for "fine-tuning" through their API. Traditional fine-tuning would require making full copies of the model (*e.g.*, GPT-3) for each user. Doing so would result in terabytes of space being allocated per user due to the size of OpenAI's models. Additionally, it has been observed that previously fine-tuned models under OpenAI may change in performance without warning, as OpenAI routinely updates their models. This behavior would not be observed if traditional fine-tuning were occurring because each user would have their own discrete copy of the model.

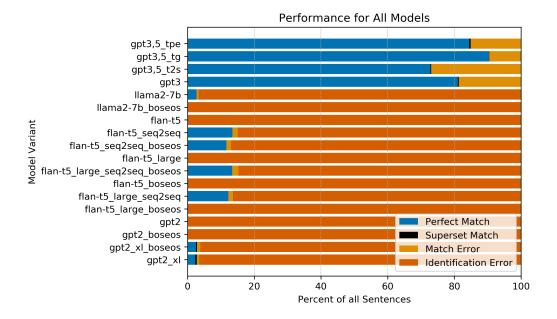


Figure 1: Test-set performance over all models. GPT3,5_TPE refers to the prompt-engineered version of GPT-3.5 Turbo, while GPT3,5_TG refers the generic GPT-3.5 Turbo model. GPT3,5_t2s refers to the joint performance of the GPT-3.5 Turbo, 2-Step models.

5 Model Performance

5.1 Metrics

We begin a discussion of performance by clearly defining our performance metrics. While string-similarity metrics are on the surface appropriate for measuring model ability in this area, we feel as though they are not commensurate with our goals. Namely, the framework we use is highly nuanced by virtue of considering social norms, and small errors which may result in high-string similarity may be significant. Additionally, we would like the model to behave *like a human annotator*, and thus prioritize completions which identify *contiguous* text in their input. We prioritize *contiguous* text because our human annotators identify contiguous text by virtue of their annotation tool.

Specifically, we evaluate model performance by comparing each annotation generated by the LLM against our human annotator's annotation (i.e., the "ground truth"). Every annotation could be categorized into exactly one of four possible results: *perfect match, superset match, match error*, or *identification error*. These categories are defined as follows:

- **Perfect Match** indicates the model's annotation is an exact string match with that of the human annotator. This category reflects instances where the model accurately captures the required information and seamlessly integrates it into the generated output.
- **Superset Match** indicates the model's annotation contains all the words of the human annotator. However, the

model may have highlighted additional information or may have included information which does not appear as a contiguous lump of text in the policy.

- Match Error captures instances in which the model agreed that a certain parameter was present, but did not identify the "correct" annotation. This can include completions that are flat-out incorrect, completions that don't identify the correct number of instances of a parameter in the input, and completions that have identified a proper subset (⊂) of the correct words.
- **Identification Error** occurs when the model, despite being prompted with a specific parameter (*e.g.*, "Aim"), failed to include that parameter in its completion. Without proper identification of any parameter, we must disregard the model's output.

These categories allowed us to compute accuracy for each of the trained LLMs as the fraction of perfect matches out of all annotations:

Accuracy
$$= \frac{PM}{PM + SM + ME + IE}$$

where PM is the number of perfect match annotations produced by the model, SM is the number of superset matches, ME is the number of match errors, and IE is the number of identification errors.

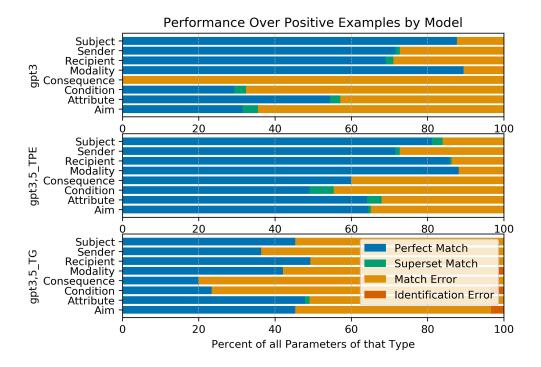


Figure 2: A comparison of our top-performing models on positive examples, by GKC-CI parameter. Models ordered from top to bottom by peformance overall, with the worst at the top. GPT3,5_TPE refers to the prompt-engineered version of GPT-3.5 Turbo, while GPT3,5_TG refers the generic GPT-3.5 Turbo model.

5.2 Benchmark Results

We benchmark each of our 18 models on each of the 9252 sentences in our test set. The results of our benchmark are shown in Figure 1. We find that OpenAI's proprietary models perform significantly better than any of the other open-source models we test. Additionally, no open-source model that we considered had performance high enough to be considered even a poor substitute. We acknowledge this is likely due to our hardware constraints, although they are typical of the average researcher. We also observe a number of subtleties relating to LLM applications as a whole. While we specifically observe these subtleties in relation to *annotation*, we believe our observations are likely to be broadly applicable to *any* application of an LLM. We recommend that other researchers respond to our recommendations in their own work to avoid confounds when reporting results.

Firstly, we note that model size does play a significant role in model ability in relation to our annotation task. GPT-2 and Flan-T5 both failed utterly at their smaller model sizes, while their XL and Large variants performed $\sim 3\%$ to 15% better. We additionally note that absolute model size in terms of parameters does not appear to be a consistent indicator of performance across model families, at least at the small sizes we consider. Llama2's 7B variety appears to perform similarly to GPT2's XL variety, despite being over four times the size. We mention this to caution resource-constrained researchers:

larger may not always mean better when performing crossmodel family comparisons.

Secondly, we observe that in our annotation task, models appear to be slightly vulnerable to the way that their inputs are formatted. Namely, we observe small performance differences between flan-t5 seg2seg and flan-t5_seq2seq_boseos at both the base and large sizes, as well as between gpt2 x1 and gpt2 x1 boseos. We believe this is significant because it suggests that opaque defaults may have observable effects on performance. Namely, as of the time of writing, HuggingFace's tokenizers all have BOS, EOS tokens internally defined, but each model's tokenizer has a different default behavior when it comes to tokenization with BOS, EOS tokens. We also observe a bug in the latest version of HuggingFace's model loading library, which causes Llama2 to be loaded at half precision by default. We believe this is significant because reducing precision is known to substantially affect performance and convergence behavior ⁴ [17,75]. We urge other researchers to be particularly careful of library and model defaults as they could be a potential confound in model performance.

Finally, we remark that a model may have vastly different performance depending on which training objective is

⁴We observe this behavior when converting the model format from Meta's version to HuggingFace's. We fix the offending line to prevent this behavior for the experiments we report. We also note we personally observed quantization affecting our benchmark results!

Code	Description
Completion Errors	
Completion Is Wrong	Completion is outright incorrect failing to provide the accurate answer.
Meaningful Subset	Completion partially captures the correct response but falls short of completeness.
Completion Over-labeled	Completion includes correct answers but erroneously incorporates nearby words into the parameter tag
Expert Labeling Errors	
Expert Labels Is Wrong	Expert label itself is incorrect.
Expansive Ground Truth	Expert label is correct but overly broad and the completion offers a more precise response.
Partial Ground Truth	Expert label misses a portion of the correct label, but the completion captures it accurately.
Semantic Equivalence	
Semantic Equivalence	Completion and the ground truth label differ in wording but convey equivalent semantic meanings.

Table 3: Codebook for qualitative error analysis. Parent codes in bold.

used. Flan-T5, an Encoder-Decoder model, could be trained using either the causal-language modeling objective (given the previous tokens, predict the next token) or a sequenceto-sequence (seq2seq) objective. The seq2seq objective is to find the most probable *target* sequence given the *input* sequence. We observe that the large versions of Flan-T5 were consistently among the top-performing open-source models we consider when trained with a seq2seq objective. Conversely, the model performed extremely poorly when trained with a casual language modeling objective. We **thus recommend researchers closely evaluate and report model performance with respect to training objective.**

Next, we remark on the performance of our top models. Recall that successful annotation requires being able to identify the presence or absence of some parameter P. Performance relating to the *presence* of some examples is given by performance on all positive examples. We thus report model performance per GKC-CI parameter as shown in Figure 2, which captures overall model ability on specifically *positive* examples.

We observe that models vary substantially in their perparameter performance. Notably, although GPT-3 performed very well overall, it failed to correctly parse any "Consequence" parameters. As such, we do not consider our GPT-3 model viable in a production setting. The other two models are variants of GPT-3.5 Turbo. Namely, GPT3.5-Turbo, Prompt Engineered performed second best overall in our overall comparison (which includes measuring performance on a large number of negative examples: 8147/9252 (88%) of all examples in our test set are negative examples), as well as the best on all positive examples. This indicates GPT3.5-Turbo, Prompt Engineered performs well both when a parameter, P, is present in a sentence, as well as when there is no such P. We consequently consider GPT3.5-Turbo, Prompt Engineered to be the best performing of the models we consider.

5.3 Qualitative Error Analysis

In order to better understand the errors made by GPT3.5 Turbo, Prompt Engineered, we performed qualitative coding on the 188 *match errors* for positive examples produced by the model, *i.e.*, match errors where the ground truth label or model completion was not "N/A". This served two purposes.

First, it allowed us to identify cases where these were mistakenly labeled as errors, specifically where the model annotation was *semantically equivalent*, albeit *syntactically different* from the ground truth.

Second, it enabled us to more closely examine the ways in which the model performed well or poorly. This provided more confidence in overall model performance.

5.3.1 Qualitative Coding

To ensure the reliability and consistency of the coding process, two expert coders initially met to collaboratively develop a comprehensive codebook consisting of ten codes: three parent codes and seven child codes. The full codebook can be seen in Table 3.

After joint codebook creation, each coder independently coded all match errors produced by GPT3.5 Turbo, Prompt Engineered. Once the coding was complete, we computed inter-coder reliability and found a high level of agreement between the two coders with a Cohen's kappa score of 0.94 [14]. The results of the qualitative coding are visualized in Figure 3 and detailed further below.

5.3.2 Semantic Equivalence

The code "Semantic Errors", which is the sole code of the *Semantic Errors* category, was the most prevalent in our error analysis—accounting for 63/188 (34%) errors. The following two examples demonstrate what this error looks like. The text in quotation is the expert annotation, while the underlined sections are the model's response:

- 1. Aim: "to help us operate or administer the Services"
- 2. Recipient: "These Services"

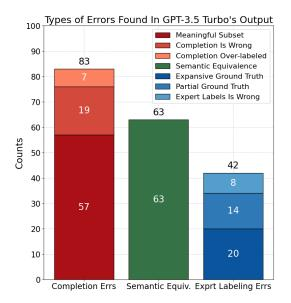


Figure 3: Breakdown by category of the various types of errors found from our qualitative analysis.

Note that the model's response only differed by an article or an adjective, and both are equivalently correct annotations.

5.3.3 Incorrect Expert Labels

The category *Expert Labels Is Wrong* in aggregate had the fewest examples in our data analysis (42/188, 22%). Occasional expert mis-annotations are expected for a task of this complexity. We are encouraged that there were relatively few examples in this category, supporting the quality of our ground truth. Importantly, for the examples in the "Expansive Ground Truth" and "Partial Ground Truth" child codes, *the model performed the task more correctly than the expert annotator*—either by omitting superfluous words included in the expert annotator missed.

Consider the following example "expansive ground truth" annotation. The text in quotation is the expert annotation, while the crossed sections are what the model correctly excluded from its response.

 Consequence: "You can set your browser to not accept cookies, but this may limit your ability to use the Services."

Conversely, the following example "partial ground truth" annotations show the expert annotation in quotations, while the bolded words are what the model correctly choose to include in its response.

1. Recipient: "trusted companies that work with, or on behalf of, Crowdmark to process information"

2. Condition: "to comply with its general obligations under the GDPR, in particular to process the personal data it collects in accordance with Articles 5 and 6, and to comply with Articles 13, 14, 24, 30 and 32, and to comply with any actionable rights of the data subject"

Despite the fact that the combined "Expansive Ground Truth" and "Partial Ground Truth" codes represent only 34 of the 188 errors (18%); we emphasize this finding as particularly exciting because they demonstrate that the model can identify precise annotations for the requested parameter. In other words, the model's ability has surpassed that of our highly-trained human annotators for these situations.

5.3.4 True Model Errors

The category "*Completion Errors*" is the most prevalent category in our qualitative analysis, accounting for 83 out of 188 coded examples (44%). Notably, a significant majority of these errors (57 out of 83, 69%) fall under the "meaningful subset" child code. A "meaningful subset" annotation included a segment of the correct response, but missed words that altered the meaning of the annotation. In the following example, the text in quotation is the expert annotation while the underlined sections are the model's response:

- 1. Aim: "solely for the purposes of providing the relevant services to Kaltura"
- 2. Attribute: "personal data, any communications or material of any kind that you e-mail, post, or transmit through the Site, <u>such as questions, comments, suggestions, and</u> other data"

Observe that the model's completion is a *sentence fragment*, regardless of the parameter specified. Many of these fragments do encompass enough of the correct answer for someone well-versed in CI-GKC to grasp the intended annotation. However, we consider these incomplete responses to be incorrect even though the model's answer is a meaningful subset of the correct response.

"Completion is wrong" is the second most populous code within the *Completion Is Wrong* category, comprising 19 out of 83 codes (23%). All of these responses labeled text from within the sentence with no relation to the actual GKC-CI parameter.

Lastly, the code "completion over-labeled" comprises seven out of the 83 codes (8%) in this category. These responses appended irrelevant fragments to an otherwise accurate answer. In the example below, the text in bold represents the model's erroneous addition to an otherwise accurate response:

1. Attribute: "**from the institution including the user's** identifier and organizational affiliation"

Notably, only 1 of these 7 responses included text completely unrelated to the model's input. The remaining six simply identified a broader segment of text than necessary for annotation—like what is shown in the example above.

Our qualitative analysis offers a comprehensive view of the model's performance, detailing both its strengths and limitations. Slightly more than half of the purported match errors can be attributed to "Semantic Errors", "Expansive Ground Truth", and "Partial Ground Truth." These combined child codes constitute 97 examples, resulting in a 1.24 percent *increase* in the number of correct annotations overall. This implies that our benchmarking metrics for model accuracy serves as a conservative estimate of model performance. In essence, while our model displays commendable performance, there is still room for improvement to address model errors.

6 Example Applications

We applied our GPT3.5-Turbo, Prompt Engineered model to the Princeton-Leuven Longitudinal Corpus of Privacy Policies [2] to demonstrate the type of analyses enabled by GKC-CI annotation at scale. This dataset contains over 1 million privacy policies from over 100,000 companies spanning more than two decades, making it an ideal data source. However, we note that the primary contribution of our project remains the LLM training and evaluation (Sections 4–5). This section is not meant to provide a comprehensive analysis of policies in the Princeton-Leuven dataset. Rather, we intend the examples in the following sections to inspire future work using our LLM annotation method and the annotated policies we provide.

6.1 Longitudinal Privacy Policy Analysis

First, we choose 10 prominent companies and organizations⁵ and, for each, use our model to annotate one privacy policy from every year that the company or organization appears in the dataset. The number of annotated parameters for each company or organization over time are presented in Figure 4. The complete data shown in Figure 4 is included in Tables 5–6 in Tables 5–6 in Appendix C.

Our analysis of these results provides insight into the evolution of privacy policies. For instance, we notice a generally increasing trend in the number of GKC-CI parameters included in privacy policies over time. As specific examples, the privacy policies of Buzzfeed and Github described fewer than 60 GKC-CI parameters in their policies from 2008-2010, but now describe over 400 or 500 parameters, respectively. The EFF, Geico, Yahoo, and the NSF, show similar, if less dramatic, increases in the number of parameters over time. This trend mirrors previously documented increases in average privacy policy length from 1996 to 2021 [67], providing a sanity check for our method – we expect longer privacy policies to include more details about information transfers. Indeed, the New York Times privacy policy underwent a dramatic *decrease* in the number of GKC-CI parameters in 2006, corresponding to an approximately 80% decrease in the length of the policy (23736 to 4912 words). The number of parameters then increased to above its previous maximum in 2011 when the policy length increased to 33616 words.

We also notice that although parameter counts are generally increasing and roughly track total policy length, the relative ratios of different parameters remains consistent within each company's policy. This suggests that although many companies are adding additional details to descriptions of data transfers in their privacy policies, these additions are not broadly skewed toward specific parameters. To understand the importance of this result, consider some counterfactual examples: If the relative ratio of *aim* parameters were to have increased, it would indicate that organizations are increasingly using privacy policies to inform *why* information is being collected over *what* information is being collected. If the relative ratio of *attribute* parameters were to have increased, it might indicate that organizations are collecting more data types per information transfer.

6.2 Cross-Industry Privacy Policy Analysis

We next used our fine-tuned LLM to annotate the most recent privacy policies of all 165 of the Tranco top 300 [45] websites in the Princeton-Leuven corpus. All 165 annotated policies are publicly available on Github.⁶

In each of the following analyses, we highlight extreme examples from across these 165 policies to demonstrate how annotation at scale facilitates directed data exploration. Previous work has shown that detailed analysis of individual annotated policies can identify specific ambiguities and normative shortcomings [55]. While deep analysis of individual policies is out of scope for this paper, the following paragraphs identify policies that might be worth such detailed exploration in future work.

We first calculated the variance in the percentages of individual parameter types across all annotated parameters in each policy. Previous work using CI annotation emphasized that descriptions of information transfers that are missing specific parameter types or that included substantially more specific parameter types ("parameter bloating") lead to ambiguities about the actual data handling practices of the organization [55]. Since policies with a greater variance in the percentages of individual parameter types are more likely to exhibit these issues, we rank our annotated policies by this metric. Figure 5 shows the fifteen policies with the highest

⁵Facebook, The New York Times, Github, Buzzfeed, Google, Bank of America, Electronic Frontier Foundation (EFF), Geico, the National Science Foundation (NSF), and Yahoo

⁶https://github.com/JakeC007/Automated_GKC-CI_Privacy_ Policy_Annotations

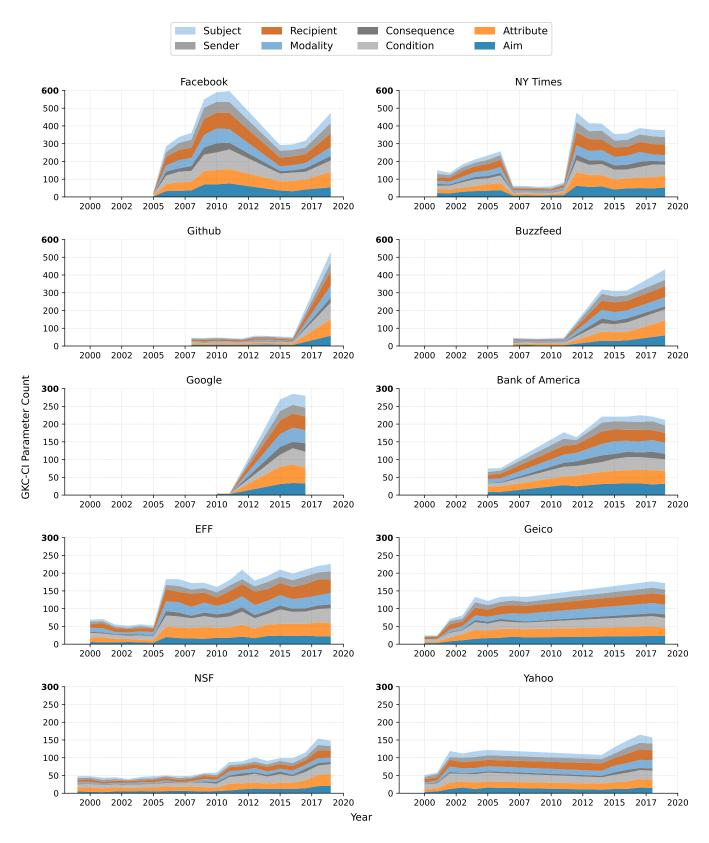


Figure 4: Number of annotated GKC-CI parameters in the privacy policies of 10 prominent companies over time. One policy annotated per year. Policies from the Princeton-Leuven Longitudinal Corpus of Privacy Policies [2]. The exact parameter counts displayed in this figure appear in Tables 5–6 in Appendix C.

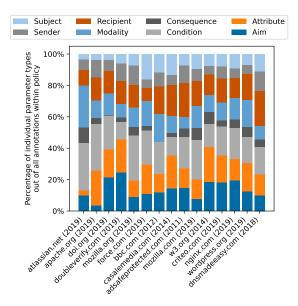


Figure 5: The 15 privacy policies with the highest variance in the percentage of individual parameter types across all parameters annotated in the policy.

variance of parameter type percentages. This includes a policy from atlassian.net with relatively few *attribute* parameters and a policy from apache.org with relatively few *aim* parameters. While this high-level analysis doesn't necessarily imply the existence of policy ambiguities, it suggests that these policies are promising candidates for a detailed evaluation through the lens of the GKC-CI framework. The parameter percentages for all 165 privacy policies are provided in Tables 7–8 in Appendix D.

We next calculated the ratio of annotated GKC-CI parameters to the number of sentences in each policy. This provides a metric of the "density" of information transfer descriptions in the policy. Figure 6 shows these data for the 15 privacy policies with the highest ratio of annotated parameters to sentences. The ratios for all 165 privacy policies are similarly provided in Tables 9-10 in Appendix E. Four of these top 15 privacy policies by parameter density are from websites owned by Microsoft (windows.com, skype.com, sharepoint.com, and windows.net), two are owned by Google (google.co and youtu.be), and the rest include advertising (sharethrough.com), news (reuters.com), and social media (t.co, tumblr.com), among others. While these policies may exhibit parameter bloating issues due to the density of parameters, they may also be good examples of policies providing lots of meaningful details about data handling practices. Either way, directing future in-depth investigations toward these policies would provide many examples of GKC-CI-relevant information transfer descriptions that could be used for case studies for teaching [6] or iteration on the GKC-CI framework.

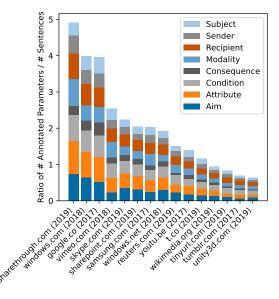


Figure 6: The 15 privacy policies with the highest ratio of GKC-CI parameters to sentences out of the 165 policies annotated with GPT3.5-Turbo, Prompt Engineered.

7 Conclusion

This paper demonstrates that high-accuracy annotation of contextual integrity (CI) and governing knowledge commons (GKC) parameters in privacy policies can be achieved using LLMs. We ultimately find that GPT-3.5 Turbo, Prompt Engineered had the best performance, with 84% exact string matches. Qualitative analysis suggests the model accurately annotates 86% of the time. While we find that the proprietary LLMs outperformed the open-source models we consider, we report some valuable findings for researchers interested in performing LLM application studies. Namely, 1) that LLM size must be considered in context to model family, 2) that library defaults are likely to introduce confounds and should be checked, and 3) that model results should be reported with respect to the training objective.

We demonstrated the usefulness of our fine-tuned model by annotating the privacy policies of 164 popular online services, per Tranco ranking [45], drawn from the Princeton-Leuven Longitudinal Corpus of Privacy Policies [2]. We demonstrate that large-scale GKC-CI annotation can be an effective tool for data exploration, highlighting changes in parameter frequency over time, policies with relatively high variances across parameter type percentages, and policies with relatively high parameter densities. We make our privacy policy annotations as well as the training data and scripts for our fine-tuned model publicly available⁷ to motivate future use of GKC-CI parameter annotation for privacy policy analysis.

⁷https://github.com/JakeC007/Automated_GKC-CI_Privacy_ Policy_Annotations

8 Acknowledgements

We thank research assistants Sophia Goffe and Wael Mohamed for their contributions to this project. Some of the results presented in this paper were obtained using the Chameleon testbed [32] supported by the National Science Foundation.

References

- Ryan Amos, Gunes Acar, Eli Lucherini, Mihir Kshirsagar, Arvind Narayanan, and Jonathan Mayer. Privacy Policies over Time: Curation and Analysis of a Million-Document Dataset. In *Proceedings of The Web Conference 2021*, WWW '21, page 22. Association for Computing Machinery.
- [2] Ryan Amos, Gunes Acar, Eli Lucherini, Mihir Kshirsagar, Arvind Narayanan, and Jonathan Mayer. Privacy policies over time: Curation and analysis of a milliondocument dataset. In *Proceedings of the Web Conference 2021*, pages 2165–2176, 2021.
- [3] Benjamin Andow, Samin Yaseer Mahmud, Wenyu Wang, Justin Whitaker, William Enck, Bradley Reaves, Kapil Singh, and Tao Xie. {PolicyLint}: Investigating internal privacy policy contradictions on google play. In 28th USENIX security symposium (USENIX security 19), pages 585–602, 2019.
- [4] Benjamin Andow, Samin Yaseer Mahmud, Justin Whitaker, William Enck, Bradley Reaves, Kapil Singh, and Serge Egelman. Actions speak louder than words: {Entity-Sensitive} privacy policy and data flow analysis with {PoliCheck}. In 29th USENIX Security Symposium (USENIX Security 20), pages 985–1002, 2020.
- [5] Julio Angulo, Simone Fischer-Hübner, Erik Wästlund, and Tobias Pulls. Towards usable privacy policy display and management. *Information Management & Computer Security*, 2012.
- [6] Noah Apthorpe. Practical assignments for teaching contextual integrity. In *3rd Annual Symposium on Applications of Contextual Integrity*, 2021.
- [7] Vinayshekhar Bannihatti Kumar, Roger Iyengar, Namita Nisal, Yuanyuan Feng, Hana Habib, Peter Story, Sushain Cherivirala, Margaret Hagan, Lorrie Cranor, Shomir Wilson, et al. Finding a choice in a haystack: Automatic extraction of opt-out statements from privacy policy text. In *Proceedings of The Web Conference 2020*, pages 1943–1954, 2020.
- [8] Anu Bradford. The brussels effect. Nw. UL Rev., 107:1, 2012.

- [9] Carolyn A Brodie, Clare-Marie Karat, and John Karat. An empirical study of natural language parsing of privacy policy rules using the sparcle policy workbench. In *Proceedings of the second symposium on Usable privacy* and security, pages 8–19, 2006.
- [10] Tom Brown, Benjamin Mann, Nick Ryder, Melanie Subbiah, Jared D Kaplan, Prafulla Dhariwal, Arvind Neelakantan, Pranav Shyam, Girish Sastry, Amanda Askell, et al. Language models are few-shot learners. Advances in neural information processing systems, 33:1877–1901, 2020.
- [11] Cengage. https://www.cengagegroup.com/ privacy/notice/, April 2022.
- [12] Mark Chen, Jerry Tworek, Heewoo Jun, Oiming Yuan, Henrique Ponde de Oliveira Pinto, Jared Kaplan, Harri Edwards, Yuri Burda, Nicholas Joseph, Greg Brockman, Alex Ray, Raul Puri, Gretchen Krueger, Michael Petrov, Heidy Khlaaf, Girish Sastry, Pamela Mishkin, Brooke Chan, Scott Gray, Nick Ryder, Mikhail Pavlov, Alethea Power, Lukasz Kaiser, Mohammad Bavarian, Clemens Winter, Philippe Tillet, Felipe Petroski Such, Dave Cummings, Matthias Plappert, Fotios Chantzis, Elizabeth Barnes, Ariel Herbert-Voss, William Hebgen Guss, Alex Nichol, Alex Paino, Nikolas Tezak, Jie Tang, Igor Babuschkin, Suchir Balaji, Shantanu Jain, William Saunders, Christopher Hesse, Andrew N. Carr, Jan Leike, Josh Achiam, Vedant Misra, Evan Morikawa, Alec Radford, Matthew Knight, Miles Brundage, Mira Murati, Katie Mayer, Peter Welinder, Bob McGrew, Dario Amodei, Sam McCandlish, Ilya Sutskever, and Wojciech Zaremba. Evaluating large language models trained on code, 2021.
- [13] Hyung Won Chung, Le Hou, Shayne Longpre, Barret Zoph, Yi Tay, William Fedus, Yunxuan Li, Xuezhi Wang, Mostafa Dehghani, Siddhartha Brahma, Albert Webson, Shixiang Shane Gu, Zhuyun Dai, Mirac Suzgun, Xinyun Chen, Aakanksha Chowdhery, Alex Castro-Ros, Marie Pellat, Kevin Robinson, Dasha Valter, Sharan Narang, Gaurav Mishra, Adams Yu, Vincent Zhao, Yanping Huang, Andrew Dai, Hongkun Yu, Slav Petrov, Ed H. Chi, Jeff Dean, Jacob Devlin, Adam Roberts, Denny Zhou, Quoc V. Le, and Jason Wei. Scaling instruction-finetuned language models, 2022.
- [14] Jacob Cohen. A coefficient of agreement for nominal scales. *Educational and psychological measurement*, 20(1):37–46, 1960.
- [15] Crowdmark. https://crowdmark.com/privacy/, April 2022.
- [16] Yongfu Dai, Duanyu Feng, Jimin Huang, Haochen Jia, Qianqian Xie, Yifang Zhang, Weiguang Han, Wei Tian,

and Hao Wang. Laiw: A chinese legal large language models benchmark (a technical report), 2023.

- [17] Tim Dettmers, Artidoro Pagnoni, Ari Holtzman, and Luke Zettlemoyer. Qlora: Efficient finetuning of quantized llms, 2023.
- [18] Jacob Devlin, Ming-Wei Chang, Kenton Lee, and Kristina Toutanova. Bert: Pre-training of deep bidirectional transformers for language understanding. arXiv preprint arXiv:1810.04805, 2018.
- [19] Dropbox. https://www.dropbox.com/privacy, April 2022.
- [20] Facebook. https://m.facebook.com/privacy/ explanation/, April 2022.
- [21] Facebook Research. Llama recipes. https://github. com/facebookresearch/llama-recipes, October 2023.
- [22] Zhiwei Fei, Xiaoyu Shen, Dawei Zhu, Fengzhe Zhou, Zhuo Han, Songyang Zhang, Kai Chen, Zongwen Shen, and Jidong Ge. Lawbench: Benchmarking legal knowledge of large language models, 2023.
- [23] Brett M Frischmann, Michael J Madison, and Katherine Jo Strandburg. *Governing knowledge commons*. Oxford University Press, 2014.
- [24] Gradescope. https://www.gradescope.com/ privacy, April 2022.
- [25] Hamza Harkous, Kassem Fawaz, Rémi Lebret, Florian Schaub, Kang G Shin, and Karl Aberer. Polisis: Automated analysis and presentation of privacy policies using deep learning. In 27th USENIX Security Symposium (USENIX Security 18), pages 531–548, 2018.
- [26] Jordan Hoffmann, Sebastian Borgeaud, Arthur Mensch, Elena Buchatskaya, Trevor Cai, Eliza Rutherford, Diego de Las Casas, Lisa Anne Hendricks, Johannes Welbl, Aidan Clark, Tom Hennigan, Eric Noland, Katie Millican, George van den Driessche, Bogdan Damoc, Aurelia Guy, Simon Osindero, Karen Simonyan, Erich Elsen, Jack W. Rae, Oriol Vinyals, and Laurent Sifre. Training compute-optimal large language models, 2022.
- [27] Ari Holtzman, Jan Buys, Li Du, Maxwell Forbes, and Yejin Choi. The curious case of neural text degeneration, 2020.
- [28] Honorlock. https://honorlock.com/wp-content/ uploads/2021/05/May2021_Honorlock_App_ Privacy_Policy.docx.pdf, April 2022.

- [29] Edward J. Hu, Yelong Shen, Phillip Wallis, Zeyuan Allen-Zhu, Yuanzhi Li, Shean Wang, Lu Wang, and Weizhu Chen. Lora: Low-rank adaptation of large language models, 2021.
- [30] Carlos Jensen and Colin Potts. Privacy policies as decision-making tools: an evaluation of online privacy notices. In *Proceedings of the SIGCHI conference on Human Factors in Computing Systems*, pages 471–478, 2004.
- [31] Jared Kaplan, Sam McCandlish, Tom Henighan, Tom B. Brown, Benjamin Chess, Rewon Child, Scott Gray, Alec Radford, Jeffrey Wu, and Dario Amodei. Scaling laws for neural language models, 2020.
- [32] Kate Keahey, Jason Anderson, Zhuo Zhen, Pierre Riteau, Paul Ruth, Dan Stanzione, Mert Cevik, Jacob Colleran, Haryadi S. Gunawi, Cody Hammock, Joe Mambretti, Alexander Barnes, François Halbach, Alex Rocha, and Joe Stubbs. Lessons learned from the chameleon testbed. In *Proceedings of the 2020 USENIX Annual Technical Conference (USENIX ATC '20)*. USENIX Association, July 2020.
- [33] Kultura2022. https://corp.kaltura.com/legal/ privacy/privacy-policy/, April 2022.
- [34] LinkedIn. https://www.linkedin.com/legal/ privacy-policy, April 2022.
- [35] Fei Liu, Rohan Ramanath, Norman Sadeh, and Noah A Smith. A step towards usable privacy policy: Automatic alignment of privacy statements. In *Proceedings* of COLING 2014, the 25th International Conference on Computational Linguistics: Technical Papers, pages 884–894, 2014.
- [36] Machine Translation. Papers with Code. https://paperswithcode.com/task/ machine-translation, October 2023.
- [37] Matlab. https://www.mathworks.com/company/ aboutus/policies_statements/privacy-policy. html, April 2022.
- [38] Aleecia M McDonald and Lorrie Faith Cranor. The cost of reading privacy policies. *Isjlp*, 4:543, 2008.
- [39] Niantic. https://nianticlabs.com/privacy/en/, April 2022.
- [40] Helen Nissenbaum. *Privacy in Context*. Stanford University Press, 2009.
- [41] Long Ouyang, Jeff Wu, Xu Jiang, Diogo Almeida, Carroll L. Wainwright, Pamela Mishkin, Chong Zhang, Sandhini Agarwal, Katarina Slama, Alex Ray, John

Schulman, Jacob Hilton, Fraser Kelton, Luke Miller, Maddie Simens, Amanda Askell, Peter Welinder, Paul Christiano, Jan Leike, and Ryan Lowe. Training language models to follow instructions with human feedback, 2022.

- [42] Packback. https://www.packback.co/site/ privacy/, April 2022.
- [43] Panopto. https://www.panopto.com/privacy/, April 2022.
- [44] Alfredo J Perez, Sherali Zeadally, and Jonathan Cochran. A review and an empirical analysis of privacy policy and notices for consumer internet of things. *Security and Privacy*, 1(3):e15, 2018.
- [45] Victor Le Pochat, Tom Van Goethem, Samaneh Tajalizadehkhoob, Maciej Korczyński, and Wouter Joosen. Tranco: A research-oriented top sites ranking hardened against manipulation. arXiv preprint arXiv:1806.01156, 2018.
- [46] Proctorio. https://proctorio.com/privacy, April 2022.
- [47] Alec Radford, Jeff Wu, Rewon Child, David Luan, Dario Amodei, and Ilya Sutskever. Language models are unsupervised multitask learners. 2019.
- [48] Abhilasha Ravichander, Alan W Black, Shomir Wilson, Thomas Norton, and Norman Sadeh. Question answering for privacy policies: Combining computational and legal perspectives. arXiv preprint arXiv:1911.00841, 2019.
- [49] Joel R Reidenberg, Jaspreet Bhatia, Travis D Breaux, and Thomas B Norton. Ambiguity in privacy policies and the impact of regulation. *The Journal of Legal Studies*, 45(S2):S163–S190, 2016.
- [50] Joel R Reidenberg, Travis Breaux, Lorrie Faith Cranor, Brian French, Amanda Grannis, James T Graves, Fei Liu, Aleecia McDonald, Thomas B Norton, and Rohan Ramanath. Disagreeable privacy policies: Mismatches between meaning and users' understanding. *Berkeley Tech. LJ*, 30:39, 2015.
- [51] Manuel Rudolph, Denis Feth, and Svenja Polst. Why users ignore privacy policies–a survey and intention model for explaining user privacy behavior. In *International Conference on Human-Computer Interaction*, pages 587–598. Springer, 2018.
- [52] Norman Sadeh, Alessandro Acquisti, Travis D Breaux, Lorrie Faith Cranor, Aleecia M McDonald, Joel R Reidenberg, Noah A Smith, Fei Liu, N Cameron Russell, Florian Schaub, et al. The usable privacy policy project.

In *Technical report, Technical Report, CMU-ISR-13-119*. Carnegie Mellon University, 2013.

- [53] Madelyn Sanfilippo, Brett Frischmann, and Katherine Standburg. Privacy as commons: case evaluation through the governing knowledge commons framework. *Journal of Information Policy*, 8(1):116–166, 2018.
- [54] Teven Le Scao and Alexander M. Rush. How many data points is a prompt worth?, 2021.
- [55] Yan Shvartzshnaider, Noah Apthorpe, Nick Feamster, and Helen Nissenbaum. Going against the (appropriate) flow: A contextual integrity approach to privacy policy analysis. In *Proceedings of the AAAI Conference on Human Computation and Crowdsourcing*, volume 7, pages 162–170, 2019.
- [56] Yan Shvartzshnaider, Madelyn Rose Sanfilippo, and Noah Apthorpe. Gkc-ci: A unifying framework for contextual norms and information governance. *Journal of the Association for Information Science and Technology*, 2022.
- [57] Pontus Stenetorp, Sampo Pyysalo, Goran Topić, Tomoko Ohta, Sophia Ananiadou, and Jun'ichi Tsujii. Brat: a web-based tool for nlp-assisted text annotation. In Proceedings of the Demonstrations at the 13th Conference of the European Chapter of the Association for Computational Linguistics, pages 102–107, 2012.
- [58] Peter Story, Sebastian Zimmeck, Abhilasha Ravichander, Daniel Smullen, Ziqi Wang, Joel Reidenberg, N Cameron Russell, and Norman Sadeh. Natural language processing for mobile app privacy compliance. In AAAI Spring Symposium on Privacy-Enhancing Artificial Intelligence and Language Technologies, volume 2, page 4, 2019.
- [59] Stripe. https://stripe.com/privacy, April 2022.
- [60] Chenhao Tang, Zhengliang Liu, Chong Ma, Zihao Wu, Yiwei Li, Wei Liu, Dajiang Zhu, Quanzheng Li, Xiang Li, Tianming Liu, and Lei Fan. Policygpt: Automated analysis of privacy policies with large language models, 2023.
- [61] Welderufael B Tesfay, Peter Hofmann, Toru Nakamura, Shinsaku Kiyomoto, and Jetzabel Serna. Privacyguide: towards an implementation of the eu gdpr on internet privacy policy evaluation. In Proceedings of the Fourth ACM International Workshop on Security and Privacy Analytics, pages 15–21, 2018.
- [62] The New York Times. https://www.nytimes.com/ privacy/privacy-policy, April 2022.

- [63] Hugo Touvron, Thibaut Lavril, Gautier Izacard, Xavier Martinet, Marie-Anne Lachaux, Timothée Lacroix, Baptiste Rozière, Naman Goyal, Eric Hambro, Faisal Azhar, Aurelien Rodriguez, Armand Joulin, Edouard Grave, and Guillaume Lample. Llama: Open and efficient foundation language models, 2023.
- [64] Hugo Touvron, Louis Martin, Kevin Stone, Peter Albert, Amjad Almahairi, Yasmine Babaei, Nikolay Bashlykov, Soumya Batra, Prajjwal Bhargava, Shruti Bhosale, Dan Bikel, Lukas Blecher, Cristian Canton Ferrer, Moya Chen, Guillem Cucurull, David Esiobu, Jude Fernandes, Jeremy Fu, Wenyin Fu, Brian Fuller, Cynthia Gao, Vedanuj Goswami, Naman Goyal, Anthony Hartshorn, Saghar Hosseini, Rui Hou, Hakan Inan, Marcin Kardas, Viktor Kerkez, Madian Khabsa, Isabel Kloumann, Artem Korenev, Punit Singh Koura, Marie-Anne Lachaux, Thibaut Lavril, Jenya Lee, Diana Liskovich, Yinghai Lu, Yuning Mao, Xavier Martinet, Todor Mihaylov, Pushkar Mishra, Igor Molybog, Yixin Nie, Andrew Poulton, Jeremy Reizenstein, Rashi Rungta, Kalyan Saladi, Alan Schelten, Ruan Silva, Eric Michael Smith, Ranjan Subramanian, Xiaoqing Ellen Tan, Binh Tang, Ross Taylor, Adina Williams, Jian Xiang Kuan, Puxin Xu, Zheng Yan, Iliyan Zarov, Yuchen Zhang, Angela Fan, Melanie Kambadur, Sharan Narang, Aurelien Rodriguez, Robert Stojnic, Sergey Edunov, and Thomas Scialom. Llama 2: Open foundation and fine-tuned chat models, 2023.
- [65] Turnitin. https://help.turnitin.com/Privacy_ and_Security/Privacy_and_Security.htm# Privacy_Policy, April 2022.
- [66] Ashish Vaswani, Noam Shazeer, Niki Parmar, Jakob Uszkoreit, Llion Jones, Aidan N Gomez, Łukasz Kaiser, and Illia Polosukhin. Attention is all you need. *Advances in neural information processing systems*, 30, 2017.
- [67] Isabel Wagner. Privacy policies across the ages: Content and readability of privacy policies 1996–2021. *arXiv preprint arXiv:2201.08739*, 2022.
- [68] Zhen wan, Yating Zhang, Yexiang Wang, Fei Cheng, and Sadao Kurohashi. Reformulating domain adaptation of large language models as adapt-retrieve-revise, 2023.
- [69] Albert Webson and Ellie Pavlick. Do prompt-based models really understand the meaning of their prompts?, 2022.
- [70] Jason Wei, Maarten Bosma, Vincent Y. Zhao, Kelvin Guu, Adams Wei Yu, Brian Lester, Nan Du, Andrew M. Dai, and Quoc V. Le. Finetuned language models are zero-shot learners, 2022.
- [71] Shomir Wilson, Florian Schaub, Aswarth Abhilash Dara, Frederick Liu, Sushain Cherivirala, Pedro Giovanni

Leon, Mads Schaarup Andersen, Sebastian Zimmeck, Kanthashree Mysore Sathyendra, N Cameron Russell, et al. The creation and analysis of a website privacy policy corpus. In *Proceedings of the 54th Annual Meeting of the Association for Computational Linguistics* (Volume 1: Long Papers), pages 1330–1340, 2016.

- [72] Shomir Wilson, Florian Schaub, Frederick Liu, Kanthashree Mysore Sathyendra, Daniel Smullen, Sebastian Zimmeck, Rohan Ramanath, Peter Story, Fei Liu, Norman Sadeh, et al. Analyzing privacy policies at scale: From crowdsourcing to automated annotations. ACM Transactions on the Web (TWEB), 13(1):1–29, 2018.
- [73] Shomir Wilson, Florian Schaub, Rohan Ramanath, Norman Sadeh, Fei Liu, Noah A Smith, and Frederick Liu. Crowdsourcing annotations for websites' privacy policies: Can it really work? In *Proceedings of the 25th International Conference on World Wide Web*, pages 133–143, 2016.
- [74] Stephanie Winkler and Sherali Zeadally. Privacy policy analysis of popular web platforms. *IEEE technology and society magazine*, 35(2):75–85, 2016.
- [75] Mitchell Wortsman, Tim Dettmers, Luke Zettlemoyer, Ari Morcos, Ali Farhadi, and Ludwig Schmidt. Stable and low-precision training for large-scale visionlanguage models, 2023.
- [76] Shengbin Yue, Wei Chen, Siyuan Wang, Bingxuan Li, Chenchen Shen, Shujun Liu, Yuxuan Zhou, Yao Xiao, Song Yun, Xuanjing Huang, and Zhongyu Wei. Disclawllm: Fine-tuning large language models for intelligent legal services, 2023.
- [77] Sebastian Zimmeck, Peter Story, Daniel Smullen, Abhilasha Ravichander, Ziqi Wang, Joel Reidenberg, N Cameron Russell, and Norman Sadeh. Maps: Scaling privacy compliance analysis to a million apps. *Proceedings on Privacy Enhancing Technologies*, 2019(3):66– 86.

A Ground Truth Details

Company	Word Count	Sender	Subject	Recipient	Attribute	Aim	Condition	Modality	Consequence
Cengage [11]	3340	12	15	34	44	64	82	30	0
Crowdmark [15]	3216	12	28	37	42	80	92	42	6
Dropbox [19]	2485	10	9	20	26	36	30	10	4
Facebook [20]	4151	40	48	74	113	78	84	42	0
Gradescope [24]	11431	18	20	39	69	104	152	28	2
Honorlock [28]	1199	10	9	11	22	18	32	22	2
Kultura [33]	6255	15	29	54	63	96	164	52	4
LinkedIn [34]	6298	37	58	80	111	110	174	22	0
Matlab [37]	5580	27	27	61	85	98	150	44	4
Niantic [39]	5539	27	33	44	63	92	94	16	2
NYTimes [62]	5000	12	25	41	50	50	82	18	2
Packback [42]	4444	11	14	25	35	40	94	18	4
Panopto [43]	4167	17	16	28	34	62	82	42	2
Proctorio [46]	9353	28	24	61	89	124	140	54	2
Stripe [59]	7460	38	48	73	96	110	122	40	4
Turnitin [65]	10220	15	24	24	52	94	90	18	4

Table 4: Number of labeled parameters in ground-truth GKC-CI annotations of 16 privacy policies from popular websites and e-learning services.

B Brat Annotation Legend

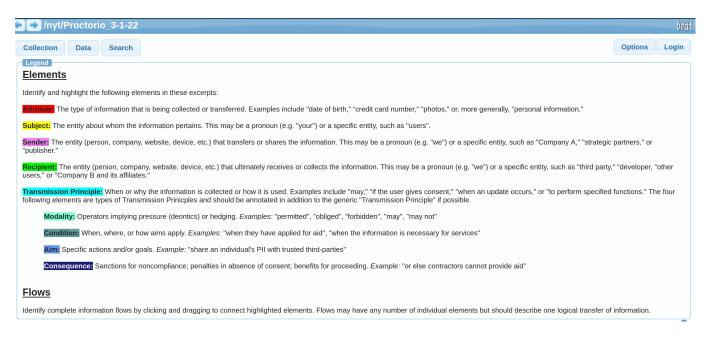


Figure 7: Legend in the customized Brat Annotation tool for expert annotators to use as reference.

C Longitudinal Data

Company/Organization	Year	Aim	Attribute	Condition	Consequence	Modality	Recipient	Sender	Subject	Total
Facebook	2005	2	6	5	0	1	6	4	5	29
Facebook	2006	33	39	48	23	34	49	27	32	285
Facebook	2007	34	48	60	19	46	57	40	33	337
Facebook	2008	37	48	62	27	46	58	45	38	361
Facebook	2009	70	75	94	40	70	91	63	47	550
Facebook	2010	71	81	99	52	83	89	61	54	590
Facebook	2011	76	81	111	37	77	91	62	61	596
Facebook	2015	36	52	44	14	26	50	38	32	292
Facebook	2016	32	58	47	13	29	49	37	31	296
Facebook	2017	42	55	44	20	30	49	38	39	317
Facebook	2019	54	87	65	25	50	76	60	57	474
NY Times	2001	22	23	18	10	17	21	19	20	150
NY Times	2002	20	21	23	7	15	22	15	13	130
NY Times	2003	29	25	29	9	22	32	21	16	183
NY Times	2004	33	29	38	12	28	32	21	19	212
NY Times	2005	35	36	34	13	30	37	24	24	233
NY Times	2006	38	40	43	14	34	41	26	21	257
NY Times	2007	7	10	8	4	8	10	8	8	6.
NY Times	2008	8	10	9	2	8	9	8	8	6
NY Times	2009	7	9	9	2	8	9	7	6	5
NY Times	2010	8	8	8	3	8	8	6	10	5
NY Times	2011	10	14	12	3	14	13	7	9	8
NY Times	2012	63	76	68	31	53	73	59	52	47:
NY Times	2013	56	67	58	25	53	67	44	46	41
NY Times	2014	59	64	62	22	57	60	50	39	41.
NY Times	2015	42	56	55	25	48	53	39	36	354
NY Times	2016	48	56	51	26	51	50	40	36	358
NY Times	2017	50	60	59	29	55	57	42	36	38
NY Times	2018	48	64	70	22	36	58	44	37	379
NY Times	2019	53	65	64	17	36	60	42	39	370
Github	2008	6	9	8	1	4	8	6	4	40
Github	2009	6	7	7	3	2	9	7	4	4
Github	2010	6	8	8	2	5	9	6	4	48
Github	2012	7	7	7	1	3	8	5	4	42
Github	2013	7	10	9	4	5	9	8	6	58
Github	2014	8	9	9	4	6	8	9	4	57
Github	2016	6	9	7	2	4	9	6	7	50
Github	2019	58	93	94	27	68	81	48	63	532
Buzzfeed	2007	4	8	7	4	9	6	4	4	46
Buzzfeed	2008	6	7	7	1	8	5	5	5	44
Buzzfeed	2009	4	7 7	8	3	7 9	5	5	2	4 4
Buzzfeed	2011	4	50	8	2	49	5	6 39	6	
Buzzfeed	2014	30		48	27		51		25	319
Buzzfeed	2015 2016	28 32	50 47	45 54	19 23	49 45	55 53	33 31	31 28	310 311
Buzzfeed	2016	52 60	47 84	54 63	23 16	45 52	53 62	31	28 59	43
Buzzfeed									• /	
Google	2010	3	0	0	0	0	1	0	0	4
Google	2011	3	0 49	0 34	0 22	0	1	0	0	26
Google	2015 2016	31 34	49 52	34 46	18	36 40	38 40	27 24	32 31	26
Google										28
Google	2017	33	44	45	24	37	38	25	34	28
Bank of America	2005	9 9	16	8	1	11	12	8	10	7:
Bank of America	2006	-	16	,	2	11	13	-	7	70
Bank of America	2011	28	24	28	11	23	25	20	18	17
Bank of America	2012	25	30	27	13	24	23	13	8	16
Bank of America	2014	31	34	28	19	32	35	25	17	22
Bank of America	2015	32	36	34	14	36	33	23	13	22
Bank of America	2016	33	37	37	15	31	31	23	14	22
Bank of America	2017	33	38	36	13	31	33	22	19	22
Bank of America	2018	30	40	34	18	33	28	25	13	22
Bank of America	2019	32	36	33	15	31	28	21	16	21

Table 5: Counts of annotated parameters in the privacy policies of 10 prominent companies and organizations over time (continued on next page).

Company/Organization	Year	Aim	Attribute	Condition	Consequence	Modality	Recipient	Sender	Subject	Total
EFF	2000	6	12	14	3	11	10	8	5	69
EFF	2001	5	15	10	3	12	14	6	6	71
EFF	2002	5	10	11	2	6	11	4	6	55
EFF	2003	6	9	9	3	6	10	3	6	52
EFF EFF	2004 2005	5 4	7 7	13 11	3 2	8 10	9 11	6 1	5 6	56 52
EFF	2003	20	29	32	12	28	34	12	16	183
EFF	2000	17	30	32	12	28 29	29	12	10	183
EFF	2008	16	29	28	7	25	37	12	18	172
EFF	2009	15	33	31	10	28	28	13	15	173
EFF	2010	18	28	28	10	24	24	14	15	161
EFF	2011	18	29	31	11	28	32	16	15	180
EFF	2012	21	34	37	12	31	34	14	27	210
EFF	2013	17	27	29	9	28	38	15	16	179
EFF	2014	23	32	30	9	28	33	20	17	192
EFF EFF	2015 2016	24 23	33 34	41 34	11 9	29 27	34 34	18 19	20 19	210 199
EFF	2010	23 24	34	34 35	9	30	34	22	19	210
EFF	2017	24 22	35 39	33	10	50 29	58 44	22	19	210
EFF	2018	22	39	42	10	33	37	20	21	220
Geico	2019	3	4	-12	0	1	7	1	3	220
Geico	2000	3	4	6	0	2	6	2	1	24
Geico	2002	8	11	13	2	7	15	9	6	71
Geico	2003	11	17	11	2	10	13	8	9	81
Geico	2004	15	25	22	6	13	22	15	15	133
Geico	2005	17	22	19	5	14	20	13	12	122
Geico	2006	18	25	22	6	13	24	11	14	133
Geico	2007	21	22	19	5	20	23	13	12	135
Geico	2008	19	23 27	19	3 8	22 29	22	11	14	133
Geico Geico	2018 2019	23 23	27	29 28	10	29 27	27 28	16 15	18 18	177 172
NSF	1999	23 5	12	20	2	5	6	5	5	48
NSF	2000	4	12	10	1	5	7	5	4	48
NSF	2001	3	11	9	1	3	5	6	6	44
NSF	2002	5	12	7	1	4	6	5	5	45
NSF	2003	5	10	10	2	2	5	3	3	40
NSF	2004	6	10	9	2	4	5	5	5	46
NSF	2005	5	11	10	1	4	7	4	6	48
NSF	2006	6	13	10	2	5	7	5	2	50
NSF	2007	7	11	10	1	2 3	7 7	5 4	5 4	48
NSF NSF	2008 2009	6 5	13 12	11 13	1 3	3 7	9	4 5	4	49 57
NSF	2009	6	12	13	5	6	9 7	6	3 7	58
NSF	2010	8	18	20	4	12	11	6	9	88
NSF	2012	11	17	21	7	9	11	6	8	90
NSF	2013	13	17	25	4	12	11	7	12	101
NSF	2014	12	15	20	5	9	13	7	10	91
NSF	2015	12	17	25	7	8	13	9	8	99
NSF	2016	12	18	18	4	12	13	8	14	99
NSF	2017	14	22	24	9	11	13	9	13	115
NSF	2018	20	32	26 20	7	14	22	15	18	154
NSF Vahoo	2019 2000	21 4	32 7	29 14	6 1	12 4	20 10	13 6	15 5	148 51
Yahoo Yahoo	2000	4 5	9	14 14	1 3	4 5	10	9	5 4	51
Yahoo	2001	12	18	26	5 4	15	19	8	17	119
Yahoo	2002	16	17	20	2	13	19	12	12	112
Yahoo	2003	12	18	24	4	13	19	12	16	112
Yahoo	2005	16	17	25	4	14	18	13	15	122
Yahoo	2014	10	17	18	4	14	21	12	12	108
Yahoo	2015	12	19	21	7	19	21	13	18	130
Yahoo	2016	12	21	25	8	19	26	18	19	148
Yahoo	2017	16	24	25	6	23	30	18	23	165
Yahoo	2018	15	23	26	6	23	28	19	17	157

Table 6: Counts of annotated parameters in the privacy policies of 10 prominent companies and organizations over time (continued from previous page)

D Parameter Variance Data

Website	% Aim	% Attribute	% Condition	% Consequence	% Modality	% Recipient	% Sender	% Subject	Variano
atlassian.net (2019)	10.0	3.3	30.0	10.0	26.7	10.0	6.7	3.3	104
apache.org (2019)	3.7	22.2	29.6	3.7	11.1	14.8	11.1	3.7	89
doi.org (2019)	21.4	17.9	21.4	0.0	14.3	14.3	7.1	3.6	65
doubleverify.com (2019)	24.5	21.2	11.3	2.6	8.6	14.6	11.3	6.0	54
mozilla.org (2019)	8.9	10.7	28.6	5.4	12.5	14.3	12.5	7.1	51
force.com (2019)	10.8	18.9	21.6	2.7	16.2	8.1	5.4	16.2	45
obc.com (2012)	11.8	11.8	20.6	0.0	17.6	17.6	8.8	11.8	41
casalemedia.com (2014)	14.5	21.1	11.8	2.6	10.5	19.7	6.6	13.2	38
adsafeprotected.com (2011)	14.5	12.7	20.0	5.5	7.3	21.8	10.9	7.3	36
nozilla.com (2019)	7.8	12.5	25.0	7.8	14.1	15.6	7.8	9.4	34
w3.org (2014)	18.5	22.2	14.8	7.4	11.1	13.0	5.6	7.4	34
criteo.com (2019)	18.3	17.3	18.3	3.8	11.5	15.4	7.7	7.7	31
nginx.com (2019)	19.6	13.5	20.0	5.5	13.5	12.7	6.2	9.1	30
wordpress.org (2019)	12.5	18.1	16.7	6.2	17.4	16.7	5.6	6.9	29
Insmadeeasy.com (2018)	9.9	13.6	17.3	4.9	8.6	22.2	12.3	11.1	28
pera.com (2019)	15.2	16.2	18.1	5.9	11.8	18.6	8.3	5.9	27
lcdn.com (2009)	19.1	14.9	14.9	2.1	10.6	14.9	14.9	8.5	27
alesforce.com (2019)	12.2	17.1	17.1	2.4	17.1	9.8	9.8	14.6	26
tt.net (2007)	14.8	21.3	9.8	6.6	9.8	18.0	9.8	9.8	25
buntu.com (2019)	15.7	16.8	17.8	3.2	12.4	15.7	9.7	8.6	25
ds.net (2016)	10.9	20.0	16.4	3.6	14.5	14.5	10.9	9.1	25
uropa.eu (2019)	11.8	14.7	20.6	5.9	17.6	11.8	8.8	8.8	24
emanta.com (2018)	12.9	16.4	19.8	6.9	12.9	15.5	10.3	5.2	24
iaomi.com (2019)	17.3	17.3	17.3	3.8	12.2	13.6	9.1	9.3	23
vww.gov.uk (2003)	12.8	16.7	17.9	7.7	7.7	19.2	10.3	7.7	23
idswitch.net (2019)	8.2	13.4	17.9	3.0	17.2	14.9	12.7	12.7	23
isco.com (2019)	16.8	11.8	15.9	4.1	16.8	16.8	9.5	8.2	23
bc.co (2011)	10.5	13.2	18.4	2.6	15.8	15.8	10.5	13.2	2
ithub.com (2019)	10.7	16.8	19.3	4.1	13.1	15.2	9.2	11.5	22
eddit.com (2017)	5.5	16.4	17.2	6.3	16.4	16.0	10.5	11.8	22
ih.gov (2014)	12.5	14.7	17.8	6.1	11.7	19.7	9.7	7.8	20
vho.int (2016)	8.1	17.6	18.9	10.8	13.5	16.2	6.8	8.1	22
ubspot.com (2019)	10.6	15.6	20.2	4.2	11.4	15.6	11.8	10.6	20
ourceforge.net (2019)	14.6	14.8	18.1	4.2	16.9	13.2	9.5	8.4	21
hopify.com (2019)	13.2	16.5	17.7	4.4	10.9	17.3	10.0	10.9	21
	13.2	15.2	21.1	4.0 5.9	10.4	17.5	9.7	9.3	21
rontapp.com (2019)	15.5	13.2		4.9			10.2	9.3	21
harethrough.com (2019)			14.6	,	15.4	14.1			
-cdn.net (2019)	17.5	16.2 17.7	13.8	3.8	12.5	16.2	8.8	11.2	21
zurewebsites.net (2012)	13.0		13.0	5.2		15.6	7.8		20
potify.com (2019)	13.6	18.4	16.9	3.4	11.9	12.7	9.9	13.3	20
p.com (2015)	11.1	18.2	14.6	3.5	15.9	15.3	11.1	10.2	20
egistrar-servers.com (2015)	13.5	17.0 14.1	14.9 19.7	7.1	12.8	19.1 15.5	7.1	8.5	20 20
ipages.com (2019)	11.3							9.9	
zure.com (2012)	13.4	16.6	16.0	4.8	17.1	14.4	9.6	8.0	20
rammarly.com (2019)	12.9	16.5	18.4	4.3	14.5	13.7	9.0	10.6	19
ubiconproject.com (2018)	13.0	15.2	13.0	8.7	8.7	21.7	10.9	8.7	19
ickr.com (2019)	11.6	17.8	15.3	5.0	16.9	14.9	9.1	9.5	19
it.ly (2019)	11.3	16.5	18.0	4.6	12.2	16.5	11.6	9.2	19
euters.com (2019)	15.7	14.8	16.9	4.3	14.4	15.5	10.1	8.3	19
witch.tv (2016)	8.6	13.7	17.3	4.6	16.8	16.2	12.2	10.7	19
entry.io (2019)	18.6	15.8	14.1	6.1	13.3	15.5	9.1	7.5	19
umblr.com (2017)	10.1	16.5	16.9	5.4	15.8	16.5	9.9	8.9	19
ktok.com (2019)	9.5	18.9	16.0	4.5	11.9	14.8	10.7	13.6	19
mazonaws.com (2019)	12.8	14.2	15.1	3.7	12.4	18.8	9.6	13.3	19
ithub.io (2019)	11.7	17.1	16.8	4.3	13.2	16.4	9.2	11.3	19
ytimes.com (2019)	15.1	16.4	17.1	5.5	10.6	16.6	9.9	8.8	19
nyurl.com (2019)	13.3	11.7	18.3	5.0	11.7	18.3	11.7	10.0	19
i.com (2019)	11.6	17.1	13.5	3.5	16.5	15.5	11.9	10.3	19
unchdarkly.com (2019)	11.5	17.2	17.2	4.9	11.5	14.8	14.8	8.2	19
vebex.com (2019)	16.8	13.6	16.8	4.8	16.0	12.8	11.2	8.0	18
nit.edu (2019)	15.8	17.1	15.8	5.3	10.5	15.8	7.9	11.8	1
ffice.net (2006)	17.8	17.2	12.1	5.2	10.3	16.1	11.5	9.8	1
etflix.net (2019)	15.9	16.7	15.9	6.0	13.5	15.5	9.5	7.1	1
etflix.com (2019)	14.6	16.9	17.3	6.5	13.5	14.2	10.8	6.2	18
ashingtonpost.com (2019)	13.6	15.9	15.0	5.1	18.1	13.9	9.6	8.8	18
bay.com (2019)	7.2	16.5	19.6	11.3	9.3	13.4	8.2	14.4	11
ubmatic.com (2018)	15.0	16.9	15.0	4.1	9.5	13.4	9.8	9.8	11
	9.8	16.9	15.0	4.1	14.8	14.0	9.8 11.0	9.8 11.8	11
ncafee.com (2019)	9.8	15.4	16.3	4.1				9.4	13
pplovin.com (2019)				,	15.6	16.5	9.8		
ndroid.com (2011)	10.7	14.8	18.8	6.7	14.1	16.8	10.1	8.1	11
utlook.com (2019)	16.2	18.1	15.9	7.0	9.9	15.1	8.5	9.2	18
picgames.com (2019)	9.4	15.5	17.8	4.8	15.5	15.2	10.9	10.9	18
loudflare.com (2018)	9.5	16.8	16.4	4.6	14.5	16.0	11.1	11.1	18
nacromedia.com (2011)	10.0	17.0	17.5	5.8	14.8	15.3	10.6	8.9	17
spn.com (2009)	8.7	14.2	16.9	6.2	17.7	15.5	11.8	8.9	11
nsn.com (2019)	16.3	18.0	15.7	6.6	10.4	14.8	8.4	9.7	11
hipt.com (2019)	10.2	15.5	18.9	6.4	12.5	15.8	12.8	7.9	17
omcast.net (2019)	12.0	17.8	16.3	5.8	13.0	16.3	9.1	9.6	17
ailymail.co (2019)	16.3	16.1	16.3	5.2	11.2	15.6	10.1	9.3	1
	16.0	10.1	13.2	6.2	13.9	15.0	7.6	9.5	1

Table 7: Website privacy policies ranked by the variance of the percentages of individual parameter types out of all annotations *(continued on next page).*

Website	% Aim	% Attribute	% Condition	% Consequence	% Modality	% Recipient	% Sender	% Subject	Varian
3lift.com (2018)	9.82	14.39	19.30	6.32	14.39	15.09	11.93	8.77	17.
wal-mart.com (2019)	13.93	16.41	16.41	4.33	12.69	15.48	11.15	9.60	16.
office365.com (2019)	16.29	17.40	16.06	6.80	10.55	14.85	8.91	9.14	16.
badoo.com (2019)	16.48	13.69	17.88	7.26	13.41	14.80	8.94	7.54	16.
office.com (2019)	16.24	17.61	16.01	6.93	9.99	14.72	9.08	9.42	16.
digicert.com (2019)	13.88	13.47	16.73	4.49	9.39	16.73	13.88	11.43	16.
yahoo.com (2018)	11.64	15.75	15.07	4.11	15.75	15.75	10.27	11.64	16.
newrelic.com (2019)	9.85	15.15	18.18	5.30	14.39	14.39	9.47	13.26	16.
skype.com (2019)	16.21	17.70	15.39	7.32	10.15	15.34	8.89	9.01	16.
ibm.com (2019)	13.82	15.13	17.11	4.61	13.16	15.79	9.87	10.53	16. 16.
sharepoint.com (2019)	15.63 15.98	17.67 17.97	16.10 15.80	6.96 7.09	10.89 10.48	14.85 14.44	8.44 8.42	9.46	16.
ive.com (2019)	15.98			6.02		14.44	8.42	9.81 9.69	
orbes.com (2018) oblox.com (2018)	11.52	16.23 15.89	17.80 16.45	5.05	11.78 14.39	13.64	8.79	9.69	16 16
vikipedia.org (2019)	13.33	15.30	18.43	6.96	14.39	13.04	9.39	8.00	16
	14.90	16.50	16.99	7.04	16.50	14.20	9.39 8.74	9.71	16
andi.net (2019)	15.31	17.98	15.64	6.93	9.86	14.32	8.86	10.12	16
nicrosoftonline.com (2017) acebook.com (2019)	12.05	17.76	14.38	4.86	9.80	16.28	12.26	12.68	15
vindows.net (2018)	15.54	17.70	16.03	6.89	9.64	14.82	9.80	9.57	15
mpproject.org (2019)	16.89	18.20	13.44	7.38	11.15	14.75	9.34	8.85	15
astly.net (2019)	14.93	14.45	18.01	4.74	11.14	14.22	11.14	11.37	15
ol.com (2017)	8.33	16.67	11.11	5.56	16.67	13.89	13.89	13.89	15
ropbox.com (2013)	9.96	17.32	15.58	6.93	15.15	16.02	9.09	9.96	
oogleapis.com (2016)	11.68	18.25	16.42	8.03	12.77	15.33	7.66	9.85	15
interest.com (2018)	15.27	14.53	17.73	5.67	10.59	14.78	12.32	9.11	
dc.gov (2018)	10.47	17.23	16.22	5.74	13.18	15.88	11.49	9.80	15
o.com (2005)	7.97	15.66	18.41	9.34	15.38	14.29	9.34	9.62	15
napchat.com (2015)	7.21	17.38	14.10	7.54	16.07	15.41	11.48	10.82	14
mazon.com (2019)	9.19	16.76	19.46	8.11	11.89	12.97	11.35	10.27	14
esearchgate.net (2019)	13.64	16.84	14.17	4.81	12.03	16.31	10.16	12.03	14
vindows.com (2018)	16.27	17.50	14.83	6.99	10.38	14.89	9.66	9.47	14
oogletagmanager.com (2017)	12.55	16.97	15.13	5.17	13.65	15.50	9.23	11.81	14
nn.com (2019)	15.53	14.24	13.27	5.83	17.15	14.56	11.00	8.41	14
ravatar.com (2019)	11.99	15.21	18.60	5.90	12.52	14.85	10.38	10.55	14
aspersky.com (2019)	14.72	15.89	16.05	6.35	13.71	15.38	9.20	8.70	14
ssuu.com (2019)	12.62	16.02	15.05	4.85	15.53	15.05	10.19	10.68	14
reativecommons.org (2019)	11.79	16.07	15.71	5.00	16.07	13.57	11.79	10.00	14
ame-services.com (2016)	14.29	19.05	9.52	9.52	11.90	14.29	14.29	7.14	14
otjar.com (2016)	12.68	13.38	15.49	5.63	14.79	17.61	10.56	9.86	14
nedium.com (2019)	11.69	15.32	15.73	6.85	14.52	16.53	7.26	12.10	14
aypal.com (2019)	12.62	15.59	16.10	4.41	14.36	14.36	10.97	11.59	14
lideshare.net (2016)	11.93	13.71	17.01	6.35	12.94	17.51	9.39	11.17	13
imeo.com (2018)	9.27	15.98	15.38	6.90	16.37	14.99	8.88	12.23	13
pple.com (2017)	14.53	16.86	13.37	7.56	16.28	14.24	8.43	8.72	13
ntuit.com (2019)	14.67	14.40	15.49	4.08	14.13	14.13	10.87	12.23	13
oundcloud.com (2013)	8.59	14.96	18.56	7.20	14.96	12.74	11.36	11.63	13
oogleadservices.com (2015)	10.91	18.55	16.36	8.73	11.27	14.91	9.09	10.18	13
veebly.com (2017)	13.43	14.00	17.43	5.71	13.71	15.14	9.71	10.86	13
aboola.com (2017)	14.59	15.14	13.78	4.86	15.14	15.14	11.08	10.27	13
mdb.com (2019)	12.25	13.24	15.69	5.88	13.24	17.16	13.73	8.82	13
oo.gl (2017)	13.04	18.12	15.58	6.52	11.96	14.13	9.42	11.23	13
oom.us (2019)	16.45	17.76	12.66	7.07	11.51	14.47	9.54	10.53	12
eviantart.com (2019)	10.89	16.33	16.62	6.30	12.61	15.76	10.60	10.89	12
mazon.co (2019)	15.20	15.20	14.00	7.20	13.60	16.40	7.60	10.80	12
vikimedia.org (2019)	14.74	15.81	15.99	7.10	12.79	15.28	9.06	9.24	12
/p.com (2019)	11.44	15.50	17.34	5.72	13.28	14.39	11.44	10.89	12
ooking.com (2018)	13.88	15.65	15.92	5.99	13.61	14.97	10.88	9.12	12
nity3d.com (2019)	13.90	14.52	15.26	6.33	15.63	15.14	10.30	8.93	12
arvard.edu (2019)	11.76	16.47	12.94	4.71	15.29	12.94	12.94	12.94	12
ppsflyer.com (2018)	13.08	14.95	14.95	6.07	12.62	17.29	10.28	10.75	12
outube.com (2016)	12.77	16.42	16.79	6.93	11.31	14.96	9.12	11.68	12
nzstatic.com (2017)	13.07	16.76	13.92	6.53	15.06	15.06	9.66	9.94	11
ooglevideo.com (2017)	12.10	16.73	16.37	7.12	12.46	14.95	9.61	10.68	11
co (2019)	12.59	17.60	14.57	6.64	11.89	15.03	9.67	12.00	11
eguardian.com (2014)	15.95	12.45	14.40	8.56	15.95	15.18	9.34	8.17	11
corecardresearch.com (2019)	13.16	15.79	12.50	7.24	17.11	14.47	10.53	9.21	11
dsrvr.org (2013)	13.10	16.89	12.16	7.43	12.84	16.89	10.55	9.21	11
ing.com (2014)	13.51	15.93	14.60	7.45	12.84	15.93	11.50	8.85	11
oogle.com (2017)	12.73	17.45	15.64	7.64	11.64	14.55	9.45	10.91	10
	12.75	17.45	15.64	7.04	11.64	14.35	9.45 9.82	10.91	10
static.com (2015)	11.93	16.84	16.14	6.05	12.98	14.39	9.82 10.83	10.53	10
ciencedirect.com (2019)	11.46	15.92	15.92	6.05	14.01	13.69	10.83	12.10	10
amsung.com (2017)									
oogle-analytics.com (2016)	12.59	15.73	16.43	6.99	11.19	15.03	11.19	10.84	9
cloud.com (2013)	14.07	17.87	12.55	8.37	13.31	14.45	9.51	9.89	9
oubleclick.net (2015)	12.73	16.36	16.36	8.00	12.36	13.82	10.18	10.18	8
dobe.com (2011)	11.92	15.99	15.12	7.85	14.53	14.53	10.47	9.59	8
inkedin.com (2016)	10.73	14.15	16.59	8.05	14.39	14.88	10.49	10.73	8
outu.be (2017)	12.19	17.56	13.26	8.60	12.19	14.34	8.96	12.90	8
vordpress.com (2019)	12.08	14.13	15.61	6.51	13.20	15.06	12.08	11.34	8
oogle.co (2017)	13.33	17.19	15.09	9.12	10.53	13.68	9.82	11.23	7
nstagram.com (2015)	11.19	15.38	14.69	8.04	15.73	11.54	11.89	11.54	6

Table 8: Website privacy policies ranked by the variance of the percentages of individual parameter types out of all annotations *(continued from previous page)*.

E Parameter Density Data

Website	# Aims # Sentences	<u># Attributes</u> # Sentences	<u># Conditions</u> # Sentences	# Consequences # Sentences	<u># Modalities</u> # Sentences	<pre># Recipients # Sentences</pre>	# Senders # Sentences	# Subjects # Sentences	Total # parameters / # Sentences
sharethrough.com (2019)	0.7386	0.9148	0.7159	0.2415	0.7557	0.6932	0.5028	0.3494	4.9119
windows.com (2018)	0.6488	0.6975	0.5913	0.2787	0.4138	0.5938	0.3850	0.3775	3.9863
google.co (2017) vimeo.com (2018)	0.5278 0.2350	0.6806 0.4050	0.5972 0.3900	0.3611 0.1750	0.4167 0.4150	0.5417 0.3800	0.3889 0.2250	0.4444 0.3100	3.9583 2.5350
skype.com (2019)	0.3620	0.3952	0.3438	0.1730	0.2266	0.3424	0.1986	0.2012	2.3330
sharepoint.com (2019)	0.3196	0.3613	0.3292	0.1423	0.2226	0.3036	0.1726	0.1935	2.0446
samsung.com (2017)	0.2500	0.3266	0.2702	0.1331	0.3185	0.2984	0.2218	0.2097	2.0282
windows.net (2018)	0.2992	0.3409	0.3087	0.1326	0.1856	0.2854	0.1888	0.1843	1.9255
reuters.com (2019)	0.2355	0.2209	0.2529	0.0640	0.2151	0.2326	0.1512	0.1250	1.4971
youtu.be (2017)	0.1700	0.2450	0.1850	0.1200	0.1700	0.2000	0.1250	0.1800	1.3950
t.co (2019) wikimedia.org (2019)	0.1452 0.1383	0.2030 0.1483	0.1680 0.1500	0.0766 0.0667	0.1371 0.1200	0.1734 0.1433	0.1116 0.0850	0.1384 0.0867	1.1532 0.9383
tinyurl.com (2019)	0.1111	0.0972	0.1500	0.0417	0.0972	0.1528	0.0972	0.0833	0.8333
tumblr.com (2017)	0.0698	0.1136	0.1169	0.0373	0.1088	0.1136	0.0682	0.0617	0.6899
unity3d.com (2019)	0.0886	0.0926	0.0973	0.0403	0.0997	0.0965	0.0657	0.0570	0.6377
ui.com (2019)	0.0592	0.0872	0.0691	0.0181	0.0839	0.0789	0.0609	0.0526	0.5099
b-cdn.net (2019)	0.0833	0.0774	0.0655	0.0179	0.0595	0.0774	0.0417	0.0536	0.4762
roblox.com (2018)	0.0697 0.0583	0.0723 0.0789	0.0748 0.0728	0.0230 0.0146	0.0655 0.0510	0.0621 0.0546	0.0400 0.0425	0.0476 0.0570	0.4549 0.4296
spotify.com (2019) xiaomi.com (2019)	0.0583	0.0789	0.0728	0.0146	0.0510	0.0546	0.0425	0.0390	0.4296
wordpress.org (2019)	0.0523	0.0726	0.0698	0.0262	0.0727	0.0698	0.0233	0.0291	0.4194
linkedin.com (2016)	0.0430	0.0566	0.0664	0.0322	0.0576	0.0596	0.0420	0.0430	0.4004
bing.com (2014)	0.0581	0.0634	0.0581	0.0282	0.0458	0.0634	0.0458	0.0352	0.3979
shopify.com (2019)	0.0522	0.0654	0.0704	0.0157	0.0414	0.0687	0.0397	0.0430	0.3965
ampproject.org (2019)	0.0660	0.0712	0.0526	0.0288	0.0436	0.0577	0.0365	0.0346	0.3910
go.com (2005)	0.0305	0.0599	0.0704	0.0357	0.0588	0.0546	0.0357	0.0368	0.3824
facebook.com (2019)	0.0434	0.0640	0.0518	0.0175	0.0351	0.0587	0.0442	0.0457	0.3605
mzstatic.com (2017) apple.com (2017)	0.0460	0.0590	0.0490	0.0230 0.0260	0.0530	0.0530	0.0340 0.0290	0.0350	0.3520
reddit.com (2017)	0.0183	0.0548	0.0400	0.0200	0.0548	0.0534	0.0290	0.0393	0.3440
sciencedirect.com (2019)	0.0378	0.0525	0.0525	0.0200	0.0462	0.0452	0.0357	0.0399	0.3298
icloud.com (2013)	0.0462	0.0587	0.0413	0.0275	0.0437	0.0475	0.0312	0.0325	0.3287
name-service.com (2016)	0.0469	0.0625	0.0312	0.0312	0.0391	0.0469	0.0469	0.0234	0.3281
creativecommons.org (2019)	0.0378	0.0516	0.0505	0.0161	0.0516	0.0436	0.0378	0.0321	0.3211
wp.com (2019)	0.0362	0.0491	0.0549	0.0181	0.0421	0.0456	0.0362	0.0345	0.3166
issuu.com (2019)	0.0396 0.0377	0.0503	0.0473 0.0512	0.0152 0.0181	0.0488	0.0473	0.0320	0.0335	0.3140 0.3133
comcast.net (2019) bit.ly (2019)	0.0377	0.0557	0.0512	0.0181	0.0407	0.0512	0.0286	0.0301	0.3133
cdc.gov (2018)	0.0320	0.0511	0.0496	0.0142	0.0403	0.0486	0.0351	0.0284	0.3058
gstatic.com (2015)	0.0363	0.0513	0.0491	0.0224	0.0395	0.0438	0.0299	0.0321	0.3045
doubleverify.com (2019)	0.0746	0.0645	0.0343	0.0081	0.0262	0.0444	0.0343	0.0181	0.3044
forbes.com (2018)	0.0350	0.0494	0.0541	0.0183	0.0358	0.0502	0.0318	0.0295	0.3041
harvard.edu (2019)	0.0357	0.0500	0.0393	0.0143	0.0464	0.0393	0.0393	0.0393	0.3036
instagram.com (2015)	0.0339	0.0466	0.0445	0.0244	0.0477	0.0350	0.0360	0.0350	0.3030
googlevideo.com (2017) epicgames.com (2019)	0.0366	0.0506	0.0496	0.0216	0.0377	0.0453	0.0291	0.0323	0.3028 0.3021
amazon.co (2019)	0.0457	0.0408	0.0421	0.0216	0.0409	0.0493	0.0228	0.0325	0.3005
google-analytics.com (2016)	0.0378	0.0473	0.0494	0.0210	0.0336	0.0452	0.0336	0.0326	0.3004
flickr.com (2019)	0.0347	0.0532	0.0458	0.0149	0.0507	0.0446	0.0272	0.0285	0.2995
macromedia.com (2011)	0.0298	0.0505	0.0522	0.0174	0.0439	0.0455	0.0315	0.0265	0.2972
azurewebsites.net (2012)	0.0386	0.0525	0.0386	0.0154	0.0525	0.0463	0.0231	0.0293	0.2963
gravatar.com (2019)	0.0355	0.0450	0.0551	0.0175	0.0371	0.0440	0.0307	0.0312	0.2961
ebay.com (2019) android.com (2011)	0.0213 0.0317	0.0488 0.0437	0.0579 0.0556	0.0335 0.0198	0.0274 0.0417	0.0396 0.0496	0.0244 0.0298	0.0427 0.0238	0.2957 0.2956
googleapis.com (2011)	0.0317	0.0437	0.0556	0.0198	0.0417	0.0496	0.0298	0.0238	0.2956
goo.gl (2017)	0.0345	0.0534	0.0485	0.0192	0.0353	0.0417	0.0228	0.0331	0.2949
doubleclick.net (2015)	0.0374	0.0481	0.0481	0.0235	0.0363	0.0406	0.0299	0.0299	0.2938
googleadservices.com (2015)	0.0321	0.0545	0.0481	0.0256	0.0331	0.0438	0.0267	0.0299	0.2938
googletagmanager.com (2017)	0.0366	0.0496	0.0442	0.0151	0.0399	0.0453	0.0269	0.0345	0.2920
google.com (2017)	0.0368	0.0504	0.0452	0.0221	0.0336	0.0420	0.0273	0.0315	0.2889
azure.com (2012)	0.0386	0.0478	0.0463	0.0139	0.0494	0.0417	0.0278	0.0231	0.2886
microsoftonline.com (2017) youtube.com (2016)	0.0441 0.0368	0.0518 0.0473	0.0450 0.0483	0.0200	0.0284 0.0326	0.0441 0.0431	0.0255 0.0263	0.0291 0.0336	0.2880 0.2878
adobe.com (2011)	0.0339	0.0475	0.0430	0.0224	0.0414	0.0414	0.0298	0.0273	0.2848
sentry.io (2019)	0.0523	0.0445	0.0398	0.0172	0.0375	0.0437	0.0258	0.0211	0.2820
dailymail.co (2019)	0.0453	0.0448	0.0453	0.0145	0.0312	0.0435	0.0281	0.0258	0.2785
slideshare.net (2016)	0.0332	0.0381	0.0473	0.0177	0.0360	0.0487	0.0261	0.0311	0.2782
applovin.com (2019)	0.0334	0.0396	0.0483	0.0136	0.0433	0.0458	0.0272	0.0260	0.2772
researchgate.net (2019)	0.0377	0.0466	0.0392	0.0133	0.0333	0.0451	0.0281	0.0333	0.2766
office.com (2019)	0.0449	0.0487	0.0443	0.0192	0.0276	0.0407	0.0251	0.0260	0.2764
adsrvr.org (2013) pinterest.com (2018)	0.0373 0.0421	0.0466 0.0401	0.0336	0.0205 0.0156	0.0354 0.0292	0.0466 0.0408	0.0299	0.0261	0.2761 0.2758
imdb.com (2019)	0.0421	0.0401	0.0489	0.0156	0.0292	0.0408	0.0340	0.0251	0.2758
live.com (2019)	0.0437	0.0492	0.0430	0.0101	0.0287	0.0395	0.0230	0.0242	0.2742
scorecardresearch.com (2019)	0.0357	0.0422	0.0339	0.0194	0.0464	0.0393	0.0286	0.0250	0.2714
deviantart.com (2019)	0.0295	0.0443	0.0450	0.0171	0.0342	0.0427	0.0287	0.0295	0.2710
github.io (2019)	0.0316	0.0464	0.0454	0.0117	0.0357	0.0444	0.0250	0.0306	0.2709
office365.com (2019)	0.0440	0.0470	0.0434	0.0184	0.0285	0.0401	0.0241	0.0247	0.2702
mcafee.com (2019)	0.0263	0.0417	0.0439	0.0110	0.0450	0.0406	0.0296	0.0318	0.2697
outlook.com (2019)	0.0437	0.0488	0.0428	0.0189	0.0268	0.0408	0.0230	0.0248	0.2696

Table 9: Website privacy policies ranked by the total ratio of the number of annotated parameters to the number of sentences in the policy (*continued on next page*).

Website	<u># Aims</u> # Sentences	<u># Attributes</u> # Sentences	<u># Conditions</u> # Sentences	#Consequences #Sentences	<u># Modalities</u> # Sentences	# Recipients # Sentences	<u># Senders</u> # Sentences	# Sub jects # Sentences	Total # parameters / # Sentenc
msn.com (2019)	0.0436	0.0481	0.0419	0.0177	0.0278	0.0396	0.0223	0.0259	0.266
booking.com (2018)	0.0368	0.0415	0.0423	0.0159	0.0361	0.0397	0.0289	0.0242	0.265
washingtonpost.com (2019)	0.0359	0.0419	0.0397	0.0135	0.0479	0.0367	0.0254	0.0232	0.26
medium.com (2019)	0.0307	0.0403	0.0413	0.0180 0.0116	0.0381	0.0434	0.0191 0.0288	0.0318	0.26
paypal.com (2019) dropbox.com (2013)	0.0331	0.0409	0.0423	0.0116	0.0398	0.0377	0.0288	0.0304	0.26
fastly.net (2019)	0.0201	0.0455	0.0409	0.0124	0.0292	0.0420	0.0292	0.0299	0.26
badoo.com (2019)	0.0431	0.0358	0.0468	0.0124	0.0351	0.0387	0.0234	0.0197	0.26
github.com (2019)	0.0281	0.0439	0.0505	0.0107	0.0342	0.0398	0.0240	0.0301	0.26
3lift.com (2018)	0.0255	0.0374	0.0502	0.0164	0.0374	0.0392	0.0310	0.0228	0.260
opera.com (2019)	0.0391	0.0417	0.0467	0.0152	0.0303	0.0480	0.0215	0.0152	0.25
pubmatic.com (2018)	0.0386	0.0435	0.0386	0.0104	0.0380	0.0374	0.0251	0.0251	0.25
digicert.com (2019)	0.0354	0.0344	0.0427	0.0115	0.0240	0.0427	0.0354	0.0292	0.25
ibm.com (2019)	0.0350	0.0383	0.0433	0.0117	0.0333	0.0400	0.0250	0.0267	0.25
dnsmadeeasy.com (2018)	0.0250	0.0344	0.0437	0.0125	0.0219	0.0563	0.0312	0.0281	0.25
theguardian.com (2014)	0.0400	0.0312	0.0361	0.0215	0.0400	0.0381	0.0234	0.0205	0.25
notjar.com (2016)	0.0317	0.0335	0.0387	0.0141	0.0370	0.0440	0.0264	0.0246	0.25
who.int (2016)	0.0203	0.0439	0.0473	0.0270	0.0338	0.0405	0.0169	0.0203	0.25
doi.org (2019)	0.0536	0.0446	0.0536	0.0000	0.0357	0.0357	0.0179	0.0089	0.25
cnn.com (2019)	0.0387	0.0355	0.0331	0.0145	0.0427	0.0363	0.0274	0.0210	0.24
gandi.net (2019)	0.0252	0.0409	0.0421	0.0174	0.0409	0.0355	0.0216	0.0240	0.24
wikipedia.org (2019)	0.0367 0.0306	0.0375 0.0360	0.0452 0.0435	0.0171 0.0149	0.0311 0.0285	0.0350 0.0482	0.0230 0.0238	0.0196 0.0190	0.24
nih.gov (2014) patflix com (2010)	0.0306	0.0360	0.0435	0.0149	0.0285	0.0482	0.0238	0.0190	0.24
netflix.com (2019) appsflyer.com (2018)	0.0349	0.0404 0.0357	0.0414 0.0357	0.0156	0.0322 0.0301	0.0340	0.0257	0.0147 0.0257	0.23
espn.com (2009)	0.0208	0.0337	0.0401	0.0145	0.0301	0.0413	0.0248	0.0212	0.23
hp.com (2015)	0.0260	0.0424	0.0342	0.0082	0.0420	0.0357	0.0281	0.0212	0.23
ntuit.com (2019)	0.0343	0.0336	0.0342	0.0082	0.0372	0.0330	0.0254	0.0238	0.23
pidswitch.net (2019)	0.0191	0.0312	0.0417	0.0069	0.0399	0.0347	0.0295	0.0295	0.23
cloudflare.com (2018)	0.0222	0.0390	0.0381	0.0106	0.0337	0.0372	0.0255	0.0255	0.23
netflix.net (2019)	0.0368	0.0386	0.0368	0.0138	0.0312	0.0358	0.0221	0.0165	0.23
nubspot.com (2019)	0.0246	0.0361	0.0467	0.0097	0.0264	0.0361	0.0273	0.0246	0.23
kaspersky.com (2019)	0.0341	0.0368	0.0372	0.0147	0.0317	0.0356	0.0213	0.0201	0.23
amazonaws.com (2019)	0.0292	0.0323	0.0344	0.0083	0.0281	0.0427	0.0219	0.0302	0.22
frontapp.com (2019)	0.0305	0.0344	0.0477	0.0134	0.0239	0.0334	0.0219	0.0210	0.22
egistrar-servers.com (2015)	0.0304	0.0385	0.0337	0.0160	0.0288	0.0433	0.0160	0.0192	0.22
w3.org (2014)	0.0417	0.0500	0.0333	0.0167	0.0250	0.0292	0.0125	0.0167	0.22
office.net (2006)	0.0399	0.0387	0.0271	0.0116	0.0232	0.0361	0.0258	0.0219	0.22
newrelic.com (2019)	0.0218	0.0336	0.0403	0.0117	0.0319	0.0319	0.0210	0.0294	0.22
criteo.com (2019)	0.0396	0.0375	0.0396	0.0083	0.0250	0.0333	0.0167	0.0167	0.21
snapchat.com (2015)	0.0154	0.0370	0.0300	0.0161	0.0342	0.0328	0.0244	0.0230	0.21
nit.edu (2019)	0.0333	0.0361	0.0333	0.0111	0.0222	0.0333	0.0167	0.0250	0.21
nytimes.com (2019)	0.0315	0.0342	0.0359	0.0114	0.0223	0.0348	0.0207	0.0185	0.20
wal-mart.com (2019)	0.0288	0.0340	0.0340	0.0090	0.0263	0.0321	0.0231	0.0199	0.20
casalemedia.com (2014)	0.0299	0.0435	0.0245	0.0054	0.0217	0.0408	0.0136	0.0272	0.20
obc.co (2011)	0.0217	0.0272	0.0380	0.0054	0.0326	0.0326	0.0217	0.0272	0.20
grammarly.com (2019)	0.0266	0.0339 0.0269	0.0379 0.0332	0.0089 0.0095	0.0298 0.0316	0.0282	0.0185	0.0218 0.0158	0.20
webex.com (2019)	0.0332	0.0269	0.0332	0.0095	0.0316	0.0253	0.0222	0.0158	0.19
iginx.com (2019) veebly.com (2017)	0.0249	0.0257	0.0323	0.0104	0.0254	0.0243	0.0118	0.0174	0.19
orce.com (2019)	0.0249	0.0250	0.0323	0.0050	0.0234	0.0281	0.0180	0.0201	0.18
bc.com (2012)	0.0200	0.0217	0.0400	0.0000	0.0300	0.0130	0.0163	0.0300	0.18
cisco.com (2012)	0.0306	0.0217	0.0290	0.0075	0.0306	0.0306	0.0103	0.0149	0.18
nozilla.com (2019)	0.0142	0.0213	0.0290	0.0142	0.0256	0.0308	0.0174	0.0149	0.18
dsafeprotected.com (2011)	0.0263	0.0227	0.0455	0.0099	0.0236	0.0284	0.0142	0.0170	0.1
pache.org (2019)	0.0066	0.0395	0.0526	0.0055	0.0192	0.0263	0.0197	0.0066	0.13
ipages.com (2019)	0.0196	0.0395	0.0343	0.0074	0.0245	0.0203	0.0197	0.0000	0.17
uropa.eu (2019)	0.0200	0.0250	0.0350	0.0100	0.0300	0.0200	0.0150	0.0172	0.17
oundcloud.com (2013)	0.0143	0.0249	0.0309	0.0120	0.0249	0.0212	0.0189	0.0194	0.10
ol.com (2017)	0.0134	0.0268	0.0179	0.0089	0.0268	0.0223	0.0223	0.0223	0.10
nozilla.org (2019)	0.0142	0.0170	0.0455	0.0085	0.0199	0.0227	0.0199	0.0114	0.1
tt.net (2007)	0.0234	0.0339	0.0156	0.0104	0.0156	0.0286	0.0156	0.0156	0.1
aunchdarkly.com (2019)	0.0179	0.0268	0.0268	0.0077	0.0179	0.0230	0.0230	0.0128	0.1
iboola.com (2017)	0.0219	0.0227	0.0207	0.0073	0.0227	0.0227	0.0166	0.0154	0.1
mazon.com (2019)	0.0134	0.0244	0.0283	0.0118	0.0173	0.0189	0.0165	0.0149	0.1
/ww.gov.uk (2003)	0.0174	0.0226	0.0243	0.0104	0.0104	0.0260	0.0139	0.0104	0.1
emanta.com (2018)	0.0143	0.0181	0.0219	0.0076	0.0143	0.0172	0.0115	0.0057	0.1
nipt.com (2019)	0.0111	0.0169	0.0206	0.0070	0.0136	0.0173	0.0140	0.0086	0.10
lassian.net (2019)	0.0089	0.0030	0.0268	0.0089	0.0238	0.0089	0.0060	0.0030	0.0
witch.tv (2016)	0.0068	0.0107	0.0135	0.0036	0.0131	0.0127	0.0096	0.0084	0.0
buntu.com (2019)	0.0115	0.0123	0.0131	0.0024	0.0091	0.0115	0.0071	0.0063	0.0
ordpress.com (2019)	0.0078	0.0091	0.0100	0.0042	0.0085	0.0097	0.0078	0.0073	0.0
ahoo.com (2018)	0.0073	0.0098	0.0094	0.0026	0.0098	0.0098	0.0064	0.0073	0.0
ubiconproject.com (2018)	0.0071	0.0083	0.0071	0.0048	0.0048	0.0119	0.0060	0.0048	0.0
ds.net (2016)	0.0056	0.0102	0.0083	0.0019	0.0074	0.0074	0.0056	0.0046	0.0
oom.us (2019)	0.0079	0.0085	0.0061	0.0034	0.0055	0.0070	0.0046	0.0051	0.04
alesforce.com (2019)	0.0057	0.0080	0.0080	0.0011	0.0080	0.0046	0.0046	0.0069	0.04
ourceforge.net (2019)	0.0056	0.0056	0.0069	0.0017	0.0064	0.0050	0.0036	0.0032	0.0.
iktok.com (2019)	0.0018	0.0036	0.0031	0.0009	0.0023	0.0028	0.0021	0.0026	0.0
lcdn.com (2009) martadserver.com (2019)	0.0030 0.0022	0.0024	0.0024	0.0003	0.0017	0.0024	0.0024	0.0013	0.0
	0.0022	0.0024	0.0018	0.0008	0.0019	0.0022	0.0010	0.0013	0.0

Table 10: Website privacy policies ranked by the total ratio of the number of annotated parameters to the number of sentences in the policy (*continued from previous page*).